

US00D623717S

(12) United States Design Patent (10) Patent No.:

Saur

(10) Patent No.: US D623,717 S (45) Date of Patent: ** Sep. 14, 2010

(54) CHEEK REST FOR FIREARM

- (75) Inventor: Thomas W. Saur, Dearborn, MI (US)
- (73) Assignee: The United States of America as represented by the Secretary of the Army, Washington, DC (US)
- (**) Term: 14 Years
- (21) Appl. No.: 29/339,161
- (22) Filed: Jun. 25, 2009
- (51) LOC (9) Cl. 22-01
- (52) U.S. Cl. D22/108

See application file for complete search history.

(56) **References Cited**

U.S. PATENT DOCUMENTS

3,530,899	А	* 9/1970	Breeding 138/107
5,192,039	Α		Williams 248/62
5,909,821	Α	* 6/1999	Guridi 220/739
D422,916	S	* 4/2000	Herrmann D9/501
D461,167	S	* 8/2002	Montena D13/154
2003/0234058	A1	* 12/2003	Tippins 138/149
2005/0022892	A1	* 2/2005	Babineau et al 138/149

* cited by examiner

Primary Examiner—T. Chase Nelson Assistant Examiner—Michael A Pratt (74) Attorney, Agent, or Firm—Michael C. Sachs

(57) **CLAIM**

The ornamental design for a cheek rest for a firearm, as shown and described.

DESCRIPTION

The inventions described herein may be manufactured, used and licensed by the United States Government for United States Government purposes.

FIG. 1 is a front isometric view of a cheek rest for a firearm;

FIG. 2 is a top plan view of the cheek rest;

FIG. 3 is a bottom plan view of the cheek rest;

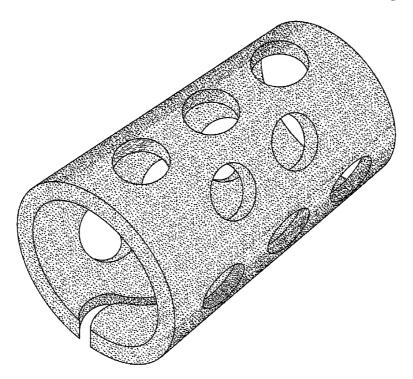
FIG. **4** is a left side elevation view of the cheek rest (the right side elevation view being a mirror of the left and is not illustrated);

FIG. **5** is a front elevation view of the cheek rest (the rear elevation view being a mirror of the front and is not illustrated); and,

FIG. **6** is a rear isometric view of the cheek rest, wherein the cheek rest in a typical environment is illustrated.

The broken lines depict environmental structure illustrating the design in a condition of use. The broken lines and structure do not depict or form any part of the claimed design. Views are orthogonal projections unless otherwise noted. The various views are not necessarily to scale in order to better illustrate the design.

1 Claim, 4 Drawing Sheets



	Report Docume	Form Approved OMB No. 0704-0188						
Public reporting burden for the collection of information is estimated to average 1 hour per response, including the time for reviewing instructions, searching existing data sources, gathering and maintaining the data needed, and completing and reviewing the collection of information. Send comments regarding this burden estimate or any other aspect of this collection of information, including suggestions for reducing this burden, to Washington Headquarters Services, Directorate for Information Operations and Reports, 1215 Jefferson Davis Highway, Suite 1204, Arlington VA 22202-4302. Respondents should be aware that notwithstanding any other provision of law, no person shall be subject to a penalty for failing to comply with a collection of information if it does not display a currently valid OMB control number.								
1. REPORT DATE		2. REPORT TYPE		3. DATES COVERED				
14 SEP 2010		N/A		-				
4. TITLE AND SUBTITLE]	5a. CONTRACT NUMBER						
Cheek Rest for Fin	rearm	5b. GRANT NUMBER						
		5c. PROGRAM ELEMENT NUMBER						
6. AUTHOR(S)		5d. PROJECT NUMBER						
Thomas W. Saur					5e. TASK NUMBER			
					5f. WORK UNIT NUMBER			
	NIZATION NAME(S) AND A	8. PERFORMING ORGANIZATION REPORT NUMBER						
9. SPONSORING/MONIT	ORING AGENCY NAME(S)	10. SPONSOR/MONITOR'S ACRONYM(S) TACOM/TARDEC						
		11. SPONSOR/MONITOR'S REPORT NUMBER(S) 21351						
12. DISTRIBUTION/AVAILABILITY STATEMENT Approved for public release, distribution unlimited								
13. SUPPLEMENTARY N Patent NO.: US D								
14. ABSTRACT								
15. SUBJECT TERMS								
16. SECURITY CLASSIFI	CATION OF:	17. LIMITATION	18. NUMBER	19a. NAME OF				
a. REPORT unclassified	b. ABSTRACT unclassified	c. THIS PAGE unclassified	OF ABSTRACT SAR	OF PAGES 5	RESPONSIBLE PERSON			

Standard Form 298 (Rev. 8-98) Prescribed by ANSI Std Z39-18

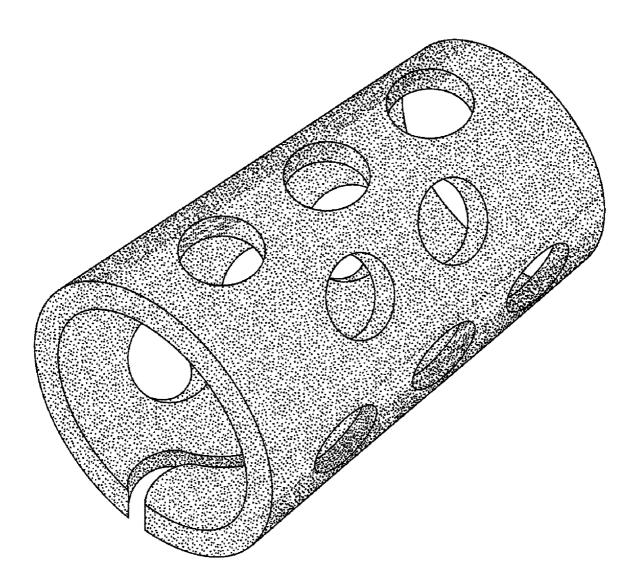


FIG. 1

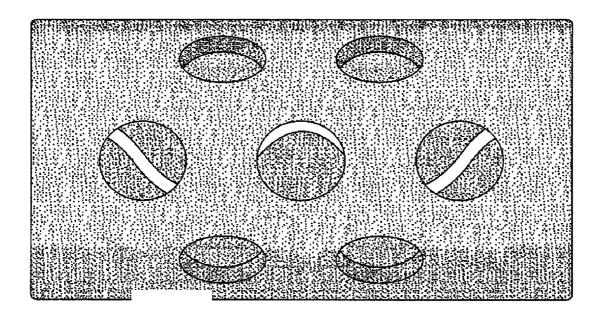
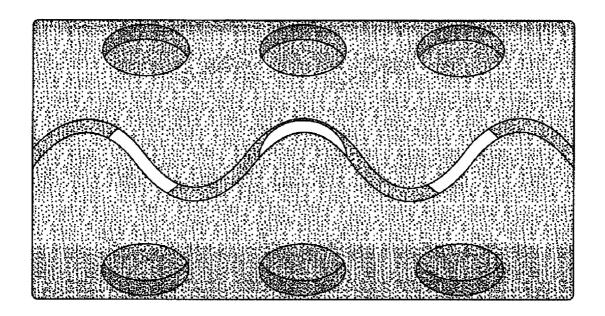


FIG. 2



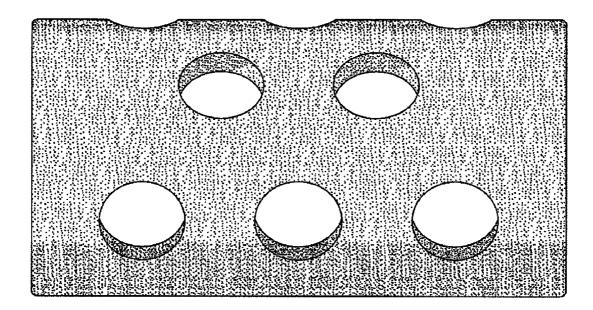


FIG. 4

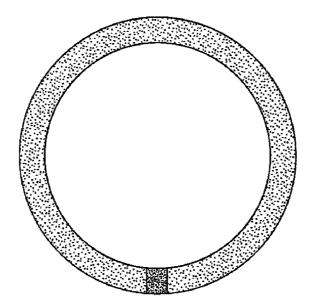


FIG. 5

