

ARMY RESEARCH LABORATORY



Electrothermal-Chemical (ETC) Extensions to IBHVG2 With a New User's Tutorial

Jon Earnhart Niels Winsor GT-DEVICES, INC.



Cloria P. Wren
U.S. ARMY RESEARCH LABORATORY

ARL-TR-348

January 1994

94-06103

APPROVED FOR PUBLIC RELEASE; DISTRIBUTION IS UNLIMITED.

The same of the sa

NOTICES

Destroy this report when it is no longer needed. DO NOT return it to the originator.

Additional copies of this report may be obtained from the National Technical Information Service, U.S. Department of Commerce, 5285 Port Royal Road, Springfield, VA 22161.

The findings of this report are not to be construed as an official Department of the Army position, unless so designated by other authorized documents.

The use of trade names or manufacturers' names in this report does not constitute indorsement of any commercial product.

REPORT DOCUMENTATION PAGE

Form Approved
OMB No 0704-0188

Public reporting burden for this intertion of information is estimated to surrage. Industrian processing the time for reviewing instructions, lear mind his string data sources gathering and maintaining the data needed, and completing and reviewing the intercion of information. Send comments regarding this burden estimate or sources and about it is constituted in formation in coding suggestions for reducing this burden to Austria processing and about it is a surrage of intercept of information of

rigitarition of intormation including suggestions for re Davis Highway, Suite 1204, Arrington, VA. 12202-4302	ducing this burden, it; withington mandit; the Office of Management is	readquarters Services. Directorate f Na Budget: Paper work Reduction fo	or intifemation (Comerstions and Applies), 1215 (efferson in ect 10104-0199), washington (IC 2050).	
1. AGENCY USE ONLY (Leave blank)	2. REPORT DATE		ND DATES COVERED	
4. TITLE AND SUBTITLE	January 1994	Final, Aug 91	- Aug 92 S. FUNDING NUMBERS	
Electrothermal-Chemical (ETC) Ex Tutorial	tensions to IBHVG2 With	h a New User's	PR: 11162618A1FL	
6. AUTHOR(S)			-	
Jon Earnhart,* Niels Winsor,* and	Gloria P. Wren			
7. PERFORMING ORGANIZATION NAME	(S) AND ADDRESS(ES)		8. PERFORMING ORGANIZATION REPORT NUMBER	
U.S. Army Research Laboratory				
ATTN: AMSRL-WT-PA				
Aberdeen Proving Ground, MD 21	.005-5066			
9. SPONSORING MONITORING AGENCY	NAME(S) AND ADDRESS(I	(5)	10. SPONSORING MONITORING AGENCY REPORT NUMBER	
U.S. Army Research Laboratory				
ATTN: AMSRL-OP-CI-B (Tech L Aberdeen Proving Ground, MD 21			ARL-TR-348	
11. SUPPLEMENTARY NOTES				
*GT-Devices, Inc., 5705A General Supported by General Dynamics, L	and System Division, Int			
12a. DISTRIBUTION / AVAILABILITY STAT	TEMENT		12b. DISTRIBUTION CODE	
Approved for public release; distrib	ution is unlimited.			
13. ABSTRACT (Maximum 200 words) IBHVG2, the computer code nar dimensional) interior ballistics code nationally and internationally. Over	le which has been widel	y utilized to model sol	lid propellant charges both	
and metric units have been added a addition of electrical energy to the p this report serves to update the orig	o the code. In this report propellant gases to simulate	we describe the extensible electrothermal-chemic	ion of the code to allow the al (ETC) guns. In addition,	
sample output.				
14. SUBJECT TERMS	·		15. NUMBER OF PAGES 100	
electrothermal, interior ballistics, high velocity, guns			16. PRICE CODE	
17. SECURITY CLASSIFICATION 18. OF REPORT	SECURITY CLASSIFICATION OF THIS PAGE	19. SECURITY CLASSIF	ICATION 20. LIMITATION OF ABSTRACT	
	CLASSIFIED	UNCLASSIFIED	UL	

INTENTIONALLY LEFT BLANK.

PREFACE

On 30 September 1992, the U.S. Army Ballistic Research Laboratory (BRL) was deactivated and subsequently became part of the U.S. Army Research Laboratory (ARL) on 1 October 1992.

Accomption For		
E	8 13 13	~~
1 1 1 1 1 3 1 1 1 1 1 1 1 1 1 1 1 1 1 1		
Diet Sports		
N. I	•	

INTENTIONALLY LEFT BLANK.

ACKNOWLEDGMENTS

Bruce VanDeusen and Mel Widner direct the General Dynamics Land Systems Internal Research and Development program, under which this modeling work was done. The task of preparing this documentation has been made easier with the advice and assistance of Ron Anderson, Bill Oberle (Army Research Laboratory), Hugh McElroy (Olin Corporation), and Bob Greig (GT-Devices). This document follows MIL-STD-847B.

INTENTIONALLY LEFT BLANK.

TABLE OF CONTENTS

		<u>Pa</u>
	PREFACE	
	ACKNOWLEDGMENTS	
	LIST OF FIGURES	
1.	INTRODUCTION	
2.	THE INPUT FILE	
3.	DESCRIPTION AND DISCUSSION OF THE INPUT DECKS	
3.1	\$GUN Deck	
3.2	\$INFO Deck	
3.3	\$PROJ Deck	
3.4	\$PRIM Deck	
3. 5	SPROP Deck	
3.6	\$END Card	
3.7	\$RESI Deck	
3.8	SHEAT Deck	
3.9	SETC Deck	
3.10	\$RECO Deck	
3.11	\$COMM Deck	
3.12	\$SAVE Deck	
3.12	\$TDIS Deck	
3.14	\$PDIS Deck	
3.15	SFIND Deck	
3.16	SPARA Deck	
3.10 3.17		
3.17	\$PMAX Deck	
4.	TEST CASES	
5.	CONCLUSIONS	
6.	REFERENCES	
	APPENDIX A: SUMMARY OF INPUT DECKS	
	APPENDIX B: SAMPLE CASES	
	B1: SAMPLE CASE 1	
	B2: SAMPLE CASE 2	
	B3: SAMPLE CASE 3	
	B4: SAMPLE CASE 4	
	Die Grand Die Grade von der eine eine eine eine eine eine eine ei	
	DISTRIBUTION LIST	

INTENTIONALLY LEFT BLANK.

LIST OF FIGURES

Figure		<u>Page</u>
1.	Generic electrothermal-chemical (ETC) gun	1
2.	Additional parameters required for a gun with a rifled bore	5
3.	Pressure probe location schematic for 30-mm experiments	6
4.	Chambrage parameters	6
5.	Summary of POPT options	9
6.	Details of the transition depths for a layered propellant grain	11
7.	Example of the interpolation scheme for a layered grain	12
8.	\$TDIS deck example	17
9.	\$PDIS deck example for parametric output of the web of the	
	second propellant deck	18
10.	Breech pressure (MPa) vs. time (ms)	20

INTENTIONALLY LEFT BLANK.

1. INTRODUCTION

The Interior Ballistics of High Velocity Guns (IBHVG2) program has a wide and loyal following. It has developed in capabilities and sophistication over three decades, which is a very long time in computing. IBHVG2 is the standard against which many other interior ballistics modeling projects must first demonstrate their accuracy. In view of this, an update of the code documentation has been needed, since the "User's Guide" (Fickie and Anderson 1987) is based on Version 4.00, which is in English units, while Version 5.01, which is presently the most commonly used one, is in metric units.

In addition, recent propulsion systems, referred to as electrothermal-chemical (ETC) guns and generically shown in Figure 1, have combined electrical energy in the form of a plasma with propellants. Endothermic, exothermic, solid, liquid, gel, and slurries have been considered for the propellant. Although various designs have been tested, it is useful to develop a generic, zero-dimensional simulation capability to explore both the physics of the plasma-propellant interaction and baseline performance predictions.

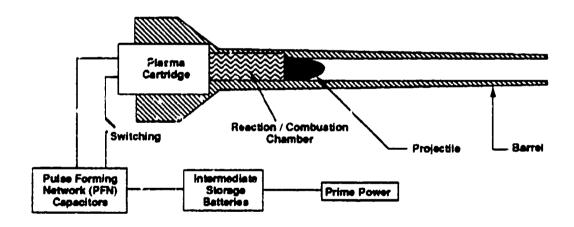


Figure 1. Generic electrothermal-chemical (ETC) gun.

IBHVG2 is a lumped parameter (zero-dimensional) interior ballistic code which has been distributed by the Weapons Technology Directorate, Army Research Laboratory (WTD/ARL), formerly the Ballistic Research Laboratory (BRL), to researchers involved with gun propulsion technology. The code is capable of modeling the ballistic cycle of multiple solid propellants from propellant ignition to the blowdown of

combustion gases after the projectile exits from the muzzle. Various automated search techniques are available for finding optimized gun parameters, desired propellant characteristics, or matching experimental data. The code also has an expansive output capability which allows the user to analyze variables of interest over the time of the simulation. All the available options are activated from an input file, making IBHVG2 an ideal tool for the scientist who does not wish to program.

This tutorial provides current information on how to use the metric version of IBHVG2. The first part of the tutorial describes the key differences between Version 5.04 and Version 4.00. It also includes a description of extensions to the code for electrothermal (ET) and electrothermal-chemical (ETC) calculations. The second part of the tutorial provides an updated summary of the input decks and presents sample code calculations using the ETC enhancements. The major enhancements are (1) revision of the energy equation to account for electrical energy; (2) provision for description of input power, and (3) provision for a generalized gas generation rate. All search techniques in the original code have been maintained.

2. THE INPUT FILE

The input format for IBHVG2 consists of an input file composed of various descriptive input decks. All the input deck titles and variables are written in uppercase letters. Each input deck is qualified by a dollar sign in column 1, followed immediately by the title of the deck. A dollar sign in any other column indicates to the code that what follows on that line is a comment. No tabs are allowed anywhere in the input file.

Within an input deck, variables are defined by an equals sign followed by the value, with spaces about the equals sign squeezed out. Some variable names have synonyms which can be found in the "User's Guide." Arrayed variables can be allocated values either by individually defining them,

GLOC(1)=10

GLOC(2)=20

GLOC(3)=30

or by separating the values by commas.

GLOC = 10, 20, 30

noting that a space after a value (instead of a comma) indicates the end of the variable's definition. When multiple entries are contained within an input deck, the code uses the last definition for the simulation.

Character strings must be included in quotes or apostrophes when defined, for example,

SHOW = 'GAGE(2)'

The most recent version of IBHVG2 distributed by the ARL is version 5.04, which uses metric units. The standard measure of length is in meters, weight is in kilograms, and pressure is in MegaPascals. All input and output parameters are described in these units. The only exception to this is when a user references a pressure value from a \$TDIS or \$PDIS deck. In these cases, the referenced pressure is in Pascals.

A summary of the input decks available in an input file follows.

REQUIRED INPUT DECKS

- \$GUN -- Defines gun physical dimensions and pressure probe locations.
- \$INFO -- Defines error tolerance of run, pressure gradient selection, timestep of simulation, and output print options.
- SPROJ -- Defines projectile parameters (mass).
- SPRIM -- Defines primer, which is assumed all burnt at time 0.
- \$PROP -- Defines main propellant charge(s) (grain dimensions, physical properties, burn rate and ignation behavior).
- SEND -- Defines end of input file.

OPTIONAL INPUT DECKS

- \$RESI -- Defines gun tube resistance to projectile motion (shot start resistance), and air resistance to projectile in gun tube.
- \$HEAT -- Defines heat loss from combustion gases to a thin shell of the gun tube (included by default).
- \$ETC -- Defines electrical power input, and, if desired, time-dependent gas generation rate.
- \$RECO -- Defines weight of gun which is used to calculate an energy loss due to recoil.
- \$COMM -- Comment deck.
- \$SAVE -- Used after the \$END card, saves previous input, and allows the user to change only desired parameters for another run.

PRINTOUT OPTIONS

- \$TDIS -- Specifies user-selected trajectory variables for printing.
- SPDIS -- Specifies user-selected variables to be printed after each parametric run.

SEARCH OPTIONS

- \$FIND -- Searches on any parameter to give a desired output variable.
- \$PARA -- Performs a systematic variation of any parameter.
- \$PMAX -- Searches on a desired propellant characteristic to give a selected maximum breech pressure.

The following are not input decks, but are lists of variables to choose from for output printing and for the \$FIND search option.

- \$TRAJ -- List of trajectory variables (see Appendix A). Additional variables are available to include ETC parameters, see \$ETC deck description.
- **SOUT** -- List of output variables (see Appendix A).

3. DESCRIPTION AND DISCUSSION OF THE INPUT DECKS

3.1 <u>\$GUN Deck.</u> The \$GUN deck describes the gun tube and chamber physical dimensions to be used by the code. The chamber volume (CHAM), tube diameter, and length must be specified. If the gun tube is smooth-bore, the diameter is defined by the LAND parameter. (See Figure 1.) The TRAV parameter defines the length of the gun barrel from the rear sealing point of the projectile to the muzzle.

If a gun tube with rifling is to be modeled, the diameter of the groove (GRVE) must be input with a value of twist (TWST) in calibers per turn. A value for the groove over land surface area (G/L) must also be included. (See Figure 2.) The code uses these parameters to calculate a rotational kinetic energy of the projectile.

Pressure probe locations in the gun tube and chamber are specified in the \$GUN deck. NGAG defines the number of pressure probes (up to 30), and GLOC is an array of size NGAG which defines the locations of each respective probe. Distances are measured from the projectile base, "-" into the chamber

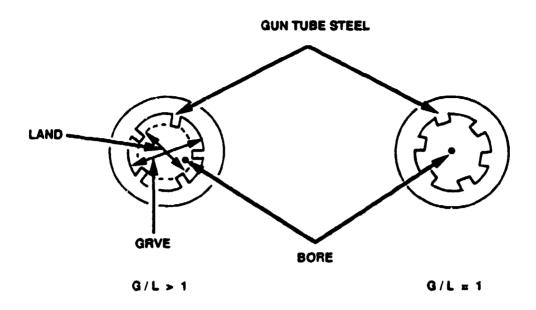


Figure 2. Additional parameters required for a gun with a rifled bore.

or "+" down the barrel. The effective length of the chamber (CLEN), should be input to the code when using in-chamber pressure probes. For example, Figure 3 contains the simulated pressure probe locations used for 30-mm experiments at GT-Devices (McElroy, Grieg, and Juhasz 1991).

The maximum pressure calculated by the code in the gun at any given time is always located at the breech face. The pressure at the in-chamber pressure probe locations are scaled down using the selected pressure gradient model (chosen in the \$INFO deck). The code calculates the pressure scaling for the inchamber pressure probes using CLEN, which by default is the chamber volume divided by the bore area.

If chambrage is present in the gun chamber, IBHVG2 has been modified to calculate the effect of the change of diameter in the shoulder region on the developed pressure (Robbins, Gough, and Anderson 1989). The chambrage pressure gradient model is selected in the \$INFO deck, but the physical dimensions are entered in the \$GUN deck. The location of the diameter change, DIST, is referenced from the breech face. The diameter at the location corresponding to DIST is input as DIAM. The number of location-diameter pairs is input as CPTS, with a maximum of five allowed. (See Figure 4.)

Number of Pressure Probes - NGAG = 6

Positions - GLOC = - 0.116, - 0.055, 0.06, 0.148, 0.338, 1.301 PC1 PC2 PB1 PB2 PB3 PB4



Figure 3. Pressure probe location schematic for 30-mm experiments.

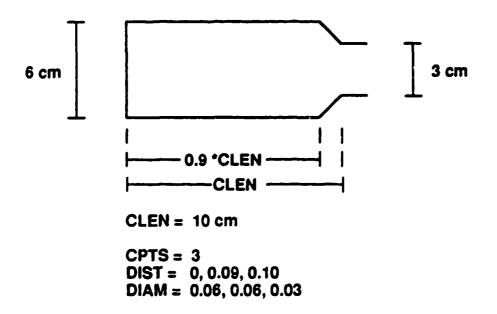


Figure 4. Chambrage parameters.

3.2 <u>\$INFO Deck</u>. The \$INFO deck defines the run options for a simulation. The title of the run (up to 48 characters) is defined in this input deck by the variable, RUN, and is printed at the top of each page of the output.

The maximum integration timestep is set by DELT, and the printout timestep is set by DELP. Generally, if comparison to experimental data is desired, it is useful to set the printout timestep to match the digitizer sampling rate.

If printout is desired in steps of projectile travel, set the parameter DLPU equal to 2 and note that DELP is now the printout step in units of projectile travel.

EPS is the maximum allowed error for the integrator timestep adjustment in Runga-Kutta integration subroutine. This parameter ultimately controls the run time for convergence of the program. If the code terminates during a simulation or continues to run for an excessively long time, the EPS parameter is the most suspect. Generally, if the EPS parameter is increased, the code converges to a solution quicker. Conversely, if greater accuracy is desired, this parameter should be decreased.

The models used for determining the pressure drop down the gun tube from the breech face can be chosen from the Lagrange (GRAD=1), Pidduck-Kent (GRAD=2), or chambrage (GRAD=3) pressure gradients. The Lagrange pressure gradient is appropriate for propellant charge over projectile mass (C/M) ratios of less than 2. The Pidduck-Kent pressure gradient is often utilized for C/M ratios of greater than one and is the best choice for large C/M ratios. If chambrage is present, a pressure gradient model incorporating the changes in chamber diameter is available. The physical dimensions of the diameter changes in the chamber is input in the \$GUN deck.

Output file print options are specified by the POPT variable array, which contains five elements. The default values for each element is 1, except POPT(4) which has a default of 0.

POPT(1) set equal to 1 echoes the input file specifications at the beginning of the output file (setting to 0 turns off this option). This can be of help in locating errors in the input format, since the code will locate by card number and column an input it does not understand.

The second element of the array, POPT(2), represents the type of "trajectory" variables vs. time a user might want to specify for a simulation. POPT(2) set equal to 0 instructs the code to skip the trajectory printout. When POPT(2) is set equal to 1, trajectory print includes time, projectile travel, projectile velocity, projectile acceleration, breech pressure, mean pressure, base pressure, mean temperature, and the fraction of each propellant deck burned. The user can select to print out desired trajectory variables from the \$TRAJ list by setting POPT(2) equal to 2. Each user-defined output trajectory variable must then be specified in a \$TDIS deck, which allows a multiplication or division of the variable to accommodate a change in units. Up to 11 variables are allowed to be specified via \$TDIS specifications.

The third variable, POPT(3), when set equal to 1, activates a summary of the simulation which provides the default trajectory values at both the maximum breech pressure and at muzzle exit. This summary is very convenient since it provides ballistic performance in compact form. Setting equal to 0 turns off this option.

POPT(4) provides the user a choice of including a pressure blowdown phase after the projectile leaves the muzzle. Set equal to 0, the code ignores this option. When POPT(4) equals 1, the code calculates blowdown until the rarefaction wave reaches the breech face. When POPT(4) equals 2 or 3, an additional parameter, BLPR, must be included. This parameter limits the blowdown calculation to a desired breech pressure. The results of the blowdown calculations are printed at the end of the output file.

POPT(5) is a print option similar to POPT(2), except that it provides output selections for parametric variation runs. When POPT(5) equals 0, the previously defined trajectory printout options, via POPT(2) specifications, are used for each result of the parametric calculations. When POPT(5) is set equal to 1, the code prints a full trajectory output for the first run and a single line summary for each additional run. POPT(5) set equal to 2 activates a user-defined parametric summary printout for each run via \$PDIS specifications. Each \$PDIS deck defines one variable to be printed. \$PDIS decks are similar to \$TDIS decks, although the variable selection is made from input variables, \$TRAJ list, or in the case of the single line summary, the \$OUT list. The output selections, for example, can be made to contain the changing input parameters as well as desired output values. A summary of the print options is contained in Figure 5.

POPT(1) = 0No input echo = 1 Echoes input POPT(2) = 0No trajectory printout = 1 Default trajectory printout = 2 User-defined trajectory printout via \$TDIS specifications POPT(3) = 0No interior ballistics summary = 1 Interior ballistics summary POPT(4) No blowdown calculations = 0Blowdown calculations until rarefaction wave reaches breech face = 1 = 2 Blowdown calculations until reaching a desired breech pressure, BLPR (reduced printing) Blowdown calculations until reaching a desired breech pressure, BLPR = 3 (expanded printing) = 0Printent for each parametric calculations in format consistent with POPT(5) POPT(2) specification Printout for parametric calculations with a complete trajectory printout = 1 for the first run and single line summary for each additional parametric = 2 User-defined parametric summary printout via \$PDIS specifications

Figure 5. Summary of POPT options.

The information following the input echo and before the trajectory printout is the codes interpretation of the variables defined in the input file. These specifications represent the values the code will use for the simulation. The code is very capable (through default values, user input errors, etc.) of misinterpreting a user's intentions without generating a parsing error.

A table of the energy distribution of the simulation is contained at the end of the output file after the internal ballistics summary. Various parameters are calculated after the run and are printed at the end of the input file: loading density. C/M, piezometric efficiency (mean pressure/max. breech pressure), electrical enhancement factor (proj. KE/electrical energy), and the expansion ratio (chamber volume + bore volume/chamber volume).

To obtain the maximum efficiency of a specific gun fixture, a constant pressure option is also available in this input deck. The code holds a constant pressure during the ballistic cycle by varying the burning rate (CONP=1) or the surface area (CONP=2) of a single propellant. The desired constant pressure is defined by PRES, with an error tolerance on the pressure defined as TOL. Only one propellant deck

centaining a homogeneous (non-layered) grain can be included in this simulation. The propellant deck must begin burning at the start of the simulation with no ignition delay.

3.3 <u>\$PROJ Deck.</u> This deck defines projectile parameters for the simulation. The only required parameter is the projectile weight, PRWT. Parameters for complex projectiles are also available, but will not be discussed.

By specifying the C/M parameter, an option of calculating either the projectile weight given a total charge weight (COPT=1), or calculating a total charge weight given a projectile weight (COPT=2) is available. If COPT=2 is used, the calculated total charge weight is distributed according to the relative percentages of the initial individual charge weights.

- 3.4 <u>SPRIM Deck.</u> The primer deck is required by the code for each simulation. Required parameters are the specific heat adio (GAMA), impetus (FORC), covolume (COV), flame temperature (TEMP), and charge weight (CHWT). Enough energetic material should be included to raise the chamber pressure to at least 0.34 MP2 (50 psi). The primer is assumed to be completely burned at time 0.
- 3.5 <u>SPROP Deck.</u> The propellant deck defines the main propellant charge characteristics. Up to five different decks are allowed by the code. The grain density (RHO), GAMA, FORC, COV, TEMP, CHWT, grain geometric shape, and burning rate must be specified for each charge.

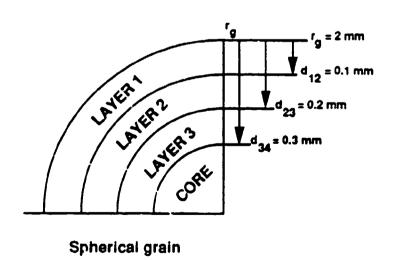
Various form functions for defining propellant grain geometries (GRAN) can be chosen, including a completely general form function which is defined by surface areas at a depth burned. The simplest form function is the spherical grain (GRAN="SPHR"), which only requires a value of DIAM for physical description. The form function for ball powder grains, such as WC891, is GRAN="CAKE", which requires a DIAM and a thickness (THCK) for physical description. The perforated grains used in large-caliber gurs for increased surface area require the most detail (inner and outer web, perforation diameter, outer dimensions, etc.) for complete physical description. Fortunately, examples and illustrations for the more complex grain geometries are contained in the "User's Guide." The general form function is specified by the number of depth burned-surface area pairs (NSUR), with the array of depths defined as DEPB and the array of surface areas at the corresponding depth burned defined as SURF. Ratios of a grain dimension to one or the other given dimensions are available which allow optimization via the search options to find desired propellant grain size characteristics.

The code in its present form can describe a variation of propellant properties (thermochemistry and burn rate) within a single grain with up to four points at desired depths into the grain. Descriptive information is input for each layer boundary into arrayed variables of length four, which have different names than those previously discussed for homogeneous grains. Density at a layer boundary is now input as RHOL, specific heat ratio as GAML, impetus as FRCL, covolume as COVL, and flame temperature as TMPL. An example for a four-layer density input is as follows:

RHOL = 1000, 1200, 1300, 1350 density: layer 1, layer 2, layer 3, core.

The last letter in all of these layered variables corresponds to the surface in question: L for lateral, E for end, and P for perforation. In the case of the CAKE form function, i.e., ball powder, only lateral surface definitions are required. This is also the case for spherical grains.

Transition depths from layer to layer are required and are input into the DEPL array of length 3. These transition depths from one layer boundary to the next are flagged during the simulation in the trajectory printout as the burn progresses into the next layer. An example for a spherical grain is presented in Figure 6.



DEPI. = 0.0001, 0.0002, 0.0003 DIAM = 0.002

Figure 6. Details of the transition depths for a layered propellant grain.

For propellants which can be defined with less than four layers, the user is still required to fill the four element arrays (for the propellant properties), although it is sufficient to just duplicate the values for the remaining unused layers. If only one layer is present, it is taken to be the core layer and only one set of values is needed. The transition depth array must contain values of all three elements which are distinct and increasing.

Note that the code linearly interpolates the given values from one layer boundary to the next, including burn rate, with the center of the grain (layer 4) having constant properties throughout. An example of the code interpretation for the variation in density for a layered grain is shown in Figure 7.

Propellant burn rates can be specified either by direct input of burn rate versus pressur or by defining coefficients and exponents for the classical exponential burn rate function $r = \beta P^{\alpha}$.



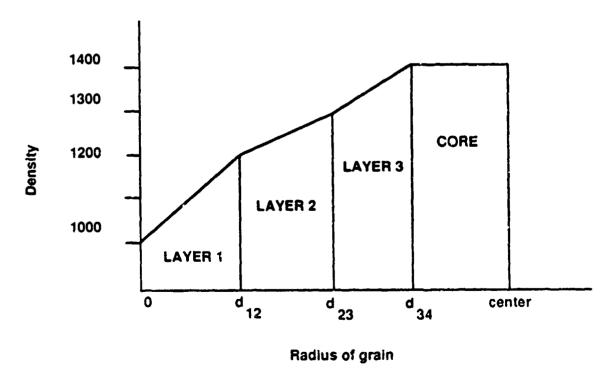


Figure 7. Example of the interpolation scheme for a layered grain.

To input the burn rate as a function of pressure, set NTBL to the number of burn rate-pressure pairs. PR1L is the pressure array, and BR1L is the burn rate at that respective pressure.

If the grain is homogeneous and the burn rate is desired to be specified in the exponential form by a single coefficient-exponent pair, the coefficient variable is BETA, and exponent variable is ALPH (NTBL can be ignored or set equal to 0).

Otherwise, to input the burn rate in the exponential form, set NTBL to the number of coefficient/exponent-pressure pairs but make it negative. The minus sign signifies to the code that the desired entry format is the exponential burn rate function. PR1L is the pressure array, CF1L is the coefficient array, and EX1L is the exponent array at the corresponding pressure. If the pressure array is deleted, the values of the coefficient and exponent are constant for all pressures (NTBL=~1).

The numbers in these variable names correspond to the referenced layer. If a homogeneous grain is modeled, the code requires all the necessary input in the array at the location corresponding to the fourth layer boundary (core). Therefore, the number in these variables should be set equal to 4, for example, PR4L, BR4L, or PR4L; CF4L, and EX4L. The last letter corresponds to the surface, as previously discussed.

The propellant decks by default will begin burning at time 0, although an ignition delay can be incorporated into a simulation through a variety of means. The variable IGNC in the propellant deck controls the ignition specification. A \$PROP deck may be ignited at a specified time (IGNC=1), projectile position (IGNC=2), mean pressure (IGNC=3), or at a mass fraction burned of the previous propellant deck (IGNC=4). The threshold values for these specifications is input via the THRC variable.

An additional ignition variation may be activated, IGNS, which ignites specific surfaces of the individual propellant grains at thresholds specified by THRS. IGNS and THRS are arrays of length 3, with each element corresponding to the P, E, and L grain surfaces, respectively. The same ignition codes are used as with IGNC variable.

The propellant deck contains many options and is therefore the most complicated input deck. Errors are easily made, and the user should carefully inspect the code interpretation of the input values in the output file, especially for a newly created propellant deck. The user will find propellant decks take the

most time to create and debug. Therefore, using previously created ones, if available, is desirable. Sample test cases containing various propellant decks can be found at the end of the "User's Guide."

- 3.6 <u>\$END Card</u>. The end of an input file is signified to IBHVG2 by an \$END card. No additional lines are allowed after an \$END card, except a \$SAVE deck.
- 3.7 <u>\$RESI Deck.</u> Gun tube resistance to the motion of the projectile is input via the resistance deck. The resistance profile can be very important in an interior ballistics simulation because it controls how fast the combustion volume is increasing. This affects the mean pressure, upon which the propellant burn rate is highly dependent.

NPTS is the number of distance-resistance pressure pairs, with a maximum of 20 points allowed. TRAV (array of length NPTS) is the distance from shot start at which a given resistance to motion occurs, and PRES (array of length NPTS) is the magnitude of the resistance pressure at the respective distance. Note that the code linearly interpolates between the resistance pressure points.

A multiplication factor, FACT, is available to quickly scale the resistance pressure profile up or down to match experimental data. RFPT is a parameter which defines the first point in the resistance array to begin multiplying by FACT.

Air resistance to the motion of the projectile in the gun tube is calculated by the code when the parameter AIR is set equal to 1.

3.8 <u>\$HEAT Deck.</u> Heat loss from the combustion gases to the gun barrel is defined in the \$HEAT input deck. The parameter HL is the toggle switch for including heat loss (HL=1). To turn off this option, set HL=0. Heat is transferred from the combustion gases to the barrel through a convective heat transfer coefficient, HO (default is 11.35 W/m²-K). Over the time sc. le of the simulations (milliseconds), the gun barrel heat sink is modeled as a thin shell (default, TSHL=0.1 a given specific heat. The shell is initially at room temperature (TWAL=293 K) by default. For guns in different thermal environments, the initial temperature can be defined with the TWAL parameter. Default values, which cover a wide range of steels, are given for the gun tube density (RSHL=7861.1 kg/m³) and specific heat (CSHL=460.3 J/K).

Unless changes are desired for the input parameters given above, the inclusion of the \$HEAT input deck in an input file is not required; by default all the calculations are performed.

The code is capable of modeling only one heat sink, therefore Lexan chamber liners and capillary liners present in ET guns cannot be modeled in addition to the steel gun tube.

3.9 <u>\$ETC Deck.</u> In the solid propellant electrothermal-chemical (SPETC) gun, electrical energy in the form of a plasma is utilized in the combustion chamber to perform various roles. A discussion of ETC guns can be found in the literature (Juhasz et al).

The parameters incorporated into this deck are electrical power addition and time-dependent gas generation rate of the propellant. Each of these parameters is input as a piecewise linear function of time. This feature allows easy input, for example, from an experimental gun electrical power-time curve by just entering points from the experimental power curve.

The addition of electrical power input directly into IBHVG2 updates the previous method which required the user first to input the electrical energy in the form of electrons into the BLAKE (Freedman 1982; Bunte and Oberle 1989) thermochemistry code. The output parameters from BLAKE on the electrically augmented propellant were then input into IBHVG2. This laborious process is no longer needed, assuming the electrical energy does not alter propellent thermochemistry or propellant burn rate, and that propellant gas properties determined at a fixed loading density are applicable. However, it is noted that the BLAKE calculations show that this assumption may not be strictly valid (Wren and Oberle 1992). With the present code, ETC gun electrical energy augmentation is modeled directly in IBHVG2 with unmodified propellant thermochemistry.

The electrical power input, $\boldsymbol{\rho}$, is provided in the \$ETC deck as a piecewise linear function of time. This function is integrated in closed form, and the resulting energy is added to the left side of the energy balance equation, Eq. (A.01), which becomes

$$\sum_{i,j} m_{ij} c_{v_{ij}} T_{f_{ij}} + m_s c_{v_s} T_{f_s} + \int_0^t P dt = \left[\sum_{i,j} m_{ij} c_{v_{ij}} + m_s c_{v_s} \right] T_{mean} + L .$$
 (1)

The complexity of specifying burn rates as a function of pressure, or providing coefficients and exponents for the burn rate can be overridden to allow input of a gas generation rate as a function of time.

An exotic propellant can be modeled without attempting to determine both the burn rate and the surface areas by providing an estimate of the gas generation rate versus time. The system designer can then perform simulations to determine a gas generation rate which meets system requirements, and then subsequently design the propellant surface areas and burn rates which can produce the optimal gas generation rate. The gas generation rate is also specified as a piecewise linear function of time. This function replaces m_{ij} in Eq. (A.15).

The input parameters related to ETC gun modeling are:

ELECTRICAL POWER

NPWR - integer number of power-time pairs (min = 2, max = 20)

TPWR - time (s)

PWR - power in Watts at time TPWR

GAS GENERATION RATE

NBRN - integer number of gas generation rate-time pairs (min = 2, max = 20)

TBRN - time (s)

BRN - gas generation rate at time TBRN (kg/s)

The following related parameters have been added to the \$TRAJ deck:

EPWR - Electrical power (Watts)

EENE - Electrical energy integrated from t=0 (Joules)

XBRN - Gas generation rate (kg/s)

Any or all of these can be specified in a \$TDIS deck, and the corresponding variable will be printed out as a function of time during the run.

3.10 <u>\$RECO Deck.</u> Recoil losses for a gun system can be calculated in the code through the use of the recoil input deck. The only required parameter is the weight of the recoiling system (RCWT). Generally, the energy expended in recoil of a gun is of the order of a tenth of a percent of the total energy, therefore the inclusion of recoil in a simulation has a negligible effect.

- 3.11 <u>\$COMM Deck.</u> This input deck is used for making comments which identify a simulation. Everything that follows until the next input deck is considered a comment. Multiple comment decks are allowed.
- 3.12 <u>\$SAVE Deck.</u> The \$SAVE input deck, after a \$END card, allows the user to save all the previous information given in the input decks and change only desired variables to make a variation on the previous simulation all in the same run. The input deck(s) which contains the variable(s) to be changed must referenced, followed by the variable redefinition. Another \$END card must follow the changes to indicate to the code that the end of the input has been reached.
- 3.13 <u>\$TDIS Deck.</u> Each \$TDIS deck defines a single trajectory variable, from the \$TRAJ list, to be printed in the output as a function of time. A maximum of 11 \$TDIS decks are allowed in a simulation. The parameter SHOW identifies the variable to be printed. A multiplication (MULT) or division (DIV) of the selected output parameter is available to allow a change in units. At the top of each printed page of the trajectory output, a remark (REM1) is printed which helps identify each column. An example is shown in Figure 8.

STDIS

SHOW = 'GAGE(1)' REM1 = 'LOC:-.116 m (PSI)'' DIV = 6895

Figure 8. \$TDIS deck example.

Note that POPT(2) must be set equal to 2 in the \$INFO deck to activate the \$TDIS option.

3.14 <u>\$PDIS Deck.</u> This deck is similar to the \$TDIS deck except the \$PDIS deck is for specifying a desired output for a parametric variation search. Again, only 11 \$PDIS decks are allowed. In general, this can help identify which variables have changed during a parametric variation and relevant related output. The variables can be selected from any deck except \$FIND, \$PARA, \$PMAX, \$PDIS or \$TDIS. SHOW identifies which variable is to be printed, DECK identifies the name of the deck containing the variable, and NTH corresponds to the number of the deck (if there is more than one). A MULT or DIV of the selected parameter is available to allow a change in units. An REM1 to identify the column of output is also available. An example of a \$PDIS deck is contained in Figure 9.

SPDIS

SHOW = "WEB" DECK = "PROP" NTH = 2

Figure 9. SPDIS deck example for parametric output of the web of the second propellant deck.

POPT(5) must be set equal to 2, in the \$INFO deck, for this option to be activated.

3.15 <u>\$FIND Deck.</u> The \$FIND deck instructs the code to optimize a desired output variable (from the \$OUT list) through a search over a selected input parameter. The desired output variable is specified by OUTV and the parameter to be searched over is defined by VARY. The location of the VARY parameter is defined by DECK and NTH (if there is more than one). The initial value for the parameter to be varied is defined by FROM. Bounds can be placed on the VARY parameter with the MIN and MAX variables. EPS (incorrectly defined in the "User's Guide") is the smallest allowable change in the parameter to be varied.

CODE must be set to 0 to achieve a desired value (defined by VAL) of OUTV. If CODE is set equal to 1, the code will attempt to maximize the value of OUTV.

Up to six \$FIND decks are permissible. If multiple \$FIND decks are used, the parameter MULT is a user-defined weighting of each find deck.

The \$FIND deck has a problem in selecting the correct increment to change the VARY parameter. This results in the code overshooting the exact point of VAL the user desires, although by adjustment of EPS, usable results can be found. This problem may be much more critical if one is using the \$FIND deck to maximize an output variable (OUTV) with CODE equal to one.

3.16 SPARA Deck. A SPARA search routine performs a systematic variation of any chosen input variable, defined by VARY. The input deck containing the variable to be changed must be specified with the DECK parameter. If there are multiple decks, NTH is set to identify which deck contains the variable to be varied. The initial value of the variable to be tried is set by FROM, the increment of change by BY, and the final value by TO.

Up to four \$PARA decks are simultaneously permissible, which means a four-dimensional variation matrix can be filled. A multidimensional parametric variation can result in many hundreds or thousands of runs, therefore the user must clearly identify the region of interest as narrowly as possible to minimize excessive run time.

The print options for the parametric variations are selected by POPT(5) in the \$INFO deck.

3.17 <u>\$PMAX Deck.</u> The \$PMAX option performs an internal search over a selected propellant characteristic to achieve a maximum breech pressure. To use this option, the user must specify the propellant variable to be varied with the VARY parameter and give two initial guesses, TRY1 and TRY2. The following guesses are based on interpolation from these values. If multiple propellant decks are present the NTH parameter must be set to identify which propellant deck is to undergo the changes. The user-defined maximum breech pressure is PMAX and the allowed error is EPS. Bounds can be set on the range of variations with the MIN and MAX variables. The LOOP parameter sets a limit on the maximum number of iterations allowed in the search (default is 20).

The user can minimize convergence time of the search by adjusting LOOP and EPS. If there are multiple local pressure maximums, the specific peak can be specified with the NPMX parameter. If intermediate information during the search is desired, the parameter PRNT can be set to 1.

4. TEST CASES

Following the conclusions, four sample calculations are performed using metric units. The first is a simplification of the standard test case number 6 from the IBHVG2 "User's Guide." It is simplified by merging the two propellant decks into one, and removing the multiple \$PMAX and \$PARA decks, which iterate for a specific pressure and parametrically vary the propellant geometry.

The resulting test deck is a representative example of an optimized 120-mm gun loaded with JA2. The first three sample calculations show:

- 1. performance of the unmodified gun;
- 2. adding 1 kilojoule electric per gram of JA2; and
- 3. additionally designing the propellant for a flat pressure pulse.

These three cases are illustrated in Figure 10. A fourth case shows how the trajectory output can be printed in English units.

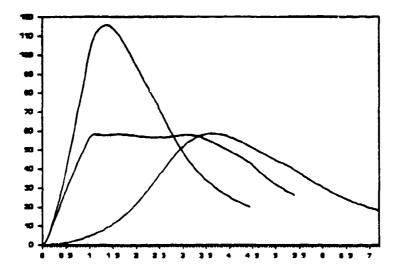


Figure 10. Breech pressure (MPa) vs. time (ms).

Case 1 shows a typical propellant burn, with the rising pressure curve, peaking at about 3.5 ms. Due to the relatively long time involved in this pressure risc, the projectile has time to accelerate down the barrel before the propellant has an opportunity to do its most efficient work. This reduces the gun efficiency.

In Case 2, the electrical energy, which is only 16.5% of the total, is delivered in a trapezoidal pulse during the first millisecond of the shot, to speed up the propellant combustion. The result is an early, steep pressure rise, which increases the muzzle kinetic energy by 46%, but also overpressures the gun.

In Case 3, the propellant gas generation rate is adjusted to restrain the maximum pressure so the gun is not overpressured. The muzzle kinetic energy improvement of 27% is less than for Case 2, but still well above Case 1. In this age of "designer" propellants, the gas generation rate versus time plot, combined with the pressure history from the simulation, can provide the guidance to the propellant designer to construct a layered propellant that meets the required performance specifications.

5. CONCLUSIONS

IBHVG2 is capable of modeling a wide variety of solid propellants of interest to the propulsion community with relative ease of use. The input file is capable of specifying and activating all available options for a simulation. Once the propellant deck is satisfactorily complete, variations in loading density, gun dimensions, and other optimizations are automated and relatively simple to make. With the modifications to allow the addition of parameters important in ET processes, modeling with IBHVG2 has been extended to include ETC guns. It is hoped that experimental thrusts can be accentuated and directed from results obtained using IBHVG2. In addition, safety in the laboratory may be increased by finding overpressure situations for a specific gun fixture.

The authors hope that this tutorial will be an aid to the new user of IBHVG2. Comments or suggestions for a future version are welcome.

INTENTIONALLY LEFT BLANK.

6. REFERENCES

- Bunte, S. W., and W. F. Oberle. "A Thermochemical Analysis of Proposed Working Fluids for Electrothermal Guns." U.S. Army Ballistic Research Laboratory, BRL-TR-3000, Aberdeen Proving Ground, MD, June 1989.
- Fickie, K., and R. Anderson. "IBHVG2—A User's Guide." U.S. Army Ballistic Research Laboratory, BRL-TR-2829, Aberdeen Proving Ground, MD, July 1987.
- Freedman, E. "BLAKE—A Thermodynamics Code Based on TIGER: "User's Guide" and Manual." BRL-TR-02411, U.S. Army Ballistic Research Laboratory, Aberdeen Proving Ground, MD, July 1982.
- Juhasz, A., K. Jamison, K. White, and G. Wren. "Introduction to Electrothermal Gun Propulsion." <u>Proceedings of the 25th JANNAF Combustion Meeting</u>, CPIA 498, Marshall Space Flight Center, Huntsville, AL, October 1988.
- McElroy, H. A., J. R. Greig, and A. A. Juhasz. "Plasma Augmented Gun Propellant." <u>Proceedings of 5th International Gun Propellant and Propulsion Symposium</u>, Picatinny Arsenal, NJ, 19–21 November 1991.
- Robbins, F. W., R. D. Anderson, and P. S. Gough. "New Pressure Gradient Equations for Lumped Parameter Interior Ballistic Codes." BRL-TR-3097, U.S. Army Ballistic Research Laboratory, Aberdeen Proving Ground, MD, May 1990.
- Wren, G. P., and W. F. Oberle. "A Coupled Thermochemistry Interior Ballistic Model and Application to Electrothermal-Chemical (ETC) Guns." ARL-TR-63, U.S. Army Research Laboratory, Aberdeen Proving Ground, MD, February 1993.

INTENTIONALLY LEFT BLANK.

APPENDIX A:

SUMMARY OF INPUT DECKS

(Updated Version of Appendix in BRL-TR-2829)

INTENTIONALLY LEFT BLANK.

A. SYNTAX RULES

Input data stream for IBHVG2 consists of a series of "decks." The start of each deck is identified by a line starting with a "\$" in the first column and followed by a four letter mnemonic. All lines of input data between decks should in principle be closely related ballistic parameters.

Inputs are free format in that more than one can be included per line. Comments may be incorporated by preceding them with a "\$" in any column other than the first. The formats are

variable =value

for ordinary unsubscripted variables and

for subscripted variables, with commas and/or blanks between consecutive variable/value constructs. Integer and real formats are legal for all numerical values. Character strings must be delimited with either apostrophes or quotes. All keywords, to include deck cards and variable names, must be in uppercase.

The first blank between consecutive variable/value fields is the legal delimiter, any additional ones are ignored. Blanks embedded in variable names, subscripts, or numeric values are illegal. Leading blanks in character strings are squeezed out.

An omitted "(sub)" in a subscripted variable is taken to be 1. Consecutive values fill locations sub, sub+1, sub+2, etc., while pairs of commas with nothing or blanks between them advance to the next subscript (i.e., a subscript is skipped over). All character variables default to blank strings while numerical variables default to either zero or a convenient value listed below. If a variable is multiply-defined, the last input overrides all previous ones. All syntax errors are flagged. A list of all valid deck names follows as well as descriptions of all variables within each deck.

IBHVG2 Version 500 series is a conversion to metric units from the previous level of IBHVG2 (Version 408) which uses Imperial units of pounds, inches, feet, and psi. In Version 500 series, all measurements of length are based on the meter (m), all mass measurements on the kilogram (kg), and pressure input units are the mega-pascal (MPa). A list of the constants used is in subroutine DATINP.

There are a few discrepancies. Units of pressure in the FORTRAN-coded equations use Pascals (Pa), while the unit of choice for input is the Mega-Pascal. Therefore, most instances of pressure during the input phase are converted internally from MPa to Pa without the user's knowledge. Three instances remain distinct and must be recognized by any program user attempting a FIND process or outputs via PDIS and TDIS. In these three cases, any reference to a pressure value from the \$TRAJ list assumes that pressures will be used in units of Pascals. PDIS and TDIS, as special cases for dealing with output displays, have provision for multiplication (MULT) or division (DIV) of the output values. The FIND deck as an input for an internal search process, has no such factor; any reference to a pressure value from the \$TRAJ deck must be in Pascals.

B. Decks in Alphabetical Order

SCOMM

All cards between a \$COMM and the next deck card are ignored to allow the tagging of a data input file with user comments.

SEND

This control card signifies end-of-input for the current case. IBHVG2 will then execute. Afterwards, it will start reading the next card, if any. This is to allow the processing of other runs or for the code itself to generate runs internally. An end-of-input condition for a user's input deck is processed as if the \$END card was read in. A frequent mistake by novice users is to include the \$END and follow it by a blank line. The code assumes this is another run and proceeds to produce errors due to insufficient information.

\$ETC

Allows introduction of electrical energy into the combustion chamber for electrothermal-chemical (ETC) gun simulation. This deck also allows the gas generation rate to be specified as a piecewise linear function of time. This option overrides the calculation of the surface areas and other features of the chemistry.

NPWR	number of power-time (-1) 3 (min = 2, max = 20)
TPWR	time of power input (s)
PWR	power at time TPWR (watts)
NBRN	numuer of gas generation rate-time pairs (min = 2, max = 20)
TBRN	time of gas generation (s)
BRN	gas generation rate at time TBRN (kg/s)

SFIND

For inputs to a general variation-and-search algorithm, utilizing function minimization techniques. Up to six \$FIND decks may be submitted in one run answing a variation in six dimensions. A list of additional option variables for outputting is found at the end of this section.

VARY	name of parameter including any subscript
DECK	name of deck containing parameter, four characters max; may not be PARA, PDIS, FIND, PMAX, or TDIS
NTH	number of deck if there are several with same name [default = 1]
FROM	initial value of parameter in proper units
EPS	convergence criteria for the varying parameter
OUTV	name of desired output variable from run completion variables (see end of this section)
CODE	0 to achieve desired value of OUTV variable 1 to maximize OUTV variable
VAL	desired value if CODE is 0, else ignored
MULT	multiplier for function-minimizer residual (default = 1.0)
MIN	minimum allowable value of VARY parameter [default = 0.0]
MAX	maximum allowable value of VARY parameter (default = 1.0E+10)

\$GUN

For variables related to gun-tube geometry, namely:

NAME TYPE	name of gun; 28 characters max
CHAM CV CVOL	chamber volume [m ³]
GRVE	groove diameter [m]
LAND	land diameter (m)
TRAV LENG	travel to shot-exit [m]
G/L	ratio of groove to land surface area; smooth-bore if G/L=0 [default]
TWST	rifling twist [calibers/turn] [default = 999]
LOPT	0 (default) to ignore LDEN 1 to calculate CHAM from total charge weight and LDEN 2 to calculate total charge weight from CHAM and LDEN; primer and charge weights must be specified; they are scaled proportionally to sum to required total charge weight
LDEN	ratio total charge weight/chamber volume kg/m ³ ; used when LOPT = 1 or 2 [default = 0.2] CAUTION: LDEN calculations are done after C. ch may have altered charge weights) is used.
CLEN	effective chamber length (in) for scaling in-chamber pussure gauge locations (default = CV/bore area)
NGAG	number of gauge locations (default = 0, max = 30)
GLOC	gauge location array of size NGAG [m] [defaults = 0.0]. Distance is measured (+) downtube from the breech or (-) into chambe from the initial position of the projectile base. CAUTION: IBHVG2 will discard duplicate or out-of-range values and will rearrange distances in ascending order, if necessary. This should be kept in mind when using, for example, a \$SAVE deck—the position you reference may not be the one the computer code decided upon.

\$HEAT

For heat-loss-related variables, namely:

TSHL	tube shell thickness for heat sink [m] [default = 0.0001016]
CSHIL	shell specific heat [J/kg-K] covering a broad range of steels [default = 460.316318]
RSHL	shell material density [kg/m ³] [default = 7861.0916]
TWAL	initial wall temperature [K] (default = 293.0)
но	free convective heat transfer coefficient for air in the tube [W/m ² -K] [default = 11.34821852]
HL	0 to ignore heat losses in energy balance 1 [default] to include heat losses

\$INFO

For run-related inputs, the variables are:

DELT	max integration time step (s) [default = 0.0001]
DLPU	1 [default] for DELP in units of time [s] 2 for DELP in units of projectile travel [m]
DELP	integrator logout and print step [s] or [m]; seset to DELT if DLPU = 1 and DELP < DELT
SOPT	0 to suppress file storage of run output [default] 1 to write trajectory data for each run into output file STORE for post-processing 2 to write only single-line summaries for each parametric run into file STORE; ignored if nonparametric runs are being conducted
GRAD	for Lagrange gradient (default) for Pidduck-Kent gradient Chambrage gradient. Requires description of chamber geometry in \$GUN in form of pairs of chamber diameter DIAM versus distance from breech face DIST with CPTS points in all
UNIT	unit system for output; not implemented yet, but will be a choice between 0 for SI and 1 for English

POPT	print option array of size 6 [all defaults = 1]. Detailed descriptions given below between the double bars:
POPT(1)	0 to suppress 1 to print
POPT(2)	0 to suppress trajectory print 1 to print default trajectory variables 2 to print user-specified STDIS variables
POPT(3)	0 to suppress 1 to print IB summary
POPT(4)	0 to suppress blowdown calculation 1 tube blowdown (to include tube recoil when the recoil options is in effect, see \$RECO) until first rarefaction wave reaches breach face 2 tube blowdown until specified breech pressure BLRP in \$INFO has been reached (reduced printing) 3 tube blowdown as in (2) but with more detailed intermediate printing NOTE: Analysis for POPT(4) = 2 or 3 is an extension of Con.cr's equations in POPT(4) = 1, although this analysis is strictly valid only until rarefaction wave reaches breech face.
POPT(5)	0 to honor above print options for every run of parametric variation 1 to honor above print options for first run of parametric variation and print a single- line summary thereafter 2 like 1, but summary print variables supplied via \$PDIS specifications
POPT(6)	is currently unused
RUN TITL	run title on output pages; 48 characters max
EPS	maximum error for integrator time-step adjustment and transition tolerances (default = 0.0002)
CONP	O for usual non-constant pressure run (default) I for run with constant pressure maintained by varying the burning rate of the single charge 2 for run with constant pressure maintained by varying the surface area of the single charge
PRES	desired constant breech pressure (psi) when CONP option is 1 or 2
BLPR	desired breech pressure for blowdown calculation with POPT(4) = 2 or 3 in \$INFO
TOL	error tolerance [MPa] for PRES (default = 1.0)

SPARA

For parametric variations; up to four SPARA decks per run permit a four-dimensional matrix to be systematically tried. The DECK must contain a nominal value of the variable to be VARY'd.

VARY	name of parametric variable including any subscript	
DECK	name of deck containing variable; four chars max; may not be PARA, PDIS, FIND, PMAX, or TDIS	
NTH	deck number if there is more than one [default = 1]	
FROM	initial value of variable	
το	final value of variable	
BY	increment/decrement value	

SPDIS

Each deck defines one variable to be printed in lieu of the default set for each line of the parametric summary print. There can be up to 11 \$PDIS decks in effect; 1 for each variable printed for the interior ballistic cycle. Be sure to include the line POPT(5)=2 (print option) in the \$INFO deck. To write the summary information to a file attached to UNIT=7, include the line SOPT=2 in the \$INFO deck. (\$PDIS is similar to the \$TDIS deck.) A list of additional option variables for outputting is found at the end of this section.

show	name of variable to print; four chars max
DECK	name of deck containing the desired variable; any deck may be named except PARA, PDIS, FIND, and PMAX
NTH	number of deck if more than one (default = 1)
MLLT	number to multiply data value by [default = 1.0]
DIV	number to divide data value by [default = 1.0]
REMI REMK	20 character remark string to identify the variable being displayed

SPMAX

For variation of charge weight or web to achieve a desired maximum breech pressure. If web is varied, grain ratios rather than grain dimensions may be the better choices in the \$PROP deck concerned. The \$PROP deck must contain a nominal value of charge weight and web, even though one or the other will be varied in the \$PMAX operation. Note that a DECK='PROP' card is not needed in a \$PMAX; the program knows that it must be varying some propellant characteristic. If you include DECK='PROP', the program will complain but will still do the proper things.

VARY	variable name in a \$PROP deck including any subscript
NTH	number of \$PROP deck [default = 1]
TRYI	first value of VARY to try
TRY2	second value of VARY to try; third and subsequent guesses are based on interpolation. NOTE: the last two guesses from the previous run are employed as the first two guesses in second and subsequent \$PARA runs
PMAX	maximum breech pressure (MPa) sought
EPS	error tolerance [MPa] for PMAX; [default = 1.0]
LOOP	max number of tries before quitting (default = 20)
MIN	minimum allowable value of VARY parameter [default = 0.0]
MAX	maximum allowable value of VARY parameter [default = 1.0E+10]
NPMX	 0 (default) if PMAX refers to the max breech pressure ever achieved during the run n where n ∈ {1,2,,5} if PMAX refers to the NPMX-th local breech pressure maximum achieved

SPRIM

For primer data. The "primer" is considered completely burned at the start of integration. For this reason, it is considered wise to include only enough primer to reach sufficient pressurization to ignite the propelling charge. Real primers are usually modelled with IBHVG2 by simulating the function with both a \$PRIM and a \$PROP deck. A typical correspondence is 10% by weight for the \$PRIM and 90% as a \$PROP. Constant-pressure runs may include or exclude a primer. A primer is mandatory for conventional simulations.

NAME TYPE	name of primer, 28 characters max
GAMA	specific heat ratio
FORC	force [J/kg]
cov	covolume (m³/kg)
ТЕМР	flame temperature [K]
CHWT WT CHGW C	weight (kg)

SPROJ

For projectile-related variables.

NAME TYPE	projectile designation; 28 characters max
PRWT WT	projectile weight [kg]
COPT	0 [default] to ignore C/M 1 to calculate PRWT from total charge weight and C/M 2 to calculate total charge weight from PRWT and C/M; primer and all charge weights must be specified, but they will be scaled proportionally to sum to the required total charge weight
С/М	used when COPT=1 or 2; ratio of total charge weight and projectile weight [default = 1.0]
SOPT	0 (default) bypass PRWT calculation based on subprojectile parameters and sabot formula 1 find PRWT based on projectile weight estimation formula of Burns 2 find PRWT based on same weight estimation formula using coefficients yielding 15% lighter sabot
WTSP	subprojectile weight [kg]
LSP	subprojectile length (m)
DSP	subprojectile diameter (m)
PDES	max design pressure [MPa] for saboted projectile
SABO	sabot weight [kg]; not input—set by IBHVG2

SPROP

Defines a main propelling charge element IBHVG2 will recognize up to five such decks and considers them independently (i.e., order is unimportant). The following are basic input variables most useful for describing homogeneous, undeterred grains:

NAME TYPE	name of propellant; 28 chars max
RHO DENS	density (kg/m³)
GAMA	specific heat ratio
FORC	force [J/kg]
cov	covolume [m ³ /kg]
ТЕМР	flame temperature [K]
CHWT WT CHGW C CW	weight (kg)
ALPHA	burning rate exponent, α
ВЕТА	burning rate coefficient, β (m/s – MPa ^α) (where burning rate ≡βP ^α (m/s) where P is mean pressure in (MPa)
EROS	erosive burning coefficient, empirical factor multiplied by projectile velocity [m/s] to add to burning rate [default = 0.0]
GRAN FORM	granulation code chosen from 7PF (or 7P), 1PF (1P), CORD, RECT (SLAB), SPHR (BALL), SLOT, 37HX (37H), 19HX (19H), 19PF (19P), GEN, PIE (STAR), GHEX (HEX), MONO

The following form functions have been added to IBHVG2 since the <u>User's Guide</u> (Anderson and Fickie 1987) was published.

a) Flattened ball powder grains produced from ball powder by rolling to a pancake shape with constant thickness. The form function name is PAN or CAKE, and the geometry is defined by DIAM and THCK. DIAM corresponds to the outer diameter or maximum width. THCK corresponds to the thickness of the rolled portion or distance between parallel plane surfaces. If

only the original ball diameter and target thickness are known, the form function will calculate the final disk diameter when DIAM is the negative of the value of the original ball diameter (DIAM < 0). In this case, the computed disk diameter is printed during the propellant description phase of program output.

- b) Rosette form function ROSE. The geometry is similar to that described in ARBRL-MR-03380. The required dimensions are: perf diameter, web thickness (as WEB or as WI and WO where WO corresponds only to outermost web), and length. Additionally, the number of perf rings NRNG as described in the general hexagon form function must be specified. Layering is allowed on any or all surfaces.
- c) General hexagon (GHEX) form function. GHEX may have a different thickness of the outer web. Previously, all webs were equal.

FORM	PAN(CAKE)
	ROSE

WI WIN	inner web for cylindrical/hexagonal grains [m]
wo wout	outer web for cylindrical/hexagonal grains [m]
WM WMID	middle web for cylindrical/hexagonal grains [m]
WEB WB	common value of all inner, middle, and outer webs (m); also resets WI/O
D DIAM GDIA	grain diameter, if applicable [m]
PD DP PDIA	perf diameter, if applicable [m] [default = 0]
SLOT	slot width in SLOT and PIE grains [m]
NSLT	number of diametral slots in PIE grain ≥ 2
NRNG	number of concentric rings of perfs around central perf in HEX and rosette grains; ≥ 0 [default = 2]
L GL LEN GLEN	grain length, if applicable [m]
WDTH	grain width in RECT grains [m]
THCK	grain thickness in RECT grains [m]
NSUR	number of depth/surface pairs for GEN grain (default = 1, max = 20)
DEPB	depths-burned array [m] for GEN grains; ignored if NSUR = 1
SURF	surface area array [m ²] for GEN grains
IGNC	code specifying charge ignition: 0 to ignite at start of integration [default] 1 to ignite at some time [s] 2 to ignite at some projectile travel [m] 3 to ignite at some mean pressure [MPa] 4 to ignite at some Z (mass fraction burned) of the charge described by the previous \$PROP deck

THRC	threshold value for ignition if IGNC > 0
IGNS	array of size 3 specifying ignition codes for the perf, end, and lateral grain surfaces, respectively; same codes as IGNC; ignored if IGNC > 0.0
THRS	array of threshold values for surface ignition
РА-В	O [default] for standard treatment of charge; set automatically if grain has no perfs or if runs has either constant-pressure option set 1 for perf-augmented burning of charge until grain fracture
DSCF	Robbins-Horst discharge coefficient in weight flux computation for perf-augmented burning model [default = 1.0]
FRAC	 0 [default] for no user-defined grain fracture criterion of charge with PA-B = 1. NOTE: web burn-through turns off perf-augmented burning. 1 to specify pressure-difference grain fracture threshold for charge with PA-B = 1. NOTE: web burn-through triggers fracture.
NFRG	number of fragments when 1PF grain fracture ≥ 1
THRF	absolute value of difference between chamber and perf pressures for grain fracture [MPa]; ignored if FRAC = 0 (default = 0.0)

IBHVG2 will calculate grain dimensions if given either actual measurements, or alternatively, a single measurement combined with ratio specifications. This latter technique is quite useful when the code is used to optimize a charge design. For example, a CORD grain can be defined by D and L, or by L and the ratio L/D. For a 7-perforated grain, WI and DP together with WI/O, D/DP, and L/D will completely specify the grain geometry. The slot width of a SLOT or PIE grain will be calculated given SW/D and D. Care must be taken to avoid over-specified or inconsistent information since the computer program may make arbitrary or poor decisions. IBHVG2 prints the grain dimensions prior to ballistic calculations; experienced users of the code always scrutinize this portion of the output for any surprises.

L/D	grain length/grain diameter
L/DP L/PD	grain length/perf diameter
D/DP D/PD	grain diameter/perf diameter

L/WD	grain length/grain width
WD/T	grain width/grain thickness
SW/D	slot width/grain diameter
wvo	inner web/outer web for multiperforated grains; web eccentricity for single perf grains [default = 1.0]

For deterred grains, further (or replacement) inputs to handle variable thermochemistry and burning rates are necessary. Visualize each grain having, in general, three disjoint surfaces:

Surface	Description	
P	perf (includes the slot, if any)	
E	end	
L	lateral	

Extending inward from each surface are layers 1, 2, 3, and 4 (the innermost or "core"), and any or all of the first three may be of zero thickness (nonexistent) on one or more of the P, E, or L surfaces. The core layer is always present and its properties, unlike those of the outer layers, are independent of depth. As there is only one common 4th layer, L-specifications for the core override all others to prevent conflicts. All depth-varying properties are consecutively defined at the outer surface of each layer from the outside in so each of the following is an array of size 4. Linear interpolation is performed by IBHVG2 when intermediate values are required.

RHOP RHOE RHOL	density (kg/m ³)	on P surfaces on E surfaces on L surfaces
GAMP GAME GAML	specific heat ratio	on P surfaces on E surfaces on L surfaces
FRCP FRCE FRCL	force [J/kg]	on P surfaces on E surfaces on L surfaces
COVP COVE COVL	covolume (m³/kg)	on P surfaces on E surfaces on L surfaces
TMPP TMPE TMPL	flame temperature [K]	on P surfaces on E surfaces on L surfaces

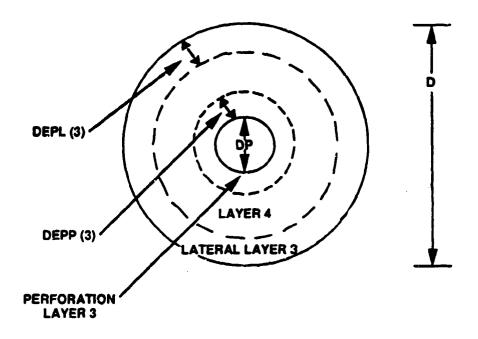


Figure A-2. Two-layer, single-perf grain (end view).

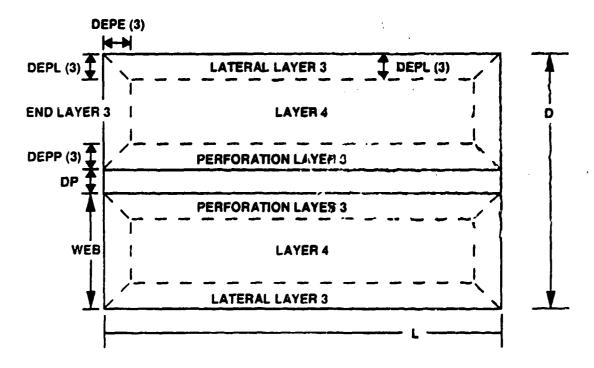


Figure A-3. Two-layer, single-perf grain (lateral-view).

Array of size 3 specify the transition depths [m] between the first and second, the second and third, and the third and fourth layers, respectively, for each surface (measuring from the surface).

DEPP DEPE DEPL	transition depths	on P surfaces on E surfaces on L surfaces
	[defaults = 0.0]	

Transition depths will be calculated by IBHVG2 if positive ratios specifying transition depths as fractions of surface-to-surface distance are input. Arrays of size 3 store the ratios [the default for all values is 0.0].

DP/S	ratios of transition depths on P surfaces to WI; used for perforated grains only
DE/S	ratios of transition depths on E surfaces to: • min(GL,WDTH) for RECT • GL for perforated and CORD grains
DL/S	ratios of transition depths on L surfaces to: • D for CORD and SPHR grains • THCK for RECT grains • WI for perforated grains
FP/L	ratios of DP/S to DL/S; DP/S values will be found given FP/L and DL/S; useful for defining a relation between transition depths on P and L surfaces

Finally, burning rate for the outer surface of each layer may be incorporated via several alternative methods. It should be noted that interpolation is linear for depths and betas, but logarithmic for alphas and tables of pressure versus burning rates.

NTBL	method of specifying burning rate inputs absolute value is number of table entries on every surface layer; range of values: -10 to +10 < 0 to specify betas and alphas as tabular functions of mean pressure [MPa], NTBL triples in all = 0 to define one beta/alpha pair [default] > 0 to specify burning rates [m/s] as tabular functions of mean pressure [MPa], NTBL pairs in all. NOTE: if NTBL = 1, burning rate is constant so corresponding pressure value, if any, is ignored.
PRIL	pressures [MPa] on outside of layer 1, L surface. PR2L, PR3L, PR4L, PR1E, PR2E, PR3E, PR4E, PR1P, PR2P, PR3P, PR4P are defined similarly.

BRIL	burning rates [m/s] on outside of layer 1, L surface. BR2L, BR3L, BR4L, BR1E, BR2E, BR3E, BR4E, BR1P, BR2P, BR3P, BR4P are defined similarly.
CF1L	burning rate coefficients (betas) on outside of layer 1, L surface. CF2L, CF3L, CF4L, CF1P, CF2P, CF3P, CF4P are defined similarly
EXIL	burning rate exponents (alphas) on outside of layer 1, L surface. EX2L, EX3L, EX4L, EX1E, EX2E, EX3E, EX4E, EX1P, EX2P, EX3P, EX4P are defined similarly

\$RECO

For recoil data. In the model currently available, the gun tube freely recoils under the influence of breech pressure less resistance pressure. This option has not been fully tested and should not be considered reliable.

RECO	0 for fixed tube, no recoil [default] 1 to employ recoil option
RCWT WT	weight [kg] of tube and recoiling parts
NAME TYPE	name of recoil system; 28 characters max

\$RESI

This precedes resistance pressure inputs. The variables are:

NPTS	number of travel/pressure pairs (min = 0, max = 20)
TRAV	projectile travel array of size 20 (m)
PRES	resistance pressure array of size 20 [MPa]
AIR	0 to suppress adding in air resistance 1 to include air resistance (default)
HTFR	fraction of work done to overcome barrel resistance which is used to pre-heat t be walt; $0.0 \le HTFR \le 1.0$ [default = 0.0]

A factor to allow the bottom distance profile to be raised or lowered during an iterative searching process can be specified. The factor works in conjunction with \$FIND or \$PARA.

FACT	factor by which the resistances (in MPa) will be multiplied [default = 1.0]
RFPT	point in the PRES ana, where factoring will begin; factor will be applied to all subsequent points [default = 3]

SSAVE

Actually, not a deck card, but a control card. If it is the first card in a run after an \$END card, the values of all input variables are retained, so that succeeding decks need only update selected variables. If an \$END card is not followed by a \$SAVE card, all input variables must be reinitialized.

STDIS

Each deck defines one variable to be printed in lieu of the default set for each line of the trajectory print. There can be up to 11 \$TDIS decks in effect—one for each variable printed for the interior ballistic cycle. Be sure to include the line POPT(2)=2 (print option) in the \$INFO deck. To write the trajectory information to a file attached to UNIT=7, include the line SOPT=2 in the \$INFO deck. (\$TDIS is similar to the \$PDIS deck). The list of option variables available for use is found at the end of this section.

SHOW	name of variable to print from deck TRAJ; four characters max
MULT	number to multiply data value by (default = 1.0)
DIV	number to divide data value by [default = 1.0]
REMI REMK	20 character remark string to identify the variable being displayed

Trajectory Variables

Below is a list of keyword variables which can be used in conjunction with the \$TDIS, \$FIND, and \$PDIS decks to reference quantities other than the default set. To use them with \$PDIS and \$FIND, one

must include the line DECK='TRAJ'; a reference within \$TDIS assumes the keyword will come from the following list. Test cases 3 demonstrates the use of \$TDIS to change the trajectory display printed during the ballistic cycle.

MEAN	mean gas pressure in chamber [Pa]
PRFP	array of size 5 of mean gas pressure in perfs [Pa] of each charge; equal to mean if no perf-augmented burning in that charge at current time step
GAGE	array of size 30 of gauge pressure [Pa]
BRCH	breech pressure [Pa]
BASE	pressure at projectile base [Pa]
PDOT	d(mean chamber pressure)/dt [Pa/s]
PDTP	агтау of size 5 of d(mean perf pressure)/dt [Pa/s], one for each charge
TBAR	mean gas temperature in chamber [K]
PRFT	array of size 5 of mean gas temperature in perfs [K] of each charge; equal to TBAR if no perf-augmented burning in that charge at current time step
FRCR	bore-friction resistance pressure [Pa]
AIRR	air resistance pressure [Pa]
TOTR	sum of FRCR and AIRR
TWAL	temperature of tube wall shell [K]
WTB	array of size 5 of weight burned of each charge [kg]; reference by subscript
WTBR	array of size 5 of weight-burning rate of each charge [kg/s]; reference by subscript
WTBT	total weight of gas in chamber [kg]
PREJ	projectile translational kinetic energy [J]
PRJ%	PRJE * 100 / TOTE
PRPE	propellant and gas kinetic energy [J]
PRP%	PRPE * 100 / TOTE
ROTE	projectile rotational kinetic energy [J]
ROT%	ROTE * 100 / TOTE

	
FRTE	barrel-frictional work to tube [J]
FRT%	FRCE * 100 / TOTE
FREE	barrel-frictional work not absorbed as heat to the tube wall [J]
FRE%	FREE * 100 / TOTE
DRGE	work done against air in barrel [J]
DRG%	DRGE * 100 / TOTE
RECE	kinetic energy of recoiling tube [J]
REC%	RECE * 100 / TOTE
нете	energy lost as heat convected to tube wall [J]
нет%	HETE * 100 / TOTE
LOSE	sum of all energy losses [J]
LOS%	LOSE * 100 / TOTE
TOTE	total chemical energy released by combustion [J]
EDOT	d(TOTE)/dt (J/s)
GASE	internal energy of gas [J], i.e., TOTE - LOSE
GAS%	GASE * 100 / TOTE
SRF	array of size 5 of burning-surface area of each charge [m ³]; reference by subscript
SRFT	total surface area of all ignited charges [m ³]
TIME	time [s]
TRAV	projectile displacement from initial position [m]
VEL	ground-based projectile velocity (m/s)
ACCL	projectile acceleration [G's]
z	array of size 5 of charge weight fractions burned; reference by subscript
DB-P	array of size 5 of depth burned into P surface of each charge (m); reference by subscript
DB-E	same as above for E surfaces
DB-L	same as above for L surfaces
DB-F	same as above for F (fracture) surfaces
BR-P	аттау of size 5 of burning rate on P surface of each charge [m/s]; reference by subscript

BR-E	same as above for E surfaces
BR-L	same as above for L surfaces
BR-F	same as above for F (fracture) surfaces
EPWR	electrical power (watts)
EENE	electrical energy integrated from t=0 [J]
XBRN	gas generation rate (kg/s)

RUN COMPLETION VARIABLES

These are output variables defined after a complete IBHVG2 run. Typically they represent some global extrema which can only be ascertained at the conclusion of ballistic computation. For example, a maximum pressure is determined after shot ejection, while there could be several local maxima during the pressure history. The variables may be referenced by name using \$PDIS (with DECK='OUT') or by \$FIND as the value inserted for OUTV.

PMAX	max breech pressure [MPa]
HUMP	агтау of size 5 of local breech pressure maxima [MPa]
GMAX	array of size 30 of gauge pressure maxima [MPa]
VMUZ	muzzle velocity [m/s]
AMAX	max acceleration [g's]
BMAX	max base pressure [MPa]
х@во	array of size 5 of projectile position [m] at charge burnouts; reference by subscript
PMUZ	base pressure at shot exit [MPa]
ZMUZ	array of size 5 of charge weight fractions burned at shot exit; reference by subscript
IMPL	final impulse (momentum [N-s])
LDEN	calculated loading density [kg/m ³]

INTENTIONALLY LEFT BLANK.

APPENDIX B: SAMPLE CASES

INTENTIONALLY LEFT BLANK.

B.1. SAMPLE CASE 1

This is a simplified version of IBHVG2 Benchmark test case 6. The simplifications are the removal of the \$PMAX and \$PARA decks, and combination of the two propellant decks into a single, 8-kg load.

While the input is basically the same, the output is not. The STDIS decks direct the display of three new variables: the electric power, the integrated electric energy, and the propellant gas generation rate. The first two of these are 0 in this case. The third shows the gas generation rate as a function of time.

This case is a baseline against which the other two cases should be compared. The breech pressure traces for all three cases are shown in Figure 10 on page 20.

The input deck:

```
SIMPLIFIED INHVG2 BENCHMARK TEST CASE 6
SINFO
     RUN - '120HH T6 MITHOUT PRESSURE CONSTRAIMT'
GRAD - 2 POPT - 1,2,1,0,3 SOPT
                                                    DELT - 3E-6 DELP - 5E-5
     GRAD - 2
EPS - 0.001
                                              SOPT - 0
SHEAT
     SCUM
     HAME - '120MM GUN TEST CASE' CHAM - 0.009946948
                                                         GRVE - 0.1199896
                             G/L - 1.
     LAND - 0.1199896
TWST - 99
                                              TRAV - 4.752594
SPROJ
     NAME - 'APFSUS' PRWT - 7.09872
50004
   PDIS' VALUES USED WITH PARAMETRIC PRINT OPTION POPT(5)=2
SPDIS
 SHOM-'PMAX' DECK-'OUT' DIV-6894.757
SPDIS
 SHOW-'CHWT' DECK-'PROP' NTH-2 DIV-0.45359237
SPDIS
SHOW-'DIAM' DECK-'PROP' NTH-2 DIV-0.0254
 SHOW-'PD' DECK-'PROP' NTH-2
                               DIV-0.0254
SPDIS
 SHOW-'WEB' DECK-'PROP' HTH-2 DIV-0.0254
SPDIS
 SHOW-'VMUZ' DECK-'OUT' DIV-0.3048
 SHOW- 'ZMUZ (2) ' DECK- 'OUT'
SPDIS
 SHOW-'LDEN' DECK-'OUT'
```

```
SRESI
        NPTS = 4 AIR = 1
TRAV = 0, 0.02032, 0.0762, 4.7498
PRES = 0.6894757, 17.2368925, 0.6894757, 0.6894757
STDIS
           SHOW-'TIME'
STDIS
           SHOW-'TRAV' DIV-.0254 REMK-'INCHES'
$TDIS
                             HULT-3.2608333 REMK-'FT/S'
STDIS
                             REMOK- GRAVITIES
           SHOW-' ACCL'
STDIS
           SHOW-'BACK' DIV-6894.757 REME-'PSI'
STOIS
           SHOW- 'HEAM'
                             DIV-6894.757 REME-'PSI'
STOIS
                            DIV-6894.757 RESK-'PSI'
           SHOW-'BASE'
STOIS
           SHOW-'EPWR' REME-'WATTS ELECTRIC'
STDIS
           SHOW-'EEME' REME-'JOULES ELECTRIC'
STDIS
           SHOW-'2(1)'
STDIS
           SHOW-'XBRM' REMX-'BURN RATE'
SRECO
        NAME - 'NONE'
                                      RECO - O
                                                               RCWT - 0
SPRIM
                                      CHMT - 0.301573966
FORC - 635176.7375
TEM - 2000
        NAME - 'BENITE'
        GAMA - 1.25
COV - 0.001083819
SPROP
        HAME - 'JA2 7P'
RHO - 1586.611868
COV - 0.000992778
HTBL-4
                                     CHYT - 0.0
GAMA - 1.2257
TEMP - 3400
                                                                GRAN - '79F'
FORC - 1142277.932
EROS - 0.0000000
        PR4L- 13.789514, 27.579028, 68.94757, 172.368925

BR4L- 0.02667, 0.038608, 0.074422, 0.166624

LEN - 0.0163322 DIAM - 0.010668 PD - 0.000508

WI - 0.0019304 MO - 0.0018796
SEND
```

Produced the following output:

IBHVG2.504

TIME

```
NAME - '120med GUN TEST CASE' CHAM - 0.009946948 GRVE - 0.1199896
G/L - 1. TRAV - 4.752594
TWST - 99
                                                   TSHL - 0.0001143 CSHL - 460.3163186 RSHL - 7861.0916
TWAL - 293 HO - 11.348218 HL - 1
                                                                                                                'POIS' VALUES USED WITH PARAMETRIC PRINT OPTION POPT (5)-2
                                                                                                                                                                                                                                            NPTS = 4 0, 0.02032, 0.0762, 4.7498
TRAV = 0, 0.02032, 0.0694757, 0.6894757
                                                                                                                                                                                                                                                                                                       MULT-3.2808333 RENX-'FT/S'
                                                                                                            SIMPLIFIED IBHVG2 BENCHMARK TEST CASE 6
                                                                                                                            SHON-'PHAX' DECK-'OUT' DIV-6894.757
SPDIS
SHOM-'CHWT' DECK-'PROP' NTH-2 DIV-0.45359237
                                                                                                                                                                                                                                                                                                                                  SHOW-'BRCH' DIV-6894.757 REMK"'PSI'
                                                                                                                                                                                                                                                                                          DIV-.0254 REMK-' INCHES'
                                                                                                  NAME - 'APFSDS' PRNT - 7.09872
                                                                                                                                                                                                                                                                                                                     REMIK - ' GRAVITIES'
                                                                                                                                                                                                                                                                                          SHOH-' TRAV'
                                                                                                                                                                                                                                                                                                                     SHOM-. ACCL.
                                                                                                                                                                                                                                                                                                       SHOM-, VEL
                                                                                                                                                                                                                                                                             SHOM-, TIME,
                                     9 --> SHEAT
9 --> SUBAT
10 --> SGUN
                                                                                                                                                                                                                                                                                                       44 --> 5TDIS
47 --> 5TDIS
48 --> 5TDIS
50 -->
                                                                                                                                                                                                                                                                                   43 --> $TDIS
44 -->
46 --> $TDIS
--> $CO##
                                                                                      14 -->
15 --> $PROJ
               --> $ INFO
                                                                                                         $005
                                                                                                                                                                                                                                                                        --> STDIS
                                                                                                   16 -->
                                                                                                                                                                                                                                                   111
```

TIME

IZUIM TE MITHOUT PRESSUME CONSTRAINT	IBHVGZ.504	.504 DATE	TIME	
TAPE: LICHE GUN TEST CASE RECOVE DIAMETER (M): THIST (CALS/TURN): SHELL THICKNESS (M): 10.000114 INITIAL SHELL TEMP (K): 293.	CHAMBER VOLUME (M3): LAND DIAMETER (M): BORE AREA (M2): SHELL CP (J/KG-K): A:R HO (W/M**2-K):	0.00995 0.11999 0.01131 460.3163 11.3482	TRAVEL (M): GROOVE/LAND RATIO (-): HEAT-LOSS OPTION: SHELL DENSITY (KG/M3):	4.75259 1.000 1 7861.0920
	TOTAL WEIGHT (KG):	7.099	NEIGHT PREDICTOR OPTION:	•
AIR RESISTANCE OPTION: RESISTIVE PRESSURE MULT INDEX: 3	WALL HEATING FRACTION: RESISTIVE FACTOR	N: 0.000 1.000	FRICTION TABLE LENGTH:	
PRESSURE (MPA)	I TRAVEL (M)	PRESSURE (MPA)	I TRAVEL (M) PRES	PRESSURE (MPA)
0.689	3 0.076	689.0	4.750	0.689
MAX TIME STEP (S): 3.000005 PRINT OPTIONS: 1 2 1 0 2 1 GRADIENT MODEL: PIDDUCK-KENT	PRINT STEP (S): STORE OPTION:	0.000050	HAX RELATIVE ERROR (-): Constant-pressure option:	0.00100
•	TYPE: NONE		RECOLLING WEIGHT (KG):	ö
1.0838E-03	GAPPIA (-): FLAME TEMP (K):	1.2500	FORCE (J/KG): WEIGHT (KG):	635177. 0.001574

1176

		/11/	10.065 15.488 19.280	21.071 26.820	טננ ננ	36.754	44.90	51.1/3	57.536	70.526	77.139	83.824	20.5	104.25	111.17	125.13	132.16	139.95	. 60 03	1,7.55	18 .49	192.81	216.52	228.89	241.61	254.64	5	304.74	323.57	343.20
		/10/	0.00000 0.13267E-03 0.25596E-03	0.32255E-03 0.57140E-03	CO.2C0000	0.12527E-02	0.169816-02	3.218CSE-02	0.27550E-02	0.40910E-02	0.48625E-02	0.57043E-02	0.001/46-02	0.86609E-02	0.97931E-02	0.122825-01	0.136416-01	0.150776-01	0.1861/2-01	0.200146-01	0.21890E-01	C. 23890E-01	3 282 28E-01	0.306786-01	0.332196-01	0.35907E-01	0.38752E-UI	0.45023E-01	0.484755-01	0.52154E-01
		/ 3/	0.00000	0.00000		00000.0	0.00000	0.0000	00000	0.00000				0.0000	0.0000.0	00000	000000	0.0000		0.00000		•	0000		•	•	00000			0.00000
TIME		/8 /	0.00000	0.0000.0 0.00010		0.0000	0.0000	00000.0	0.0000	00000	0.0000	0.0000	00000	0.00000	0.0000	00000	0.0000	0.0000	0.0000	0.0000	0.0000.0	0.0000	0000	0.00000	0.0000	0.0000	0.0000	00000	0.0000	0.0000.0
DATE		/ /	29.574 66.328 99.989	87.946 138.25	יר סטר	275.72	363 53		578.91	٠.	1004.6	1174.0	1359.3	1772.2	2000.0	2244.3	2776.1	3064.6	3.275.	4051.4	4424.2	4820.2	5683.0	6151.1	6643.8	7161.5	נייסרר	6,000	9533.1	10212.
19/2/C2.504	INCHES FT/S GRAVITIES PSI PSI PSI AMTTS ELECTRIC JOULES ELECTRIC	3 /	29.574 6.132 99.983	118.10		370.23	488.19	623.77	949	1139.6	1348.9	1577.4	1825.2	2379.6	2686.5	3013.4	3727.4	4114.0	4527.8	5439.8	5940.4	6472.9	ניפנט/	6259.0	8450.6	9615.7	10346.	11116.	12800.	13712.
-	INCHES FT/S FT/S GRAVIT PSI PSI PSI PSI DATTS JOULES	/ 5;	29.574 66.328 99.989	134.73	.,	422.36	556.92	711.46	986./8	1300.1	1530.9	1799.5	2082.2	2714.6	3064.8	3437.8	4252.3	4694.2	5165.4	6205.7	6.9119	7383.4	8063.9	9422.0	10177.	10970.	11002.	1261.	14602.	15643.
ŧ	TRAJ 1 TIME TRAJ 1 TRAV TRAJ 1 VCL TRAJ 1 ACCL TRAJ 1 MEAN TRAJ 1 BASE TRAJ 1 EENE TRAJ 1 EENE TRAJ 1 2(1)	* '	0.00000	0	3	126.10	293.33	404.27	528.90	83.83	983.16	:160.5	2.05.1	1764.9	1988.7	2222.8	2718.7	2979.2	3251.3	3834.7	4145.5	4468.6	9.508.4	5506.9	5873.7	6249.4	6633.9	7445	-	8749.5
E CONSTRAINT	10000000000000000000000000000000000000	/8/	0.00000	000	PROJECTI	0.14/88	0.78618	1.3454	2.094	4.2476	5.6951	7.4177	9.4355			20.839														
THOUT PRESSUR	ORY VARIABLE	/2/	0.00000 0 1	0.00000 6.35829E-05	STANCE OVENCO	0.20569E-04	0.55204E-03	0.11826E-02	0.22045E-02	0.59164E-02	0.88860E-02	0.12806E-01	0.17846E-01	0.32035E-01	0.415835-01	0.53051E-01	0.82662E-01	0.10128	0.12278	0.17547	0.20722	0.24298	0.28305	0.37743	0.43243	0.49310	0.55979	טעייני ט	0.19987	0.89462
LONTE WITHOUT	TRACECTORY	/1 /	0.00000 0.00000 0.500006-01 0.00000 0.04125E-01 0.00000	0.10000	KREL KESI	0.20000	0.30000	0.35000	0.4000	0.50000	0.55000	0.6000	0.65000	0.75000	₩,	0.85000		1.0000	1.0500	1.1500	1.2000	1.25.	1.3500	1.4000	1.4500	1.5000	1.5500	1.6000	1.7000	1.7500

		/11/		406.77										752.08																		
		/10/	0.560726-01	0.64668E-01	0.74360E-01	0.79646E-01	0.85242E-01	0.97403E-01	0.10399	0.11092	0.12507	0.13390	0.14230	0.16022	0.16975	0.17965	0.20055	0.21154	0.22288	0.24654	0.25085	0.27145	0.28432	0.31004	0.32444	0.33824	0.35224	0.36639	0.300.0	C 4004.0	0.41810	
		/6 /	0.00000	0000	0.0000	0.00000	0.0000	0.0000	0.0000	00000	00000	0.00000	0.0000	0.0000	0.0000	0000	0.0000	0.0000	00000	0.0000	0.0000	0.0000	9000	00000	0.0000	0.00000	0.0000	0.0000			00000	; ; ; ;
TIME		/8 /	0.00000	00000	0.00000	0.00000	00000	0.0000	0.00000	00000	0.0000	0.0000	0.0000	00000.0	0.0000	00000	0.0000	0.0000	00000	0.0000	0.0000	0.0000	0.0000	00000	0.0000	0.00000	0.0000	0.0000			00000	
DATE		// /	10928.	12468.	14151.	15044.	15970.	17910.	18918.	19947.	22049.	23113.	24178.	26291.	27327.	20341.	30263.	31199.	32072.	32696	34386.	35045.	35644.	36653.	37063.	37410.	37695.	37919.	38083	20240	30257	, , ,
18HVG2.504	INCHES FT/S FT/S FSI PSI PSI MATS ELECTRIC JOULE: ELECTRIC	/9 /	14673.	16741.	19001	20200.	21443.	24048	25402.	26783.	29606.	31034.	32464	35300.	36691.	30054.	10661	41891.	43062.	45208	46171.	47055.	47858	49214	49765.	50230.	50613.	50914.		51763	51368)))
-	INCHES FT/S GRAVIT; PSI PSI PSI PSI NATTS JOULE:	/\$ /	16739.	19096.	21676.	23045.	24463.	27434.	28979.	30555.	33775.	35404.	37035.	40271	41050.	43412.	46306.	47789.	49126.	51573.	52672.	53681.	54598.	56144	56772.	57303.	57740.	58083.		. 58504.	58601	; ; ; ;
t	TRAJ 1 TINE TRAJ 1 TRAV TRAJ 1 VE'. TRAJ 1 BACH TRAJ 1 BACE TRAJ 1 BASE TRAJ 1 EEWE TRAJ 1 EEWE TRAJ 1 EEWE	/+/	9676.4 10656.	11688.	13915.	15110.	16359.	19016	20420.	21871.	24569.	25759.	26950.	29313.	30471.	31605.	33775.	34798.	3573.	37556	38356.	39091	39757.	40880	41334.	41718.	42032.	42279.	42639.	47573.	42637.	•
RE CONSTRAINT	LES: 72 11 12 12 12 13 14 14 14 14 14 14 14 14 14 14 14 14 14	/ 3/	195.83	213.04	254.97	278.31	303.61	360.46	392.18	426.19	501,14	541.62	584.02	674.54	722.63	32.56	87.76	932.94	989.71	1001	1166.8	1231.1	1294.5	1424.3	1490.5	1557.3	1624.7	1692.5	1760.7	1.678.1	1637	естер
THOUT PRESSURE	۷۸8 ۸	/2 /	0.99781	1.2332	1.5138	1.6736	1.8461	2.2457	2.4714	2.7168	3.2723	3.5850	3.9226	4.6770	5.0961	5.5445	6.5340	1.6772	7.6539	8.621	5.5947	10.315	11.072	107.71	13.578	14.492	15.447	16.442	17.478	16.334	20.41	5 3
120MM To WITHOUT	TRAJECTORY	11 /	1.8000	1.9000	2.0000	2.0500	2.1000	2.2000	2.2500	2.3000	2.4000	2.4500	2.5000	2.5000	2.6500	2.7000	2.8000	2.8500	2.9000	0000	3.0520	3.1000	3.1500	900	30,0	3.3507	3.4000	3.4500	3.5000	3.5500 0055 E	3.6000 8.0000	. ~

		/11/	937.73	923.85	79.516	896.99	986.76	E0.478	053.35	841.52	629.46	BC4 . B2	792.35	779.02	35.48	742.29	729.89	717.58	693.34	601.44	669.69 658.13	646.72	635.52	624.50	613.69	592.66	499.79	452.76	416.24	385.03	332.84	310.44
		/10/	0.42430	0.45376	0.6633	0.49823	0.51307	0.52.0	0.55744	0.57214	0.50679	0.61588	0.63031	0.64465	40.63	0.68709	0.70103	0.71485	0.74217	0.75565	0.76902	0.79530	0.00930	0.82125	0.83400	0.85913	0.87091	0.48187	0.09104	0.90050	0.91543	0.92194
		/6 /	0.00000	0.0000	00000	0.0000	0.0000		0000	00000.0	0.000	00000	0.0000	0.0000		00000	0.0000	0.0000	0.0000	0.0000		0.0000	0.0000	0.0000	00000	00000	0.0000	0.0000	0.0000	0.0000	0.0000	0.0000
TIME		/8 /	0.00000	0.0000		0.0000	0.0000	0.0000		0.0000	0.0000		0.0000	0.0000	00000	0.0000	0.0000	0.00000	0.0000	0.00000		0.0000		0.0000	0.0000			0.00000		0.0000	00000	0.0000
DATE		/ı /	36253.	30119.	37986.	37614.	37377.	3/111.	36503.	36167.	35814.	15061	34667.	34264.	33633.	33016.	32591.	32165.	31312.	30886.	7000	29623.	29209.	28798.	28393.	27596.	27180.	26742.	26278.	25778.	24742.	24218.
IBHVG2 . 504	INCHES FT/S GRAVITIES PSI PSI PSI MATTS ELECTRIC JOULES ELECTRIC	/9 /	51362.	51103.	\$0.00	50504.	50186.	49629.	49013.	48562.	48087.	4707	46548.	46007.	13435.	44330.	43760.	43188.	42042.	41471.	40902.	39775.	39219.	38668.	38123.	37053	36495.	35907.	35284.	34612.	13221	32510.
	INCHES FT/S GRAVITI PSI PSI PSI PSI PSI PSI PSI BATTS I BURN R	/5 /	58594.	58390.	57828	57616.	57253.	56845.	55915.	55400.	54858.	51706	53102.	52485.	51856.	50572.	49922.	49270.	47962.	47310.	46661.	45376.	44741.	44113.	43491.	42271	41633.	40963.	40252	39486.	37899	37097.
-	TRAJ 1 TIME TRAJ 1 TRAV TRAJ 1 VCL TRAJ 1 ACCL TRAJ 1 MEAN TRAJ 1 BASE TRAJ 1 EENE TRAJ 1 EENE TRAJ 1 Z(1)	/• /	42630.	42468.	42315.	41663.	41610.	41305.	40611.	40227.	39823.	39402	38517.	38058.	37590.	36636.	36153.	35667.	34695.	34211.	33768.	32772.	32299.	31832.	31369.	10461	29987.	29488.	28961.	28393.	27217.	26623.
RE CONSTRAINT	S: 12	/ 3/	1966.2	2103.1	2214.3	2306.8	2374.0	2440.7	2572.5	2637.5	2701.9	2828.7	2091.0	2952.6	3013.	3132.8	3191.4	3249.2	3362.3	3417.0	3472.4	3579.4	3631.7	3603.3	3734.1	3.1016	3682.2	3930.1	3977.1	4023.2	4080.4	4156.0
WITHOUT PRESSUR	TORY VARIABLE	/2/	20.831	23.273	25.333	27.242	20.646	30.091	33.099	34.662	36.264	39.582	41.298	43.052	14.841	48.529	50.427	52.359	56.326	58.360	50.427	64.659	66.822	69.017	71.242	75.783	78.098	100.00	62.614	65.214	960.06	92.576
IM 91 MWD	: RAJECTORY	/1/	3.6500	3.7500	3.6000 0000 0000 0000	3.9000	3.9500	.0000	↑. 1000 • 1000	4.1500	4.2000	4.2500 4.2500	• •	•	•	4.5500	•	•		•	0000	4.9500	5.0000	5.0500	5.1000	2,200	5.2499	5.2999	5.3499	5.3999	6664.5	5.5499

		/11/	209.95	253.72	237.60	222.64	195.76	103.65	172.34	161.76	151.85	142.56	125.67	117.98	110.76	103.98	91.587	65.930	80.599	75.572	978.07	62.120	50.121	54.341	50.765		4.175	671.19	38.26	34.472	•	
		/10/	0.92792	0.93849	0.94317	0.94748	0.95514	0.95852	0.96165	0.96453	0.96718	0.96967	0.67183	0.97578	0.97751	0.97934		0.98346	0.96473	0.96592		0.98907	0.9888	0.99083	0.99166	0.99241	0.99311		0.99438	0.99493		
		'8 '	0.0000	0.0000	0.0000	0000	00000	00000	0.0000	0.0000	0.0000	00000		0.0000	0.0000	00000	00000	0.0000	0.0000	0.0000		00000	0.0000	0.0000	0.0000	00000	00000		36	00000		
TIME		/8 /	0.0000	00000	0.0000	0000	00000	00000	0.0000	0.0000	0.0000	00000		0.0000	0.0000	00000	00000	00000	0.00000	0.0000		00000	0.0000	0.0000	00000	0.0000	9000		20000	20000		
DATE		// /	23696.	22664.	22150.	21661.	20402	20224	19765.	19317.	1980.	18453.	1636	17239.	16055.	16484.	16123.	15431.	15104.	14785.	14175.	13002	13599.	13323.	13056.	12797.	12545.	15367	. 79021	11736		
IBHVG2.504	INCHES F7/3 GRAVITIES PSI PSI PSI OULES ELECTRIC JOURN RATE	'	31617.	30431.	29752.	29066	2770	22.55	26539.	25937.	25350.	2477.	21676	23146.	22632.	22132.	21176	20723.	20281.	19052.	196.15.	18619	10259.	17869.	17530.	17182.	16816	.6169	.06143.	15762	•	
	INCHE F7/8 F7/8 F7/8 F7/8 F8I F8I BATTS	/5 /	36297.	34717.	33942.	33179.	32430.	30978	30275.	29509.	20919.	28266.	2000	26406.	25818.	25249.	24696.	23641.	23136.	22647.	22172.	21264	20030.	20408.	19999.	19601	19215.		18678.	17001		
T.	TRAJ 1 TIME TRAJ 1 TRAV TRAJ 1 VEL TRAJ 1 BACH TRAJ 1 BACH TRAJ 1 BASE TRAJ 1 EEME TRAJ 1 EEME TRAJ 1 EEME	`	26030.	24060.	24286.	23721.	2367.	22091.	21570.	21062.	20566.	20082	9	16703.	18267.	17845.	17435.	16652.	16270.	15915.	15567.	1488	14565.	14252.	13948.	13652.	13365.	. 2061	12615.	12552.		
JRE CONSTRAINT		/8 /	4190.4	4280.2	4319.7	4356.4	1396.1	4468.9	4504.0	4534.3	4571.6	7.00	1.050	• • • • • • • • • • • • • • • • • • •	4727.7	4756.8	4/45.2	0.0	4866.5	4092.4	4917.7	y 7747	2000	5013.5	2036.2	5058	2000	5.101.5	7. 2216			
WITHOUT PRESSURE	TRAJECTORY VARIABLES	/2 /	95.083	100.17	102.75	105.35	107.98	113.30	115.99	116.70	121.44	124.19	120.96	132.56	135.39	130.24	141.10	146.47	149.79	152.71	155.66	161.59	164.58	167.58	170.59	173.62	176.66	27.67	182.76	183.64	EXIT	
120mm T6 WI	TRAJEC	/1/	5.5999	5.6999	5.7499	5.7999	20.00 20.00	5.9499	5.9999	6.0499	6.0999	6.1499	6.1999 6 24.00	6.2999	6.3499	6.3999	5677.4	6.5499	6.5999	6.6199	6.6999	, 1666 A	6.8499	6.8999	6.9499	6.9999	7.0499	5660.	7.1499	4447./	ų	

TIME

		•	0.00	100.00	100.00	66.62 33.38	21.7. 0.00.00 0.00.00 0.00.00
		JOULES	ö	40296660.	40296660.	26847150. 13449523.	8748316. 2998033. 4405. 4405. 117852. 1536728.
MJ22LE	1,220 4,7526 1569.95 123.9772 108.6146 80.9375 0.995						
2	3.629 0.5165 590.44 12637. 404.0384 364.1676 2634.1676 2634.1676 2634.1676	SUPMARY					KINETIC: ***********************************
CONDITIONS AT:	TIME (MS): TRAVEL (M): VELOCITY (M/S) ACCELERATION (G): BREECH PRESS (MPA): HEAN PRESS (MPA): BASE PRESS (MPA): CANTENP (K): Z CHARGE 1 (-):	ENERGY BALANCE SUPPLARY	ELECTRICAL ENERGY:	CHEMICAL ENERGY:	TOTAL ENERGY:	(1) INTERNAL GAS: (2) WORK AND LOSSES:	(A) PROJECTILE KINETIC: (B) GAS KINETIC: (C) PROJECTILE NOTATIONAL: (D) PRICTIONAL WORK TO TUBE: (E) OTHER FRICTIONAL WORK: (E) WORK DOME AGAINST AIR! (G) HEAT CONVECTED TO BORE: (H) RECOIL ENERGY:

LOADING DENSITY (KC/M3): 804.425
CHARGE WIZPROJECTILE WT: 1.127
PIEZOMETRIC EFFICIENCY: 0.403
ELECTICE ENHANCEMENT FACTOR: 0.000
EXPANSION RATIO: 6.403

B.2. SAMPLE CASE 2

This case differs from sample case 1 by the addition of 1 kJ of electric energy per gram of JA2 propellant. For 8 kg of JA2, that means 8 MJ of electrical energy.

This energy is (arbitrarily) delivered by means of a trapezoidal pulse in approximately 1 ms. The precise details are shown in the SETC deck below. The trapezoid rises linearly in the first 100 µs, remains flat for 900 µs, and then drops linearly in a final 100 µs. The two triangular rising and falling segments may be combined geometrically to show that the net result is a 1-ms pulse.

This early delivery of energy causes the JA2 to reach higher pressures than it was originally designed for, increasing the burn rate and therefore substantially increasing the peak pressure and decreasing the time required to reach it.

The input deck:

```
SIMPLIFIED IBHVG2 BENCHMARK TEST CASE 6
           WITH A 1 MS FLAT ELECTRIC PULSE
CONTAINING A TOTAL OF 1KJ ELECTRIC PER GRAM OF PROPELLANT
SINFO
      RUN - '120MM TE WITH 1 KJ/G ELECTRIC'
                                                  DELT - 5E-5 DELP - 5E-5
SOPT - 0
      GRAD - 2
                             POPT - 1,2,1,0,2
      EPS - 0.05
SHEAT
      TSHL - 0.0001143
TWAL - 293
                            C3HL - 460.3163186 RSHL - 7861.0916
HO - 11.340218 HL - 1
SCUN
      GRVE - 3.1199896
      LAND = 0.1199896
TWST = 99
SPROJ
      NAME - 'APPSOS' PRWT - 7.09872
    PDIS' VALUES USED WITH PARAMETRIC PRINT OPTION POPT(5)=2
SPDIS
 SHOW-'PMAX' DECK-'OUT' DIV-6854.757
 SHOW-'CHWT' DECK-'PROP' NTH-2 DIV-0.45359237
SPOIS
 SHOW-'DIAM' DECK-'PROP' NTH-2 DIV-0.0254
SPDIS
 SHOW-'PD' DECK-'PROP' NTH-2
                                  DIV-0.0254
SPDIS
 SHOW-'WEB' DECK-'PROP' NTH-2
                                  DIV-0.0254
SPDIS
 SHOW-'VMUZ' DECK-'OUT' DIV-0.3048
 SHOW='ZMUZ(2)' DECK='OUT'
 SHOW-'LDEN' DECK-'OUT'
      NPTS - 4
      NPTS = 4 AIR = 1
TRAY = 0, 0.02032, 0.0762, 4.7498
PRES = 0.6894757, 17.2368925, 0.6894757, 0.6894757
STOIS
        SHOW-'TIME'
STDIS
        SHOW-'TRAV' DIV-.0254 REMK-' INCHES'
```

```
STDIS
            SHOW-' VEL'
                                 MULT-3.2808333 REMK-'FT/S'
STOIS
             SHOW-'ACCL' REMK-'GRAVITIES'
STDIS
             SHOW-' BRCH'
                                 DIV-6894.757 REMX-'PSI'
$TDIS
                                  DIV-6894.757 REMK-'PSI'
             SHOW-'MEAN'
STOIS
            SHOW-' BASE'
                                  DIV-6894.757 REMK-'PSI'
STOIS
             SHOW-'EPWR' REMX-'WATTS ELECTRIC'
STOIS
             SHOW-'EDIE' REDEK-'JOULES ELECTRIC'
STDIS
            SHOW-'2(1)'
STDIS
            SHOW-'XBRN' REMK-'BURN RATE'
SRECO
         NAME - 'NOME'
                                           RECO - 0
                                                                       RCWT - 0
         NAME - 'BENITE'
GAMA - 1.25
COV - 0.001083819
                                          CHWT - 0.001573966
FORC - 635176.7375
TEMP - 2000
SPROP
         NAME = 'JA2 7P' CHMT = 8.0
RHO = 1586.611868 GAMA = 1.225°
COV = 0.000992778 TEMP = 3400
                                                                       GRAN - '7PF'
FORC - 1142277.932
EROS - 0.0000000
         NTBL-4
PR4L- 13.789514, 27.579028, 68.94757, 172.368925
BR4L- 0.02667, 0.038608, 0.074422, 0.166624
LEN - 0.0163322 DIAM - 0.010668 2D - 0.030508
WI - 0.0019304 WO - 0.0018796
SCOMM
         DEFINE A TRAPEZOIDAL ELECTRIC POWER PULSE
8 GIGAMATTS FOR 1 MILLISECOMD,
MITH 100 MICROSECOND LINEAR RAMPS UP AND DOWN.
SETC
         NPWR = 4
PWR =0.0, 8E9, 8E9, 0.0
TPWR=0.000,0.0001,0.001,0.0011
S END
```

Produced the following output:

TIME

```
NAME - '120mm GUN TEST CASE' CHAM - 0.009946948 GRVE - 0.1199896
LAND - 0.1199896 5/L - 1. TRAY - 4.752594
TWST - 99
                                                 DELT - SE-5 DELP - SE-5 SOPT - 0
      SIMPLIFIED IBHVG2 BENCHMARK TEST CASE 6
WITH A 1 MS FLAT ELECTRIC PULSE
CONTAINING A TOTAL OF 1KJ ELECTRIC PER GRAM OF PROFELLANT
                                                                                 CSHL - 460.3163186 RSHL - 7861.0916
HO - 11.348218 HL - 1
                                                                                                                                                            'PDIS' VALUES USED WITH PARAMETRIC PRINT OPTION POPT (51-2
                                                                                                                                                                                                                                                                                                                         NPTS = 4 AIR = 1
TRAV = 0, C.02032, 0.0162, 4.7498
PRES = 0.6894757, 17.2368925, 0.6894757, 0.6894757
                                                                                                                                                                                                                                                                                                                                                                                                    MULT-3.2808333 REMK-'FT/S'
                                                                                                                                                                                             SHOM-'CHMT' DECK-'PROP' NTH-2 DIV-0.45359237
                                             RUN - '12Gen 16 WITH 1 KJ/G ELECTRIC'
GRAD - 2
EPS - 0.05
                                                                                                                                                                                                                                                                                                                                                                                   DIV-.0254 REMK-' INCHES'
                                                                                                                                                                                                                    SPDIS
SHOH-'PD' DECK-'PROP' NTH-2 DIV-0.0254
SPDIS
SPDIS
SHOH-'WEB' DECK-'PROP' NTH-2 DIV-0.0254
SPDIS
                                                                                                                                                                                                     SPDIS
SHOM-'DIAM' DECK-'PROP' NTH-2 DIV-0.0254
                                                                                                                                            NAME - ' APESOS' PRNT - 7.09872
                                                                                                                                                                                                                                                                                                                                                                                                                    REMIK - CRAVITIES
                                                                                                                                                                            SHOM- PMAK DECK- OUT DIV-6894,757
                                                                                                                                                                                                                                                                               SHOW- 2MUZ (2) ' DECK- 'OUT'
                                                                                TSHL = 0.0001143
                                                                                                                                                                                                                                                                                       --> SPDIS
--> SHOM='LDEN' DECK='OUT'
                                                                                                                                                                                                                                                                                                                                                                                   SHON-'TRAV'
                                                                                                                                                                                                                                                                                                                                                                                                                    SHOME, ACCL.
                                                                                                                                                                                                                                                                                                                                                                                                    SHOM-, VEL,
                                                                                                                                                                                                                                                                                                                                                                  SHON-'TIME
                                                          SPROJ
                                                                                                                                                                                                                                                                                                                                                                                           --> $TDIS
                                                                                                                                                                    $PD15
                                                                                                                                                                                     --> SPDIS
                                                                                                                                                                                                                                                                                                                                                                                                           49 --> $TDIS
50 -->
--> SCOM
                                                                                                                                                                                                                                                                                                                                                           --- $'TD1S
                                                                                                                                                                                                                                                                                                                                                                           --> $TDIS
                                                                                                   SGE
                                                                                                           1111
                                                                                                                                                                                              îîîî
                                                                                                                                                                                                                      11111111
                                                                                                                                                                                                                                                                                                                         îîîî
                                                                                                                                                             îî
```

TIME

120MM T6 WITH 1 KJ/G ELECTRIC

SHOM-'BRCH' DIV-6894.757 REME-'PSI'	SHOR-' REAN' DIV-6894,757 RESER-'PSI'		SHOM-' BASE' DIV-6894.757 REMR-'PSI'		SHOW- FPWN REMN- MAILS ELECTRIC.	SHOW FENE, BENE, JOHNES ELECTRIC.		SNO#+, 2(3),		SHOM-' KBRN' REMK-' BURN RATE'			NAME - MOME - RECO - 0 RCMT - 0			ITE' CHAT .	1 - 1.25 FORC -	COV - 0.001063819 TEMP - 2000		CHNT - 6.0 GRAN -	- 1586.611868 CANA - 1.2257	- 0.000992778 TEMP - 3400 EROS -		13.789514, 27.579028,	L- 0.02667, 0.038608, 0.074422, 0.166624	K - 0.0163322 DIAM -	MI - 0.0019304 NO - 0.0018796			DEFINE A TRAPEZOIDAL FLECTRIC PONER PULSE		MITH 100 MICHOSECOND LINEAR RAMPS UP AND DOMM.		~ •	PWN -0.0, 8E9, 8E9, 0.0	TPWR-0.000, 0.0001, 0.001, 0.0011		
STDIS	\$101\$	STOIS		\$7015	STOLE		STOIS		STOTS			SRECO			SPRIK				SPROP														SETC					SENO
îî	îî	î	î	î	îî		î	î	î	î	?	î	^	î	î	î	?	î	?	î	A	î	î	î	î	î	î	?	î	î	î	î	?	î	î	î		î
7. 2. 5	S S	55	9 (5 5	,	3 9	3 5	3	63	3	6.5	9	5	9	69	2	1	72	73	Z	75	76	ני	78	9	8	•	8	6	ev ev	89	96	8	8	6	8	6	8
CARD	2 5 5 5	SAS	CARG	9 5			2 S	288	CARD	CARD	28	280	8 80	SA.	3	CARD	2	CARD	CAR	S	CARO	SAB	9 80	CARO	CANO	SAB	CARB	CARB	2	2	CARD	CARO	280	2	980	2	5	SAR5

	4.75259 1.000 1): 7861.0920	0		¥	PRESSURE (MPA)	0.689		-): 0.05000 T108: 0.05000		.0		615177. 0.001574
TIME	TRAVEL (M): GROOVE/LAND DATIO (-): HEAT-LOSS OFTION: SHELL DENSITY (KG/M3):	WEIGHT PAEDICTOR OPTION:		FRICTION TABLE LENGTH:	I TRAVEL (M)	4.750		MAX RELATIVE ERROR (-): CONSTANT-PRESSURE OPTION:		RECOILING WEIGHT (KG)		FORCE (J/KG): NEIGHT (KG):
1 DATE	0.00995 0.11999 0.01131	7.099		0.000	PRESSURE (MPA)	0.609		0.000050				1.2500
1BHVG2.504	CHAMBER VOLLME (M3): LAND DIAMETER (M): BORE ANEA (M2): SHELL CP (JARG-K):	TOTAL WEIGHT (KG):		MALL HEATING FRACTION: RESISTIVE FACTOR	I TRAVEL (M) PRE	3 0.076		PRINT STEP (S): STORE OPTION:		TYPE: NONE		GAMEA (-): FLAME fEMP (K):
ELECTRIC	r cASE 0.11999 99.0 0.000114			M: 1 ULT INDEX: 3	PRESSURE (MPA)	0.609		0.000050 1 2 1 0 2 1 XUCK-KENT		0		1.0830E-03
120MM T6 MITH 1 KJ/G ELECTRIC	- GUN TUBE - TYPE: 120M GUN TEST CASE GROOVE DIAMETER (M): TWIST (CALS/TURN): SHELL THICKNESS (M):	- PROJECTILE -	- RESISTANCE -	AIR RESISTANCE OPTION: RESISTIVE PRESSURE MULT INDEX:	I TRAVEL (M)	1 0.000 2 0.020	- GENERAL -	MAX TIME STEP (S): PRINT OPTIONS: 1 2 GRADIENT MODEL: PIDDUCK-KENT	- RECOIL -	RECOIL OPTION:	- PRINER -	TYPE: BENITE COVOLUME (M3/KG):

TIME

8.000 0.0000E.00 0.000508	END SURFACES (TH	00000	100,000	1586.612	1.2257	1142278.	9.9278E-04	3400.0	13.790	27.579	66.948	172.369	0.02667	0.03861	0.07442	0.16662																	
0 : (E) : (E)																																	
(KG): IGN AT AMETER	AYER BOUND				****				!					-																			
MEIGHT CHARGE PERF DI	PROPERTIES AT LAYER BOUNDARIES OF 1ST 2ND					1	-							1 1 1 1 1 1		-																	
7PF 0 0.009144 0.001880	PROPE			•	•	•	•		•	•	•	•	•		-	•																	
4805.1	SURFACES 4TH	0		1586.612	1.2257	1142276.	9.9278E-04	3400.0	13.790	27.579	69.94	172.369	0.02667	0.03861	0.07442	0.16662	LAT SURFACES	#L	0.00000	100.000	1586.612	1.2257	1142276.	9.9278E-04	3400.0	13.790	27.579	68.948	172.369	0.02667	0.03862	0.07442	0.16662
GRAINS: CKARGE IGN CODE: GRAIN DIAMETER (M) OUTER WEB (M):	ES OF PERF 3RD						5			-	-					1								5							-		-
GRAINS: CKARGE IGN COD GRAIN DIAMETER OUTER WEB (M):	AYER BOUNDARI 2ND					1 1 1 1		-			1	-				-	AYER BOUNDARI	GN2		-	•	•	1 1 1 1 1 1 1										
0.00000 0.016332 0.001930	PROPERTIES AT LAYER BOUNDARIES OF PEAF SURFACES 15T 2ND 3RD 4TH								•						-		PROPERTIES AT LAYER BOUNDARIES OF	15T				!								-			
TYPE: JA2 7P EROSIVE COEFF (-): GRAIN LENGTH (M):	2		AT DEFTH (M):	•	GAVERA (-):		COVOLUME (M3/KG):	FLAME TEMP (K):	(MPA)	PRESSURES	MEAN PRESSURES (MPA):	MEAN PRESSURES (MPA):	RATES (RATES	BURNING RATES (M/S):	BURNING RATES (M/S):	å		AT DEPTH (M):	ADJACENT LAYER WT 6:	DENSITY (KG/M3):	GAPPIA (-):	FORCE (J/KG):	COVOLUME (M3/KG):	FLAME TEMP (K):	PRESSURES (MPA)		(MPA)	S RPA	_	RATES		BURNING RATES (M/S):

		/11/	10.065	2-03 58.936		-02 119.98		334		502.1		-01 679.93		12.04.01			:-01 1249.3			1071		1717.8	1762.6		1780.9	1779.2	1.0771	1756.0	1753.2		0.01/1		1647		
		/10/	0.00000 0.40390E-04	106 0.32698E-0		006 0.125446-02	07 0.517316	07 0.82524E	107 0.12203E-01	363071.0 704	07 0.22876E	07 0.29687E-01	07 0.37544E	07 0.46498E-01				07 0.10942	07 0.12592	07 0.14380			0.228				07 0.32696	0.35	01 0.35670		1000	07 0 43153	07 0.45796	0 TH O CO.	22222
		/6 /	0.00000	10 0.10000E+06		10 2 . 40000E	10 0.12000E+	10 0.16000E	10 0.2000E+	10 0.24000E+	10 0.28000E+	10 0.32000E	10 0.3600021	10 0.40000£407	10 0 4 8000E+	10 0.52000E+	10 0.56000E+	10 0.60000E	10 0.64000E		700076	10 0 1 00005	0 . BOOODE			0.80000E	0.80000E+	0.80000E	0.600005+		0.800002.00	100000	0.80000E+07	7 BOOOD C	,,,,,,,,,,,,,,,,,,,,,,,,,,,,,,,,,,,,,,,
TIME		/8 /	0.00000 0.11370£+10	0.40000E+10		0.800000510	0.80000E+	0.80000E+	0.80000E+	0.80000E+	0.80000E+	0.80000E+	0.80000E+	0.80000000	0.80000E+	0.30000E+	0.80000E+	0.80000E+	0.80000E+	0.400000.0	0.00000	0.4000054	9513.2	0.0000	0.0000	0.0000		0.0000	0.0000	00000	00000		00000		>>>>
DATE		// /	29.574	604.26	,	2291.6	7067.6	9686.3	12483.	15460.	18621.	21963.	25483.	29173.	37010.	41119.	45316.	49564.	53820.	38033.			71551	72961.	74064.			75525.			75430			. הנרנר	
IBHVG2.504	INCHES FRYS FRYS PSI PSI PSI MATTS ELECTRIC BURN RATE	/9 /	29.574	811.47	,	307706	9489.8	13006.	16761.	20759.	25002.	29490.	34216.	19170.	49694	55210.	.98809	66550.	72264.	. 1367	03440							3	0.10141E+06	30.000.00	0.101782+06	0.100012500	98951		
18	INCHES FT/S GRAVITIES GRAVITIES PSI PSI PSI WATTS ELE JOULES ELE	/5 /	29.574	11.526		3510.3	10826.	14837.	19121.	23682.	20523.	33642.	39034		56691.	62984.	69413.	75921.	82440.	66694.	70174	0.106125+06	0.10960E+06	0.11176E+06	0.113456+06	0.11466E+06	0.11540E+06	0.11569E+06	0.11569E+06	30.0033.0	0.113342406	0.113006.106	0.112885.06	901305111	*****
	TRAJ) TIHE TRAJ 1 TRAV TRAJ 1 ACL TRAJ 1 MEAN TRAJ 1 MEAN TRAJ 1 ENER TRAJ 1 EVEN TRAJ 1 EVEN TRAJ 1 Z(1)	/ * /	0.00000	564.64	- PROJECTILE MOVING	2452.0	7763.4	10644.	13689.	16892.	20245.	23736.	27348.	31063.	38688.	43499.	48523.	53663.	58873.	. 10100	70866	17583.	19675	01547.	82773.	83650.	84161.	84378.	84 380.	. , , , ,	. 19769	. נפונם	82279	97710	
CTRIC	72.64.53.75.75.75.75.75.75.75.75.75.75.75.75.75.	/ 3/	0.00000	٥٠	ω'		18,783							230.95			483.15	565.33	655.84	134.73	677.07	0000	1226.3	1356.3	1408.5	1622.4	1757.	1893.0	1913.7	3	2,000	7 40 60	2411.5	0 6796	21707
H I KJ/G ELECTRIC	FORY VARIABLE	/2/	0.00000	OT-START PRESSURE ACHI .50000E-01 0.29462E-04	BARREL RESISTANCE OVERCOM	0.70540E-03	0.11772E-01	0.272456-01	0.53005E-01	0.91990E-01	0.14729	0.22215	0.31992	0.4410	0.78608	1.0114	1.2787	1.5928	1.9587	C186.2	7 41 26	0403	4.737B	5.5124	6.3658	7.2990	8.3129	9.4080	9.583	SURE MAX DETECT	10.000	19.11	14.600	200	
120MM TE WITH	TRAJECTORY	/1/	0.00000 0.14212E-01	SHOT-START PRESSURE 0.50000E-01 0.2946	BARREL RESIS		0.2000				0.40000			0.55000		Γ.	0.75000	0.80000	0.85000	00000	20000	0500	1.1000	1.1500	1.2000	1.2505	1.3000	~	576	L PRES	1.4000	0004	1.5500	2007	2000

		/11/	1532.1	1406.0	1323.0	1282.0	1202.5	1166.3	1127.2	1056.7	1023.3	736.08	643.06	504.90	450.44	161.05	323.98	291.00	735.40	211.53	130.23	153.74	138.10	123.92	90.111	99.300 CCC 80	79.023	70.169	62.078	54.676
		/10/	7 0.53686	. ~ .	90				00		0				5	-		0		0			0		0.98825	, ,	-	0.9937	0	6.0
		/6 /	0.80000E+0	0.80000E+07	0.80000E+07	0.600006+07	0.80000E+07	0.80000E+0	0.80000E+07	0.80000E+07	0.80000E+07	0.80000E+07	•	0.80000E+07	0.80000E+07	0.80000E+07	0.80000E+07	0.80000E+07	0.80000E+07	∞ (0.800000000	0.80000E+07	0.80000E+07	0.80000E+07	0.80000E+07		RODODE	0.80000£+0	0.80000E+0	0.80000E+07
TIME		/8/	0.00000			0.0000			0.00000		0.0000			0.00000	0.000	00000	0.0000	0.0000			00000	00000	0.0000	0.0000	00000	0,0000	00000	0.0000	0.0000	
DATE		/1 /	70350. 69002.	66094	64574	61470.	59927.	56868.	55374.	52479.	51085.	49714.	46654.	45011.	41756.	40182.	37184.	35770.	33116.	31876.	1000	28500.	27485.	26522.	12606.	2300	23120	22370.	21655.	20974.
I9HVG2.504	INCHES FT/S GAVITIES PSI PSI PSI PSI MATS ELECTRIC JOULES ELECTRIC	/9 /	94459.		86703. 84633	82546.	80464. 78198	76357.	74350.	70463.	68591.	64778.	62642.	60437. 58234.	.99095	53952.	49928.	40028	44465.	42800.	41211.	38266.	36904.	35611.	34381.	33217.	3000	13036	29076.	28:62.
16 1	INCHES FT/S FT/S GRAVITIES GRAVITIES PSI PSI PSI RATTS JOULES ELE BURN RATE	/5 /	0.1076E+06	0.101248+06	98912.	94170.	91795. B9417	6 7109.	84819.	60385.	78250.	73900.	71462.	68947. 66434.	63961.	61549.	56958.	54791.	50726.	48827.	4.014.	43655.	42101.	40625.	39222.	3/889.	35414	34265.	33171.	32127.
	18AJ 1 11ME 18AJ 1 18AV 18AJ 1 ACCL 18AJ 1 BECH 18AJ 1 BECH 18AJ 1 EPWR 18AJ 1 EEWE 18AJ 1 ZENR 18AJ 1 XBRN	? '	78488.	73674.	71955.	68455.	66701.	63242.	61551.	58275.	56697.	53484	51686.	49831.	46154.	44376.	40990.	39392.	36394.	34992.	33654.	31175.	30027.	28937.	27901.	26916.	25026	24236.	23427.	22655.
LECTRIC	LES: / 1/ 2/ 2/ 2/ 2/ 2/ 2/ 2/ 2/ 2/ 2/ 2/ 2/ 2/	/6 /	2945.1	3187.4	3304.6	3530.5	3639.2	3848.2	3940.6	4141.3	4233.8	4323.7	4495.7	4577.4	4731.6	4804.6	1941.9	5006.5	5128.3	5185.8	5241.0	5345.2	5394.4	5441.8	5487.5	5531.6	5.14.2	5654.9	5693.2	5730.3
1 KJ/G E	VARIAB	/2 /	19.329	24.740	-	30.789	\sim $^{\circ}$	"	9	44.628	47.141	52,329	\$5.001	~ 0	~	66.171	\sim	vo c	•	•	~ (, –	•	0	103.41	106.72	110.05	116.79	0	123.62
120MM IS WITH	TRAJECTORY	/1/	1.7000	1.8500	1.9000	2.0000	2.0500	2.1500	2.2000	2.3000	2.3500	7.4500	2.5000	2.5503	2.6500	2.7000	2.8000	2.8500	2.9500	3.0000	3.0500	3.1500	3.2000	3.2500	3.3000	3.3500	3.4000			

		/11/	47.897 41.682 30.740 25.979 30.740 17.416 13.659 4.0007 4.0007 4.0007 4.0007 6.31865E-04 0.31865E-04 0.31865E-04 0.31865E-04 0.31865E-04
		/10/	0.000000000000000000000000000000000000
		/6 /	0.80000E+01 0.80000E+01 0.80000E+01 0.80000E+01 0.80000E+01 0.80000E+01 0.80000E+01 0.80000E+01 0.80000E+01 0.80000E+01 0.80000E+01 0.80000E+01 0.80000E+01 0.80000E+01 0.80000E+01 0.80000E+01 0.80000E+01
Time		/8 /	
DATE		/ı /	200 1991055 1991055 1991055 199105 19
IBHVG2.504	INCHES FT/S GRAVITIES PSI PSI MATTS ELECTRIC JOULES ELECTRIC	/9 /	225656 25656 25656 24666 24666 234180 22151 22151 22151 22151 24660 1990 1990 11990 11990 11952 11952 11952
	INCHES F1/S GRAVITI GRAVITI PSI PSI WATTS I JOULES	/\$ /	31133 20134. 20134. 20136. 275012. 251013. 22102. 22102. 22115. 20001. 20001. 20001.
	TRAJ 1 TIME TRAJ 1 TRAV TRAJ 1 ACCL TRAJ 1 ACCL TRAJ 1 MEAN TRAJ 1 MEAN TRAJ 1 EPUR TRAJ 1 EPUR TRAJ 1 EPUR TRAJ 1 EPUR	? /	2199 2019 2019 2019 1999 11999
CIRIC	>>>>>>>>>>>>>>>>>>>>>>>>>>>>>>>>>>>>>>	/8 /	55 6 6 6 6 6 6 6 6 6 6 6 6 6 6 6 6 6 6
120NM TO WITH 1 KJ/G ELECTRIC	TRAJECTORY VARIABLES	/2/	127.07 130.54 134.03 134.03 131.54 141.67 155.37 156.27 166.27 166.27 169.93 173.41 173.41 184.73 184.73
120MM T6 WIT	TRAJECT	;;	3.6500 3.7000 3.8000 3.8000 3.9000 3.9500 4.0500 4.1500 4.2500 4.3500 4.4000 4.4000 4.4000 4.4000 4.4000 4.4000 4.4000

T AC

		•	16.50	63.50	100.00	39.60	26.00.00.00.00.00.00.00.00.00.00.00.00.00
		JOOLES	. 100000	40494540.	48494540.	29307090. 19106650.	12781610. 4380237. 6436. 0. 44183. 186391. 1707790.
AUSSLE	4.462 4.7526 1897.66 135.7455 118.9903 86.623 2667.						.
Ī	1.358 0.2434 583.30 64365. 797.6605 699.2045 520.7457 60.357	SUPPRARY					KINETIC: FOTATIONAL: FORMY TO TUBE FORMY HORK: FORMY HORK: FOTATIONAL HORK
CONDICTIONS AT:	TIME (MS): TRAVEL (M): VELDCITY (MVS) ACCELERATION (G): BACCELE (MPA): HEAM PRESS (MPA): HEAM TIME (K): Z CHARGE 1 (-):	ENERGY BALLANCE SURBARY	ELECTRICAL ENERGY:	CHEMICAL ENERGY:	TOTAL ENERGY:	(1) INTERNAL CAS: (2) NORK AND LOSSES:	(A) PROJECTILE KIMETIC: (B) GAS KIMETIC: (C) PROJECTILE MOTATIONAL: (E) OTHER FRICTIONAL WORK: (E) WORK DOKE AGAINST AIR: (G) HEAT CONVECTED TO BOKE: (H) RECOIL ENENGT:

LOADING DENSITY (NG/M3): 604.425
CHANGE MITPROJECTILE WIT: 1.127
PIEZOMETRIC EFFICIENCY: 0.296
ELECTRICAL EMMANCEMENT FAC.ON: 1.596
EXPANSION RAITU: 6403

B.3. SAMPLE CASE 3

Here, sample case 2 has been modified with the addition of propellant burn rate control. The burn rate has been adjusted to produce a constant-breech-pressure case. The gas generation rate table appears in the SETC deck below, after the electrical power input deck.

The table was constructed incrementally, by performing a series of runs, and adjusting each data point, working from left to right, to smooth out the pressure-versus-time trace. Note that this could not have been done with a model which assumes burn rate is a function of pressure alone. Over the long, flat region, the gas generation rate varies from 800 to 4,000 kg/s, even though the mean pressure, on which it "depends," remains nearly constant.

The mour acck:

```
SIMPLIFIED IBNVG2 BENCHMARK TEST CASE 6
MITH A I MS FLAT ELECTRIC PULSE
CONTAIN'NG A TOTAL OF 1KJ ELECTRIC PER GRAM OF PROPELLANT
PROPELLANT SURN RATE TAILORED FOR FLAT PRESSURE PULSE
SINFO
       PUN - 'T6, . KJ/G ELECTRIC, DEBIGNER BURN RATE' DELT - 5E-6 DELP - 5E-5
       FRAD - 2
EPS - 0.001
                                   POPT - 1,2,1,0,2
                                                            SOPT - 0
SHEAT
       TSHL - 0.0001143
TWAL - 293
                                  CSHL - 460.3163186 RSHL - 7861.0916
HO - 11.348218 HL - 1
SCUN
       NAME = '120001 GUN TEST CASF' CH.
LAND = 0.1199696 G/L = 1.
                                                CHAM - 0.009946946
                                                                            GRVE - 0.1199896
       LAND - 0.1199696
TWST - 99
                                                             TRAV - 4.152594
SPROJ
       NAME - 'APPEDS'
                               PRWT - 7.09872
     'PDIS' VALUE USED WITH PARAMETRIC PRINT OPTION POPT(5)=2
SPDIS
 SHOW+': 4AX' DECK-'OUT' DIV-6894.757
 3HOW+'CHWT' DECK+'PROP' NTH=2 DIV-0.45359237
SPDIS
 SHOW-'J'AM' DECK-'PROP' NTH-2 DIV-0.0254
 SHOW-'PD' DECK-'PROP' NTH-2
                                         DIV-0.0254
SPDIS
 SHOW- WER' DECK- PROP' NTH-2 DIV- . . 0254
SPDIS
 SHOW-' VMUZ' DECK-'OUT' DIV-0.3048
12015
 THO IS CALL (5) DECKSOUT'
 SHOW- 'LDEN' DECK- 'OUT'
       NPTS = 4 AIR = 1
TRAV = 0, 0.02032, 0.0762, 4.7490
PRES = 0.6894757, 17.2368925, 0.6894757, 0.6894757
```

```
STDIS
            SHOW-'TIME'
STDIS
            SHOW-'TRAV' DIV-.0254 REMK-'INCHES'
STDIS
            SHOW-'VEL'
                                MULT-3.2808333 REMK-'FT/S'
STDIS
            SHOW-' ACCL'
                                REMK-'GRAVITIES'
STDIS
            SHOW-'BRCH' DIV-6894.757 REMX-'PSI'
STDIS
            SHOW- 'MEAN'
                                  DIV-6894.757 REMK-'PSI'
STDIS
                                  DIV-6894.757 REGK-'PSI'
            SHOW- 'BASE'
STOIS
            SHOW-'EPWR' REPOX-'WATTS ELECTRIC'
STOIS
            SHOM- ' EEME'
                                REMEN- JOULES ELECTRIC
STDIS
            SHOW-' Z (1) '
STDIS
            SHOW- 'XBRN' REMX- BURN RATE'
SRECO
        NAME - 'NONE'
                                          RECO - 0
                                                                      RCWT - 0
SPRIM
         NAME - 'BENITE'
                                         CHWT - 0.001573966
FORC - 635176.7375
TFMP - 2000
         GAMA - 1.25
COV - 0.001083819
SPROP
         NAME = 'JA2 7P' C'MET = 8.3
RHO = 1586.611868 CAMA = 1.2257
COV = 0.000992778 TEMP = 3400
                                                                    GRAN - '7PF'
FORC - 1142277.932
EROS - 0.0000000
         NTBL-4
        PR4L- 13.789514, 27.579028, 68.94757, 172.368925

BR4L- 0.02667, 0.038608, 0.074422, 0.166624

LEN - 0.0163322 DIAM - 0.010668 PD - 0.000508

MI - 0.0019304 MO - 0.0018796
SCORE
        DEFINE A TRAPEZOIDAL ELECTRIC POWER PULSE
100 MEGAMATIS FOR 1 MILLISECOND,
WITH 100 MICROSECOND LINEAR RAMPS UP AND DOWN.
SETC
         NPWR = 4
PWR =0.0, 8E9, 8E9, 0.0
TPWR=0.000,0.0001,0.001,0.0011
         TBRM-0.000,0.0001,0.0305,0.001,0.0015, 0.002,0.0025, 0.003, 0.004
BRM-10.0, $0.0, 200.0,500.0,1750.0,2500.0,3000.0,4500.0,5000.0
SEND
```

Produced the following output:

1 SCORE

TIME

```
MAN - '16, 1 HJ/G ELECTRIC, DESIGNER BURN RATE' DELT - SE-6 DELP - SE-5 GRAD - 2 POFT - 1,2,1,0,2 SOFT - 0
                                                                                                                                         NAME - 120mm CLM TEST CASE' CLAM - 0.009946946 GRVE - 0.1199896 LAMD - 0.1199696 G/L - 1. TRAV - 4.752594 TWST - 99
         SIMPLIFIED IBANCE BENCHMARK TEST CASE 6
BITH A 1 HS FLAT ELECTRIC PULSE
CONTAINING A TOTAL OF 1KL ELECTRIC PER GAMM OF PROPELLANT
PROPELLANT BURN RAIE TRILORED FOR FLAT PRESSURE PULSE
                                                                                                                    CSHL - 460.3163186 RSHL - 7861.0916
NO - 11.348218 HL - 1
                                                                                                                                                                                                                       POIS' VALUES USED WITH PARAMETRIC PRINT OPTION POPT(5)-2
                                                                                                                                                                                                                                                                                                                                                                                                                                  TRAY - C. 0.02012, 0.0162, 4.7496
PRES - 0.6894757, 17.2168925, 0.6894757, 0.6894757
                                                                                                                                                                                                                                                                                                                                                                                                                                                                                                                                  MULT-3.2808333 NEHR-'FT/S'
                                                                                                                                                                                                                                                        SPOIS SHORT DECK-PROP WITH-2 DIV-0.45359237
                                                                                                                                                                                                                                                                                                                                                                                                                                                                                                             SHORP-TRAV DIV-.0254 REHK-' INCHES'
                                                                                                                                                                                                                                                                                    SHOW-'DIAM' DECK-'PROP' NTN-2 DIV-0.0254 SPDIS
                                                                                                                                                                                                                                                                                                                      SPOIS SHOW- MED: DECK-'PROP' WTH-2 DIV-0.0254
                                                                                                                                                                                                                                                                                                            DIY-0.0254
                                                                                                                                                                                                  MANE - . APPSIDS" PRINT - 7.09872
                                                                                                                                                                                                                                            SECRET PRINT DECK-TOUT DIV-6894.757
                                                                                                                                                                                                                                                                                                                                              SHOIS
SHOW-'WEEZ' DECK-'OUT' DIV-0.3C48
                                                                                                                                                                                                                                                                                                           SHOW- PD' DECK-' PROP' HTY-2
                                                                                                                                                                                                                                                                                                                                                                           SHON-' ZHUZ (2) * DECK-' OUT'
SPOIS
                                                                                                                  TSML - 0.0001143
TMAL - 293
                                                                                                                                                                                                                                                                                                                                                                                                 SHOW- LDEDY DECK-' OUT
                                                                                                                                                                                                                                                                                                                                                                                                                                                                                         SHORP' 1 [16]
                                                                                                                                                                                                                                                                                                                                                                                                                                                                                                                                  SHOW-, VEL.
                                                                                                                                                                                                           100.
100.
1
                                                      --> $!MG
                                                                                                                                                                                       3
                                                                                                           - SHEAT
                                                                                                                                                                                                                                                                                                                                                                                                                                                                                                                        SICES
                                                                                                                                                                                                                                 $109$
                                                                                                                                                                                                                                                                                                                                                                  $FO15
                                                                                                                                                                                                                                                                                                                                                                                                                                                                               STORS -
                                                                                                                                                                                                                                                                                                                                                                                                                                                                                                    STOT
                                                                                                                                                                                                                                                                                                                                                                                                                                                                                                                                              -> stors
                                                                                                                                                                                                                                                                                                                                                                                                                         SEC51
                                                                                                                                                                           îîî
                                                                                                                                                                                                                                                                                        îîîîî
                                                                                                                                                                                                                                                                                                                                                         î
                                                                                                                                                                                                                                                                                                                                                                                                     î
                                                                                                                                                                                                                                                                                                                                                                               î
3333333
                                                                                                                                                     3
```

Š

	4.75259 1.000 1.000 1.0018	o 8	•	PRESSURE (MPA)	0·69	1 0.00100 1041: 0.00100	o ·	635177.
71145	TRAVEL (M): GROWFLLAND RATIO (-): HEAT-LOAS OFTION: SHELL DENSITY (KG/M3):	WEIGHT PREDICTOR OFTIONS	FRICTION TABLE LENGTH:	I TRAVEL (H)	4.750	HAX RELATIVE ERROR (-); CONSTANT-PRESSURE OFTION;	RECOLLING WEIGHT (MC):	FORCE (J/KG): NEIGHT (KG):
4 DATE	0.00995 0.11999 0.01131 460.3163	7.099	0.000	PRESSURE (NPA)	0.689	0.000050		1.2500
IBHVG2.504	CHAMBER VOLUME (NG): LAND DIMMETER (N): BOME ANEA (NZ): SHELL CP (J/NG-K): AIR HO (M/N**2-K):	TOTAL MEIGHT (RG):	MALL HEATING FRACTION: RESISTIVE FACTOR	I TRAVEL (N) PR	3 0.076	PRINT STEP (S): STORE OFFICE:	TYPE: MONE	GNEW (-): FLNE TDE (K):
ESIGNEN BUNN NATE	CASE 0.11999 95.0 97.0 K): 293.		N: 1 ULT INDEX: 3	PRESSURE (MPA)	17.237	(5): 0.000005 : 1 2 1 0 2 1 :: Ploouck-HBMT	o	1.0838E-03
TA, . KU/G ELECTRIC, DESIGNER BURN RATE	TYPE: 120m GAN TEST CASE GROOVE DIAMETRY (M) TNIST (CALSTWON): SWELL THICHESS (M): INITIAL SWELL TOPR (K):	TYPE: APESOS - MESISTANCE -	AIR RESISTANCE OPTION: RESISTIVE PRESSURE MULT INDEX:	I TRAVEL (M)	1 0.000 2 0.320 - GENERAL -	NAX TIME STEP (S): PHINT OPTIONS: GAADIENT HODEL: PIDDO	RECOIL OFTION:	TYPE: BENITE COVOLUME (M3/KG):

		7117	10.000	35.000	60.000	\$.500 000 000 000	112.50	130.00	165.00	162.50	230.00	260.06	230.00	350.00	355.63	380.00		410 00	36	500.00	625.00	250.00		1000.0	1125.0	1250.0	:375.0	1,373.0	1500.0	1625.0
		/10/	0.00000 0.25194E-04	0.14062E-03	0.437506-03	0.067196-03	0.20547E-02	0.28125E-02	G.46562E-02	0.574221-02	0.69375E-02 0.62875E-02	0.98125E-02	0.11531E-01	0.155318-01	0.15945E-01	0.178135-01		0.20281E-01	0.22938E-01	0.20013E-E1	0.323788-01	0.366258-01	12-2001110	0.475636-01	0	0.616252-01	0.49828E-01	70-306777	0.788128-01	0.865785-01
		/8 /	0.00600	0.100006+06	0.40000E+06	0.80000E+06	0.14000E+07	0.20000E+07	0.2830CE+07	0.32000E+07	0.36000E+07	0.44000E+07	0.48000E+07	0.56000E+07	0.567515+07	D. 60000E+07		D. 64000E+07	72000E+07	3.76000E+07	3. 29000E+C2	0.80000E+07		0.800000.00	0.600000+07	0.600CaC+07	0.000000:+01	0.8000E10	0.900000.00	
TIME		* \	0.00000 0.11784E+10	0.40000E+10	0.40000E+10	0.800008+10	0.80000E+10	0.1000000	0.3000E+10	0. 80000£+10	0.400005+13	0.800CDE+10	6. 80000E-10	0.80000E+16	0.00000000	0.800CDE+10		9.80003E+10	0.00005+10	0.800008-10	0.400000+10	0.0000					000000000000000000000000000000000000000		0.0000	
DATE		111	29.574	82.(78	2159.7	4245.9	2455.3	10576.	14839.	18964	23.163.	23233.	25270.	29201.	29559.	31071.	•	32659.	36334.	37610.	30595.	38730.		36 106.	38176.	38096	38069.		18084	38140.
18HVG2.504	INCHES 77/6 724/1168 551 751 751 751 751 751 751 751 751 751	/9 ;	29.574	175.31	2900.2	5701.4 8515.5	:1349.	14200.	19675	22779	2561C.	37195.	33930.	39209.	19661.	4:719.		44120.	40330	50310.	51822.	52003.	;	51433.	5) 259.	51155.	51:15.		\$1135.	51211.
9	INCHES FT/S CALATIES FS1 FS1 FS1 WATTS RES JOURES RES	· s/	28.574	264.45	3.304.5	6504.2	17917.	16250.	22710.	25345.	32618.	55501.	1870 6.	1130.	45274.	47593.		50332.	55363.	57623.	59119.	59325.		56675.	58422.	54358.	56323.		SB336.	56422.
LATE	A COLOR OF C	/:/	0.00000	534.44	2304.4	4637.0	\$258.4	11570.	16049.	18276.	22320.	26237.	26030.	30150.	30570.	32518.		34834.	39264	41360.	42946.	43240.		42758.	42620.	42520.	42483.		+>456.	42555.
CHICA BUTAN	2. Last 12.	/ 3/	3.00000 8.00000	-04 0.23379	•~			47.07 40.43	•		?		262.65			692.67	renc	436.64	576.14	90.:3	708.53	270.45	024.03	916.74	¥65.40	1053.4	1122.2	ECTED	3390.6	1254.0
1 NJ/O ELECTRIC. DESIGNOR BUTN RATE	RAJECTONY VARIABLES	/2 /		0.27239E-04	C. 68482E-03	0.109475-07	0.250356-01	0.480685-01	5, 12942	0.19268	0.47.45.4	3. 69561	2,64061	1.00.0	1.0435 414 Oct	2316	P. MIN CATE	5767	207	75.4.7	5087.~	1.3767	5		4.9246	2.5261	6.1792	AIN DET		7,8079
TE. I NUIGE	1840A1	\;\ \	1.00698 0.147306-01	6.55602E-C: 0.27239E- 0.55602E-C: 0.27239E-	9.10900 0.48482E-0	5.15666 5.76965	0.21.00	0.33300							G. 75939	0.800to	LOCAL PRESCUE, MIN LESS	88.		3.000	3.050	3 5	24.5	020	2.2		95	HOLDE PRISIDED	1.4695	

		/11/	1750.0	1900.0	1975.0	2125.0	2200.0	2275.0	2350.0	2425.0		* 1167	0 0336	2,000.0	2650.0	2700.0	2750.0	2800.0	2820.0	2960.0	2000	3150.0	3300.0	3450.0	3485.3	0 0000	3360	3900.0	4050.0	4200.0	4350.0	4500.0	4525.0	4330.0	4600.0
		/10/	0.99125E-01 0.11030	0.12194	0.13405	0.15967	0.17319	0.16717	0.20162	0.21655	7777	0.613.0	24113	0.24.72	0.28022	0.29694	0.31397	0.33131	0.34897	0.36694	40283	0.42303	₹.		0.46938	16244	2.408.01 5.002.0	0.53318	0.55603	0.58381	0.61053	0.63818	0.66639	0.004/3	0.75193
		/6 /		. 00000E+07	. 800000E+07	0000E+01		.80000E+07	. 00000E+07	.000000.03	- BOOODE + DV	. #0000E+0/	£00000		. 00000E+07	. 80000E+07	. #00000E+07	. 30000E+07	. 30000E+07	. BOODOE+07	1000000 ·	BODODE+07	. 80000E+01	. 80000E+07	. 600000E+07		0.0000E+03	0.80000E+07	0.80000E+07	0.80000E+07	0.80000E+07	0.80000E+07	0.80000E+07	0.800000000	0.80000E+07
3.11.		/0 /	0.00000	0.0000	00000	00000	0.0000	0.0000.0	0.0000	0.0000	0000	0,000	00000		00000	0.0000	0.0000	0.0000	0.0000	0.0000		00000	0.0000.0	0.0000	0.0000								0.0000		0.0000
DATE		/ <i>t</i> /	36333.	38426.	38502.	30616.	30650.	38689.	30712.	38728.	36736	. / [/] /	20100		19656.	30592	38513.	30422.	36319.	36207.	33646	37852	JIN .	37761.	37760.	01110	37.70	9201	37974.	38092.	30230.	38387.	38537.	36346	30015.
18HVG2.504	INCHES 77/5 GAVITIES PSI PSI PSI PSI PSI PSI PSI PSI PSI PS	3 /	\$1336. \$1475.	51594.	51696.	51850.	51906.	51940.	51979.	2200.	.1075	26316.	600.63	. 22003.	51903.	51817.	51712.	51509.	51451.	51300.	50058	50824	50137.	50701.	50700.		5076	20860	50988.	51146.	51332.	51542.	51743.	51904.	52028.
=	INCHES 77/5 77/5 GRAVITIES 621/7 FSI FSI WATTS ELE JOULES EL	/ 2/	58565.	20060.	58975.	59151.	59215.	59263.	59298.	59322.	59335.	38738.	766.43	58366.	59211	59114.	58993.	50053.	. See 50 c	56524.	50146	57900.	57881.	57841.	57839.		. 1024	\$8022	58167.	56346.	58560.	58 600.	59029.	59213.	59456.
ATE	1146 121 1480 121 1480 121 1880 121 1860 121 1860 121 1800 121 1800 121 1800 121 1800	/ + /	42656.	42862.	42942.	3061	43102.	43132.	43152.	43164.	19/61		*****	13134.	43057	42979.	42004.	42774.	42652.	42519.	46376	42098	42017.	41979.	41976.		41960.	42045	42102.	42305.	42450.	42616.	42773.	42897.	43053.
DESIGNER BURN RATE	LAST 12 CAST 1	1 3,	1327.5	1465.1	1534.1	1672.5	1741.0	1811.2	1880.6	0.0561	7019.	7.SF.2	•	2.002	2227.6	2296.8	2365.8	2434.7	2803.5	2572.0	2000.3	2776.	2013.6	2911.3	2927.2		2006		3181.	3249.0	3316.0	3386.4	3455.1	3524.0	3662.3
KUNG ELECTRIC, DES	Thalf Clory variables:	/2 /	8.3038 9.2030	10.059	10.959	12.843	13.907	14.973	16.041	17.230	18.421	10.097	2	19.62	22.243	23.600	24.999	26.435	124.72	29.463	21.60	14.257	35.943	37.470	38.083	TO MIN OF	15.436	1.54	44 981	46.910	48.481	50.892	52.94	55.038	59.350
16. 1 R3/G E	TAMPECT.	, 1,	1.5500	1.6000	. 6500	200	1.0000	1.8500	1.9003	1.9500	2000.2	7.7	٧.	2000 5	201.	2,200	2.2500	2 . 3000	3.380	2000	2007		2.6030	5.6500	R ~	LOCAL PRESSUR	2.7003	0000	2.8500	2006.	2.9500	3.0000	3.0500	3.1000	3.2630

		/11/	4625.0 4650.0 4664.6	4675.0	4700.0	4725.0	4750.0		0.0000		0.0000	0.0000	0.0000	0.0000	0.0000	0.0000	0000	00000	0.0000	0.0000	00000			00000	0.0000	0.0000	0.0000	0.0000.0	0.00000	0.0000	0.0000	0.0000	0.00000	0.0000
		/10/	0.78076 0.80975 0.81675	0.0300	0.04018	0.09763	0.92724	10.00.0	0000		1.0000	2000	0000	8	1.0000			900	1.0000	1.0000	9000				0000	-	-	-	1.0000	-	٠.	1.0000	-	-
		/ 8/	0.80000E+07 0.80000E+07 0.80000E+07	0.900005+07	0.800000+03	0.80000E+07		0.0000000000000000000000000000000000000	0.8000E+01		0.80000E+07	0.8000CE+07	0.0000000000000000000000000000000000000	0.80000E+07	0. B0000E+03	0.80000E+07	0.600006+0	0.0000000000000000000000000000000000000	0.80000E+07	0.80000E+07	D. 80000E+07	0.00000000		0.00001.0	0.80000E+07	0.80000E+07	O. BOCCOE+07	0.80000E+07	0.80000E+07	0.80000E+07	0.80000E+01	0.80000E+01	0.80000E+01	0.80000E+01
TIME		/0 /	0.00000	00000	0.0000	0.0000	0.0000	0.0000	0000.0		0.0000	00000		0.0000	0.0000	00000	0000		0.0000	0.0000	0.0000				00000			•	0.0000.0	0.00000	0.0000.0	0.0000	0.0000	0.00000
DATE		// /	38858. 3666. 36663.	18985	30065	38832.	30703.	38721.	38522		37015.	36471.	32156	32017.	31714.	30664.	29664	.01/87	26934.	26106.	25316.	24560.	23119	22488	21856	21250.	20670.	20114.	19561.	19069.	10570.	16106.	17652.	17216.
1BHVG2.504	INCHES FT/S GAVITIES PS: PS: PS: PS: PS: PS: DS: PS: PS: PS: PS: PS: PS: PS: PS: PS: P	3 '	\$2175. \$2204. \$2200.	5000	52184	52139.	52074.	51991.	51724		50774.	40969.	.7627	44063.	42503.	41173.	39830.	10049.	36164.	35052.	33991.	32977.	32006.	1000	30105	28533.	27754.	2000.	26291.	25604.	21944.	24310.	23701.	23116.
-	INCHE FT/S CRAYIN FSI PSI PSI WATT	/5 /	59522. 59554. 59559.	68663	50512	59401.	59401.	59312.	5000		57923.	55864.	9786	50268	40579.	46971.		43976	41256.	39966.	30777.	37621.	36515.			12551	31662.	30610.	29993.	29209.	28457.	27734.	27039.	26371.
RATE	TRAJ 1 THE TRAJ 1 TRAV TRAJ 1 WCL TRAJ 1 MCN TRAJ 1 MEN TRAJ 1 MEN TRAJ 1 EPUR TRAJ 1 EPUR TRAJ 1 EPUR TRAJ 1 EPUR	? '	43090.	7000	13084	43015.	42948.	42867.	42771.		41827.	40309.	38865.	36182	31936.	33749.	32610.	31539.	29530.	20593.	27690.	26843.	26025.	25245.	34495.	23092	22434.	21603.	21190.	20617.	20059.	19523.	19008	16513.
SIGNER BURN RATE	~~~~~~~~~~~~~~~~~~~~~~~~~~~~~~~~~~~~~~	/8 /	3731.6 3800.9 3841.4		20.00	000	4017.9	4146.9	4215.6		4284.2	4350.2	4413.9	4473.5	4591.7	4647.0	4760.4	4751.9	200	4196.9	4942.2	1986.0	5020.5		2009	7117	5222	5250.5	5293.1	5326.7	5359.4	5391.3	5422.2	5452.4
KJ/G ELECTRIC, DESI	IRAJECTONY VARIABLES:	72.	61.564 63.026 65.167	SURE MAX DETE	67.169	70.05	13.282	35.750	18.259	BURNESD OUT		03.399	820.98		94.136	96.90	99.112	102.55		111.23	114.19	117.16	120.17	123.20	126.25	123.33	35.51	138.30	141.86	145.05	148.26	151.48	154.72	157.99
T5, 1 KJ/G	TRAJE:	11 /	3.2500	ű	86	200	3.5000	3.5500	0009	PROPELLANT	3.6500	3.7000	2.500		2000	3.9500	€.0000	0.0500	200	4. 2000	4.2500	. 3000	4.3500	4000	005	0000	0004	205	1000	7500	0000	0050.	0000	4.9500

		/11/	0.00000
		/10/	000000000000000000000000000000000000000
		/6/	0.80000E+07 0.80000E+07 0.80000E+07 0.80000E+07 0.80000E+07 0.80000E+07 0.80000E+07
TIME		/8 /	
DATE		11 /	16796 16393 16594 185690 14586 14286 14286
IBHVG2.504	INCHES ET/S CANTILES PSI PSI PSI MATTS ELECTRIC JOULES ELECTRIC	191	22552 22010 21489 20986 20986 20031 19584 19586 1950
	INC CT777 PSI PSI PSI SUM	/ 2/	25372 25372 245370 233941. 223958. 223958. 223958. 223958. 23966.
RATE	HAJ 1 TINE HAJ 1 TRAV HAJ 1 ACCL HAJ 1 BACK HAJ 1 BASE HAJ 1 EPHE HAJ 1 EPHE HAJ 1 EPHE HAJ 1 ZON	* /	18036. 17577. 17135. 17135. 16290. 1590. 15921. 16999.
ESIGNER BURN RATE	12.2.2.2.2.2.2.2.2.2.2.2.2.2.2.2.2.2.2.	./6/	\$481.8 \$510.5 \$510.5 \$55.6 \$55.6 \$568.0 \$669.0 \$669.0 \$669.0
T6. 1 KJ/G ELECTRIC, DES	TRAJECTONY VARIABLE	/2/	EX 110 10 10 10 10 10 10 10 10 10 10 10 10
T6. 1 KJ/G	TAALEC	\ \ \ \	5.0000 5.0500 5.1500 5.2999 5.3499 5.3499 5.3999 5.3999 5.3999

•	•		
	;		
ì	į		
Ì	5		
	•		
	1		

		•	16.50	1.50	00.001	33.80	21.5 4.5.8 0.00 0.00 0.00 0.00 0.00
		JOULES	8000001.	4040,424.	48487424.	32100188. 16387236.	10657754. 3652394. 5366. 0. 44182. 140605. 1886935.
MUZZLE	5.385 6.7526 1732.84 14896. 148.2700 129.9689 96.7968 2695.						
PARK	3.329 1.6522 11.6552 11.6552 13.06.06 1.652 1.652 1.56	CE SUMBARY	ä			GAS: Losses:	PROJECTILE KIMETIC: GAS KIMETIC: FRICTILE MOTATIONAL: FRICTIONAL MOME TO TUBE: OTHER FRICTIONAL MOME: MORE DOME AGAINST AIR! HEAT CONVECTED TO BOME: RECOIL EMERGY:
COMDITIONS AT:	TIME (MS): TRAVEL (M): VELOCITY (MS) ACCELEMATION (G): BMEECH PRESS (MPA): MASE PRESS (MPA): MGAN TSPE (K): Z CANNE 1 (-):	ENERGY BALANCE SUBBARY	ELECTRICAL ENERGY:	CHEMICAL ENERGY:	TOTAL ENERGY:	(1) INTERNAL GAS: (2) NONK AND LOSS	(A) PROJECTILE KIN (B) GAS KINETIC: (C) PROJECTILE NOT (D) FRICTIONAL WOW (E) OTHER FRICTION (G) HEAT CONVECTED (H) RECOIL ENERGY:

LOADING DENSITY (KG/MJ): 90
CHANGE WI/PROJECTILE WI:
PIEZOWERRIC FETCIBECY:
ELECTRICAL ENHANCEMENT FACTOR:
EXPANSION NATIO:

B.4. St. 17 E CASE 4

The physics of this case is identical with that of sample case 3. Changes have been made in the STDIS decks to display the trajectory data in English units. The purpose is to illustrate the flexibility of the output. The user is free to choose the units of his choice.

This facility is provided through three parameters: MULT, DIV, and REMK. The MULT and DIV parameters are constants by which the metric variable is multiplied or divided before being printed in the trajectory. The REMK is a 20-character field which is printed at the top of each page next to the column number of the variable being displayed in the trajectory. This, plus the 12-character name of the variable, provides enough space to document on each page the actual units in which the variable is being printed. It is of course, the responsibility of the user to insure that the factor is consistent with the claimed conversion!

The input deck:

```
SCOMM
      SIMPLIFIED IBHVG2 BENCHMARK TEST CASE 6
      MITH A 1 MS FLAT ELECTRIC PULSE
CONTAINING A TOTAL OF 1KJ ELECTRIC PER GRAM OF PROPELLANT
PROPELLANT BURN RATE TAILORED FOR FLAT PRESSURE PULSE
TRAJECTORY DATA CONVERTED TO ENGLISH UNITS
SINFO
       RUN - 'T6, 1 KJ/G ELECTRIC, DESIGNER BURN RATE' DELT - 5E-6 DELP - 5E-5
                               POPT - 1,2,1,0,2
                                                       SOPT - 0
      EPS - 0.001
SHEAT
       TWAL - 293
SGUN
       NAME - '120MM GUN TEST CASE' CHAM - 0.009946948
LAND - 0.1199896 G/L - 1. TRAV - 4.7
                                                                     GRVE - 0.1199896
                                                      TRAV = 4.752594
       TWST - 99
SPROJ
      NAME - 'APFSDS' PRWT - 7.09872
SRESI
      NPTS - 4 AIR - 1
TRAV - 0, 0.02032, 0.0762, 4.7498
PRES - 0.6894757, 17.2368925, 0.6894757, 0.6694757
 SHOW-'TIME' REMK-'MILLISECONDS'
STDIS
 SHOW-'TRAV' DIV-0.0254 REMK-"INCHES"
 SHOW='VEL' MULT=3.2808333 REMK='FT/S'
 SHOW='ACCL' DIV-9.8067 REMK-'GRAVITIES'
 SHOW-'9RCH' DIV-6894.757 REMK-'PRESSURE, PSI'
STOIS
 SHOW-'MEAN' DIV-6894.757 REMK-'PRESSURE, PSI'
 SHOW-'BASE' DIV-6894.757 REMK-'PRESSURE, PSI'
 SHOW-'EPWR' DIV-746.0 REMK-'HORSEPOWER, ELECTRIC'
```

```
STDIS
            SHOW-'EENE' MULT-1.356 REMK-'FOOT-POUNDS ELECTRIC'
STDIS
            SHOW-' Z (1)'
STOIS
            SHOW-'XBRN' DIV-0.0254 REMK-'BURN RATE (IN/SEC)'
$RECO
            NAME-' NONE'
                                            RECO - 0
                                                                  RCVT - 0
SPRIM
                                           CHWT - 0.001573966
FORC - 635176.7375
TEMP - 2000
         HAME - 'BENITE'
         GAMA - 1.25
COV - 0.001083819
STDIS
            SHOW-' BASE'
                                   DIV-6894.757 REK-'PSI'
STOIS
            SHOW- 'EPWR' REMON- 'WATTR ELECTRIC'
STDIS
            SHOW-'EEME' REMK-'JOULES ELECTRIC'
STDIS
            SHOW-'2(1)'
STDIS
            SHOW-'XBRN' REPOR-'SURN RATE'
$REÇO
         NAME - 'NOME'
                                           RECO - 0
                                                                       RCWT - 0
SSPRIM
                                            CHWT - 0.001573966
FORC - 635176.7375
TEMP - 2000
         NAME - 'BENITE'
         GAMA = 1.25
COV = 0.001083819
SPROP
         NAME = 'JA2 79' CHWT = 8.0
RHO = 1586.611868 GAMA = 1.2257
COV = 0.000992778 TEMP = 3400
                                                                      GRAN = '7PF'
FORC = 1142277.932
                                                                      EROS - 0.0000000
          NTBL-4
         NTBL-4
PR4L- 13.789514, 27.579028, 68.94757, 172.368925
BR4L- 0.02667, 0.038608, 0.074422, 0.166624
LEN - 0.0163322 DIAM - 0.010668 PD - 0.000508
MI - 0.0019304 MO - 0.0018796
         DEFINE A TRAPEZOIDAL ELECTRIC POWER PULSE
100 MEGAWATTS FOR 1 MILLISECOND,
WITH 100 MICROSECOND LINEAR RAMPS UP AND DOWN.
SETC
         NPWR = 4
PWR =0.0, 8E9, 8E9, 0.0
TPWR=0.000,0.0001,0.001,0.9011
NBRN=9
          TBRN-0.000,0.0001,0.0005,0.001,0.0015, 0.002,0.0025, 0.003, 0.004

BRN- 10.0, 60.0, 200.0,500.0,1750.0,2500.0,3000.0,4500.0,5000.0
SEND
```

Produced the following output:

1BHVC2.504

TIME

```
RUN - '76, 1 KJ/G ELECTRIC, DESIGNER BUNN RATE' DELT - 5E-6 DELP - 5E-5 GPAD - 2 EPS - 0.001
                                                                                                                                                           CHAM - 0.009946948 CRVE - 0.1199896 - 1.
                  WITH A 1 MS FLAT ELECTRIC PULSE
CONTAINING A TOTAL OF 1MJ ELECTRIC PER GRAM OF PROPELLANT
PROPELLANT BURN RATE TAILORED FOR FLAT PRESSURE PULSE
TRAJECTORY DATA CONVERTED TO ENGLISH UNITS
                                                                                                                            CSHL - 460.3163186 RSHL - 7861.0916
HO - 11.348218 HL - 1
                                                                                                                                                                                                                                                                                                                                                                                                                                                                        MULTI-1.356 REMK-'FOOT-POUNDS ELECTRIC'
                                                                                                                                                                                                                                                                                                                                                                                                                                                                                                                   RCKK-'BURN RATE' (IN/SEC)'
                                                                                                                                                                                                                                                                                                                                                                                                                                                  DIV-746.0 REMK-'HORSEPOWER, ELECTRIC'
                                                                                                                                                                                                                                         NPIS = 4 AIR = 1
TRAV = 0, 0.02032 0.0762 4.7496
PRES = 0.6894757, 17.2368 0.6894757 0.6894757
                                                                                                                                                                                                                                                                                                                                                                                 DIV-6894.757 REMR-'PRESSURL, PSI'
                                                                                                                                                                                                                                                                                                                                                                                                       DIV-6894.757 REMK-'PRESSURE, PSI'
                                                                                                                                                                                                                                                                                                                                                                                                                            DIV-6894.757 REMK-'PRESSURE, PSI'
                                                                                                                                                                                                                                                                                                                                                            DIV-9.8067 REMK-"CRAVITIES"
                                                                                                                                                                                                                                                                                                                                      MULTI-3.2808333 REMK-'FT/S'
                                                                                                                                                                                                                                                                                                                  DIV-0.0254 REMK- INCHES'
       SIMPLIFIED IBHVG2 BENCHMARK TEST CASE 6
                                                                                                                                                                                                                                                                                             REMK-' MILLISECONDS'
                                                                                                                                                                                                        PRWT - 7.09872
                                                                                                                                                          NAME - '12000 GUN TEST CASE'
LAND - 0.1199896 G/L
TWST - 99
                                                                                                                                                                                                                                                                                                                                                                                                                                                                                                                   DIV-.0254
                                                                                                                            TSHL - 0.0001143
TWAL - 293
                                                                                                                                                                                                        NAME . ' APFSDS'
                                                                                                                                                                                                                                                                                             SHOM-. TIME.
                                                                                                                                                                                                                                                                                                                  SHOW-' TRAV'
                                                                                                                                                                                                                                                                                                                                                                                 SHOM-' BRCH'
                                                                                                                                                                                                                                                                                                                                                            SHOM-, VCCT,
                                                                                                                                                                                                                                                                                                                                                                                                       SHOM - MEAN
                                                                                                                                                                                                                                                                                                                                                                                                                             SHOM- BASE
                                                                                                                                                                                                                                                                                                                                                                                                                                                                        SHOM- . EENE.
                                                                                                                                                                                                                                                                                                                                                                                                                                                                                                                  SHOM- YBRN'
                                                                                                                                                                                                                                                                                                                                                                                                                                                  SHOW-' EPWR'
                                                                                                                                                                                                                                                                                                                                       SHOM-, VEL
                                                                                                                                                                                                                                                                                                                                                                                                                                                                                              SHOM- 2 (1)
                                                                                                                                                                                                                                        NPTS - 4
TRAV -
                                                                                                                  SHEAT
SCO
                                                                        SINFO
                                                                                                                                                                                              --> SFROJ
                                                                                                                                                                                                                               --> $RES1
                                                                                                                                                                                                                                                                                   $7015
                                                                                                                                                                                                                                                                                                         --> $TDIS
                                                                                                                                                                                                                                                                                                                            $101$
                                                                                                                                                                                                                                                                                                                                                STOTS
                                                                                                                                                                                                                                                                                                                                                                      SIDIS
                                                                                                                                                                                                                                                                                                                                                                                                                 STOTS
                                                                                                                                                                                                                                                                                                                                                                                            STDIS
                                                                                                                                                                                                                                                                                                                                                                                                                                       $1018
                                                                                                                                                                                                                                                                                                                                                                                                                                                                                  $101$
                                                                                                                                                  SGUN
                                                                                                                                                                                                                                                                                                                                                                                                                                                             STOTS
                                                                                                                                                                                                                                                                                                                                                                                                                                                                                                        STOIS
                                                                                                                                                                                                                                                                                                                                                                                                                                                                                                                                        SRECO
                                                  1111
                                                                                                                                                   î
                                                                                                                                                              î
                                                                                                                                                                         ï
                                                                                                                                                                                                         î
                                                                                                                                                                                                                                                                                   î
                                                                                                                                                                                   î
                                                                                                                                                                                                                                                             î
                                                                                                                                       222
                                                                                                                                                                                  CARD
```

TIME			
			0.004 \$000.0
DATE		CRAN - '7PF' FORC - 1142277, 912 EROS - 0.0000000 172.360923 0.166624 PD - 0.000508	025, 0.003, 0.0,4500.0,
\$04	0	360923	22,0.0 .0,300
18HVG2.504	RCMT = 0	CRAN = '7PE' FORC = 114227.9 EROS = 0.0000000 172.368923 0.166624 0.166624	ULSE AND DO 0.00
Ī	.00157396 35176.7396	HHT - 8.0 AMA - 1.2257 Erg - 3400 79028, 68.94197, 8608, 0.074422 DIAM - 0.010668	IC POWER PROMES UP. 111
	RECO = 0 CHWT = 0.00 FORC = 6351: TEMP = 2000	CHNT = 8.0 CANA = 1.22: TESP = 3400 579028, 68.1 3868, 0.0 BIAN = 0.00	LLISECTRI LLISECTRI 0.0 1,0.00 05.0.0
		27.57 27.59 20.03 80.03	ML E1 1 HIII 2ND L. 200.000 200.000
TE, 1 KU/G ELECTRIC, DESIGNER BURN RATE	NAME - 'NONE' NAME - 'BENITE' GAMA - 1.25 COV - 0.001081819	HAME - 'JA2 7p' CHWT - 8.0 GRAN - '7PF RMO - 1586.61 GAMA - 1.2257 FORC - 1142. COV - 0.000992718 TEMP - 3400 EROS - 0.00 FREL - 13.789514, 27.579028, 68.94757, 172.366928 BRGL - 0.02667, 0.038608, 0.014422 0.166624 LEN - 0.0163322 0.1MM - 0.010668 PD - WI - 0.0018796	A TRAPEZOII GAMATTS FOR 00 MICROSECC 4 .0, 8E9 .000, 0.0001, .000, 0.0001, 10.0, 60.0,
0530	XAPE COVER COV	NAME RHO COV NTBL-4 PRIL-1 BRIL-1 LEN NTBL-1	DEFINE MITH I NPWR - O PWR - O PWR - O PWR - O PWR - O
ECTRIC,	WI Kds		66 1 5 6 6 6 6 6 6 6 6 6 6 6 6 6 6 6 6 6
,'G EL	~ ^ ^ ^ ^ ^ ^ ^ ^ ^ ^ ^ ^ ^ ^ ^ ^ ^ ^ ^		8 4 4 4 4 4 4 4 4 4 4 4 4 4 4 4 4 4 4 4
- X			
ė,	CARB CARB CARB CARB CARB CARB CARB CARB		CAND CAND CAND CAND CAND CAND CAND CAND

	4.75259 1.000 1.861.0918	•	•	PRESSURE (MPA)	689.0		0.00100		ö		435177. 0.001574
TIME	TRAVEL (M): GROOVE/LAND RATIO (-): HEAT-LOSS OPTION: SHELL DENSITY (MG/M3):	WEIGHT PREDICTOR OPTION:	FRICTION TABLE LENGTH:	I TRAVEL (M) PRES	4.750		MAX RELATIVE ERROR (-): CONSTANT-PRESSURE OFTION:		PECOILING WEIGHT (KG):		FORCE (J/KG): WEIGHT (KG):
DATE	0.00995 0.11899 0.0131 460.3163 11.3482	7.099	0.000	PRESSURE (MPA)	0.689		0.000050				1.2500
18HVG2.504	CHAMBER VOLUME (M3): LAND DIVETER (M): BONE AREA (M2): SHELL CP (4/NG-K): AIR HO (M/M**2-K):	TOTAL WEIGHT (KG):	WALL HEATING FRACTION: RESISTIVE FACTOR	I TRAVEL (M) PRES	3 0.076		PRINT STEP (S): STORE OPTION:		TYPE: NONE		GAMMA (-): FLAME TEMP (K):
ESIGNER BURN HATE	CASE 0.11999 99.0 0.000114 K): 293.		W: 1 WLT INDEX: 3	PRESSURE (MPA)	0.689		0.000005 1 2 1 0 2 1 UCK-KENT		0		1.08386-03
Te, 1 KU/G ELECTHIC, DESIGNER BURN NATE	TYPE: 120M GUN TEST CASE CROVE DIAMETER (M): TWIST (CALS/TURN): SHELL THICKNESS (M): INITIAL SHELL TEMP (K):	- PROJECTILE - TYPE: APFSDS - RESISTANCE -	AIR RESISTANCE OPTION: RESISTIVE PRESSURE MULT INDEX:	1 TRAVEL (M)	2 0.000	CENERAL	MAX TIME STEP (S): PRINT OPTIONS: 1 2 GRADIENT MODEL: PIDDUCK-KENT	- RECOIL -	RECOIL CPTION:	- PRIMER -	TYPE: BENITE COVOLUME (M3/KG):

0.00000 1566.610 1.22.72 1.22.73 1.22.78 1.32.78 1.32.78 1.32.78 1.32.78 68.27.57 68.27 68.27 68.27 68.27 68.27

END SUNFACES

0.0000E+00 0.00000E+00

		/11/	10.000	35.000	60.000	77.500	95.000	130.00	147.50	182.50	200.00	230.00	20.00	320.00	350.00		380.00		00.00	20.00	200.00	625.00	750.00	675.00	0001	1125.0	1250.0	1375.0	1393.8		1500.0	707
		/10/	0.00000 0.25194E-04	0.14062E-03	•	0.06719E-03	0.1406ZE-02	0.20125E-02	0.36797E-02	0.57422E-02	0.69375E-02	0.020136-02	0.115316-01	0.134376-01	0.155316-01	10-30000	0.178135-01		0.202816-01	0.28736E-01	0.28813E-01	0.323286-01	0.366256-01	0.417036-01	0.475636-01	0.542038-01	0.616255-01	0.69828E-01	0.711306-01		0.788125-01	12-10-500-0
		/6 /	0.00000	0.10000E+06	0.40000E+06	0.80000E+06	0.120006+07	0.20000E+07	0.24000E+07	0.32000E+07	0.36000E+07	0.400000000	0.48000E+07	0.52000E+07	0.56000E+07		0.60000E+07		0.64000E+07	0.72000E+07	0.76000E+07	0.79000E+07	0.80000E+01	0.80000E+07	0 0000000000	0.80000E+07	0.8000000	0.80000E+07	0.80000E+07		0.80000E+07	
TIME		/8 /	0.00000 0.11784E+10	0.40000E+10	0.80000E+10	80000E+10	80000E+10	30000E+10	80000E+10	01+300008	30000E+10	80000E+10	30000E+10	0	0.80000E+10		0.80000E+10		0.80000E+10	80000E+10	80000E+10	10000E+10	00000	00000				0.0000			0.0000	
DATE		// /	29.574	\$17.29	2159.7	4245.9	0452.3	10576.	12707.	16964.	19073.	21163.	25270.	27263.	29201.		31071.		32859.	36141	37618.	38595.	36730.	38489.	305.05	38176.	38098	38069.	38068.		38084.	
IBHVG2.504	INCHES FT/S FAVITIES PSI PSI MATTS ELECTRIC JOULES ELECTRIC	'3 /	29.574 100.02	16.31	2900.2	5701.4	11349.	14200.	17062.	22778.	25610.	20416.	33930.	36607.	39209.	,	41719.		44120.	48510	50510.	51822.	52003.	51680.	51433	51259.	51155.	51115.	51114.		51135.	
7	INCHES FT/S GRAVITIE PSI PSI MATTS EL JOULES E	/\$ /	29.574	884.45	3300.5	6504.2	12947	16200.	19464.	25985.	29216.	32418.	38708.	41761.	44730.		47593.		50332.	55161	57623.	59119.	59325.	58957.	5,0675	58477.	58358.	58313.	58312.		58336.	
HATE	TRAJ 1 TIME TRAJ 1 TRAV TRAJ 1 VEL TRAJ 1 BRCH TRAJ 1 BRSE TRAJ 1 BASE TRAJ 1 EENE TRAJ 1 EENE	<i>\ \ \</i>	0.00000	534.44	2304.4	4631.0	9269.4	11570.	13841.	16236.	20326.	22330.	26030.	27740.	30598		32518.		34834.	39264	41360.	42946.	43.40	42,67.	4. 258	42610.	42520.	42483.	42482.		42496.	
SIGNER BURN HATE	18. 17. 18. 18. 18. 18. 18. 18. 18. 18. 18. 18	/ 3/	0.00000	0.23379	,~	7.9459		•				222.01			361.43	2	402.67	Ë	450.66	576.14	641.00	708.93	178.46	647.80	916.24	985.40	1053.9	1122.2	1,32.5	3.	1259.0	> .
KUZU ELECTRIC, DE	TORY VARIABL	/2 /	0.00000			0.357136-0	0.2.035E-0	0.4e 368E-01	0.82465E-0	0.19288	0.27353	0.37380	0.64081	0.81112	1.0485	HAX DETE	.2346	URE MIN DETE	3685 1	2.1107	2.4756	2.8805	3.3267	3.9146	. 34 COLIF	4.9146	5.5264	6.1792	6.2810	MIN DETE	7.6079	
Fe. 1 KU/G	FAAJECTORY	/1/	0.00000 0.14730E-01	0.50000E-0	0.10000	0.15000	0.25000	0.30000	0.32000	0.45000	0.50000	0.55000	0.65000	0.70000	0.75939	LOCAL PRESS	0.0000	LOCAL PRESS		0.95000	1.0000	1.0500	1.1000	1.1500	LOCAL PRESSURE	1.2500	1.3000	1.3500	1.3575	LOCAL PRESSURE	1.4000) } !

		\iv	1750.0	1975.0	2050.0	2200.0	2275.0	2425.0	2500.0	2511.4	2550.0	2600.0	2650.0	2750.0	2800.0	200.0	2950.0	3000.0	3300.0	3450.0	3485.3	0000	3750.0	3900.0	4050.0	4200.0	1320.0	4500.0	4550.0	4575.0	0.009+
		/10/	0.99125E-01 0.11030	0.12194	0.14662	0.17319	0.16717	0.21655	0.23194	0.23550	0.24772	0.26381	0.20022	n. 31397	0.33131	76695	0.30522	0.40381	0.4230	0.46428	0.46930		0.50926	0.53310	0.55803	0.50301	0.61053	0.65818	0.69475	0.72326	0.75193
		/6 /	0.80000E+07	0000E+03	0000E+07	0000E+01	0000F.+07	0000 C+0	0000E+07	0 . B00000E • 0 7	0.800000.407	0.80000E+07	0.80000E+07	0.80000E+07	0.80000E+07	0.8000000.0	0.80000E+07	0.80000E+07	0.80000E+07	0.80000E+07	0.80000E+01		0.80000£+07	0.80000E+07	0.8000DE+07	0.80000E+07	0.80000E+07		0.80000E+07	0.80000E+01	0.80000E+07
TIME		/0 /	0.00000	0.0000	0.0000	0.0000	0.0000	0.0000	0.0000	0.00000	00000	0.0000	00000	00000	0.00000	0.000	0.0000	0.0000.0	0.0000	00000.0	0.0000	00000	00000	0.0000	0.0000	0.0000	0.0000	20000	0.0000	0.0000	0.00000
DATE		111	38233.	38426. 38502.	38565.	38658.	38689.	38726.	38736.	36737.	18710.	30702.	30656.	36513.	38422	36319.	38087.	37959.	37852.	37761.	37760.		17810.	37879.	37974.	38092.	38230.	36367.	18656.	36749.	36615.
18HVG2.504	INCHES FT/S GRAVITIES PSI PSI PSI PSI MATS ELECTRIC JOULES ELECTRIC	/9 /	336	51594. 51696.	51701.	51906.	51946.	52000.	\$2011.	\$2012.	52003	51966.	51903.	51712.	51509.	51451.	51139.	.09605	50824.	50701.	.00103		50768	20060.	20900	51146.	51332.	51542.	51904	\$2020.	52117.
	INCHES FTS FTS GRAVIT PSI PSI PSI MATTS JOULES	/\$ /	58723.	58860. 58975.	59072.	59215.	59263.	59298.	59335.	59136.	36195	59283.	59211.	58683	50653.	58696. 58534	50340.	50145.	57980.	57841.	57839.	,	57916	58022.	50167	58348.	58560.	56600.	59213	59354.	59456.
KATE	TRAJ 1 TIME TRAJ 1 VCL TRAJ 1 VCL TRAJ 1 BRCH TRAJ 1 BRSH TRAJ 1 EPUR TRAJ 1 EPUR TRAJ 1 EPUR TRAJ 1 EPUR TRAJ 1 EPUR	> '	42656.	42942.	43008	43102.	63132.	43164.	(3)(6)	13166.	75127	43116.	43057.	42884	42774.	42652.	42376.	42226.	42098.	41979.	41976.		41980.	42085.	42182.	42305.	42450.	42616.	42.73.	42989.	43053.
DESIGNER BURN KATE	2222222222	/8 /	1327.5	1534.1	1603.3	1741.0	1011.2	1950.0	2019.4	2035.2	TECTED	2150.3	2227.6	2365.8	2434.7	2503.5	2640.3	2706.3	2776.1	2911.3	2.7.28	Tected	29/8.9	3114.1	3101.0	3249.8	9116.0	3386.	1524 0	3593.1	3662.3
PLECTHIC, DE	THAJECTONY VANTABLES:	/2 /	6.3636 9.2010	10.059	11.900	13.907	14.973	16.081	18.421	18.697	XX 05	20.927	22.243	24.999	26.439	27.921	31.003	32.612	34.257	37.670	38.081	NIN DE	19.416	43.092	44.981	46.910	48.881	50.692	55. W.	57.173	59.350
Te, 1 KU/ :	THAJECT	/1 /	1.5500	1.6500	1.7000	1.8000	1.8500	1.9500	2.0000	۰:	LOCAL PRESSURE	2.1000	2.1500	2.2500	2.3000	2.3500	2.4500	2.5000	2.5500	2.6500	9.6618	LOCAL PRESSURE	2.7000	2.6000	2.8500	2 . 9000	2.9500	3.0000	0200	1.1500	3.2000

		/11/	4625.0 4650.0 4664.6	,	4675.0	4725.0	4750.0	4175.0	0.0000	•	00000	0.0000	0.0000	0.0000	0.0000	0.0000	0.0000	0.0000	00000	0.00000	00000	0.0000	0.0000	0.00000	00000	0.0000	0.0000	0.0000	0000	0.0000
		/10/	0.18076		0.85888	0.89763	0.92724	0.95701			0000	: -	:	0000	-	0000		-	0000	-	<u>.</u> .	0000	<u>.</u>	1.0000	-	-		<u>-</u>	0000	1.0000
		/6 /	0.80000E+07 0.80000E+07 0.80000E+07		0.80000E+07	0.80000E+07	0.80000E+07	0.80000E+07	. 40		0.8000000.0		•	0.8000000.0	8	0.800008.407	B 60	•		0.80000E+07	0.60000E+07	000	•	0.80000E+07	0.80000E+07	0.80000E+07	0.800008+0	0.80000E+07	0.8000000.00	
TIME		/8 /	0.00000		0.0000		•	•	0.0000		0.0000			00000		0.0000			00000			0,0000		0.0000				•	00000	
DATE		// /	38880. 38880. 38883.		36661.	38632.	36763.	38721.	38522.	,	37815.	35192.	33975.	32817.	30664.	29664.	27801.	26934.	26106.	24560.	23839.	22488.	21856.	21250.	20114	19581.	19069.	18578.	12652	17216.
IBHVG2.504	INCHES FT/S GRAVITIES PSI PSI PSI MATTS ELECIRIC JOULES ELECTRIC	'9'	\$2175. \$2204. \$2208.		52206. 52184.	52139.	52074.	51991.	51724.	į	50774.	47252.	45618.	44063.	41173.	39830.	37329.	36164.	15052.	32977.	32008.	30195.	29346.	26533.	21001	26291.	25604.	21911.	210.	23116.
	INCH FT/S GRAU' PSI PSI PSI MATTI JOULI	/\$ /	59522. 59554. 59559.		59557.	59481.	59407.	59312.	59007.		57923.	53906.	52042.	50268.	46971.	45438.	42585	41256.	39988.	37621.	36515.	34446.	33470.	32551.	30010	29993.	29209.	28457.	27734.	26371.
RATE	TRAJ 1 TIME TRAJ 1 VEL TRAJ 1 VEL TRAJ 1 BACH TRAJ 1 BASE TRAJ 1 EPUR TRAJ 1 EPUR TRAJ 1 EVUR TRAJ 1 Z(1)	\	43090. 43103. 43100.		43094.	43015.	42948.	42867.	42625.		41827.	18865	37490.	36182.	33749.	32618.	30511	29530.	28593.	26843.	26025.	24495.	23778.	23092.	21803	21198.	20617.	20059.	19561	19513.
ICHER BURN RATE	7. 2. 2. 2. 2. 2. 2. 2. 2. 2. 2. 2. 2. 2.	/ 3/		គ្ន	3870.2	400B.B	4017.9	4146.9	4249.7		4284.2	4413.6	4475.3	4534.5	4647.0	4100.4		4850.1	4896.9	1986.0	5028.5	5109.8	5148.6	5186.3	\$ 2565 \$ 258 \$	5293.1	5326.7	5359.4	5391.3	5452.4
ELECTRIC, DESI	HAJECTORY VARIABLE	/2 /		SURE MAX DETECT	66.129	10.856	73.282	75.750	19.511	1 BURNED OUT	80.609 805	86.028	88.695	91.398	96.908	99.712	105.55	. T.	111.23	117.16	120.17	126.25	129.33	132.43	23.03	141.86	5.0	ai.	÷ ^	157.99
16. 1 KJ.G	THAUEC	/1 /	2500 3000 3292	S	3.3500	3.4500	3.5000	3.5500	3.6247	PROPELLANT	3.650	2,500	3.8000	3.8500	3.9500	0000	0200	4.15.	2000	. 3000	4.3500	2000	0005	4.5500	2009.	4.7000	4.7500	00000	0058.	. 9500

		/11/	000000000000000000000000000000000000000
		/10/	1.0000
		/6 /	0.8000E+07 0.80000E+07 0.80000E+07 0.80000E+07 0.80000E+07 0.80000E+07 0.80000E+07 0.80000E+07
TIME		/8 /	0.00000
DATE		/1 /	16196. 16391. 15600. 15600. 15560. 14560. 14560. 14010.
IBHVG2.504	INCMES FT/S GRAVITIES GRAVITIES FSI FSI PSI MATTS ELECTRIC JOULES ELECTRIC	; ;	22552 22010. 22010. 20986. 20501. 20501. 19500. 1850.
-	INCHE F7/3 CANVI F8I F8I F8I WATTS BURN	/ 2/	25720. 25110. 24514. 23941. 23960. 22856. 22856. 21846.
RATE	FRAJ 1 TIME FRAJ 1 VEL FRAJ 1 ACCL FRAJ 1 BRCK FRAJ 1 BRCK FRAJ 1 EPWR FRAJ 1 EPWR FRAJ 1 EWE FRAJ 1 EWE	> '	18036. 17577. 17577. 16713. 16710. 15903. 15152. 16152.
CHER BURN	20202020	/ 3/	5481.8 5581.8 5581.6 5581.8 5618.1 5669.0 5689.0
16, 1 KJ/G ELECTRIC, DESIGNER BURN RATE	TRAJECTORY VARIABLES:	/2/	161.27 164.57 167.00 171.21 174.56 177.92 181.30 184.69
16, 1 KJ/G	TRAJEC	/1 /	5.000L 5.6500 5.1500 5.2000 5.2499 5.2499 5.3499 5.3499

TIME

CONDITIONS AT: PHAX	MUZZLE		
TIME (MS): 3.329	5.385		
7	4.7526		
-	1732.84		
43100.	14099.		
1: 410.6479	148.2700		
MEAN PRESS (MPA): 359.9613 1	129.9689		
268.0880	96.7968		
MEAN TEMP (K): J437.	2692.		
. (-):	1.000		
ENERGY BALANCE SUBBIARY		JOULES	•
ELECTRICAL ENERGY:		.1000008	16.50
CHEMICAL ENERGY:	•	40487424.	03.50
TOTAL ENERGY:	•	48487424.	100.00
(1) INTERNAL GAS:	•	2100188.	66.20
	-	16387236.	33.80
	-	10657754.	21.98
-		3652394.	7.53
(C) PROJECTILE ROTATIONAL:		5366.	6.6
	.	44182	
_		140605.	0.29
HEAT CONVECTED TO		1866935.	3. 6 3
PULL PROPERTY.		•	

LOADING DENSITY (KG/M3): 804.425
CHARGE WI/PROJECTILE WT: 1.127
PIEZOMETRIC EFFICIENCY: 0.483
ELECTRICAL ENHANCEMENT FACTOR: 1.332
EXPANSION RATIO: 6.403

INTENTIONALLY LEFT BLANK.

No. of No. of Copies Organization Copies Organization Administrator Commander Defense Technical Info Center U.S. Army Missile Command ATTN: AMSMI-RD-CS-R (DOC) ATTN: DTIC-DDA Redstone Arsenal, AL 35898-5010 Cameron Station Alexandria VA 22304-6145 Commander 1 Commander U.S. Army Tank-Automotive Command U.S. Army Materiel Command ATTN: AMSTA-JSK (Armor Eng. Br.) ATTN: AMCAM Warren, MI 48397-5000 5001 Eisenhower Ave. Alexandria, VA 22333-0001 Director U.S. Army TRADOC Analysis Command Director ATTN: ATRC-WSR 1 U.S. Army Research Lahoratory White Sands Missile Range, NM 88002-5502 ATTN: AMSRL-OP-CI-AD. (Class. only) 1 Commandant Tech Publishing 2800 Powder Mill Rd. U.S. Army Infantry School Adelphi, MD 20783-1145 ATTN: ATSH-CD (Security Mgr.) Fort Benning, GA 31905-5660 Director U.S. Army Research Laboratory (Unclass. only)] Commandant ATTN: AMSRL-OP-CI-AD. U.S. Army Infantry School ATTN: ATSH-WCB-O Records Management Fort Benning, GA 31905-5000 2800 Powder Mill Rd. Adelphi, MD 20783-1145 1 **WL/MNOI** 2 Commander Eglin AFB, FL 32542-5000 U.S. Army Armament Research, Development, and Engineering Center Aberdeen Proving Ground ATTN: SMCAR-IMI-I 2 Picatinny Arsenal, NJ 07806-5000 Dir, USAMSAA ATTN: AMXSY-D Commander AMXSY-MP, H. Cohen U.S. Army Armament Research, Development, and Engineering Center 1 Cdr. USATECOM ATTN: SMCAR-TDC ATTN: AMSTE-TC Picatinny Arsenal, NJ 07806-5000 1 Dir. USAERDEC Director ATTN: SCBRD-RT 1 Benet Weapons Laboratory U.S. Army Armament Research, Cdr. USACBDCOM Development, and Engineering Center ATTN: AMSCB-CII ATTN: SMCAR-CCB-TL Watervliet, NY 12189-4050 Dir. USARL ATTN: AMSRL-SL-I Director U.S. Army Advanced Systems Research Dir. USARL and Analysis Office (ATCOM) ATTN: AMSRL-OP-CI-B (Tech Lib) ATTN: AMSAT-R-NR, M/S 219-1

Ames Research Center

Moffett Field, CA 94035-1000

- OSD/SDIO/IST
 ATTN: Dr. Len Caveny
 Pentagon
 Wa;hington, DC 20301-7100
- 1 Director
 U.S. Army BMD
 Advanced Technology Center
 P.O. Box 1500
 Huntsville, AL 35807
- 1 Chairman
 DOD Explosives Safety Board
 Room 856-C
 Hoffman Bldg. 1
 2461 Eisenhower Ave.
 Alexandria, VA 22331-0600
- Department of the Army
 Office of the Product Manager
 155mm Howitzer, M109A6, Paladin
 ATTN: SFAE-AR-HIP-IP, Mr. R. De Kleine
 Picatinny Arsenal, NJ 07806-5000
- 1 Commander
 Production Base Modernization Agency
 U.S. Army Armament Research,
 Development, and Engineering Center
 ATTN: AMSMC-PBM-E, L. Laibson
 Picatinny Arsenal, NJ 07806-5000
- 1 PEO-Armaments
 Project Manager
 Tank Main Armament Systems
 ATTN: AMCPM-TMA, K. Russell
 Picatinny Arsenal, NJ 07806-5000
- 1 PEO-Armanicats
 Project Manager
 Tank Main Armament Systems
 ATTN: AMCPM-TMA-105
 Picatinny Arsenal, NJ 07806-5000
- PEO-Armaments
 Project Manager
 Tank Main Armament Systems
 ATTN: AMCPM-TMA-120
 Picatinny Arsenal, NJ 07806-5000

No. of Copies Organization

- 6 Director
 Benet Laboratories
 U.S. Army Watervliet Arsenal
 ATTN: SARWV-RD
 L. Johnson
 G. Carafano
 R. Thierry
 R. Hasoenbein
 P. Votis
 P. Alto
 Watervliet, NY 12189
- 3 Commander
 U.S. Army AMCCOM
 ATTN: AMSMC-IRC, G. Cowan
 SMCAR-ESM(R),
 W. Fortune
 R. Zastrow
 Rock Island, IL 61299-7300
- 1 Commander, USACECOM
 R&D Technical Library
 ATTN: ASQNC-ELC-IS-L-R, Myer Center
 Fort Monmouth, NJ 07703-5301
- 1 Commandant
 U.S. Army Aviation School
 ATTN: Aviation Agency
 Fort Rucker, AL 36360
- 1 Director HQ, TRAC RPD ATTN: ATCD-MA, MAJ Williams Fort Monroe, VA 23651-5143
- Headquarters
 U.S. Army Materiel Command
 ATTN: AMCICP-AD, Michael F. Fisette
 5001 Eisenhower Ave.
 Alexandria, VA 22333-0001
- 1 Commander
 U.S. Army Armament Research
 Development, and Engineering Center
 ATTN: SMCAR-CCS
 Picatinny Arsenal, NJ 07806-5000

- 1 Commander
 U.S. Army Armament Research
 Development, and Engineering Center
 ATTN: SMCAR-CCH-T, L. Rosendorf
 Picatinny Arsenal, NJ 07806-5000
- 1 Commander
 U.S. Army Armament Research
 Development, and Engineering Center
 ATTN: SMCAR-CCH-V, E. Fennell
 Picatinny Arsenal, NJ 07806-5000
- 2 Commander
 U.S. Army Research Office
 ATTN: Technical Library
 D. Mann
 P.O. Box 122!
 Research Triangle Park, NC 27709-2211
- Commander
 U.S. Army TRAC Fort Lee
 Defense Logistics Studies
 Fort Lee, VA 23801-6140
- 1 Commander
 U.S. Army Armament Research,
 Development, and Engineering Center
 ATTN: SMCAR-AE, J. Picard
 Picatinny Amenal, NJ 07806-5000
- 5 Commander
 U.S. Army Armament Research,
 Development, and Engineering Center
 ATTN: SMCAR-AEE-B,
 - A. Beardell
 - D. Downs
 - S. Einstein
 - A. Bracuti
 - D. Chiu

Picatinny Arsenal, NJ 07806-5000

1 Commander
U.S. Army Armament Research,
Development, and Engineering Center
ATTN: SMCAR-AEE, J. Lannon
Picatinny Arsenal, NJ 07806-5000

No. of Copies Organization

- 1 Commander
 U.S. Army Armament Research,
 Development, and Engineering Center
 ATTN: SMCAR-AES, S. Kaplowitz
 Picatinny Arsenal, NJ 07806-5000
- 1 Commander
 U.S. Army Armament Research,
 Development, and Engineering Center
 ATTN: SMCAR-FSA-T, M. Salsbury
 Picatinny Arsenal, NJ 07806-5000
- Commander
 U.S. Army Armament Research,
 Development, and Engineering Center
 ATTN: SMCAR-FSE,
 T. Gora
 B. Knutelsky
 - K. C. Pan
 W. Davis
 C. Durham
 A. Gra.

Picatinny Arsenal, NJ 07806-5000

- 6 Commander
 U.S. Army Armament Research,
 Development, and Engineering Center
 ATTN: SMCAR-EG.
 - G. Ferdinand H. Naber-Libby
 - R. Lundberg
 - J. Niles
 - R. Moreira W. Morelli

Picatinny Arsenal, NJ 07806-5000

- 1 Commander
 U.S. Army Belvoir R&D Center
 ATTN: STRBE-WC
 Technical Library (Vzult)
 Bldg. 315
 Fort Belvoir, VA 22060-5606
- President
 U.S. Army Artillery Board
 Fort Sill, OK 73563

1 Commandant
U.S. Army Command and General Staff
College
Fort Leavenworth, KS 66027-5200

1 Commandant
U.S. Army Special Warfare School
ATTN: Rev and Tng Lit Div
Fort Bragg, NC 28307

1 Commander
Radford Army Ammunition Plant
ATTN: SMCRA-QA/HI Library
Radford, VA 24141

1 Commandant
U.S. Army Field Artillery School
ATTN: STSF-TSM-CN
Fort Sill, OK 73503-5600

4 Deputy Commander
Strategic Defense Command
ATTN: SFAE-SD-HVL,
S. Smith
LTC Kee
D. Lianos
T. Aden

P.O. Box 1500 Huntsville, AL 35887-8801

2 Commander
U.S. Army Foreign Science and Technology
Center

ATTN: AMXST-MC-3, S. LeBeau C. Beiter 220 Seventh St., NE Charlottesville, VA 22901

 Commandant
 U.S. Army Field Artillery Center and School ATTN: ATSF-CO-MW, B. Willis Fort Sill, OK 73503

I Naval Sea System Command Department of the Navy ATTN: CSEA, CDR Dampier 06KR12 Washington, DC 20361-5101

No. of Copies Organization

1 Office of Naval Research ATTN: Code 473, R. S. Miller 800 N. Quincy St. Arlington, VA 22217

Commander
Naval Sea Systems Command
ATTN: SEA 62R
SEA 64
Washington, DC 20361-5101

1 Commander
Naval Air Systems Command
ATTN: AIR-954-Technical Library
Washington, DC 20360

 Naval Research Laboratory Technical Library Washington, DC 20375

Commander
Naval Surface Warfare Center
ATTN: J. P. Consaga
C. Gotzmer
Silver Spring, MD 20902-5000

2 Commander Naval Surface Warfare Center ATTN: K. Kim/Code R-13 R. Bernecker/Code R-13 Silver Spring, MD 20902-5000

3 Commander
Naval Surface Warfare Center
Indian Head Division
ATTN: 610, C. Smith
6110J, K. Rice
6110C, S. Peters
Indian Head, MD 20640-5035

Commander
 Naval Underwater Systems Center
 Energy Conversion Dept.
 ATTN: Technical Library
 Newport, RI 02840

6 Commander

Naval Surface Warfare Center

ATTN: Code G33, T. Doran

J. Copley

Code G30, Guns and Munitions
Division

Code G301, D. Wilson

Code G32, Gun Systems Division

Code E23, Technical Library

Dahlgren, VA 22448-5000

1 Commander

Naval Weapons Center

ATTN: Code 388, C. F. Price

Info Science Div

China Lake, CA 93555-6001

1 OLAC PL/TSTL

ATTN: D. Shiplett

Edwards AFB, CA 93523-5000

10 Central Intelligence Agency

Office of Central Reference Dissemination

Branch

Room GE-47 HQS

Washington, DC 20502

1 Central Intelligence Agency

ATTN: Joseph E. Backofen

NHB, Room 5N01

Washington, DC 20505

5 Director

Sandia National Laporatories

ATTN: T. Hitchcock

R. Woodfin

D. Benson

D. Bellson

S. Kempka

R. Beasley

Advanced Projects Div 14

Organization 9123

Albuquerque, NM 87185

2 Director

Los Alamos National Laboratory

ATTN: B. Kaswhia

H. Davis

Los Alamos, NM 87545

No. of

Copies Organization

1 Director

Lawrence Livermore National Laboratory

ATTN: M. S. L-355, A. Buckingham

P.O. Box 808

Livermore, CA 94550

2 Director

Sandia National Laboratories

Combustion Research Facility

ATTN: R. Armstrong

S. Vosen

Division 8357

Livermore, CA 94551-0469

University of Illinois

Dept. of Mech./Indust. Engr.

ATTN: Prof. Herman Krier, 144 MEB

1206 N. Green St.

Urbana, IL 61801

1 Johns Hookins University/CPIA

ATTN: T. Christian

10630 Little Patuxent Parkway, Suite 202

Columbia, MD 21044-3200

1 Pennsylvania State University

Dept. of Mechanical Engr.

ATTN: Dr. K. Kuo

312 Mechanical Engineering Bldg.

University Park, PA 16802

North Carolina State University

ATTN: John G. Gilligan

Box 7909

1110 Burlington Engineering Labs

Raleigh, NC 27695-7909

State University of New York at Buffalo

Department of Electrical Engineering

ATTN: Dr. W. J. Sargeant

Bonner Hal! - Room 312

Buffalo, NY 14260

2 Institute for Advanced Technology

ATTN: Dr. H. Fair

Dr. T. Kichne

4030-2 West Baker Lane

Austin, TX 78759-5329

No. of No. of Copies Organization Copies Organization 1 SRI International Paul Gough Associates, Inc. 1 **Propulsion Sciences Division** ATTN: P. S. Gough ATTN: Technical Library 1048 South St. 333 Ravenswood Ave. Portsmouth, NH 03801-5423 Menlo Park, CA 94025 Physics International Library **SPARTA** ATTN: H. Wayne Wampler ATTN: Dr. Michael Holland P.O. Box 5010 9455 Towne Center Dr. San Leandro, CA 94577-0599 San Diego, CA 92121-1964 Rockwell International 5 **FMC Corporation** Rocketdyne Division ATTN: Mr. G. Johnson ATTN: BA08. Mr. M. Scale J. E. Flanagan Dr. A. Giovanetti J. Gray Mr. J. Dvvik 6633 Canoga Ave. Dr. D. Cook Canoga Park, CA 91304 4800 East River Rd. Minneapolis, MN 55421-1498 Princeton Combustion Rsch Lab ATTN: M. Summerfield **GT** Devices 10 N. Messina ATTN: Dr. S. Goldstein Princeton Corporate Plaza Dr. R. J. Greig 11 Decreark Drive Dr. N. Winsor (8 cp) Bldg. IV. Suite 119 5705A General Washington Dr. Monmouth Junction, NJ 08852 Alexandria, VA 22312 Science Applications, Inc. 3 General Dynamics Land Systems ATTN: J. Batteh ATTN: Dr. B. VanDeusen L. Thombill Mr. F. Lunsford 1519 Johnson Ferry Rd. Dr. M. Weidner Suite 300 P.O. Box 2074 Marietta, GA 30062-6438 Warren, MI 48090-2074 Eli Freedman & Associates 2 Alliant Techsystems, Inc. ATTN: E. Freedman ATTN: R. E. Tompkins 2411 Diana Rd. J. Kennedy Baltimore MD 21209 MN38-330

10400 Yellow Circle Dr.

Minnetonka, MN 55343

ATTN: V. McDonald, Library Hugh McElroy

Olin Ordnance

P.O. Box 222

St. Marks, FL 32355

2

Veritay Technology, Inc.

East Amherst, NY 14051-0305

Columbus, OH 43201-2693

4845 Millersport Hwy.

P.O. Box 305

Bauclle

TWSTIAC

505 King Ave.

- California Institute of Technology Jet Propulsion Laboratory ATTN: L. D. Strand, MS 125-224 D. Elliot 4800 Oak Grove Dr. Pasadena, CA 91109
- 1 General Electric Co.
 Defense Systems Division
 ATTN: Dr. J. Mandzy
 Mail Drop 43-220
 100 Plastics Ave.
 Pittsfield, MA 01201
- 2 SAIC
 ATTN: Mr. N. Sinha
 Dr. S. Dash
 501 Office Center Dr.
 Fort Washington, PA 19034-3211
- Science Application International Corporation ATTN: Dr. G. Chryssamellis
 8400 Normandele Blvd.
 Suite 939
 Minneapolis, MN 55437

Aberdeen Proving Ground

- 4 Commander, USACSTA
 - ATTN: S. Walton
 - G. Rice
 - D. Lacey
 - C. Herud

No. of

Copies Organization

2 RARDE

GS2 Division

Bldg. R31

ATTN: Dr. C. Woodley

Dr. G. Cook

Fort Halstead

Sevenoaks, Kent TN14 7BP

England

2 Director

Fraunhofer - Institut für Kurzzeitdynamik

Ernst - Mach Institut

ATTN: Dr. G. Schroeder

Prof. G. Klingerberg

Hauptstraße 18

D-7858 Weil am Rhein

Germany

3 Soreq Nuclear Research Center

Israel Atomic Energy Commission

ATTN: Dr. D. Saphier

Dr. R. Alimi

Ms. D. Plotnik

Yavne 70660, Israel

USER EVALUATION SHEET/CHANGE OF ADDRESS

	makes a continuing effort to the items/questions below w		e reports it publishes. Your
1. ARL Report Numb	er ARL-TR-348	Date of Report _	January 1994
2. Date Report Receiv	ed		
which the report will b	atisfy a need? (Comment or be used.)		
4. Specifically, how ideas, etc.)	is the report being used? (Information source, design	n data, procedure, source of
5. Has the information operating costs avoided	on in this report led to any quant ed, or efficiencies achieved, et	antitative savings as far as	man-hours or dollars saved,
changes to organization	nts. What do you think shoon, technical content, format, o	etc.)	
	Organization		
CURRENT	Name		
ADDRESS	Street or P.O. Box No.		
	City, State, Zip Code		
	nge of Address or Address Co Incorrect address below.	orrection, please provide the	he Current or Correct address
	Organization		
OLD ADDRESS	Name		
DDILLAG	Street or P.O. Box No.		
	City, State, Zip Code		
	(Domova this sheet fold as i	indicated tane closed and	1 mail \

(Remove this sheet, fold as indicated, tape closed, and mail.)
(DO NOT STAPLE)

DEPARTMENT OF THE ARMY

OFFICIAL BUSINESS

BUSINESS REPLY MAIL
RAST CLASS FERMT No 0001, AFG, MO

Postage will be paid by addressee.

Director
U.S. Army Research Laboratory
ATTN: AMSRL-OP-CI-B (Tech Lib)
Aberdeen Proving Ground, MD 21005-5066

NO POSTAGE
NECESSARY
IF MAILED
IN THE
UNITED STATE: