

**Fitzsimons Army Medical Center** Aurora, Colorado 80045-5001

> 018 91 2 20

REPORT DOCUMENTATION	PAGE	READ INSTRUCTIONS BEFORE COMPLETING FORM
1. REPORT NUMBER	2. JOVT ACCESSION NO.	3. RECIPIENT'S CATALOG NUMBER
26	1	•
4. TITLE (and Subtitle)	L	5. TYPE OF REPORT & PERIOD COVERE
Annual Research Progress Report (U)		ANNUAL FY 90
Annual Research frogress Report (0)		6. PERFORMING ORG. REPORT NUMBER
7. AUTHOR()		8. CONTRACT OR GRANT NUMBER(a)
SHANNON M. HARRISON, LTC, MC		
PERFORMING ORGANIZATION NAME AND ADDRESS		10. PROGRAM ELEMENT, PROJECT, TASI AREA & WORK UNIT NUMBERS
Department of Clinical Investigatio Fitzsimons Army Medical Center	n	
Aurora, Colorado 80045-5001		
1. CONTROLLING OFFICE NAME AND ADDRESS		12. REPORT DATE
Office of Deputy Commander (HSHG-ZB	<b>`</b>	30 September 1990
office of Deputy Commander (HSHG-2B	)	13. NUMBER OF PAGES
4. MONITORING AGENCY NAME & ADDPESSII differen	t from Controlling Office)	15. SECURITY CLASS. (of this report)
U.S. Army Health Services Command		Unclassified
ATTN: HSHN-I		
Fort Sam Houston, TX 78234-6060		15. DECLASSIFICATION/DOWNGRADING SCHEDULE
Approved for public release, distri		
6. DISTRIBUTION STATEMENT (of this Report) Approved for public release, distri 7. DISTRIBUTION STATEMENT (of the abstract entered NA		n Report)
Approved for public release, distri 7. DISTRIBUTION STATEMENT (of the abstract entered )	In Block 20, if different from to be construed gnated by other a d identify by block number)	as an official Department authorized documents.
Approved for public release, distri 7. DISTRIBUTION STATEMENT (of the ebetrect entered NA 8. SUPPLEMENTARY NOTES The findings in this report are not of the Army position unless so desi 9. KEY WORDS (Continue on reverse side if necessary and	In Block 20, if different from to be construed gnated by other a d identify by block number)	as an official Department authorized documents.

DD 1 JAN 73 1473 EDITION OF 1 NOV 65 IS OBSOLETE

UNCLASSIFIED

(a) SECURITY CLASSIFICATION OF THIS PAGE (When Dets Entered)

REPORTS CONTROL SYMBOL MED-300

۰.

### ANNUAL PROGRESS REPORT

30 SEPTEMBER 1990

DEPARTMENT OF CLINICAL INVESTIGATION FITZSIMONS ARMY MEDICAL CENTER AURORA, COLORADO 80045-5001

THE FINDINGS IN THIS REPORT ARE NOT TO BE CONSTRUED AS AN OFFICIAL DEPARTMENT OF THE ARMY POSITION UNLESS SO DESIGNATED BY OTHER AUTHORIZED DOCUMENTS



DESTROY THIS REPORT WHEN NO LONGER NEEDED. DO NOT RETURN IT TO THE ORIGINATOR.

APPROVED FOR PUBLIC RELEASE

Accesio	on For	
DTIC	ounced	
By Di. t. ib::tio/		
Availability Codes		
Dist A-1	Avail a ( Spuck	
	<u> </u>	

#### FOREWORD

This report identifies the research activities conducted by Fitzsimons Army Medical Center investigators through protocols approved by the Institutional Review Committee and registered with the Department of Clinical Investigation during Fiscal Year 1990 along with other known presentations and publications by FAMC professional staff.

The research protocols described in this report were conducted under the provisions of AR 40-38, Clinical Investigation Program, AR 40-7, Use of Investigational Drugs in Humans, AR 40- 23, as amended, Management of Clinical Investigation Protocols and Reports, to insure the medical safety, well being, preservation of rights and dignity of human subjects who participated in these investigations. In conducting the research described in this report, the investigator(s) adhered to AR 70-18, Laboratory Animals, Procurement, Transportation, Use, Care, and Public Affairs and the "Guide for Laboratory Animal Facilities and Care", as promulgated by the Committee or the Guide for Laboratory Animal Resources, National Academy of Sciences, National Research Council.

The Department of Clinical Investigation is grateful to the Center's Commander, BG Thomas E. Bowen and all of the professional and administrative staff for departments and directorates who have furthered the mission of Clinical Investigation Department at Fitzsimons through their cooperation and extra effort as reflected in this report. I should like to particularly recognize the outstanding work and dedication and wholehearted corroboration of all of the Services' within Clinical Investigation Department, the Deputy Chief, LTC Leo A. Andron, the Research Protocol Specialist, Ms. Marcia Bilak, and Ms. Chris Montoya, Secretary, without whose assistance and support beyond the call of duty this year's progress and its report would not have been possible.

M Hamion LTLAL

SHANNON M. HARRISON LTC, MC Chief, Department of Clinical Investigation

## TABLE OF CONTENTS

REPORT NO. 26

Report Documentation Page Reports Control Symbol Med-300 Foreword Table of Contents	(b) (c)
Unit Summary + HMLAC Report + Service Report Publications FY 90 Presentations FY 90	i-ix 1-14
Detail Summary Sheets Investigator's Index Key Word Index Distribution	31-442 443 451

## DEPARTMENT OF MEDICINE

No.	<u>Status</u>	
80/120	0	Evaluation of Carbohydrate Metabolism in
		Thyrotoxicosis: Investigations into the
		Frequency, Type and Mechanisms of
		Carbohydrate Tolerance 32
81/117	0	The Role of Calcitonin in Osteoporosis
01 (000		(PR) (P)
81/118	0	Hypothalamic Pituitary Gonadal Function in
01/110	0	Hypothyroidism
81/119	С	The Effect of Thyrotropin Releasing Hormone on
		Gonadotropin Releasing Hormone Stimulated
82/114A	т	Gonadotropin Secretion (P) 37 Growth of Basal Cell Carcinoma Cells in
02/1144	*	Defined Medium and Study of their Growth and
		Immunological Characteristics
83/107	0	Use of Isotretinoin in Prevention of Basal Cell
00/201	Ũ	Carcinoma (PR)(P) 40
83/113A	ο	Growth of Human Keratinocyte (P)
83/122	0	The Role of Food Allergy in the Pathogenesis
		of Migraine Headaches (PR) (P) 44
83/126	0	The Role of Altered Prostaglandin Synthesis in
		the Impaired Water Excretion and Abnormal
		Renin-Aldosterone Axis of Hypothyroidism 46
84/100	0	The Effect of Abnormal Thyroid States on the
		Metabolism of Theophylline and Methylpred-
		nisolone (PR) 48
84/115A	С	Heterotransplantation of Basal cell Carcinomas
		to Nude Mice (P)(PR) 50

84/119	0	Treatment of Graves' Ophthalmopathy with
		Cyclosporin 52
85/100	0	SWOG #7804 - Adjuvant Chemotherapy with
		5-Fluorouracil, Adriamycin and Mitomycin-C (FAM)
		vs. Surgery Alone for Patients with Locally
	_	Advanced Gastric Adenocarcioma, Phase III 53
85/102	С	SWOG 7827 - Combined Modality Therapy for Breast
	-	Carcinoma, Phase III
85/122	С	SWOG 8221 - Treatment of Advanced Bladder Cancer
		with Preoperative Irradiation and Radical
		Cystectomy vs. Radical Cystectomy Alone,
		Phase III 55
85/132	С	SWOG #8294 - Evaluation of Adjuvant Therapy and
		Biological Parameters in Node Negative Operable
	-	Female Breast Cancer, Intergroup Study 56
85/133	С	SWOG #8300 - Treatment of Limited Non-Small Cell
		Lung Cancer: Radiation Versus Radiation Plus
05 (00 6	-	Chemotherpay (FOMi/CAP), Phase III 57
85/136	С	SWOG #8313 - Multiple Drug Adjuvant Chemotherapy
		for Patients with ER Negative Stage II Carcinoma
05 (120	•	of the Breast, Phase III
85/139	0	SWOG 8393 - National Intergroup Protocol for
		Intermediate Thickness Melanoma 1.0-4.0 mm.
		Evaluation of Optimal Surgical Martins (2 vs 4cm)
		Around the Melanoma and Evaluation of Elective
85/141	с	Regional Lymph Node Dissection
05/141	C	Carcinoid, Phase II
85/142	с	SWOG 8415 - Evaluation of Tamoxifen in Un-
03/142	C	resectable and Refractory Meningiomas, Phase II 61
85/147	С	HLA and Gm Genes in Sytemic Lupus Erythematosus
00/14/	C	Antibody Expression
85/157	С	SWOG 8590 - Phase III Study to Determine the
00/10/	Ū	Effect of Combining Chemotherapy with Surgery
		and Radiotherapy for Resectable Squamous Cell
		Carcinoma of the Head and Neck
85/158	С	SWOG #8591 - NCI Intergroup #0035, An Evaluation
,	•	of Levamisole Alone or Levamisole Plus
		5-Fluorouracil as Surgical Adjuvant Treatment
		for Resectable Adenocarcinoma of the Colon,
		Phase III-Intergroup
85/163	С	The Effect of Theophylline and Nifedipine on
,	-	Hormone Secretion (P)
85/165A	0	An Evaluation of Cross Allergenicity Among Pollen
•		Extracts of Members of the Chenopodiaceae and
		Amaranthaceae Pollens and Fold Spores of the
		Same or Related Botanical Families (PR)(P) 67

85/166	с	Colon Inflammation in Reiter's Syndrome:
		Response to Sulfasalazine. Results in a Controlled Study (P)(PR)
85/167	0	The Effect of Age on Thyroid Function Studies:
85/174	с	The Perchlorate Discharge Test
85/1/4	C	Chemotherapy Using High Dose ARA-C in Adult Acute
		Leukemia and Chronic Granulocytic Leukemia in Blastic Crisis, Phase III
86/10X	т	- Feasibility Study to Determine if Estrogen and
·		Progesterone Affect In-vitro Growth of Cultured
86/103	с	Malignant Melanoma (MM) Cell Lines
00/100	C	Supportive Therapy Alone in the Treatment of
		Myelodysplastic Syndromes (ECOG EST 4483) 74
86/107A	0	In-Vitro Drug Sensitivity Utilizing the Guinea
86/109	0	Pig Airway Smooth Muscle Model (PR)(P)
00/10)	Ŭ	Therapy on Calcium and Vitamin D Metabolism 77
86/114	0	Natural History of HTLV-III Infection and
		Disease in a United States Military
86/118	с	Community (PR) 78 SWOG #8507 - Maintenance vs. No Maintenance
00/110	Ũ	BCG Immunotherapy of Superficial Bladder
		Cancer (P-PR) 79
86/119	С	SWOG #8514 - Randomized Comparison of Cisplatin
		+ 5-Fluorouracil vs. CBDCA + 5+Fluorouracil vs. Methotrexate in Advance Squamous Cell
		Carcinoma of the Head and Neck, Phase III 80
86/120	0	SWOG #8516 - A Phase II Comparison of CHOP
		versus m-BACOD versus ProMaCE-CytaBOM versus
		MACOP-B in Patients with Intermediate or High Grade Non-Hodgkins' Lymphoma
86/123	с	SWOG #8519 - Phase II Evaluation of Methyl-
·		Glyoxal Bis-Guanylhydrazone (MGBG) in Patients
06/104	0	with Advanced Bladder Cancer
86/124	С	SWOG #8573 - Treatment of Limited Small Cell Lung Cancer with Concurrent Chemotherapy, Radiotherapy
		and Intensification with High Dose Cyclo-
		phosphamide 83
86/126	Т	LCSG #832 - A Prospective Randomized Trial to
		Determine the Benefit of Surgical Resection of Residual Disease Following Response of Small Cell
		Lung Cancer to Combination Chemotherapy 84



86/123	T	LCSG #853 - A Clinical Trial in Patients with
		Stage II and III Completely Resected Non-Small
		Cancer of the Lung Comparing Chemotherapy vs.
		no Therapy Following Surgery
86/13 <b>2A</b>	С	The Effect of Theophylline on Calcium and
		Vitamin D Metabolism (P)(PR) 86
87/102	Т	Anti-Histone Antibody Production in Procainamide
		Associated Drug-Induced Lupus Erythematosus:
		Association of Serologic Patterns and Lymphocyte
		Subsets
87/103	0	Identification of Those at Risk for
		Osteoporotic Hip Fractures, by an Noninvasive
		Measurement (P)(PR) 90
87/104	0	SWOG 8600 - A Randomized Investigation of High-
-		Dose Versus Standard Dose Cytosine Arabinoside
		with Daunorubicin in Patients with Acute
		Non-Lymphocytic Leukemia, Phase III
87/105	С	Pre-operative Cimetidine Therapy in Patients
		Undergoing Parathyroid Exploration:
		Efficacy and Mechanisms of Action
87/111	0	A Prospective Double Blind Study of Retrovir in
-		Early HIV Infection (PR) (P) 94
87/112	0	SWOG 8598 - (RTOG-85-01) Prospective Trial for
		Localize Cancer of the Esophagus: Comparing
		Radiation as a Single Modality to the Com-
		bination of Radiation Therapy and Chemotherapy,
		Phase III Intergroup
87/113	С	SWOG 8624 - A Phase II Randomized Trial of
		Combination Therapy for Multiple Myeloma:
		Comparison of (1) VMCP/VBAP to VAD or
		VMCPP/VBAPP for Induction, (2) Alpha-2b
		Interferon or No Therapy for Maintenance;
		and (3) Alpha -2b Interferon + Dexamethasone
		for Incomplete or No esponders
87/114	0	Patient Evaluation of Physicians' Humanistic
		Qualities (P)(PR)
87/115	Т	A Double-Blind, Multicenter, Placebo-Controlled
		Clinical Trial to Evaluate the Efficacy and Safety
		of HA-1A Human Monoclonal Antibody in Patients
		with Gram-Negative Sepsis
87/116	0	L'ect of Iodine Containing Water Purification
		Tablets on Thyroid Function in Man ("R) 100
87/117	Т	Analysis of von Willebrand Factor Multimers
·		Before and After Cardiopulmonary Bypass 101

Ongoing (O), Completed (C), Terminated (T), Published (P) or Submitted for Publication (SP), Presentations (PR).

(g)

88/101	Т	LCSG 871 Centralized Non-Small Cell Lung
		Cancer Specimen Respository and DNA/RNA Bank 102
88/102	С	Effect of Chronic Coumadin Therapy on Cortical
		and Trabecular Bone Density in Man 103
88/103	С	Clinical Efficacy of Phenindamine as Determined
		by Skin Test Suppression 104
88/104	0	Descriptive Study of Pastoral Care Interventions
		Designed to Assist HIV+/AIDS Patients in
		Achieving Their Maximum Quality of Life (P)(PR).105
88/106	С	Use of Nifedipine (Gastrointestinal Therapeutic
		System) in the Treatment of Hypertension (PR) 108
88/109	0	Methotrexate in the Treatment of Steroid
		Dependent Asthmatics (PR) 109
88/110A	0	Biological Investigation of Cutaneous Lupus
		Employing Athymic Mice as Skin Heterotransplant
		Recipients 111
88/111	С	The Use of Fibrin Monomer and D-Dimer in the
,		Evaluation of Patients with Chest Pain (PR) 112
88/112	С	Long-Term 5-Fluorouracil Infusion for Recurrent
,	-	Head and Neck Cancer. A Phase II Pilot Study 114
88/113	0	Methotrexate vs D-Penicillamine in Rheumatoid
	•	Arthritis: A Randomized Comparative Study 115
88/115	0	The Impact of an Ambulatory Care Rotation on
00/110	•	Iterns' Psychosocial Attitudes
88/116A	0	Mouse Anti-Chenopod/Amaranth Pollen Monoclonal
00, 11011	Ŭ	Antibody Production (PR) 117
30/117	0	A Comparison of Amitriptyline vs. Trazodone vs.
00/11/	<u> </u>	Placebo as Adjuvant to Opiate Analgesics in the
		Management of Pain in Cancer Patients 119
88/118	С	(CAP Study 12-21-87) Use of Nifedipine (Gastro-
00/110	C	intestinal Therapeutic System) in the Treatment
99/120	<u>^</u>	of Angina Pectoris (PR) 120
88/120	0	Ventilatory Effects of Transtracheal
00/101	•	Oxygenation 122
88/121	0	Bone Density in Thyroid Extract Treated
00/100	m	Patients (PR) 123
88/122	т	LCSG 881 - A Randomized Phase II Study of
		Preoperative Therapy for Patients with Tech-
		nically Unresectable Non-Small Cell
	-	Lung Cancer 125
88/124	0	Corticosteroids in the Treatment of Stable
/ _	_	Chronic Obstructive Pulmonary Disease 126
89/100	0	The Application of Orem's Self-Care Model in
		Type II Diabetes: An Outcome Study of Diabetic
		Self-Care Classes and Self-Care Contracting
		Comparing Self-Care Knowledge, Health Care
		Benefits, Weight Loss and Metabolic Control 127



89/102	0	Factors Determining Peak Bone Mass and
		Subsequent Bone Loss 128
89/103	0	Transient Hypoxia During Sedated Endoscopic Procedures 129
89/104	0	Efficacy of Corticosteroids in the Acute
0)/104	Ŭ	Treatment of Asthma: Is Duration of Symptoms
		Important? 130
89/105	0	Role of Blood Pressure Control in Progression of
		Diabetic Nephropathy and Other
		Microangiopathies 131
89/106	0	Immunologic Criteria for the Cessation of
	_	Immunotherapy 132
89/107	Т	A Multicentric Observer-Blind, Randomized Study
		of the Safety, Efficacy and Tolerance of
		Cefpirome (HR-810) Versus Ceftazidime in the Treatment of Pneumonia
89/108	0	Efficacy of Pentoxifylline in Treating Diabetic
89/108	0	Impotence 134
89/109	0	The Effect of Percutaneous Endoscopic
03/203	Ŭ	Gastrostomy Tube Place on Gastric Emptying 135
89/110	0	Cyclic Oxygen Therapy at Rest and During
,		<b>Exercise</b> 136
89/111	0	Multicenter Clinical Evaluation of Penicillin
		Skin Testing Materials 137
89/112	Т	The Use of Megestrol Acetate to Treat Cachexia
		in Patients with Chronic Obstructive Pulmonary
		Disease and the Possible Improvement of
00 (110	-	Pulmonary Function 138
89/113	T ,	LCSG NC 3 Natural History Registry for Patients
89/114	0	with Stage II Non-Small Cell Lung Cancer 139 Response of Arthritis and Microscopic Colitis
09/114	U	to Sulfasalazine in Rheumatoid Arthritis
		Patients 140
89/115	0	The Effect of Congestive Heart Failure (CHF)
,	•	on the Erythrocyte Sedimentation Rate (ESR) 141
89/116	Т	Atrial Natriuretic Peptide (ANP) Levels in
		Patients With VVI Pacing With and Without
		Ventriculoatrial (VA) Conduction Versus Dual
		Chamber Pacing 142
89/117	0	Evaluation of Thermography in the Delineation
00/110	m	of Late Phase Skin Tests (PR)(P) 143
89/118	Т	Bronchoalveolar Lavage in Intubated Patients
		with the Adult Respiratory Syndrome for the Evaluation of Fat Emulsion Induced Changes
		in Alveolar Characteristics
		TH WINCOLAT CHALACCELIBOLOB

			Page
89/119	0	Development of a Cardiopulmonary Resuscitation (CPR) Information Sheet and Assessment of	-
89/120A	С	Patient and Staff Exposure	145 Y
90/100	0	in a Goat Platelet Thromboxane, Aggregation and Whole Blood Prostacyclin Synthesis in Human Thyroid	
90/101	с	Disease Study of the Efficacy of Influenza Vaccine in Chronic Lung Disease - Serologic Response and	147
90/102	0	Disease Prevention Effect of Prolonged Administratin of Iodine Containing Water Purification Tables in	148
90/103	0	Man The Limulus Amoebocyte Lysate Assay for the Diagnosis of Spontaneous Bacterial Peritonitis	149
90/104	С	in Ascitic Fluid Group C/Treatment Protocol: Levamisole (NSC 177023) Plus 5-Fluorouracil as an Adjuvant to Surgery for Resectable Adenocarcinoma of the	150
90/105	0	Colon. (NCI Protocol 89-0017) Incidence and Prevalence of Hematuria in	151
90/106	С	Patients on Long-Term Anticoagulation Self-Treatment of Anaphylaxis in an Outpatient	152
90/107	0	Population A Double-Blind, Placebo-Controlled Randomized Trial of the Clinical and Hemodynamic Effects of Vasopressin in Patients with Cirrhosis and Acute Variceal Hemorrhage A Multi-	153
90/108	0	Center Study Comparison of Impedance Plethysmography, Venogram and Doppler Ultrasound in Diagnosing	
90/109	0	Deep Vein Thrombosis Altitute Effects on Oxygen Kinetics During	
90/110	ο	Exercise in Acclimatized Fit Troops Effects of Altered Calcium on Blood Pressure	156 157
90/111A	õ	Prevention of Pseudomonas Colonization by Saccharomyces boulardii or Lactobacillus	
90/112	0	acidophilus in Antibiotic Treated Mice Laboratory Screening to Detect Biochemical Evidence of Hemochromatosis Among Patients with Non-Insulin Dependent Diabetes Mellitus	
90/113	0	Effect of Cold Remedies on Metabolic Control of Noninsulin Dependent Diabetes Mellitus	
90/114	0	Assessment of Patient Utilities for Health Outcomes: Influence on Aspirin Prophylaxis to Prevent Myocardial Infarction	



90/115	0	Relationship of Blood Flow in Hemodialysis Access to Recirculation with Variable Blood	
90/116	0	Pump Flow Smoking Cessation Enhancement by Estimated Lung Age and Measured Expiratory Carbon Monoxide	162
90/117	0	Levels The Effect of Prolonged Thyroxine Suppression Therapy on Thyrodi Nodule Size, Cytology and Serum Thyroglobulin in Patients with	163
90/118	0	Solitary Palpable Thyroid Lesions Effect of Gymnema Sylvestre on Blood Glucose and Serum Insulin Levels	1
90/119	0	Epidemiological and Retrospective Analysis of Patients Consuming L-Tryptophan Containing	
90/120	0	Products Dose Hepatitis-B Vaccine Promote Eosinophilia, Increase Serum IgE Levels or Sensitize	166
90/121 90/122	0	Recipients? Temporal Course of Altitude Acclimatization Evaluation of Viral Hepatitis in Patients	167 168
00 (100	<u> </u>	Infected with the Human Immunodeficiency Virus (HIV)	169
90/123 90/124	0	Urinary Indices in Acute Renal Failure The Effectiveness of Octreotide (Sandostatin*) to Prevent Pancreatitis Caused by Endoscopic Pancreacto-Biliary Procedures: A Double-blind,	170
90/125	0	Randomized Study SWOG 8697 Phase III Combination Chemotherapy of Predominantly Hormone Insensitive Metastatic Breast Cancer: An Evaluation of CAF Versus Rotating Regimens of CAF and TSAVBH Induction Therapy Followed by Observation or Maintenance	171
90/126	0	Therapy with CMF(P) TH or CMFHIntergroup SWOG 8710 Trail of Cystectomy Alone Versus Neoadjuvant M-VAC + Cystectomy in Patients with	
90/127	0	Locally Advanced Bladder Cancer, Phase III SWOG 8737 A Phase III Study, AZQ 24 Hour Infusion Versus BCNU for Adult High	173
90/128	0	Grade Gliomas (Intergroup 0093) SWOG 8750 Pilot Study to Examine Cytogenic Abnormalities in Patients with Acute Leukemia,	174
90/129	0	Ancillary SWOG 8814 A Phase III Comparison of Adjuvant Chemoendocrine Therapy with CAF and Concurrent or Delayed Tamoxifen to Tamoxifen Alone in Postmenopausal Patients with Involved Axillary Lymph Nodes and Positive Receptors	175
		-Jubit Hones and restance Heecheers	1,0

90/130	0	SWOG 8899 A Prospective, Randomized Trial of Low-Dose Leucovorin + 5=FU, High-Dose
		Leucovorin + 5-FU, Levamisole + 5-FU, or
		Low-Dose Leucovorin + 5-FU + Levamisole
		Following Curative Resection in Selected
		Patients with Dukes' B or C Colon Cancer 177
90/131	0	VA Cooperative Study No. 316: Efficacy of
<i>JU/131</i>	Ũ	Passive Immunization in the Prevention of
		Infection Due to <u>Klebsiella</u> <u>Penumoniae</u> and
		<u>Psudomonas Aeruginosa</u> 178
00/122	•	Prevention and Treatment of Steroid Induced
90/132	0	
~~ / ~ ~ ~	•	Osteoporosis 179
90/133	0	The Effect of Terfenadine on Urination 180
90/134	0	Fibrinolytic and Thrombotic Activity in Unstable
		Coronary Disease 181
90/135	0	Comparison of Liver Biopsy Versus Noninvasive
		Testing Using Hepatic Ultrasound, Radionuclide
		Scanning, Erythrocyte Folate Levels and Metho-
		trexate Levels for the Determination of
		Methotrexate-Induced Hepatotoxicity 182
90/136	0	SWOG 8921 A Phase II Trial of Cyclophos-
		phamide/IL-2, DTIC/IL-2 and DTIC/Cisplatin/
		Tamoxifen in Stage IV Melanoma 183
90/137	0	SWOG 8312 Megestrol Acetate and Aminoglute-
,		thimide/Hydrocortisone in Sequence or in
		Combination as Second-Line Endocrine Therapy of
		Estrogen Receptor Positive Metastatic Breast
		Cancer, Phase III 184
90/138 -	· 0	SWOG 8520 Cis-Diamminedichloroplatinum (II),
<i>J</i> <b>U</b> <i>J</i> <b>U U U U U U U U U U</b>	•	Methotrexate and Bleomycin in the Treatment
		of Advanced Epidermoid Carcinoma of the Penis,
		Phase II 185
90/139	0	SWOG 8621 Chemo-Hormonal Therapy of Post-
90/139	U	menopausal Receptor-Positive Breast Cancer,
00/140	•	Phase III 186
90/140	0	SWOG 8692 Therapy in Premenopausal Women with
		Advanced ER Positive or PgR Positive Breast
		Cancer: Surgical Oophorectomy vs the LH-RH
	-	Analog, Zoladex Phase III Intergroup 187
90/141	0	SWOG 8711 A Study of Reproductive Function in
	-	Patients with Testicular Cancer 188
90/142	0	SWOG 8736 Treatment Treatment of Localized Non-
		Hodgkin's Lymphoma: Comparison of Chemotherapy
		(CHOP) to Chemotherapy Plus Radiation Therapy . 189

90/143	0	SWOG 8793 Randomized Phase III Evaluation of Hormonal Therapy VS Observation in Patients with Stage D1 Adenocarcinoma of the Prostate Following Pelvic Lymphadenectomy and Radical Prostatectomy
90/144	0	SWOG 8794 Treatment of Pathologic Stage C Carcinoma of the Prostate with Adjuvant
90/145	0	Radiotherapy 191 SWOG 8806 A Phase II Study of Recombinant Tumor Necrosis Factor (rTNF) in Patients with Advanced Bladder Cancer
90/146	0	SWOG 8809 A Phase III Study of Alpha Interferon Consolidation Following Intensive Chemotherapy with ProMACE-MOPP (Day 1-8) in Patients with Low Grade Malignant Lymphomas
90/147	0	SWOG 8819 Central Lymphoma Repository Tissue
90/148	0	Procurement Protocol 194 SWOG 8836 A Study of chest Irradiation Plus Con- current Daily Low-Dose Cisplatin Followed by High Dose Consolidation for Locally Advanced Non-Small
90/149	0	Cell Lung Cancer 195 SWOG 8896 Intergroup Phase I _ Protocol for Surgical Adjuvant Therapy of Rectal Carcinoma: A Controlled Evaluation of (A), Protracted Infusion of 5-Fluorouracil as a Radiation Enhancer and (B), 5-Fluorouracil Plus Methyl-
90/150	0	CCNU Chemotherapy 196 SWOG 8905 Phase II/III Study of Fluorouracil (F-FU) and Its Modulation in Advanced Colorectal
90/151	0	Cancer
		Patients Experiencing Air trapping (AUTO-PEEP) 198
90/152	0	Residual Renal Function in Dialysis Patients 199
90/153	0	Relationship of Calcium and Glucose Metabolism on Blood Pressure 200
90/154	0	SWOG 8326 Evaluation of Combination Chemo- therapy Using High Dose Ara-C in Adult Acute Leukemia and Chronic Granulocytic Leukemia in Blastic Crisis, Phase III

	•	
90/155	0	SWOG 8810 Six Courses of 5-Fluorouracil and
		Cisplatinum with Correlation of Clinical and Cellular DNA Parameters in Patients with
		Advanced, Untreated and Unresectable Squamous
		Cell Carcinoma of the Head and Neck,
		Phase II Pilot Study 202
90/156	0	SWOG 8812 Treatment of Limited Small Cell
50/150	Ŭ	Lung Cancer with Concurrent Chemotherapy,
		Radiotherapy, with or without GM-CSF
		and Subsequent Randomization to Maintenance
		Interferon or No Maintenance
90/157	0	SWOG 8828 A Phase II Trial of Carboplatin
		(CBDCA) in Relapsed or Refractory Acute
		Myeloid Leukemia 204
90/158	0	SWOG 8851 A Phase III Comparison of Combination
		Chemotherapy (CAF) and Chemohormonal Therapy
		(CAF + Zoladex or CAF + Coladex and Tamoxifen)
		in Premenopausal Women with Axillary
		Node-Positive, Receptor-Positive Breast Cancer. 205
90/159	0	SWOG 8892 A Study of Radiotherapy with or
		without Concurrent Cisplatin in Patients
	_	with Nasopharyngeal Cancer, Phase III 206
90/160	0	SWOG 8897 Phase III Comparison of Adjuvant Chemo-
		therapy with or without Endocrine Therapy in High-
		Risk, Node Negative Breast Cancer Patients and a
		Natural History Followup Study in Low-Risk, Node Negative Patients 207
90/161	0	SWOG 8910 Evaluation of Low Dose Continuous 5-
90/101	U	Fluorouracil (F-FU) and Weekly Cisplatinum (CDDP)
		in Advanced Adenocarcinoma of the Stomach, Phase
		II Pilot 208
90/162	0	SWOG 8915 A Phase II Study of 6-Thioguanine
20, 202	•	Administered as 120 Hour Continuous Infusion
		for Refractory or Recurrent Small Cell
		Carcinoma
90/163	0	SWOG 8916 Evaluation of Merbarone in Pancreatic
		Adenocarcinoma, Phase II
90/164	0	SWOG 8952 Treatment of Advanced Hodgkin's
		Disease - A Randomized Phase III Study Comparing
		ABVD vs MOPP/ABV Hybrid 211
90/165	0	SWOG 8997 A Phase III Chemotherapy of
		Disseminated Advnaced Stage Testicular Cancer
		with Cisplatin Plus Etoposide with Either
		Bleomycin or Ifosfamide 212

90/166A	0	Evaluation of Allergenic Cross-Reactivity Amongst
90/167A	0	Cockroach Species 213 Animal Model of Physiologic PEEP (Positive End-
90/168A	0	Expiratory Pressure) 214 A Histologic and Immunopathologic Study of the
90/169	0	Skin and Internal Organs of MRL+/+Mice 215 The Effect of Steroid Therapy on Recovery After
90/170	0	Tonsillectomy
90/171		Refractory Multiple Myeloma
90/172	0	SWOG 8792 A Phase III Study of Alfa-nl (Wellferon) as Adjuvant Treatment for Resectable Renal Cell
90/173	0	Carcinoma 219 SWOG 8842 Dihydroxyazacytidine in Malignant Mesothelioma, Phase II 220
90/174	0	SWOG 8900 A Phase II Pilot of VAD and VAD-Verapamil for Refractory Multiple Myeloma . 221
90/175	0	SWOG 8931 Phase III Comparison of Cyclo- phosphamide, Doxorubicin and 5-Fluorouracil (CAF) and a 16-Week Multi-drug Regimen as Adjuvant Therapy for Patients with Hormone
90/176	Ο.	SWOG 8994 Evaluation of Quality of Life in Patients with Stage C Adenocarcinoma of the
90/177	0	Prostate Enrolled on SWOG 8794 223 National Co-operative rHu Erythropoietin Study in Patients with Chronic Renal Failure: A Phase IV Multi-Center Study 224
90/178	0	The Efficacy and Safety of Orally Administered SQ 32,756 in the Treatment of Acute, Localized Non-Trigemental Zoster in
90/179	0	Immunocompetent Patients

# DEPARTMENT OF SURGERY

78/20X	0	1-Repair of Femoral Artery by Microvascular
78/20X	0	Technique in Rabbits and Rats
•		Technique in Rabbits and the Rat 229
78/20X	0	3-Microsurgical Training in Free Flap Transfer and Vessel and Nerve Repair Utilizing
		the Rabbit and Rat
78/201	0	Clinical Study for Intraocular Lenses, General
	•	Leonard Wood Army Community Hospital 231
78/201	0	Clinical Study for Intraocular Lenses,
	-	Fitzsimons Army Medical Center (PR) 232
78/201A	0	Clinical Study for Intraocular Lenses,
,		Munson Army Community Hospital 233
78/201C	0	Clincial Study for Intraocular Lenses,
,		Ft. Riley, Ks 234
78/201D	0	Clinical Study for Intraocular Lenses,
		Ft. Sill, Ok 236
78/201E	0	Clinical Study for Intraocular Lenses,
-		Ft.Carson, Co 237
84/20X	0	001 - Microvascular Arterial and Venous
		Anastomosis in Laboratory Rats
86/200A	0	Treatment of Urinary Tract Trauma in the
		Porcine Animal Model 239
86/209A	Т	Effects of Nonsteroidal Anti-inflammatory
		Agents on Tendon Healing 240
87/202	0	Improving Cancer Management Through the Tumor
•		Conference 241
87/203	0	Comparison of Thermography and Standard
		Techniques for Detection, Diagnosis and Tracing
		of Disorders Marked by Altered Patterns of
	•	Peripheral Blood Flow (PR) 242
87/204	0	Mechanism Based Treatment of Phantom Limb
	•	Pain (P) (PR) 243
87/205	0	Etiology of Low Back Pain Due to Muscle Tension
07/006	•	(P) (PR)
87/206	0	Evaluation of Psychophysiological Ways to Assess
07/207	0	Chronic Low Back Pain (P) (PR) 248 Determination of Mechanisms of Phantom Limb Pain:
87/207	U	Phase 2 (P) (PR) 250
		rnase 2 (r) (rk) 250

Ongoing (O), Completed (C), Terminated (T), Published (P) or Submitted for Publication (SP), Presentations (PR).

. Page

٠

88/20X	0	003-Evaluation of the Goat as a Model for Bone
88/20X	0	Grafting 252 004-Development of an Animal Model for the Study of Anterior Cruciate Ligament Repairs 253
88/200	0	Alcon Surgical Intraocular Lenses Study 254
88/201A	0	Use of Goats for Training in Advanced Trauma
88/202	0	Life Support 255 A Comparison of Clinical Features of Ulnar Nerve
88/202	0	Compression at the Elbow Before and After Medial
		Epicondylectomy 256
88/203	0	Evaluation of Current Nasal Surgical Techniques
		Used to Improve Nasal Obstruction (Subjective
		and Objective), Utilizing Anterior Rhinometric Techniques
88/206A	т	An Analysis of the Effect of Nonsteroidal Anti-
,	-	inflammatory Medications on Regeneration of
		Articular Cartilage in New Zealand White Rabbits
		Treated by Intermittent Active Motion and
88/208	с	Continuous Passive Motion
00/200	C	Pseudoarthrosis in Posterior Spine Fusion
		Done Between 1971 and 1986 at St. Anthony's
		Hospital and Denver Children's Hospital 260
88/209	0	A Comparison of Percutaneous Repair vs Open
		Repair of Achilles' Tendon Ruptures (PR) (SP) 261
88/210A	С	Delayed Repair of Traumatic Intratemporal Facial
00/011	т	Nerve Palsy in the Pig (PR) 263
88/211	1	Double Blind Crossover Study of Cyclobenzaprine versus Placebo in Patients with Primary
•	•	Fibrositis: Correlation of Sympomatic versus
		Thermographic Criteria of Improvement
88/212	Т	Prevention of Nosocomial Pneumonia and
		Gastroduodenal Ulcer Prevention in
		Mechanically-Ventilated Patients 265
88/213	0	Investigational Plan for the Clinical Study of
		Silicone Intraocular Lenses Sponsored by Allergan Medical Optics
88/214	0	Clinical Investigation of Intraocular Lenses
,	•	in Minors Sponsored by COBURN Optical IND,
		Inc/Storz Ophthalmics Inc 267
88/215	0	Plot Study For: Continuous Environmental
		Recording Activity, Headache, amd Muscle
		Contraction Level Among Subjects with Tension,
		Migraine or No Headache (PR)

89/20X	0	001-Microsurgical Training in Free Flap Transfer, and Vessel and Nerve Repair Utilizing
		the Rat 270
89/202	0	The Effect of Harvesting the Central One-Third
		of the Patellar Tendon and Reapproximating
		the Medial and Lateral Edges of Patellofemoral
		Joint Mechanics in Cadavers 271
89/203	0	Rates of Occurrence of Simultaneous and
,	-	Independent Low Back Pain and Headache Among
		Patients with and without Chronic Pain 272
00/204	с	Incidence of Multiresistance in Serial Gram-
89/204	C	
	_	Negative Isolates from ICU's 273
89/205A	0	Correlation of the Vocal Fold Vibratory
		Pattern to the Post Operative Surgical Wound in
		the Porcine Model 274
89/206A	С	The Effect of Liposuction of Mycutaneous
,		Flaps in the Yucata Micro Pig 275
89/207	0	Etiology and Progression of Acute Muscle
05/207	Ŭ	Tension Related Low Back Pain Occurring During
		Sustained Activity Including Combat Training
	_	Exercises 276
89/209	Т	Clinical Investigation of the Synthes Spinal
		Spinal Internal Fixator 277
89/210	0	Use of Body Surface Heat Patterns for Predicting
		and Evaluating Acute Lower Extremity Pain Among
		Soldiers 278
89/211	0	Randomization Study of Transurethral Resection
	-	of the Prostate vs Balloon Dilitation
		of the Prostate for Symptomatic Benign
00/003	~	Prostatic Hyperplasia in Men 279
90/20X	0	001-Evaluation of the Goat as a Model for ACL
		Reconstruction Fixation Studies
90/200A	0	Comparison of ACL Graft Fixation Techniques
		in a Goat Model 281
90/201A	0	Use of Retrograde Cardioplegia in the Pig
•		Model 282
90/202	0	Non-Surgical Treatment of Morton's Neuroma with
,	•	Injection of Vitamin B-12/Lidocaine/Solumedral
		Combination (PR)
00/202	•	Synovial and Serum Keratan Sulfate Levels and
90/203	0	
		Their Correlation with Arthoscopically
		Determined Articular Damaged Chronically
		Deficient Cruciate Ligament Knees
90/204	0	A Clinical Comparison of a Hydroxylapatite
		Coated versus Porous Coated Total Hip
		Implant for Use in Arthritic Human Hips 285

.

90/205	С	Investigation of the Radiology and Anatomy of
	-	the Origin of the Anterior Cruciate Ligament 286
90/206	0	Pilot Trial of Potentiating Normal Healing of
		Stress Fractures Using Pulsing
00/2073	~	Electromagnetic Fields 287
90/207A	0	Patellar Tendon Healing and Strength Following Patellar Tendon Autograft Harvest in Goats 288
00/2083	~	Patellar Tendon Autograft Harvest in Goats 288 Development of an Implanted, Hydroxyapatite
90/208A	0	Coated, Titanium Limb Prosthetic Through Tests
		in Tissue Culture, Then in Goats, and
		Finally in Humans 289
90/209	0	Reliability of Psychophysiological Measures
30/203	0	Used to Evaluate Pain
90/210	0	Effectiveness of Treatments for Reflex
50/210	Ŭ	Sympathetic Dystrophy 291
90/211A	0	Effects of Coumadin and Methotrexate on Bone
,	-	Ingrowth and Fixation in Hydroxyl Apatite Coated
		Porous Implants in a Goat 292
90/212A	0	The Evaluation of Bone Ingrowth in Hydroxyl
		Apatite and in Non-Hydroxylapatite Porous
		Implants in a Goat 293
90/213	0	Eaton Trapezial Implant Long-Term Follow-Up 294
		DEPARTMENT OF CLINICAL INVESTIGATION
77/300	0	Immunologic Disorders in Children and Adults.
		I. Correlation of Immune Function in the Immuno-
		deficiency State. II. Correlation of Immune
		Function of Leukemia and other Childhood
	-	Malignancies (PR)) 296
82/302	0	The Evaluation of Recently Introduced,
		Commercially Available Clinical Microbiology
		Products for Possible Use in the FAMC
86/300	0	Diagnostic Microbiology Laboratory (P)(PR) 298 Early Identification of Borrelia burgdorferii
80/ 300	U	Antibody in Human Sera
88/30X	0	Veterinarian & Veterinary Support Personnel
	•	Training in Emergency Care Procedures for
		Lab Animals
89/300A	С	The Effect of the Topical Application of
•		Minoxidil on Hair Growth in the "Nude" Mouse 302
89/301	0	Biology of Cutaneous Lupus: I Skin Lesion
		Examination (P) (PR) 303
89/302	0	Biology of Cutaneous Lupus: II
		Characterization of Autoantigens and
		Autoantibodies in Lupus 305

of the Effects of Ultraviolet Light on the Skin of Lupus Erythematosus Patients ..... 306 0 Evaluation of the Protofluor-Z as a Screening Tool for Lead Intoxification in Children (P) (PR) 307 Videx (2',3'dideoxyinosine, ddI) Treatment IND 0 Protocol No. 454-999-001. (Bristol-Myers Co.) . 308 Videx (2',3' dideoxyinosine, ddI) Open Label 0 Study Protocol No. 454-999-001. (Bristol-Myers Co.) ..... 309 Training Support Summary ..... 310 DEPARTMENT OF OB-GYN GOG #26 - Section A: Master Protocol for 0 Phase II Drug Studies in the Treatment of Advanced Recurrent Pelvic Malignancies ..... 313 GOG #26 - Section C: A Phse II Trial of Cis-0 Platinum GOG #26 - Section S: A Phse II Trial of VM26.. 315 0 GOG #72 - Ovarian Tumors of Low Malignant 0 Potential A Study of the Natural History and a Phase II Trial of Melphalan and Secondary treatment with Cisplatin in Patients with Progressive Disease ..... 316 С GOG#74 - Early Stage I Vulvar Cancer Treated with Ipsilateral Superficial Inguinal Lymphadenectomy and Modified Radical Hemivulvectomy (Phase III) ..... 317 0 GOG #73 - A Clinical Pathologic Study of Primary Malignant Melanoma of the Vulva Treated by Modified Radical Hemivulvectomy ...... 318 т -001 - Repair of Femoral Artery and Fallopian

Biology of Cutaneous Lupus: III The Study

89/303

89/304

90/300

90/301

80/351

80/352

80/359

80/378

80/379

80/380

82/35X

83/351

87/351

т

С

0

Danazol in the Treatment of Premenstrual

GOG 85 - Comparison of Hydroxyurea versus Cisplatinum and 5FU as an Adjunct to Radiation

Ongoing (O), Completed (C), Terminated (T), Published (P) or Submitted for Publication (SP), Presentations (PR).

Tube of Rabbit and Rat

Page

87/354	0	GOG 95 - Randomized Clinical Trial for the Treatment of Women with Selected Stage IAi &
		IAii & IBii Ovarian Cancer (Phase III) 323
87/356	С	GOG 97 - A Phase III Randomized Study of Cyclo- phosphamide and Cisplatin in Patients with Suboptimal Stage III and Stage IV Epithelial Ovarian Carcinoma Comparing Intensive and
87/358	0	Non-Intensive Schedules
87/359	0	in Ovarian Carcinoma 325 GOG 99 Adjunctive Radiation Therapy in Intermediate Risk Endometrial Carcinoma 326
88/350	0	GOG 92 Radiation Therapy vs No Further Therapy in Selected Patients with Stage IB Invasive
88/351	0	Carcinoma of the Cervix
88/355	0	Therapy
88/359	0	Ovarian Cancer
88/359	с	with Hydaditoform Mole
88/360	0	After Second-Look Surgery
89/350	с	Uterine Sarcomas
89/351	0	Squamous Cell Carcinoma of the Cervix 333 GOG 87D A Phase II Trial of VP-16 in Patients
89/352	0	with Advanced or Recurrent Uterine Sarcoma 334 GOG 101 A Phase II Evaluation of Preoperative Chemoradiation for Patients with Advanced Vulvar Cancer

Ongoing (O), Completed (C), Terminated (T), Published (P) or Submitted for Publication (SP), Presentations (PR).

.

89/353	с	GOG 102C A Phase II Study of Intraperitoneal
89/303	C	Administration of Cisplatin (NSC#119875)
		and Recombinant Alpha 2 Interferon in Residual
		Ovarian Carcinoma 336
89/354	0	GOG 107 A Randomized Study of Doxorubicin vs
		Doxorubicin Plus Cisplatin in Recurrent
		Endometrial Adenocarcinoma Previously Diagnosed
00/255	•	as Primary Stage III or IV (Phase III) 337
89/355	0	GOG 102E Intraperitoneal Administration of Cisplatin (NSC#119875) and Etoposide (VP-16)
		(NSC#141540) in Patients with Residual Ovarian
		Carcinoma (Phase II)
89/356	0	GOG 102F Intraperitoneal Administration of
•		Alpha Recombinant Interferon (aIFN)
		in Residual Ovarian Carcinoma (Phase II) 339
90/350	0	GOG 108 Ifosfamide and the Uroprotector Mesna,
		With or Without Cisplatin, in Patients With
		Advanced or Recurrent Mixed Mesodermal Tumors of
90/351	ο	the Uterus
90/351	0	Cisplatin as an Adjunct to Radiation Therapy VS
		Radiation Therapy Alone in Selected Patients with
		Stage 1A-2, 1B or 2A Carcinoma of the Cervix
		Following Radical Hysterectomy
		and Node Dissection 341
90/352	0	GOG 26EE: A Phase II Trial of Didemnin B in
	•	Patients with Advanced Pelvic Malignancies 342
90/353	0	GOG 26GG: A Phase II Trial of Fazarabine
		(NSC#281272) in Patients with Advanced/Recurrent Pelvic Malignancies
90/354	0	GOG 26HH: A Phase II Trial of 5-Fluorouracil
50/551	Ŭ	and Leucovorin in Advanced Metastatic or
		Recurrent Pelvic Malignancies
90/355	0	GOG 102G: Intraperitoneal Administratin of
		Cisplatin (NSC#119875) and Thiotepa in
		Residual Ovarian Carcinoma
90/356	0	GOG 111: A Randomized Phase III Study of
		Cisplatin and Cyclophosphamide Versus Cisplatin
		and Taxol in Patients with Suboptimal Stage III
		and Stage IV Epithelial Ovarian Carcinoma 346
		DEPARTMENT OF PEDIATRICS
78/40X	0	-001 - Use of Laboratory Animals (Cats) to
•		Teach Medical Skills



82/403	0	POG 7799 - Rare Tumor Protocol for Childhood
		Solid Tumor Malignancies, Ancillary 349
82/414	0	POG 8158 - NWTS Long Term Follow-Up Study: A
		Non-Therapeutic Study 350
82/420	0	POG 8451 - Intergroup Rhabdomyosarcoma
•		<b>Study III</b>
83/401	Т	Prevalence of Endometriosis Externa in Adolescent
		Women Complainng of Severe Dysmenorrhea 352
86/403	С	Prophylactic Intravenous Immunoglobulin for
		Infections in HIgh Risk Neonates (PR)
86/408	0	POG #8600 - Laboratory Classification in Acute
,	-	Lymphoid Leukemia of Childhood (ALinC 14C)
		Phase III
86/410	ο	POG 8602 ALinC #14: Evaluation of Treatment
00/410	Ū	Regimens in Acute Lymphoid Leukemia of Childhood
		(AlinC#14) - A Pediatric Oncology Group
		Phase III Study
87/401	ο	POG 8625/8626 - Combined Therapy and Restaging
87/401	U	in the Treatment of Stages I, IIA, and
		IIIAl Hodgkin's Disease in Pediatric Patients,
07/402	С	A Pediatric Oncology Group Phase III Study 357
87/403	C	POG 8638 - Randomized Phase II Study of
		Carboplatin (CBCDA) VS CHIP in Treatment of
07/101	•	Children with Progressive Brain Tumors 358
87/404	0	POG 8653/54 - A Study of Childhood Soft Tissue
		Sarcomas (STS) Other Than Rhabdomyosarcoma and
		Its Variants, A Pediatric Oncology
	•	Group Phase III Study 359
87/405	С	POG 8695 - Front Loading Chemotherapy in
	-	Children with Increased Medulloblastoma (PR) 360
87/406	С	Effects of Oral Contraceptive Agents on
		Coagulation Parameters in the Adolescent
		Patient (PR) 362
87/408	Т	Efficacy of Prophylactic Anti-Migraine Therapy
		in the Adolescent Therapy Patient -
		A Double Blinded Study 363
88/400	0	POG 8704 T-Cell #3 Protocol: A Pediatric
		Oncology Group Phase III Study
88/401	С	POG 8741/42 Stage D NBL#3 Treatment of Stage D
		Neuroblastoma in Children >365 Days
		at Diagnosis 365
88/402	Ú	POG 8759 Effectiveness of Phase II Agents in
-		Untreated Metastatic Osteosarcoma
		or Unresectable Primary Osteosarcoma vs
		Previously Treated Recurrent Osteosarcoma 366
		-

Ongoing (O), Completed (C), Terminated (T), Published (F),  $\alpha v$ Submitted for Publication (SP), Presentations (PR). Page

(w)

88/403	с	POG 8763 Evaluation of Response and Toxicity of Ifosfamide and VP-16-213 in Children with
	_	Resistant Malignant Tumors 367
88/404	0	Ceftriaxone vs Anoxicillin/Clavulanate for Initial Empirical Therapy of Occult Bacteremia. 368
88/405A	ο	Macromolecular Absorption in the Post-Asphixated
88/408A	ο	Small Intestines of the Adult Rat
00 (400	m	Visits
88/409	Т	Neonatal Morbidity: A Scoring System
89/400	0	POG 8710 Protocol for Second Induction and Maintenance in Childhood Acute Lymphobastic
89/401A	0	Leukemia (SIMAL #5) 373 An Observational Study on the Response of Children to the Presence of a Stuffed Animal VS a Live Animal During a Neuromuscular
	~	Exam (PR)
89/402	C	Newborn Informed Consent Study
89/403A	0	Effect of Inflammation in Chronic Pneumonia in Rats Due to Pseudomonas Aeruginosa
89/404	о	Medication by Bacterial Exoproducts 376 POG 8725 Randomized Study of Intensive Chemotherapy (MOPP/ABVD) + or - Low Dose Total
		Radiation Therapy in the Treatment of Stages IIB, IIIA-2, IIIB, IV Hodgkin's Disease in
89/405	ο	Pediatric Patients 377 Clonidine Treatment of Constitutional Delay of Growth and PubertyA Prospective Double
00/400	0	Blind Study 378
89/406	С	POG 8495 A Phase I Study of Hyperfractionation in Brain Stem Glioma in Children
89/407	0	Baby Development Follow-up Network Project 380
89/408	õ	Comparison of Cotinine Hair and Saliva Analysis in the Determination of Passive and Active
90/400	т	Cigarette Smoking Exposure in Adolescents 381 A Treatment IND for Retrovir Brand Zidovudine (AZT) Therapy of Pediatric Patients with HIV
		Disease (TX 304-IND-33,760)
90/401	0	Experience with Multiple Doses of Survanta in
90/402A	0	Premature Infants 383 Training for Pediatricians in Emergency
90/403A	0	Procedures

90/404	с	Revision of Bayley Scales of Infant
	-	Development
90/405	0	Followup of the NICU Graduate in Military Medical Facilities
90/406	ο	POG 8788 Intergroup Ghabdomyosandonus Study IV:
30/400	U	A Pilot Study for Clinical Group Lil Cisease 1 187
90/407	0	POG 8821 AML#3: Intenstive Multiagent Therapy
		vs Autologous Bone Marrow Transplant Early
		in 1st CR for Children with Acute Myelocytic
		Leukemia
90/408	0	POG 8823/24 Recomginant Alpha Interferon in
	_	Childhood Chronic Myelogenous Level mission 1900
90/409	0	POG 8827 Treatment of Children with Press and
00/410	0	Disease in Relapse - Phase IT control to day of Po POG 8829 A Protocol for a Case-Control for day of
90/410	0	Hodgkin's Disease in Childhood - A Marsterna,
		Study
90/411	0	POG 8832 Pre-XRT Cisplatin and Aras for Cha
,	-	with Incompletely Resected Supration
		Malignant Brain Tumors
90/412	0	POG 8850 Evaluation of Vincester
		Cyclophosphamide, and Dactinum is the second second
		the Addition of Ifosfamide and Et massive to the
		Treatment of Patients with Merry Floor star Herein
		Sarcoma or Primative Neuropologies and the second
90/413	ο	Bone POG 8889 Intergroup Rhabdomyoga
50/415	U	Pilot Study for Clinical Group 1V sees see 1.
90/414	0	POG 8828 Late Effects of Treathene of Instant
,	-	Disease: A Pediatric Oncelegy Casta hole
		Therapeutic Study
90/415	0	POG 8650 National Wilms' Tumor Ct
		(NWTS-4), A Pediatric Hematology-Chooless the
		III Study
		DEPARTMENT OF PATHOLOGY
89/450	с	Evaluation of the Available Flags devices of the Tubes for Storage of Patient Species and the transmission of the storage of t
		The set building of factors where set there
		DEPARTMENT OF RADIOF/062
80/602	0	I.V. Administration of 131 Constructing is norcholesterol (NP-59) for Adrenal Evaluation and Imaging
		<b>, ,</b>

88/600	т	<ul> <li>a. The Usefulness of Magnetic Resonance</li> <li>Imaging and Transrectal Ultrasound in the Staging</li> <li>of Prostatic Cancer: Comparison to 1mm Whole</li> <li>Gland Mounts.</li> <li>b. Artifacts and Variants of the Normal Prostate</li> <li>Seen by MRI and Transrectal Ultrasound:</li> <li>Comparison to 1mm Whole Gland Mounts</li></ul>
88/601	0	Body Fat Determination by Dual Photon Absorptiometry
88/602	0	The Comparative Renal Clearances of Disofenin and Mebrofenin
89/602	0	The Utility of the Bard "Biopty" Gun in the Breast: Correlation with Surgical Excisional Specimens
	DEP	PARTMENT OF PRIMARY CARE & COMMUNITY MEDICINE
80/650A	0	The Ontogenesis of Hemoglobin in the American Opossum (Didelphis Virginia) <b>(P)</b>
87/650	т	Clonal Fidelity of Erythroid Lineage in Dyserythropoiesis: An Inquiry Into Ultrastructure
		DEPARTMENT OF NURSING
86/700A	0	Introduction to Suturing Techniques Using Outbred Adult Rats
88/700	С	A Study of the Clinical Nurse Specialist in the AMEDD (PR) (P)
90/700	0	A Pilot Study: A Comparison of Subarachnoid Block Anesthesia with Tetracaine and Epidural Anesthesia with Lidocaine and the Effects on the Umbilical Artery Acid-Base Results and Five Minute Apgar Scores of Neonates Following Uncomplicated
90/701	с	Cesarean Section
90/702	0	Discharge 416 The Impact of Practice at Fitzsimons Army Medical Center Upon Registered Nurses Professional Role Conception 417



# PHYSICAL MEDICINE

90/750	ο	Onset-to-Onset Difference Between the Median Motor Nerve and the Anterior Interosseous Nerve Using a Common Stimulation at the Antebubital Fossae
90/751	С	The Frequency That Physicians Recommend Aerobic Exercise in the Management of Patients with Rheumatoid Arthritis
		MEDDAC
83/902A	0	Use of Goats for Training in Emergency Medical Procedures
88/900	0	IOLAB Investigational Plan for the Clinical Study of Intraocula: Lenses
88/901	0	COBURN IOL at GLWACH, Ft. Leonard Wood, MO 424
89/900	Ō	Evaluation of a Phase I <u>Coxiella</u> <u>burnetii</u> Vaccine (IND 610) for Immunization Against Q Fever 425
89/901	0	Continued Evaluation of the Safety and Effectiveness of Venezuelan Equine
		Encephalomyelitis Vaccine, TC-83 Live,
		Attenuated, NDBR-102, Lot 4 in At-Risk Personnel IND 142
89/902	0	Personnel IND 142 426 Evaluation of New Lots of Tularemia Vaccine
,	•	Protocol B: Comparatie Assessment of <u>Franci</u>
80/003	0	tularensis Vaccine, Live, NDBR 101, IND 157 427
89/903	0	Evaluation of Venezuelan Equine Encephalomye is Vaccine, Inactivated. Protocol B: Continued
		Assessment of the Safety and Effectiveness o
		Venezuelan Equine Encephalomyelitis Vaccine, Inactivated, Lot C-84-6, TSI-GSD 205 As a
		Booster in At-Risk Personnel, IND 914 428
89/904	0	Use of the Sixteen Personality Factor Questi aire
		to Predict Susceptibility to Occupational Stras
89/905	с	Among US Army Recruiteds
	Ũ	on the Mantoux Response in Initial Entry Training
	-	Soldiers 430
90/900	0	Iron Deficiency Anemia in 11-14 Month Old Infants at 6,000 Feet, (1830m) Elevation. A Study to
		Fyaluate the Response to a Therapeutic Trial of
		II on
90/950 <b>A</b>	0	Postgraduate Course on Obstetric, Meonatal, and
		Synechologic Care. Resuscitation of the Newborn Utilizing Young Cats

Ongoing (O), Completed (C), Terminated (T), Published (P), or Submitted for Publication (SP), Presentations (PR).

(a3)

# EMERGENCY USE PROTOCOLS

EU-89-1	С	POG 8633/34 Treatment of Children Less Than						
		Three Years of Age with Malignant Brain Tumors						
		Using Postoperative Chemotherapy and Delayed						
		Irradiation 434						
EU-89-2	0	POG 8743 435						
	С	Compassionate Enrollment in POG 8696/97 436						
One	С	Compassionate/One Time Use Protocol -						
		Ribovirin (2-wk course) 437						
Two	С	Tc99m Antimony - Trisulfide Colloid 438						
Three	Т	Itraconazole 439						
Four	Т	POG 8751 440						
Five	С	Intravenous Ciprofloxacin						
Six	С	Strontium Chloride Sr-89 442						

### UNIT SUMMARY

Clinical Investigation efforts by FAMC personnel in FY 90 culminated in the publication of **148** articles and **159** presentations and lectures at national, international, and regional scientific meetings. As of 30 September 1990, there were **347** research protocols on the DCI register. Of these, **263** projects were ongoing, **57** projects completed, **27** projects terminated, and for this FY there were **127** new registrations.

### Objectives:

To encourage the performance of clinically-oriented investigation by personnel assigned to the Fitzsimons Army Medical Center To aid in the planning, development, support, and execu-(FAMC). tion of experimental clinical studies, both in patients and by directly related laboratory work, into the clinical problems of significant concern in the health care of members of the military To provide physician experience in research and incommunity. vestigative procedures by furnishing a highly educated and trained staff of specialists, laboratory facilities, administrative services and funding for: supplies, equipment, consultants, publications and reprints. To achieve continuous improvement in the quality of patient care by providing an atmosphere of inquiry, maintaining high professional standing and accreditation of advanced health programs.

The Clinical Investigation Program differs from Medical Research and Development in that the emphasis is on the health care problems existing in our patient populations, i.e., active duty, retired, and dependents and not solely on medical problems affecting combat readiness and the fighting strength. It is, by its nature, an integral part of the triad of patient care and medicine. It promotes and supports the finest ideals and traditions of Military Medicine and enhances the vitality of the teaching programs which in turn elevates the standard of medical The research program operates on the premise that all apcare. proved protocols will be supported to the fullest extent allowed This concept allows for a larger number of by current funding. physicians and ancillary personnel to participate in research rather than as in the grant system used elsewhere. This means that virtually every investigator is given a chance to pursue his research without having to compete for funds with "established" names in the field.

### Technical Approach:

This support is carried out under the aegis of AR 40-38, Clinical Investigation Program; AR 40-7, Use of Investigational Drugs in Humans; AR 70-25, Use of Volunteers as Subjects in Research; AR 70-18, Laboratory Animals, Procurement, Transportation, Use, Care, and Public Affairs; HSC Reg 40-23, Management of Clinical Investigation Protocols and Reports, as amended; FAMC Reg 40-18,

i

Institutional Review Committee. This Department provides guidance, assistance, and coordinates the FAMC program with higher headquarters.

Manpower: current authorized strength is outlined.

Description C, Dept Clin Inv C, Micro Svc C, Biomet & Resh C, Biochem Svc C, Immunol Svc C, Cell Phys Svc	Grade 05 05 04 04 04 04 03	MOSB60P9BM68A00MS68T00MS68C9CMS68E00MS68J00MS	C 1 C 1 C 0 C 1 C 1	Req 1 1 1 1 1	Act 1 1 1 1 1	White Stewart	Rank LTC LTC MAJ MAJ MAJ CPT
C, Animal Res Svc	04	64C9B VC		1	1	Banks	MAJ
NCOIC-Med Lab Operating Rm Sp Bio Sci Asst Bio Sci Asst Bio Sci Asst Vet Sp Vet Sp Bio Sci Asst Bio Sci Asst Bio Sci Asst Bio Sci Asst	E6 E5 E5 E5 E5 E4 E4 E4 E6	92B30M 91D2R 01H3R 92B4RM 01H3R 91T3R 91T2R 01H1R 01H1R 01H1R 01H1R 01H1R	1 1 1 1 1 1 1 1 1 1	1 1 1 1 2 1 1 1 1	0 1 1 1 1 1 1 1 0	Cruz-Saez Williams Sipple	SSG SGT SSG SFC SGT SSG SPC SPC SPC SSG
Supv Res Chem Microbiologist	13 11	1320 G 0403 G		1 3	0 3	Gutierrez Líma Paine Hoyt	

i i

Description	Grade	MOS	Br	Auth	Req	Act	Name Rank
Microbiologist	09	0403	GS	3	6	3	Morse Petring Muehlbauer
Med Technologist	11	0644	GS	0	1	1	Rush
Med Technologist	09	0644	GS	0	6	5	Ramirez (Term) Pinney (Term) Goodgion (Term) Sachanandani(Term)
Med Technician	07	0645	GS	1	1 3	1	Nelson
*Research Chem	11	1320	GS	4	3	3	Noble O'Brien
Bio Lab Tech (Animal)	09	0404	GS	1	1	1	Mercill
Animal Carstaker (Foreman)	04	5048	WS	1	1	1	Jones
Research Prot Sp	09	0301	GS	1	1	1	Bilak
Animal Caretaker	05	5408	WG	1	3	2	Chase (overhire) Hitchcock
Secretary	06	0318	GS	1	1	1	Montoya

# Funding

The OMA costs have not been itemized by protocol number because it is not feasible or practical to do so.

	FY 88	FY89	FY 90
OMA Civilian Personnel	668,953.	1,260,000.	834,529.
Contracts/Supplies	259,514.	218,800.	453,777.
Cee, Equipment	28,599.	4,350.	64,424.
Travel	6,552.	6,031.	9,978.
Military Personnel		1,260,000.	754,499.
OPA MEDCASE	282,809.	579,122.	740,811.
Civilian Consultants FY 90 - Publication Costs FY 90 -	\$828.00 \$9,081.00		

## <u>Personnel</u>

	Authorized	Required	Assigned
Officers	6	- 7	7
Enlisted	12	12	12
Civilian	15	34	26
VA Civilian	2	2	4

## <u>GRANTS</u>

USAMRDC

Prospective Double Blind Study of Zidovudine (AZT) in Early Stage HIV Infection. \$84,000

A Double Blind, Multicenter, Placebo Controlled Clinical Trial to Evaluate the Efficacy and Safety of HA-1A Human Monoclonal Antibody in Patients with Gram-Negative Sepsis/Gram Negative Septic Shock.

Veterans Administration (VA)

VA Funds (Sherman) \$29,800

USAMRDC Grants Total: 205,000

## HUGH MAHON LECTURESHIP AWARD COMPETITION - 1990

This student research award was established in 1950 and honors the late Colonel Hugh W. Mahon, MC, USA, Retired, who was Chief, Department of Pathology, Fitzsimons Army Medical Center, for 12 years. The lectureship consists of the presentation of papers judged best from among those submitted by officers in training status at FAMC.

The Hugh Mahon Lectureship Award Competition is divided into the categories of retrospective or prospective clinical studies, basic laboratory investigations, and literature reviews/case reports. This year there were a total of 36 submissions; 6 manuscripts in the laboratory category, 13 in clinical studies, and 17 case reports/literature reviews. Last year's submission was the largest with 41, while in 1988 there were 23 papers submitted and in 1987, 18.

Judging was done by the members of the FAMC clinical teaching staff and a panel of distinguished university and community professors. Manuscripts were scored on originality and medical significance, experimental design, presentation and interpretation of data, and literary quality.

A Grand Prize Winner was chosen from among the five finalists in all three categories based on the presentation and question-andanswer period during the Hugh Mahon Lectureship Conference. The finalists receive Army Achievement Medals, and the Grand Prize Winner is awarded the Army Commendation Award. The finalists for 1990 are as follows:

### <u>Clinical Studies</u>

1st Place: Study of the Efficacy of Influenza Vaccine in Chronic Structural Lung Disease with Analysis of Corticosteroid Effects: Part 1. Richard E. Winn, LTC, USAF, MC, Pulmonary Disease.

Grand Prize Winner and 2nd Place: Kids and Guns: A Five Year Analysis of Firearm Deaths in Colorado Children. Sivanthini Hines, CPT, MC, Pediatrics

#### Laboratory Studies

1st Place: Comparison of Beta-Adrenergic Antagonists on Guinea Pig Tracheal Smooth Muscle: Effects of Lipid Solubility, Beta<sub>1</sub>-Selectivity, Intrinsic Sympathomimetic Activity and Alpha-Adrenergic Antagonism. Michael A. O'Connell, CPT, MC, Allergy-Immunology.

2nd Place: A Comparison of Patellar Tendon Graft Fixation Techniques in Anterior Cruciate Ligament Reconstruction Using a Goat Model. R. Todd Hockenbury, CPT, MC, Orthopedic Surgery

# Case Reports/Literature Reviews

One Prize Only: Covert Hypothyroidism Presenting as a Cardiovascular Event. Homer J. LeMar, MAJ, MC, Endocrine.

## Animal Resources Service - FY 90

An air-operated box stapler and a hot glue applicator gun were procured to facilitate packaging of live animals for shipment. New cleaning utensils of metal and plastic construction were bought for the animal facility to replace wooden handled tools. Two infant anatomical models were purchased to assist in the training of Newborn Service staff members in the resuscitation of newborn and premature infants. Foamed alcohol hand degermers were installed throughout the animal facility to aid in the elimination of crosscontamination between animal rooms. A high pressure washer was purchased to aid in cleaning animal rooms. A new blanket purchase agreement was obtained for the purchase of conditioned goats and sheep.

Two computer-based training programs were purchased in the textonly version, one to assist in the training of investigators in the use of laboratory animals and the other to assist technicians in preparing for certification and to maintain proficiency. The accompanying graphics programs will be sought when hardware is available, i.e., a VGA board and monitor.

Work was begun in September installing suspended ceiling in the corridor and animal areas where it was omitted during original construction. Installation of stainless steel wall protectors on exposed walls in the large animal enclosures was also started at that time.

MAJ Trahan passed the Colorado State licensing examination given by the State Board of Veterinary Medicine, and was accredited for the State of Colorado by the USDA, APHIS, Veterinary Services. MAJ Trahan and Mr. Jones attended the national AALAS meeting, held in Little Rock, AR, during October, 1989.

### <u>Biochemistry Service - FY 90</u>

The Biochemistry Service has a new look for 1990. We have a new medical technologist and a molecular geneticist. We are renovating lab space for their work now. We hope to bring this exciting area of DNA and RNA research on line soon.

We completed work on our blood lead protocol and presented results at the March 1990 meeting of the Society of Armed Forces Laboratory Scientists in Baltimore, Maryland. The current blood lead project involves screening pediatric populations close to smelters and mines. This is a collaborative effort between Colorado Department of Health and our lab. The Biochemistry Service is one of only two labs in Colorado that is OSHA certified to perform blood lead analysis.

We completed work developing an assay for cotinine (the major stable metabolite of nicotine) in hair. This assay supports a protocol that assesses passive smoking exposure.

vi

The amino acid laboratory provides physiological amino acids for Army physicians in long term civilian training at University of Colorado Health Sciences Center, Perinatal Division.

We completed one collaborative research project with Denver University Endocrine Department. We also support many FAMC endocrine protocols with binding and other specialized assays.

Our Service has an active HPLC lab that specializes in the assay of red blood cell metabolites. We are expanding an improving our HPLC capabilities in this area which has an excellent record of publishing its research.

## <u>Cell Physiology Service - FY 90</u>

Cell Physiology Service (CPS) provides clinical research support for FAMC in a number of scientific areas. These include: histochemistry, immunocytochemistry, electron microscopy, tissue culture, and animal modeling in tumor growth and treatment.

CPS received a new chief in January 1990. Although CPS's basic mission support remains the same, CPS collaborated on new projects with a somewhat different emphasis. CPS and Pulmonary Disease Service (PDS) are studying physiologic factors contributing to long-term acclimatization in newcomers to intermediate altitude as measured by physical performance (2 mile run time on AFPT). Biochemical and metabolic indicators relating to improved oxygen delivery were determined on a group of soldiers both at low and after assignment to intermediate altitude in order to evaluate the time course of acclimatization. Results suggest that even relatively mild hypoxic environments elicit physiological responses that indicate tissue hypoxia. This investigation is supported by the Command group and the Physical Fitness School, Ft. Benjamin Harrison, Indians. Preliminary findings will be presented at The American Thoracic Society meeting May 1991.

Polytetrafluoroethlene (Gortex) patches of different porosities were cultured in epithelial cells in vitro. Results demonstrated that cells successfully attached to and infiltrated the gortex especially with 30 and 60 micron pores. Subsequently, patches were utilized a soft tissue grafts in rabbits. Dr. Walton, an Ophthalmology resident, will present his findings at a conference this Spring. CPS cell culture lab also is actively involved in an orthopedic study which will determine whether human fibroblasts will grow to titanium rods with or without hydroxyapatite coating with prospect of improving biocompatibility of implanted prosthetic devices. Culturing is complete and the rods were sent to New Other research conducted in tissue Orleans for sectioning. culturing involve: improvement sin keratinocyte growth and isolation for collaborative work with Dermatology Service; and successful culturing of osteoblasts for possible use in studying different drug treatment modalities for bone or joint disorders. Evidence was provided through autoradiography and histology for cell viability in different surgical procedures utilized for skinflap repair. The results are being incorporated into a publication.

CPS and FAMC's Dermatology Service are evaluating new strains of immunodeficient mice for use as a recipient of human skin grafts in order to study the etiology of subcutaneous lupus erythematosus (SCLE). Beige nude Xid (X - linked mutation) mice have rendered promising results demonstrating a greater potential for skin graft acceptance.

# Clinical Biometrics and Research Design Service - FY 90

During this fiscal year two major research programs were initiated with funding from MRDC. They concern (1) evaluation and prediction of lower limb injuries during basic combat training at Ft. Sill and during normal work at FAMC and (2) determination of etiology of low back pain during combat exercises at Ft. Carson and normal work at The Service continues to run entirely from grant funds. FAMC. With the exception of the Chief, none of the five and half full time equivalent positions are paid from HSC funds. MRDC has funded an experimental surgery program set to begin in October which will provide an additional 1/1/2 slots to the Service and virtually all other orthopedic research programs are now fully or mostly funded by grants. Significant changes in staffing patterns at FAMC have resulted in the assignment of many new staff who are strongly oriented toward participation in long term, complex, frequently multicenter, very expensive research projects rather than sporadic participation by students in minor, inexpensive, local projects. This has resulted in an explosion in the number, complexity, and cost of research protocols.

### Immunology Service - FY 90

Immunology Service continues to maintain its premiere The reputation in flow cytometry amongst the military medical centers. Work with immunophenotyping, DNA analysis of both fresh and preserved tissues, and antigen specificity studies will soon be expanded to include intracellular calcium analysis in the UV excitation wavelengths. A second argon laser will replace the unused krypton laser on the EPICS V to provide dedicated support to this endocrinology research. The HIV Natural History Protocol continues to constitute more than 60% of the Service's workload. The Allergy Therapy protocol continues with antigen analysis of the investigated pollens and many soon include binding studies. A presentation was made at the 1990 SAFMLS Annual Meeting in Baltimore on capabilities of the Vanguard radioisotope imaging scanner now in routine use in lymphocyte transformation studies. New instrumentation installed in the third and fourth quarters include a peptide sequencer, a peptide synthesizer, and a research grade video densitometer. The first two systems will provide core level capabilities on par with any research center in the country,

and will be used in antigen-analysis, antigen-antibody binding studies, and structural comparisons of bacterial and HLA antigens. The video densitometer will greatly enhance our capabilities in gel and advanced image analysis. Still due into the Service (but held up in contracting due to vendor failure) is an advanced systems upgrade to the Department's graphics handling system which will include optical character recognition hardware and software, a color image scanner, a color printer, and color video imaging software and firmware (Targa board).

#### Microbiology Service - FY 90

The Mycobacteriology Section demonstrated excellent performance on CAP proficiency surveys and maintains its CAP accreditation. Cycloserine, Amikacin, and Ciprofloxacin will be added to the standard & drug susceptibility panel. A seven drug panel including Amikacin, Trimethoprim/Sulfa-Methoxazole, Kanamycin, Doxycycline, Minocycline, Cefoxitin, and Ciprofloxacin was instituted to test the rapid growing mycobacteria. These additions will greatly improve the ability of physicians to treat infected patients.

Two new diagnostic tests for hepatitis C (non-A, non-B hepatitis) were evaluated and used to survey HIV patients who had indications of liver cell damage unexplained by other tests. The commercial ELISA test for Hepatitis C was used for screening and positives were confirmed by recombinant immuno-blot assay (RIBA).

New protocols involving Limulus testing of human ascites fluid and investigation of pollen samples for microbiological contamination were developed. Three abstracts were accepted for presentation at the HIV International Congress and manuscripts are in preparation describing results of the early treatment with Zidovudine of HIV infection. A new multi-center protocol involving IV immunoglobulin treatment for endotoxic shock was initiated. New studies are underway with laboratories in Boston and Maryland to survey sera obtained from Reservists training at Ft. McCoy, Wisconsin for antibodies to tick saliva products and to quantitate Borrelia burgdorferi antigenemia. PUBLICATIONS

C = Protocol Related

Allergy Service

Brown JS, Green EW: Evaluation of Thermography in Delineation of Late Phase Skin Tests. J Allergy Clin Immunol, 85:209, 1990. (C)

Crosby BL, Ledoux RA, Vaughan TR, Weber RW, Goodman DL: Chenopodamaranth Cross-reactivity: Evaluation of Cross-reactivity Between Redroot Pigweed, Russian Thistle, Palmers Amaranth, and Lenscale by ELISA Inhibition and Enzyme-linked Immunoblots. J Allergy Clin Immunol, 85:176, 1990. (C)

Dyer PD, Vaughan TR, Weber RW: Renal Vasculitis. Ann Allergy, 64:499, 1990.

Dyer PD, Vaughan TR, Weber RW: Methotrexate in the Treatment of Steroid-Dependent Asthma. Ann Allergy, 64:73, 1990. (C)

Henry AR, Ledoux RA, Weber RW, Vaughan TR: The Effect of Physiologic Propranolol Concentrations on Isolated Guinea Pig Tracheal Ring Sections: Studies with Histamine, Albuterol, and Atropine Sulfate. J Allergy Clin Immunol, 85:286, 1990. (C)

Henry AR, Vaughan TR, Ledoux RA, Weber RW: An In-vitro Model for Beta-blocker Induced Bronchoconstriction. Ann Allergy, 64:82, 1990. (C)

Larsen LV, Weber RW, Ledoux RA: A New Monoclonal Antibody to an Allergenic Determinant of Salsola Kali (SK). J Allergy Clin Immunol, 85:203, 1990. (C)

Olson GC, Dolen WK, Holleman F, Weber RW: Humoral Immunodeficiency in a 4-year-old Male. ann Allergy, 63:15-16, 70-75, 1989.

Spaulding HS: Avoidance of Drug-induced Sedation in the Military. Consensus Conference on Prescription and Non-Prescription Medications. Ed: Calvin F. Furhmann, M.D., Communications Media for Education, Inc., Princeton, NJ pp. 15-18, 1990.

Spaulding HS: Pruritus Without Urticari in Acute Giardiasis. Ann Allergy, 65:161, 1990.

Stafford WW, Weber RW, Vaughan TR: The Role of Food in Migraine Headache. Asthma Allergy Pediatr, 3:142, 1990. (C)

Weber RW: Allergen Immunotherapy and Standardization and Stability of Allergen Extracts. J Allergy Clin Immunol, 84:1093, 1989. (C)

<u>Cardiology Service</u> - No Report

# Dermatology Service - No Report

#### Endocrinology Service

Barbetti F, Raben N, Merenich J, Taylor S, Roth J: Two Unrelated Patients with Familial Hyperproinsulinemia Due to a Mutation Substituting Histidine for Arginine at position 65 in the Proinsulin Molecule: Identification of the Mutation by Direct Sequencing of Genomic DNA Amplified by Polymerase Chain Reaction. J Clin Endocrinol Metab, 71:164-169, 1990.

Burman W, Bornemann M, McDermott M: Familial Islet Cell Hyperplasia: Usefulness of Exercise Testing in Diagnosis and Management. (in press, 1990).

Fortenbery EJ, McDermott MT, Duncan WE: The Effect of Theophylline on Calcium Metabolism and Circulating Vitamin D Metabolites. J Bone Min Res, 5:321-324, 1990. (C)

Georgitis WJ, McDermott MT, Kidd GS: An Iodine Load from Water Purification Tablets Alters Thyroid Function in Man. Submitted for publication, 1990. (C)

Hofeldt FD, Rector WG, Kidd GS, Hossack KF: Hepatic Modulation of the Pancreatic Islet Cell Hormones in Cirrhosis. (in press, 1990).

Leidy J, McDermott MT, Robbins RJ: Effect of Hypophysectomy and Growth Hormone Administration on Hypothalamic Growth Hormone-Releasing Hormone and Somatostatin Content: Relationship to Age-Related Growth Rate. Neuroendocrinology, 51:400-405, 1990. (C)

LeMar HJ Jr, West S, Garrett CR, Hofeldt FD: Covert Hypothyroidism Presenting as a Cardiovascular Event. Submitted for publication, 1990. (C)

McDermott MT, Walden TL, Bornemann M, Sjoberg RJ, Hofeldt FD, Kidd GS: The effects of Theophylline and Nifedipine on the ACTH-Stimulated Adrenal Cortisol Secretion. Clin Pharmacol Therapeutics, 47:435-438, 1990. (C)

McDermott MT, Sjoberg RJ, Kidd GS: Hyperthyroidism Impairs Whole Blood Thromboxane Generation. (in press, 1990). (C)

McDermott MT, Georgitis WJ, Kidd GS: Angiotensin-Converting Enzyme Activity is Unchanged by Excess Growth Hormone Administration (in press, 1990). (C)

McDermott MT, West SG, Emlen JW, Kidd GS: Anti DNA Antibodies in Graves' Disease. J Clin Endocrinol Metab, 71:509-511, 1990.

McDermott MT, Sjoberg RJ, Hofeldt FD, Kidd GS: The Effects of a Continuous TRH Infusion on GnRH Stimulated Gonadotropin Secretion. J Lab Clin Med (in press, 1990). (C)

McDermott MT, Hofeldt FD, Kidd GS: Tamoxifen Therapy for Painful Idiopathic Gynecomastia. South Med J (in press, 1990). (C)

McDermott MT: Nodular Thyroid Disease. Submitted or publication, 1990. (C)

Merenich JA, McDermott MT, Hobart TP, Kidd GS: Elevated T3 Antibodies in an Euthyroid Patient. Submitted for publication, 1990. (C)

Merenich JA, Georgitis WJ, Kidd GS: NIDDM Patients on Maximum Doses of Hypoglycemic Agents: Characteristics and Status at One-Year Follow Jp. Submitted for publication, 1990. (C)

Merenich JA, McDermott MT, Asp AA, Harrison SM, Kidd GS: Evidence of Endocrine Involvement Early in the Course of Human Immunodeficiency Virus Infection. J Clin Endocrinol Metab, 70:566-571, 1990. (C)

Merenich JA, Pfander NA, Georgitis WJ: Addition of Bedtime Ultralente Insulin to NIDDM Patients Suboptimally Controlled with Oral Agents. Diabetes (Suppl 1), 1990. (C)

Perloff JJ, McDermott MT, Perloff KG, Blue PW, Enzenhauer R, Sieck D, Chantelois A, Dolbow A, Kidd GS: Risk Factors for Osteoporotic Hip Fractures. Submitted for publication, 1990. (C)

Simcic KJ, McDermott MT, Crawford GJ, Marks WH, Ownbey JL, Kidd GS: Massive Extracapsular Hemorrhage from a Parathyroid Cyst. Arch Surg, 124:1347-1350, 1989. (C)

Simcic KJ, Sjoberg RJ, Kidd GS: The Clinidine Suppression Test: A Review of its Utility in the Detection of Pheochromocytoma. Submitted for publication, 1990. (C)

Simcic KJ, McDermott MT, White JC, Kidd GS: Crossover Comparison of Maximum Dose Glyburide and Glipizide in NIDDM. Submitted for publication, 1990. (C)

Sjoberg RJ, Kidd GS: Review: Pancreatic Diabetes Mellitus. Diabetes Care, 12:715-724, 1989. (C)

Sjoberg RJ, Merenich JA, O'Barr TP, Kidd GS: Renal and Arterial Prostaglandin Synthesis by Adrenalectomized Rats: Lack of a Contribution to Natriuresis and Hyperreninemia, (in press, 1990). (C)

### Gastroenterology Service

Fisher MR, Hallgren SE: Case Report of Gastrobronchial Fistula, Diagnosis and Treatment. Gastro. Endoscopy (in press) 1990.

Sherman KE, Fedalei A, Seal L, Hameill R: Evaluation of Circulating T-cell Memory in Response to HBsAg in Antibody Negative Hepatitis B Vaccine Recipients. Gastroenterology 98(5):A474, 1990.

Sherman KE: Alanine Aminotransferase in Clinical Practice. Arch Int Med, (in press) 1990.

Sherman KE, Freeman Sr, Harrison S, Andron L: Prevalence of Antibody to Hepatitis C in Patients Infected with Human Immunodeficiency Virus. J Inf Dis (in press) 1990. (C)

McNally PR, Collier EH, Lopiano MC, Brewer TG, Wong RKH: Congenital Esophageal Stenosis: A Rare Cause of Food Impaction in the Adult. Dig Dis Sci 35:263-266, 1990.

McNally PR, Herrera JL, Brewer TG, Visvesvara GS, Engelkirk PG: Immunofluorescent Antibody (IFA) Testing in Microscopically Proven Giardiasis. (submitted for publication) 1990. (C)

McNally PR, Theoharides AD, Peggins JO, Schuster BG, Brewer TG: Pharmacokinetics of Anteether in the Isolated Perfused Rat Liver (IPRL) Model. (submitted for publication) 1990. (C)

Wong RKH, McNally PR, Maydonovitch CR: Hoarseness and Gastrointestinal Reflux: What is the Relationship? (Selected Summaries). Gastroenterology 98:1717-1719, 1990.

General Medicine Service

Bray VJ, Hasbargen JA: Wegner's Granulomatosis Involving the Prostate. American J Kid Disease. In press 1990.

Infectious Disease Service

Enzenauer RJ, McKoy J, Vincent D, Gates R: Disseminated Cutaneous and Synovial Mycobacterium marinum Infection in a Patient with Systemic Lupus Erythematosus. Souther Med J, 83:471-474, April 1990. (C)

Internal Medicine Service - No Report

<u>Nephrology Service</u> - No Report

<u>Neurology Service</u> - Negative Report

Hematology/Oncology Service - No Report



# Pulmonary Disease Service

Kollef MH, Winn RE: Occult Drinking Straw Aspiration. Heart and Lung, 19:24-26, 1990.

Kollef MH: Chronic Pleural Effusion Following Coronary Artery Revascularization with the Internal Mammary Artery. CHEST, 97:750-751, 1990.

Kollef MH, McCormack MT, Caras WE, et al: Fat Overload Syndrome Complicated by the Adult Respiratory Distress Syndrome: Successful Treatment with Plasma Exchange. Ann Int Med, 112:545-546, 1990.

Kollef MH: Sudden Cardiac Death: Not Always the Whole Story (letter). Military Medicine, 155:A7, 1990.

Kollef MH: Loculated Hemopneumothorax of a Major Fissure in Patients with COPD and Associated Pleural Disease. CHEST, 97:873-876, 1990.

Kollef MH, Schachter D: Syncope and Death Due to Defecation Associated Pulmonary Embolism. Ann Int Med, 113:86, 1990.

Kollef MH, Browning R: Risk Factors for the Misdiagnosis of Pneumothorax in the ICU. Am Rev Resp Dis, 141:A767, (abstract) 1990.

Kollef MH: Effect of Pneumothorax Management by a Full-time Pulmonary/Critical Care Specialist (PCCS). Am Rev Resp Dis, 141:A772, (abstract) 1990.

Meyer JI: Transtracheal Oxygen (TTO) and Weight Gain in Chronic Obstructive Pulmonary Disease (COPD) Patients. Am Rev Resp Dis, 141:A883, (abstract) 1990. (C)

Meyer JI, Kollef MH, Perry ME, Browning R: Transtracheal Oxygen (TTO) and Weight Gain in Chronic Obstructive Lung Disease (COPD) Patients. Am Rev Resp Dis, 141:A883, (abstract) 1990. (C)

Perry ME, Browning RJ, Brunson R, Hardin CH, Ferrer-Vincent IJ, Everett DW, Marino RJ, Smith W: Effect of Intermediate Altitude on Physical Performance in Acclimatized Fit Troops. Am Rev Resp Dis, 141:A122, (abstract) 1990. (C)

Winn RE, Meiklejohn G: Serologic Investigation Into Influenza Vaccination Response in Home Oxygen Dependent Patients - Role of Steroids. Am Rev Resp Dis, 141:A603, (abstract) 1990. (C)

6

Rheumatology Service - No Report

## DEPARTMENT OF SURGERY

#### General Surgery Service

Rutherford RB, Hollis HW Jr.: Compression of Subclavian Artery by Cervical Rib with Aneurysm and Distal Embolization. Postgrad Vasc Surg, 1:1, 19-22, 1990.

Thrasher JB, Clark JR, Cleland BP: Surgery for Pulmonary Metastases from Renal Cell Carcinoma - Army Experience from 1977-1987. Urol Vol XXXV, Number 6, June 1990.

Yakes WF, Leuthke JM, Merland JJ, Rak KM, Slater DD, Hollis HW Jr., Parker SH, Casasio A, Amyand A, Hodes J, Hopper KD, Stavros AT, Carter TE: Ethanol Ablation of Arteriovenous Fistulae: A Primary Mode of Therapy. J Vasc Int Rad, 1: (in press), 1990.

#### Ophthalmology Service

Buys Y, Enzenauer RW, Crawford JS: Myelinated Nerve Fibers and Refractory Amblyopia: A Case Report. Submitted to Can J Ophthalmol, 1990.

Enzenauer RJ, Stock JG, Enzenauer RW, Pope J, West SG: Retinal Vasculopathy Associated with Systemic Light Chain Deposition Disease. Retina, 10:115-115, 1990.

Enzenauer RJ, Sutley D, Enzenauer RW: Recurrent Henoch-Schonlein Purpura Presenting as Gingival Petechiae and mandibular Pain. J Oral Maxillofac Surg, 48:634-637, 1990.

Enzenauer RW, Walton WT, Byers NT: Anisometropia and High Astigmatism Associated with Orbital Lymphangioma. Submitted to J Pedatr Ophthalmol Strab., 1990.

Sieck EA, Enzenauer RW, Cornell FM, Butler C: Contamination of K-Sol Corneal Storage Medium with Propionibacterium Acnes. Arch Ophthalmol, 107:1023-1024, 1990.

Stock JG, Pope J, Enzenauer RW: Retinal Findings in the Fat Overload Syndrome. Arch Ophthalmol, 108:329, 1990.

Walton WT, Enzenauer RW, Cornell FM: Abortive Cryptophthalmos: A Case Report and a Review of Cryptophthamos. J Pediatr Ophthalmol Strab, 27:129-132, 1990.

Walton WT, Enzenauer RW, Pope J: Retinal Pigment Epithelial Tear Associated with Subretinal Hemorrhage: A Case Report. Ann Ophthalmol, 22:259-262, 1990.

Walton WT, Enzenauer RW: "Nutritional Disease" in Levin AV, Enzenauer RW, Elder JE, Morin JD: <u>The Eye in Pediatric Disease</u>, CV Mosby, St. Louis, MO in press 1990.

<u>Neurology Service</u> - No Report

Orthopedic Service

Arena J, Sherman R, Bruno G, Young T: Temporal Stability of Paraspinal Electromyographic Recordings in Low Back Pain and Non-Pain Subjects. Int J Psychophysiol, 9:32-37, 1990. (C)

Arena J, Sherman R, Bruno G, Young T: Electromyographic Recordings of Low Back Pain Subjects and Non-pain Controls in Six Different Positions: Effect of Different Pain Levels. Pain, 1990. (C)

Gillogly SD, Hockenbury RT: Assessment and Primary Management of the Acutely Injured Knee. Accepted for publication in Modern Medicine, 1990. (C)

Ginther JR: Development of an Ambulatory Recorder for Evaluation of Muscle Tension Related Low Back Pain and Fatigue in Soldier's Normal Environments. Accepted for publication in Military Medicine, 1990. (C)

Ginther JR, Eilert RE: Missed Monteggia Fractures Treated with the Bell Tawse Procedure. Accepted for publication in Orthopaedic Transactions, 1990. (C)

Hockenbury RT, Johns JC: A Biomechanical, in-vitro Comparison of Open vs. Percutaneous Repair of Tendon Achilles. J. Foot & Ankle, 3:2, 1990. (C)

Hrutkay JM, Eilert RE: Operative Lengthening of the Lower Extremity and Associated Psychological Aspects. J Ped Ortho, 10:373-377, 1990.

Peters JD: Closed Intramedullary Femoral Shortening. Accepted for publication in Orthopaedic Review, 1990.

Pruitt A, Friermood TG: Tibia Fractures Treated with Reamed Intramedullary Nails: A Clinical and Biomechanical Analysis. (C)

Rak KM, Gillogly SD, Schaefer RA, Yakes WF, Liljedahl RR: anterior Cruciate Ligament Reconstruction: Evaluation with MR. Accepted for publication in Radiology, 1990. (C)

Schaefer RA, Enzenauer R, Pruitt A, Corpe RS: Acute Gonococcal Flexor Tenosynovitis in an Adolescent Male with Pharyngitis: A Case Report and Literature Review. Accepted for publication in Clin Ortho and Related Research, 1990.

Schafer RA, Gillogly SD, Rak KM, Getter MD: Evaluation of Anterior Cruciate Ligament Reconstructions Using Gadolinium-DTPA Enhanced MRI. Ortho Trans, 14:123, 1990. (C) Wilkerson RD, Johns JC: Nonunion of an Olecranon Stress Fracture in an Adolescent Gymnast: A Care Report and Literature Review. Sports Medicine, 1990.

Otolaryngclogy Head and Neck Surgery Service

Lepore ML, Burgess LPA, Everton D, Yim DWS: Mucoepidermoid Carcinoma of the Mandible. J Otolaryngology, 19:2, 1990.

Plastic Surgery Service - No Report

Thoracic Surgery - No Report

Urology Service - No Report

#### DEPARTMENT OF CLINICAL INVESTIGATION

Arena J, Sherman R, Bruno G, Young T: Temporal Stability of Paraspinal Electromyographic Recordings in Low Back Pain and Non-Pain Subjects. Int J Psychophysiology, 9:32-37, 1990. (C)

Arena J, Sherman R, Bruno G, Young T: Electromyographic Recordings of Low Back Pain Subjects and Non-Pain Controls in Six Different Positions: Effect of Different Levels. Pain, 1990. (C)

Banks RE, Roy MR, Hellems GL: Chronic Appendicular Catheterization in the New Zealand White Rabbit. Lab Animal Sci, 39:6, Nov 89. (C)

Bennion SD, Mercill DB, Lieu Tsu-San, Reimer C, Lee LA: Cutaneous IgG Subclass Deposition in Neonatal Lupus (NLE) and Subacute Cutaneous Lupus (SCLE). J Invest Dermatol, 92:401, 1989 (abstract). (C)

Bennion SD, Norris DA, MercillDB, Lee LA: The Expression of ICAM-1 in Inflammatory Skin Diseases. Clin Res, 38:222A, 1990 (abstract).

Bennion SD, Norris DA, MercillDB, Lee LA: The Expression of ICAM-1 in Inflammatory Skin Diseases. J Invest Dermatol, 94:506, 1990 (abstract).

Bennion SD, Ferris C, Lieu Tsu-San, Reimer C, Lee LA: IgG Subclasses in the Serum and Skin Deposition in Subacute Cutaneous Lupus and Neonatal Lupus Erythematosus. (accepted for publication in J Invest Dermatol, 1990). (C)

David KM, Bennion SD, Despain JD, Golitz LE, Lee LA: Immunoreactants in Lesions and Uninvolved Skin in Cutaneous Lupus. J Invest Dermatol, 92:418, 1989 (abstract). (C)

Chedester AL, Bakarich AC, Rabin BM, Banks RE, Hadick CL: Preparation and Care of the Area Postrema Lesioned Cat. J Invest Surg, 2:3, Fall 89. (C) Merenich JA, McDermott MT, Asp AA, Harrison SM, Kidd GS: Evidence of Endocrine Involvement Early in the Course of Human Immunodeficiency Virus Infection. J Clin Endo & Metab, Vol 70, No 3, pp 566-571. (C)

Norris DA, Bennion SD, Middleton MH: Further Definition of the Effects of Ultraviolet Light on ICAM-1 (CD54) Expression by Human Keratinocytes. J Invest Dermatol, 94:560, 1990 (abstract).

O'Barr TP, Swanson EW, Fitzpatrick JE, Corby DG: Effect of Minoxidil on Platelet Function and the Synthesis of Prostaglandins in Platelets. J Lab Clin Med, 114:575-578, 1989. (C)

Sherman KA, Freeman S, Harrison S, Andron L: Prevalence of Antibody to Hepatitis C Virus in Patients Infected with the Human Immunodeficiency Virus (submitted to Ann Int Med) 1990. (C)

Sherman R, Ginther J, Arena J, Searle J: Development of an Ambulatory Recorder for Evaluation of Muscle Tension Related Low Back Pain and Fatigue in Soldiers' Normal Environments. Military Medicine, 1990. (C)

#### DEPARTMENT OF PEDIATRICS

## Adolescent Medicine Service

Griffith JR: Virginal Breast Hypertrophy: A Literature Review. J Adol Health Care, September 1989.

Portman RJ, Lugo-Miro V, Ilke D, Sanders JM Jr: Diagnosis of Adolescent Hypertension on Initial Screening by the Use of Height Age. J Adol Health Care, 11:215-222, 1990.

#### <u>Neonatology</u> Service

Clark RH, Kinsella JP, McCurnin DC, Null DM, deLemos RA: The Extracorporeal Membrane Oxygenation Debate. Pediatrics, 382-383, 1990.

Gerstmann DR, Waffarn F, Kinsella JP: Effect of Bowel Mechanics on the Indirect Measurement of Colon Blood Flow. Clin Res, 38:175A, 1990. (C)

Gerstmann D, Waffarn F, Kinsella JP: Effect of Intraluminal Volume-pressure Relationships on the Helium Clearance of Colon Blood Flow. Ped Res, 27:1215A, 1990. (C)

Gerstmann D, Waffarn F, Kinsella JP: Correlation of Helium Cleararance to Intramural Colon Blood Flow. Ped Res, 27:1216, 1990. (C)

Kinsella JP, Morrow WR, Gerstmann DR, deLemos RA: Cardiac Output by Doppler Echocardiography in the Premature Baboon: Comparison with Radiolabeled Microspheres. In press Pediatr Cardiol, 1990. (C) Kinsella JP, Gerstmann DR, Clark RH, Null DM, Morrow WR, Taylor AF, deLemos RA: HFOV versus IMV: Early Hemodynamic Effects in the Premature Baboon with Hyaline Membrane Disease. In press Pediatr Res, 1990. (C)

Morrow WR, Taylor AF, Kinsella JP., et al: Effect of Ductal Patency on Cardiopulmonary Adaptation in Preterm Baboons with HMD. Ped Res, 27:1401A, 1990. (C)

Rotbart HA, Kinsella JP, Wasserman RL: Persistent Enterovirus Infection in Culture-negative Meningoencephalitis: Demonstration by Enzymatic RNA Amplification. J Inf Dis, 161:787-791, 1990.(C)

Taylor AF, Morrow WR, Lally KP, Kinsella JP, Gerstman DR, deLemos RA: Left Ventricular Dysfunction Following Ligation of the Ductus Arteriosus in the Preterm Baboon. J Surg Res, 48:590-596, 1990. (C)

General Pediatric Service - Negative Report

DEPARTMENT OF PATHOLOGY AND ALS

No Report

## PHYSICAL MEDICINE SERVICE

Barvaro S: Occupational Therapy and Obsessive-Compulsive Disorder - A Case Study. Am J Occupational Therapy (in press) 1990.

Hemler E, Ward W, Karstetter K: Saphenous Nerve Entrapment Caused by Pes Anserine Bursitis Mimicking Stress Fracture of the Tibia. Accepted for publication Phys Med & Rehab, 1990.

Ozer MN, Shannon SR: The "Annual checkup" in Persons with Spinal Cord Injury: The Value of Sonography. Accepted for publication Arch Phy Med & Rehab, 1990.

Young A, Redmond D, Hemler D, Belandres PV: Recording Technique from the Extensor Digitorum Communis. Arch Phy Med & Rehab, 71:399-402, 1990.

### DEPARTMENT OF NURSING

Paige PL: Noninvasive Monitoring of the Neonatal Respiratory System: AACN's Clinical Issues by J.B. Lippincott Company, 1990.

#### DEPARTMENT OF PRIMARY CARE AND COMMUNITY MEDICINE

Bethlenfalvay NC, White JC, Chadwick E, Lima JE: Studies on the Energy Metabolism of Opossum (Didelphis Virginia) Erythrocytes: V. Utilization of Hypoxanthine for the Synthesis of Adenine and Guanine Nucleotides in Vitro. J Cell Physiol, 143:563-468, 1990.(C) Bethlenfalvay NC, White JC, Chadwick E, Lima JE: Studies on the Energy Metabolism of Opossum (Didelphis virginiana) Erythrocytes: VI. De-Novo Purine Nucleotide Biosynthesis is Limited to the Final Steps of the Pathway in-Vitro. Comp Biochem Physiol, 97:193-196, 1990. (C)

Wilkie AO, Buckle VJ, Harris PC, Lamb J, Barton NJ, Reeders ST, Lindenbaum RH, Nicholls RD, Barrow M, Bethlenfalvay NC, Hutz MH, Tolmie JL, Weatherall DJ, Higgs DR: Clinical Features and Molecular Analysis of the alpha Thalassemia/Mental Retardation Syndromes. I. Cases Due to Deletions Involving Chromosome Band n16p13.3. Am J Hum Genet, 46:1112-1126, 1990.

#### DEPARTMENT OF RADIOLOGY

Blue PW, Burke BJ: Dose Infiltration Simulating Prolonged Parenchymal Retention of Radiotracer: A Technique Artifact. J Nucl Med Tech, 18:96-97, 1990.

Blue PW, Fortenbery EJ: Technetium-99m DTPA Renal Imaging in the Diagnosis of Urinoma (Letter). Clin Nucl Med, 15:525-526, 1990.

Blue PW, Fortenbery EJ: The Need for Oblique or Lateral Ventilation Images in the Diagnosis of Pulmonary Embolism. Clin Nucl Med., 1990.

Burke BJ, Parker SH, Hopped KD, Pienkos EJ: The Ultrasonographic Appearance of Coexistent Epididymal and Testicular Sarcoidosis. J Clin Ultrasound, 18(6):522-526, 1990.

Fortenbery EJ, Blue PW, Van Nostrand D, Anderson JH: The Spectrum of Scintigraphic Findings in Lymphoceles Associated with Renal Transplantation. J Nucl Med, 1990.

Fortenbery EJ, McDermott MT, Duncan WE: The Effect of Theophylline on Calcium Metabolism and Circulating Vitamin D. Metabolites. J Bone & Mineral Resh, 5(4):321-324, 1990. (C)

Fortenbery EJ, VanNostrand D, Blue PW, Anderson JH: The Spectrum of Scintigraphic Findings (Technetium 99m Diethylenetriamine Pentacetic Acid and I-131 Ortho Iodo Hippurate) in Lymphoceles Associated with Renal Transplantation. JNM 31:940, 1990.

Hopper KD, Wayne WF: The Posterior Intercostal Approach for Percutaneous Renal Procedures: Risk of Puncturing the Lung, Spleen and Liver as Determined by CT. AJR, 154:115-117, 1990.

Hopper KD, Baird DE, Reddy VV, Landis JR, Parker SH, Tyler HN, Owenby JL, McCauslin MA, Yakes WF, Sabatelli FW, Mott PL: Efficacy of Automated Biopsy Guns Versus Conventional Biopsy Needles in the Pygmy Pig. Radiology, 176:671-676, 1990. (C) Mulligan JS, Blue PW, Hasbargen JA: Methods for Measuring GFR with 99mTc-DTPA: An Analysis of Several Common Methods. J Nucl Med, 31:1211-1219, 1990.

Parker SH, Hopper KD, Yakes WF, Gibson MD, Owenby JL: Image Directed Percutaneous Biopsies with a Biopsy Gun. Key Interventional Radiology, Chicago: Year Book Medical Publisher, in press, 1990. (C)

Parker SH, Jobe WE, Lovin JD, Luethke JM, Stavros AT, Yakes WF: Percutaneous Breast Biopsies by Means of a Biopsy Gun in Conjunction with Stereotactic Mammography and Ultrasound. Radiology-SCVIR Special Series, 174:1074, 1990. (C)

Parker SH, Hopper KD, Yakes WF, Gibson MD, Owenby JL: Image Directed Percutaneous Biopsies with a Biopsy Gun. Key Interventional Radiology, Chicago: Year Book Medical Publisher, 1990 (in press). (C)

Parker WH, Yakes WF: Breast Localization and Percutaneous Bicpsy. Interventional Radiology, 2nd Ed, Castaneda-Zuniga WR and Tadavarthy SM, editors, Williams and Wilkens Publishers, 1991, in press. (C)

Parker SH, Hopper KD, Yakes WF, Gibson MD, Owenby JL: Image Directed Percutaneous Biopsies with a Biopsy Gun. Radiology, 171:663-669, 1989. (C)

Parker SH, Yakes WF, Hopper KD, Gibson: Adaptation of the Bard Prostate Biopsy Gun or CT Guided Abdominal Biopsies. Cardiovasc Intervent Rad, 12:50-52, 1989. (C)

Parker SH, Lovin JD, Jobe WE, Luethke JM, Hopper KD, Yakes WF, Burke BJ: Stereotactic Breast Biopsy with a Biopsy Gun. Radiology, 176:741-747, 1990. (C)

Rak KM, Newell JD, Yakes WF, Damiano MA: Clinical Significance of Paranasal Sinus Disease Detected by MR. AJNR, in press, 1990.

Yakes WF, Haas DK, Parker SH, Gibson MD, Hopper KD, Mulligan JS, Pevsner PH, Johns JC Jr., Carter TE: Symptomatic Vascular Malformations: Ethanol Embolotherapy. (RSNA - SCVIR Special Series I), Radiology, 170:1059-1066, 1989.

Yakes WF, Kumpe DA, Brown SB, Parker SH, Lattes RB, Cook PS, Haas DK, Gibson MD, Hopper KD, Reed MD, Cos HE, Bourne EE, Griffin DJ: Percutaneous Transluminal Aortic Angioplasty: Techniques and Results. (Radiology - SCVIR Special Series II), Radiology, 172:965-970, 1989.

Yakes WF, Kumpe DA, Parker SH, Haas DK, Gibson MD, Bourne EE, Reed MD, Cos HE: Angioplasty of the Infrarenal Abdominal Aorta. Semin Intervent Radiol, 6(3):129-137, 1989.

Yakes WF, Gibson MD, Parker SH, Haas DK, Pevsner PH: Alcohol Embolotherapy of Vascular Malformations: Semin Intervent Radiol 6(3):146-161, 1989.

Yakes WF, Luethke JM, Parker SH, Stavros AT, Dreisbach JN, Seibert CE, Griffin DJ: Alcohol Embolotherapy of Vascular Malformations. RadioGraphics, in press, 1990.

Yakes WF, Luethke JM, Merland JJ, Rak KM, Slater DD, Hollis HW, Parker SH, Hodes JE, Casasco A, Hopper KD, Stavros AT, Carter TE: Ethanol Ablation of Arterio-Venous Fistulae: A Primary Mode of Therapy. JVIR, in press, 1990.

Yakes WF, Carrasco CH, Luethke JM: Embolization of Lumbosacral Lesions. In press in Surgical Disorders of the Sacrum, Doty JR and Rengachary SS, editors; Thieme Medical Publishers, New York, NY 1991.

Yakes WF, Parker SH: Embolotherapy of Vascular Malformations. In press in "Interventional Radiology", second edition, Castaneda-Zuniga WF and Tadavarthy SM, editors; Williams and Wilkins Publishers, 1991.

Yakes WF, Kumpe DA, Parker SH, Haas DK, Bourne EE, Reed MD, Cox HE: Percutaneous Transluminal Aortic Angioplasty. Radiology 173(P):475, 1989.

Yakes FW, Gibson MD, Parker SH, Haas DK, Pevsner PH, Seibert CE, Latchaw RE, Griffin DJ: Ethanol Embolotherapy of Vascular Malformations. Radiology, 173(P):475, 1989.

Yakes WF, Haas DK, Parker SH, Gibson MD, Hopper KD, Mulligan JS, Pevsner PH, Johns JC Jr, Carter TE: Symptomatic Vascular Malformations: Ethanol Embolotherapy. Key Interventional Radiology, 1:47-49, 1989.

Yavorski RT, Hallgren SE, Blue PW: The Effects of Verapamil and Diltiazem on Gastric Emptying in Normal Subjects. Dig Dis Sci, 1990. (C)

## Radiation Therapy Service

1

Petersen JP, Schellhammer PF, El-Mandi AM: Disease-Related Effects of Perioperative Blood Transfusions Associated with I-125 Seed Implantation for Prostate Carcinoma. Urology, 36:103-6, 1990.

# PRESENTATIONS

(C) = Protocol Related





### Allergy Service

Brown JS, Green EW: Evaluation of The mography in Delineation of Late Phase Skin Tests: Presented: Harold S. Nelson Allergy Symposium, FAMC, February 1990 and the American Academy of Allergy and Immunology, Baltimore, MD, March 1990. (C)

Crosby BL, Ledoux RA, Vaughan TR, Weber RW, Goodman DL: Chenopodamaranth Cross-reactivity: Evaluation of Cross-reactivity Between Redroot Pigweed, Russian Thistle, Palmers Amaranth, and Lenscale by ELISA Inhibition and Enzyme-linked Immunoblots: Presented: Harold S. Nelson Allergy Symposium, FAMC, February 1990 and American Academy of Allergy and Immunology, Baltimore, MD, March 1990. (C)

Dyer PD, Vaughan TR, Weber RW: Methotrexate in the Treatment of Steroid-dependent Asthma: Presented: American Academy of Allergy, Orlando, FL, November 1989. (C)

Goodman DL, Crosby BL, Weber RW, Vaughan RT: Chenopodamaranth Cross-reactivity: Comparison of four Adjuvant Systems in the Production of Rabbit Anti-Russian Thistle IgG: Presented: Harold S. Nelson Allergy Symposium, FAMC, February 1990. (C)

Goodman DL: Pediatric Food Allergy: Presented: XVIth Scientific Assembly of the Uniformed Services Academy of Family Practice, Richmond VA, March 1990. (C)

Goodman DL: Pediatric Allergy: Treat or Refer: Presented: XVIth Scientific Assembly of the Uniformed Services Academy of Family Practice, Richmond VA, March 1990. (C)

Goodman DL: Evaluation and Management of the Allergy and Asthma During Pregnancy: Presented: XVIth Scientific Assembly of the Uniformed Services Academy of Family Practice, Richmond VA, March 1990.

Goodman DF: Beta-blocker Agents and Anaphylaxis: Presented: Medicine Grand Rounds, National Naval Medical Center Bethesda, MD, March 1990.

Green EW, Sklarew PR, Vaughan TR: Clinical Efficacy of Phenindamine as Determined by Skin Test Suppression: Presented: Harold S. Nelson Allergy Symposium, FAMC, Aurora, CO, February 1990.

Henry AR, Vaughan TR, Ledoux RA, Weber RW: An In-vitro Model for Beta-blocker Induced Bronchoconstriction: Presented: American Academy of Allergy, Orlando, FL, November 1989. (C) Henry AR, Vaughan TR: Incidental Finding of an Asymptomatic Nasopharyngeal Mass During and Evaluation for Seasonal Allergic Rhinoconjunctivitis: Presented: Harold S. Nelson Allergy Symposium, FAMC, Aurora, CO, February 1990.

Henry AR, Ledoux RA, Weber RW, Vaughan TR: The Effect of Physiologic Propranolol Concentrations on Isolated Guinea Pig Tracheal Ring Sections: Studies with Histamine, Albuterol, and Atropine Sulfate: Presented: Harold S. Nelson Allergy Symposium, FAMC, February 1990, and American Academy of Allergy and Immunology, Baltimore, MD, March 1990. (C)

Larsen LV, Copeland TA, Vaughan TR: Allergen Extraction Methods: Effect of Temperature and Extraction Time: Presented: Harold S. Nelson Allergy Symposium, FAMC, Aurora, CO, February 1990.

Larsen LV, Copeland TA, Vaughan TR: Characteristics of Cehnopodamaranth Extract Enzyme Activity: Presented: Harold S. Nelson Allergy Symposium, FAMC, Aurora, CO, February 1990.

Larsen LV, Weber RW, Ledoux RA: A New Monoclonal Antibody to an Allergenic Determinant of Salsola Kali (SK): Presented: American Academy of Allergy and Immunology, Baltimore, MD, March 1990.

O'Connell, MA: Comparison of Beta-adrenergic Antagonists on Guinea Pig Tracheal Smooth Muscle: effects of Beta Selectivity, Alphaadrenergic Antagonism, and Intrinsic Sympathomimetic Activity: Presented: Harold S. Nelson Allergy Symposium, FAMC, February 1990. (C)

O'Connell MA, Henry AR, Vaughan TR: Comparison of Beta-adrenergic Antagonists on Guinea PIg Tracheal Smooth Muscle: Effects of Beta Selectivity, Alpha-adrenergic Antagonism, and Intrinsic Sympathomimetic Activity: Presented: 8th Annual Aspen Allergy Conference, Aspen, CO, July 1990. (C)

Spaulding HS: L-tryptophan Containing Products: An Epidemiological Study in Relationship to Eosinophilia-myalgia: Presented: 8th Annual Aspen Allergy Conference, Aspen, CO, July 1990.

Cardiology Service - No Report

### Endocrinology Service

Abrams L, Georgitis W, Dolbow A, Bunker D, Kidd G: Is Anyone Taking Thyroid Extract Consistently Euthyroid? Presented: Endocrine Society, Atlanta, GA, June 1990.

Abrams L, Georgitis W, Dolbow A, Bunker D, Kidd G: Is Anyone Taking Thyroid Extract Consistently Euthyroid? Accepted for presentation 6th Annual Army Regional ACP Meeting, October 1989, San Francisco, Ca. Georgitis WJ, Abrams LF, Dolbow A, Bunker DM: Bone Densitometry in Patient Taking Thyroid Extract: Accepted for presentation 6th Annual Army Regional ACP Meeting, October 1989, San Francisco, Ca. (C)

Georgitis WJ, McDermott MT: Iodine Water Purification Tablets Alter Thyroid Function in Man: Accepted for presentation 6th Annual Army Regional ACP Meeting, October 1989, San Francisco, Ca. (C)

Lemar HJ Jr., West S, Garrett CR, Hofeldt FK: Covert Hypothyroidism Presenting as a Cardiovascular Event: Accepted for presentation 6th Annual Army Regional ACP Meeting, October 1989, San Francisco, Ca.

McDermott MT, West SG, Emlen JW, Kidd GS: Anti-DNA Antibodies in Graves' Disease: Accepted for presentation 6th Annual Army Regional ACP Meeting, October 1989, San Francisco, Ca.

Merenich JA, Clark JR, Georgitis WJ: Preoperative Cimetidine Administration in Patients with Primary Hyperparathyroidism: Presented: 1990 Endocrine Society Meeting, Atlanta, GA, 1990.(C)

Simcic KJ, McDermott MT, White JC, Kidd GS: Crossover Comparison of Maximum Dose Glyburide and Glipizide: Accepted for presentation 6th Annual Army Regional ACP Meeting, October 1989, San Francisco, Ca. (C)

Simcic KJ, McDermott MT, Kidd GS: Massive Extracapsular Hemorrhage from a Functioning Parathyroid Cyst: Accepted for presentation 6th Annual Army Regional ACP Meeting, October 1989, San Francisco, Ca.

### <u>Gastroenterology</u> Service

McNally PR, Peggins JO, Brewer TG, Schuster BF, Tehoharides AD: Pharmacokinetics and Metabolism of Arteether in the Isolated Perfused Rat Liver Model: Presented: American College of Physicians Present Concepts in Internal Medicine, San Francisco, CA, October 1990. (C)

McNally PR, Peggins JO, Brewer TG, Schuster BG, Theoharides AD: Pharmacokinetics and Metabolism of Arteether in the Isolated Perfused Rat Liver Model: Presented: American Society of Tropical Medicine and Hygiene, Honolulu, HI, December 1989. (C)

## General Medicine Service

Ow CL, Weaver MJ, Walker DJ, Degenhardt EF: Patient Evaluations of Physicians Humanistic Qualities: Presented: Selected for Army Regional ACP Meeting, San Francisco, CA Oct 1989 (meeting and presentation cancelled due to earthquake). (C) Weaver MJ, Ow CL, Walker DJ, Degenhardt EF: Evaluation of Residents Humanistic Qualities by Patients and Attending Physicians: Presented: 5th Biannual Symposium for Teaching Internal Medicine, Boston, MA, Nov 1989. (C)

Hematology/Oncology Service - No Report

Internal Medicine Service - No Report

Pulmonary Disease Service

Johnson RC, Perry ME: cyclic Oxygen Therapy at Rest: Presented: American College of Physicians, San Francisco, Ca, October 1989 (cancelled-earthquake).

Kollef MH: Transtracheal Oxygen and the Perception of Dyspnea: Presented: American College of Physicians, San Francisco, CA, October 1989 (cancelled-earthquake).

Kollef MH: Intralipid Induced Pulmonary Toxicity: Reversal with Plasma Exchange: Presented: XVI World Congress on Diseases of the Chest and the 55th Annual Scientific Assembly, Boston, MA, October 1989.

Kollef MH: Effect on Pneumothorax Management by a Full-time Pulmonary/critical Care Specialist (PCCS): Presented: Annual meeting of the American Thoracic Society, Boston, MA, May 1990.

Kollef MH: Risk Factors for the Misdiagnosis of Pneumothorax in the Intensive Care Unit: Presented: Annual Meeting of the American Thoracic Society, Boston, MA, May 1990.

Meyer JI: Transtracheal Oxygen (TTO) and Weight Gain in Chronic Obstructive Pulmonary Disease (COPD) Patients: Presented: Annual Meeting of the American Thoracic Society, Boston, MA, May 1990. (C)

Perry ME, Browning RJ, Brunson R, Hardin CH, Ferrer-Vincent IJ, Everett DW, Marino RJ, Smith W: Effect of Intermediate Altitude on Physical Performance in Acclimatized Fit Troops: Presented: Annual Meeting of the American Thoracic Society, Boston, MA, May 1990. (C)

Pluss JL: Pulmonary Rehabilitation in the Military Setting: Presented: American College of Physicians, San Francisco, CA, October 1989 (cancelled-earthquake).

Winn RE, White ND, Perry ME, Gantz MA: Analysis of Coloniization/infection of Transtracheal Oxygen Catheters Using Semiquantitative Cultures: Presented: American College of Physicians, San Francisco, CA, October 1989 (cancelled-earthquake). (C)

<u>Nephrology Service</u> - No Report

Neurology Service - No Report

Rheumatology Service - No Report

### DEPARTMENT OF SURGERY

## General Surgery Service

Culbertson GR, Clark JR: The Evaluation and Management of the Adrenal Gland Mass: Presented: Gary P. Wratten Surgical Symposium, Washington, DC, April 1990. Presented: Colorado Chapter, American College of Surgeons, Colorado Springs, CO, May 1990.

Freeman IHG, Clark JR: The Fitzsimons Experience with Thyroid Cancer: A Twenty Year Review: Presented: Gary P. Wratten Surgical Symposium, Washington, DC, April 1990. (C)

Goff JM Jr, Hollis HW Jr: Acquired Factor V Inhibitors in Aortic Surgery: Presented: Colorado Chapter, american College of Surgeons, Colorado Springs, CO, May 1990.

Goff JM Jr, Mallory PL II, Clark JR: Oxygen Delivery Problems in SICU Patients: Presented: Gary P. Wratten Surgical Symposium, Washington, DC, April 1990.

Mallory PL II: Management of Candida Infection in the Surgical Intensive Care Unit: Presented: Colorado Chapter, American College of Surgeons, Colorado Springs, CO, May 1990.

Schoelkopf L, Beckwith JB, Clark JR: Extrarenal Wilms' Tumor: Presented: Gary P. Wratten Surgical Symposium, Washington, DC, April 1990.

## Ophthalmology Service

Buys YM, Buncic JR, Enzenauer RW, Mednick E: Congenital Aplasia of the Iris Sphincter and Dilator Muscles - A Case Report and Review of the Literature: Presented: Poster at the 16th Annual Meeting of the American Association for Pediatric Ophthalmology and Strabismus, Lake George, Bolton Landing, New York, July 1990.

Enzenauer RW, Calderwood S, Levin AV, Elder JE, Morin JD: Screening for Fungal Endophthalmitis in Febrile Children: Presented: 32nd Annual Departmental Research Day, Department of Ophthalmology, U of Toronto, Toronto, Ontario, CANADA, April 1990.

Enzenauer RW, Calderwood S, Levin AV, Elder JE, Morin JD: Screening for fungal Endophthalmitis in Febrile Children: Presented: 16th Annual Meeting of the American Association for Pediatric Ophthalmology and Strabismus, Lake George, Bolton Landing, New York, July 1990.

Menezes A, Enzenauer R, Buncic R: Aicardi Syndrome - The Elusive Mild Case: Presented: Poster at the 16th Annual Meeting of the American Association for Pediatric Ophthalmology and Strabismus, Lake George, Bolton Landing, New York, July 1990.

Walton WT: RPE Tear Associated with Subretinal Hemorrhage: A Case Report: Presented: Colorado Ophthalmological Society Annual Resident's Conference, May 1990.

Weston BC, Enzenauer Rw, Kraft SP: Stability of Post-Operative Alignment in Adjustable Suture Strabismus Surgery: Presented: Poster at the 16th Annual Meeting of the American Association fo Pediatric Ophthalmology and Strabismus, Lake George, Bolton Landing, New York, July 1990.

#### Orthopedic Service

**Bizousky DA: Medial Epicondylectomy for Ulnar Compression** Neuropathy at the Elbow: Presented: Barnard, 1990.

Coe R: Limb-sparing Surgery for Distal Lower Extremity Soft Tissue Sarcomas: Presented: Barnard, 1990.

Coe RA: Palmoris Longus Tendon Transfer for Distal Radioulnar Joint Instability: Presented: SOMOS, San Antonio, TX, December 1989.

Cope EE: Thermography and Carpal Tunnel Syndrome: Presented: Barnard, 1990.

Deffer PA: MRI of the Ankle with Arthroscopic Correlation: Presented: Barnard, 1990.

Getter MD: Management of Resistant Talipes Equino Varus Deformities in Mylomenifocele Patients Using Astralagectomy: Presented: Barnard, 1990.

Gillogly SD: Orthopaedic Surgery in an Underdeveloped Country: The Honduras Experience: Presented: SOMOS, San Antonio, TX, December 1989.

Gillogly SD: Acute Shoulder Trauma: Presented: 16th Annual Primary Care Orthopedic Course, Keystone, CO, August 1990.

Gillogly SD: Management of Forearm Fractures: Presented: 16th Annual Primary Care Orthopedic Course, Keystone, CO, August 1990.

Gillogly SD: Acute Knee Trauma: Presented: 16th Annual Primary Care Orthopedic Course, Keystone, CO, August 1990.

Hockenbury RT: A Comparison of Patellar Tendon Graft Fixation Techniques in ACL Reconstruction Using a Goat Model: Presented: Barnard, 1990. (C)

Hrutkay JM: Treatment of Pelvic Fractures at a Community Based Trauma Hospital: Presented: Barnard, 1990.

Karstetter K, Sherman R: Relationships Between RSD Related Pain and Patterns of Near Surface Blood Flow: Stability of (1) Concurrent Changes Due to Treatment and Over Time and (2) Relative Locations of Pain and of Blood Flow Asymmetries: Presented: Annual Meeting American Pain Society, 1990. (C)

Karstetter K: Regional Anesthesia of the Foot: Presented: Colorado Certified Registered Nurse Anesthetist Association Annual Meeting, Denver, CO 1990.

Peters JD: Zielke Instrumentation for Idiopathic Scoliosis: The Fate of the Coronal and Sagittal Curves: Presented: SOMOS, San Antonio, December 1989.

Schaefer RA: Evaluation of Anterior Cruciate Ligament Reconstruction Using Galolinium-DPTA Enhanced MRI: Presented: Barnard, 1990.

Schaefer RA, Gillogly SD, Rak KM, Getter MD: Assessment of Revascularization of Free Patellar Tendon Graft after ACL Reconstruction Using Gadolinium-DPTA Enhanced MRI: Presented: American Orthopaedic Assoc. Newport Beach, Ca, 1990; SOMOS, San Antonio, TX, December 1989.

Searle J, Arena J, Sherman R: A Portable Activity Monitor for Musculoskeletal Pain Disorders: Presented: Proceedings of the IEEE Engineering in Medicine Society's 11th Annual International Conference, 1989. C)

Sherman R, Arena J, Bruno G, Young T: A Comparison of Surface EMG and Thermographic Evaluations of Five Diagnostic Categories of Low Back Pain Subjects: Presented: Proceedings of the American Pain Society's 1989 Annual Meeting, Phoenix, AZ, October 1989. (C)

Sherman R: Mechanisms of Phantom Pain: New Findings: Presented: Proceedings of the 21st Annual Meeting of the Association for Applied Psychophysiology, Washington, DC 1990. (C)

Sherman R: Ambulatory Recording Methodology: Presented: Proceedings of the 21st Annual Meeting of the Association for Applied Psychophysiology, Washington, DC 1990. (C)

Speza PM: Morton's Neuroma: Non-surgical Treatment with Local Injection of B-12/Solumedrol/Lidocaine Combination: Presented: Barnard, 1990.

## Otolaryngology Service - Speech Language Rehabilitation Section

Beck WB: Peak Clipping or Amplitude Compression? Limiting the Out Put of Hearing Aids: Presented: 1990 Military Audiology Short Course, Virginia Beach, VA, 27-29 March 1990.

Ferrer-Vincent ST: Audiology/Audiologist in the Care of Children with Otitis Media, Part of a University of Northern Colorado, Greeley, CO continuing education course, October 1989.

Hasbrouck JM, Randall B: An Intensive Treatment of Stuttering in a Public School Setting: Presented: 4th Annual Metro Speech/Language Symposium, Denver, CO March 1990.

Lowry MF: Post Operative Issues for the Laryngectomee - How to Prevent Them: Presented: American Cancer Society Midwinter Cancer Seminar: Tobacco Related Malignancies and Preventable Diseases, Vail, CO, January 1990.

Lowry MF: Laryngectomies Can Swim: Presented: Lost Chord Club of Colorado Springs, CO, March 1990.

Lowry MF: Sertoma Long-Range Plans: Presented: SERTOMA Regional Convention, Roswell, NM, May 1990.

Lowry MF: The Colorado Speech-Language-Hearing Association Perspective on Licensure: Presented: 7th Annual CSHA Conference on Professional Issues, Denver, CO, September 1990.

Lowry MF: Care and Treatment of the Performing Voice: Presented: Departments of Music and Communication Disorders, Colorado state University, Ft. Collins, CO, September 1990.

Snelling TM: The Missing Step in Language Stimulation: Presented: Weld County BOCES, LaSalle, CO, October 1989.

Snelling TM: Otitis Media and Language/Learning Disabilities: Presented: Department of Continuing Education, University of Northern Colorado, Greeley, CO, October 1989.

Snelling TM, Silveira B: Speech-Language Development and Disorders: Presented: Pediatric Conference, Humana/Aurora Hospital, Aurora, CO, February 1990.

# Otolaryngology Head and Neck Surgery Service

Carnel Sb, Lepore ML, Moul MJ, Chandlger DW: Reconstruction of the Ossicular Chain Following Impulsive Acoustic Trauma: Presented: American Academy of Otolaryngology-Head and Neck Surgery Foundation, Inc., Annual Meeting, San Diego, CA, September 1990. Eusterman VD, Fitzpatrick JE, Blakeslee DB, Woods TR: Metastatic Basal Cell Carcinoma: Presented: American Academy of Otolaryngology-Head and Neck Surgery Foundation, Inc., Annual Meeting, San Diego, CA, September 1990. (C)

Lepore ML, Carnel SB: Total Septal Transposition for Reconstruction of Severe Nasal Deformities: Presented: American Academy of Otolaryngology-Head and Neck Surgery Foundation, Inc., Annual Meeting, San Diego, CA, September 1990.

Lepore ML, Goldstein JL: Rehabilitative Aspects of the Haring Impaired Geriatric Patient: Presented: American Academy of Otolaryngology-Head and Neck Surgery Foundation, Inc., Annual Meeting, San Diego, CA, September 1990.

Yakes WF, Sargent DW, Lepore ML, Luethke J, Lanier DM, Eusterman VD: Embolizatin of Delayed Surgery of Head and Neck Tumors (Neuroradiology Exhibit): Presented: Radiological Society of North American, Chicago, IL, November/December 1989.

Yoshida GY: Anemone Tumor of the Head and Neck: Case Report and Literature Review: Presented: Pacific Coast Oto-Ophthalmological Society 74th Annual Meeting, Vancouver, British Columbia, June 1990.

Yoshida GY, Woods TR, Barrs DM: Mastoid Pneumatocele: Unusual Complication after Transmastoid Translabyrinthine Labyrinthectomy: Presented: American Academy of Otolaryngology-Head and Neck Surgery Foundation, Inc., Annual Meeting, San Diego, CA, September 1990.

Plastic Surgery Service - No Report

Thoracic Surgery - No Report

Urology Service - No Report

#### DEPARTMENT OF CLINICAL INVESTIGATION

Andron LA, Andrews J, et al: Zidovudine Treatment in Early HIV Infection: Laboratory Studies: Presented: 6th International Conference on AIDS, San Francisco, CA, June 1990. (C)

Banks RE: The Veterinarian and the IACUC: Presented: 1990 CDI Meeting, San Antonio, TX May 1990.

Banks RE: Biosafety Equipment and Research Equipment: Presented: Uniform Services University, Army Lab Animal Medicine Residency Program, February 1990. Banks RE: Biology, Husbandry, Management, and Diseases of the Guinea Pig: Presented: Uniform Services University, Army Lab Animal Medicine Residency Program, April 1990.

Banks RE: Care and Management of Laboratory Animals: Presented: Walter Reed Army Institute of Research Military Medical Research Fellowship, July 1990.

Banks RE: Facility Design and Management: Presented: Walter Reed Army Institute of Research Military Medical Research Fellowship, July 1990.

Banks RE, Davis JA: Modification of the RITARD Procedure in the Rabbit: Presented: 1990 American Veterinary Medical Association, July 1990.

Bennion SD: The Expression of ICAM-1 in Inflammatory Skin Diseases: Presented: Western Regional Meeting SIC, Carmel, CA, May 1990.

Bennion SD: What's New in Immunodermatology: Presented: 15th Annual Uniformed Services Dermatology Seminar, Keystone, CO, May 1990.

Harrison SM, et al: Ability to Distinguish Between 800mg ZDV/Day and Placebo by Walter Reed/DOD Classification Scheme of Progression in a Double Fird Study of DoD 2-5 with <500 CD4/mcL: Presented: 5th International HIV Conference, San Francisco, Ca., 1990. (C)

Searle J, Arena J, Sherman R: A Portable Activity Monitor for Musculoskeletal Pain Disorders: Presented: Proceedings of the IEEE Engineering in Medicine Society's 11th Annual International Conference, 1989. (C)

Sherman R, Arena J, Bruno G, Young T: A Comparison of Surface EMG and Thermographic Evaluations of Five Diagnostic Categories of Low Back Pain Subjects: Presented: Proceedings of the American Pain Society's 1989 Annual Meeting, Phoenix, Arizona, October 1989. (C)

Sherman R: Mechanisms of Phantom Pain: New Findings: Presented: Proceedings of the 21st Annual Meeting of the Association for Applied Psychophysiology. Washington, DC, 1990. (C)

Sherman R: Ambulatory Recording Methodology: Presented: Proceedings of the 21st Annual Meeting of the Association for Applied Psychophysiology, Washington, DC, 1990. (C)

Sherman R, Karstetter K: Relationships Between RSD Related Pain and Patterns of Near Surface Blood Flow: Stability of (1) Concurrent Changes Due to Treatment and Over Time and (2) Relative Locations of Pain and of Blood Flow Asymmetries: Presented: Annual Meeting of the American Pain Society, 1990. (C)

### DEPARTMENT OF OB-GYN

Jones RO: Catastrophic Uterine Rupture in Patients Undergoing A Trial of Labor: Presented: OB-GYN Conference, Garmish, Germany, February 1990.

Jones RO: Management of Post Dates: Presented: OB-GYN Conference, Garmish, Germany, February 1990.

Jones RO: Twin Pregnancies Complicated by Death of One Twin: Presented: OB-GYN Conference, Garmish, Germany, February 1990.

Jones RO: Twin Pregnancies Complicated by Death of One Twin: Presented: Denver General Hospital, Denver, CO, May 1990.

Jones RO: Catastrophic Uterine Rupture in Patients Undergoing A Trial of Labor: Presented: Canon City, CO, June 1990.

Jones RO: Post Dates: Presented: Canon City, CO, June 1990.

Lundblad EG: Menopause and ERT: Presented: UCHSC, Denver, CO, May 1990.

Lundblad EG: Approach to the Infertile Couple: Presented: UCHSC, Denver, CO, May 1990.

Lundblad EG: Menopause and ERT: Presented: U.S. Air Force Academy, Colorado Springs, CO, August 1990.

Lundblad EG: Approach to the Infertile Couple: Presented: UCHSC, Denver, CO, August 1990.

#### DEPARTMENT OF PEDIATRICS

General Pediatric Service - Negative Report

Neonatal Service

Kinsella JP, Gerstmann DR, Clark RH et al: Cardiopulmonary Effects of High Frequency Ventilation in the Premature Baboon with Hyaline Membrane Disease: Presented: Uniformed Services Pediatric Seminar, Williamsburg, VA, March 1990.

Kinsella JP, Gerstmann DR, Gong AK, deLemos RA: Hemodynamic Consequences of Surfactant Treatment and Mechanical Ventilation in a Primate Model of Hyaline Membrane Disease: Presented: 7th Conference on High Frequency Ventilation of Infants. Snowbird, UT, April 1990.

Kinsella JP, Gerstmann DR, Gong AK, deLemos RA: Exogenous Surfactant Therapy and Patent Ductus Arteriosus Shunting in the Premature Baboon: Presented: Conference on Military Perinatal Research, Aspen CO, July 1990.

# No Report - - - DEPARTMENT OF PATHOLOGY AND ALS

#### PHYSICAL MEDICINE SERVICE

Bavaro, S: Occupational Therapy Assessment and Treatment of Affective Disorders and Neurotic Disorders: Presented: Colorado State University; Fort Logan, Colorado, May 1990.

## DEPARTMENT OF NURSING

Degenhardt EF: Health Locus of Control and Health Maintaining Activities of the Type II Diabetic: Presented: Army Nurse Research Symposium, Quade Center, Fitzsimons Army Medical Center, March 1990.

Frelin AJ: Role of the clinical Nurse Specialist in the AMEDD: Presented: AMEDD Clinical Nurse Specialist/Nurse Practitioner Conference, Quade Center, FAMC, February 1990.

Frelin AJ: The Matter of Staffing, An Ethical Dilemma. FAMC Ethics and Legal Issue in Nursing: Presented: Quade Center, FAMC, April 1990.

Frelin AJ: The Role of the Clinical Nurse Specialist in the AMEDD: Presented: Phyliss J. Verhonick Research Seminar, Washington, DC, April 1990.

Paige PL: Intraventricular Hemorrhage, Hydrocephalus and Seizures: Presented: Neonatal Nursing Conference, Wilmore Center, Denver, CO, October 1989.

Paige PL: Death and Dying: Presented: FAMC National Group of Chaplains, October 1989.

Paige PL: Transportation and Resuscitation of the High Risk Newborn: Presented: Critical care Course, Denver, CO, January 1990.

Paige PL: Infant Stimulation: Presented: Non-practicing/Parttime Nurses Association, Denver, CO, March 1990.

Paige PL: Hypoglycemia and Hypocalcemia: Presented: Neonatal Nursing Conference, FAMC, April 1990.

Paige PL: Intraventricular Hemorrhage, Hydrocephalus, and Seizures: Presented: Neonatal Nursing Conference, FAMC, May 1990.

Paige PL: Discharge Planning for the Medically Fragile Neonate: Presented: Neonatal Intensive Care Course, Denver, CO, May 1990.

Paige PL: Pediatric Pulmonary Management and Pediatric Congenital Heart Defects: Presented: Critical Care Course, Denver, CO, September 1990.



Paige PL: Psychosocial Needs of Pediatric Patient and Family: Presented: Critical Care Course, Denver, CO, September 1990.

Rupkalvis C: Korean Childbirth Practices: Presented: Sigma Theta Tau, University of Southern Colorado, April 1990.

DEPARTMENT OF PRIMARY CARE AND COMMUNITY MEDICINE

Negative Report

No Report - - - DEPARTMENT OF PSYCHIATRY

#### DEPARTMENT OF RADIOLOGY

Blue PW: The Increasing Clinical Importance of Nuclear Nephrology: Presented: Present Concepts in Diagnostic Radiology #20, Letterman Army Medical Center, San Francisco, CA, May 1990.

Blue PW: Radionuclide Evaluation of Renal Structure and Function: Presented: Nuclear Medicine Review Course, Society of Nuclear Medicine Annual Meeting, Washington, DC, June 1990.

Luethe J, Parker S, Haas D, Carter T: Intraoperative Ultrasound Guided Brain Biopsies Utilizing the Bard Biopsy Gun: Presented: American Roentgen Ray Society, 1989.

Parker SH, Jobe WE, Stavros AT, Slater D, Yakes WF: Ultrasound Guided Breast Biopsies with a Biopsy Gun: Presented: Program 34th Annual Convention of the American Institute of Ultrasound in Medicine, New Orleans, LA, March 1990.

Parker SH, Jobe WE, Lovin JD, Luethke JM, Stavros AT, Yakes WF: Percutaneous Breast Biopsy Using a Biopsy Gun in Conjunction with Stereotactic Mammography and Ultrasound: Presented: Program 15th Meeting Society of Cardiovascular and Interventional Radiology, Miami, FL, March 1990.

Parker SH, Jobe WE, Stavros AT, Slater D, Yakes WF: Ultrasound Guided Breast Biopsies with a Biopsy Gun: Presented: 34th Annual Convention of the American Institute of Ultrasound in Medicine, New Orleans, LA, March 1990.

Yakes WF, Luethke JM, Parker SH, Stavros AT, Dreisbach JM, Seibert Ce, Griffin DJ, Latchaw RE: Ethanol Ablation of Symptomatic Vascular Malformations: Presented: Program for the 15th Annual Meeting of the Society of Cardiovascular and Interventional Radiology, Miami, FL, March 1990.

Yakes WF: Arterial Embolization of Vascular Malformations: Presented: Program for the 2nd Annual Meeting of Recent Advances in Diagnostic Imaging and Percutaneous Surgery. San Antonio, TX, April 1990. Yakes WF: Ethanol Embolo-Ablation of Symptomatic Vascular Malformations: Presented: Program of the 15th Annual Meeting and Post-Graduate Course of the Cardiovascular and Interventional Radiological Society of Europe (CIRSE), Brussels, Belgium, May 1990.

Yakes WF, Kumpe DA, Brown SB, Parker SH, Cook PS, Griffin DF: Percutaneous Transluminal Aortic Angioplasty: Techniques and Results: Presented: Program of the 15th Annual Meeting and Post-Graduate Course of the Cardiovascular and Interventional Radiological Society of Europe (CIRSE), Brussels, Belgium, May 1990.

Yakes WF: Clinical Applications of Interventional Radiology Presented: 57th Annual Postgraduate Assembly of the Omaha Midwest Medical Society Annual Meeting, Omaha, NE, November 1989.

Yakes WF, Luethke JM, Parker SH, Stavros AT, Dreisbach JM, Seibert CE, Griffin DJ, Latchaw RE: Ethanol Embolotherapy of Vascular Malformations: Presented: 15 Annual Meeting of the Society of Cardiovascular and Interventional Radiology, Miami, FL, March 1990.

Yakes WF, Coldwell DM: Embolotherapy: Workshop Session: Presented: 15 Annual Meeting of the Society of Cardiovascular and Interventional Radiology, Miami, FL, March 1990.

Yakes WF: Arterial Embolization of Vascular Malformations: Presented: Recent Advances in Diagnostic Imaging and Percutaneous Surgery, 2nd Annual Meeting, San Antonio, TX, April 1990.

Yakes WF: Ethanol Embolotherapy of Symptomatic Vascular Malformations: Presented: Tidewater Radiological Society and Eastern Virginia Medical School Radiology Residency Program Grand Rounds Meeting, Norfolk, VA, April 1990.

Yakes WF: Percutaneous Transluminal Aortic Angioplasty: Further Experience: Presented: Tidewater Radiological Society and Eastern Virginia Medical School Radiology Residency Program Grand Rounds Meeting, Norfolk, VA, April 1990.

Yakes WF: Ethanol Embolo-Ablation of Symptomatic Vascular Malformations: Presented: Program of the 15th Annual Meeting and Post-Graduate Course of the Cardiovascular and Interventional Radiological Society of Europe (CIRSE), Brussels, Belgium, May 1990.

Yakes WF, Kumpe DA, Brown SG, Parker SH, Cook PS, Griffin DA: Percutaneous Transluminal Aortic Angioplasty: Techniques and Results: Presented: Program of the 15th Annual Meeting and Post-Graduate Course of the Cardiovascular and Interventional Radiological Society of Europe (CIRSE), Brussels, Belgium, May 1990. Yakes WF: Live Case Demonstration and Lecture on Ethanol Embolo-Ablation of Symptomatic Vascular Malformations: Presented: University of Paris VII; Department of Interventional Neuroradiology; Lariboisiere Hospital; Paris, France, May 1990.

Yakes WF: Live Case Demonstration and Lecture on Ethanol Embolo-Ablation of Symptomatic Vascular Malformations: Presented: 8th International Workshop on Vascular Anomalies; Academic Medical Center; Amsterdam, The Netherlands, June 1990.

Yakes WF: Ethanol Endosurgical Ablation of Vascular Malformations Along the Neural Axis: Presented: 3rd Interventional Neuroradiology Morbidity and Mortality Symposium, Keystone, CO, August 1990.

Yakes WF: Ethanol Embolotherapy of Symptomatic Vascular Malformations: Presented: 52nd Midsummer Conference and Annual Meeting of the Rocky Mountain Radiological Society, Breckenridge, CO, August 1990.

## SOCIAL WORK SERVICE

Olsen LG: Writing Effective OER's: Presented: Army Social Work Conference, San Antonio, TX, May 1990.

Pittman JO: Intervention Strategies in a Terrorist/Hostage Incident - A Role for Army Social Work Officers: Presented: Army Social Work Conference, San Antonio, TX, May 1990. DEEVELNE OF WEDICHIE

FAMC A.P.R. (RCS MED 300) Detail Summary Sheet (HSCR 40-23 as amended)

- (1) Date: 30 Sep 90 (2) Protocol #: 80/120 (3) Status: Ongoing
- (4) Title: Evaluation of Carbohydrate Metabolism in Thyrotoxicosis: Investigations into the Frequency, Type and Mechanisms of Carbohydrate Tolerance

(5) Start Date: 1981 (6) Est Compl Date: 1991

(7) Principal Investigator: (8) Facility: FAMC Gerald S. Kidd, COL, MC

(9) Dept/Svc: MED/Endocrinology (10) Associate Investigators:

(11) Key Words: carbohydrate hyperthyroidism Fred D. Hofeldt, COL, (Ret) Robert J. Sjoberg, MAJ, MC

(12) Accumulative MEDCASE:\* (13) Est Accum OMA Cost:\*
 \*Refer to Unit Summary Sheet of this Report.

(14) a. Date, Latest IRC Review: \_\_\_\_\_b. Review Results: \_\_\_\_\_ c. Number of Subjects Enrolled During Reporting Period: \_\_\_\_0\_\_\_ d. Total Number of Subjects Enrolled to Date: \_\_\_\_\_11\_\_\_\_ e. Note any adverse drug reactions reported to the FDA or sponsor for studies conducted under an FDA-awarded IND. May be continued on a separate sheet, and designated as "(14)e".

(15) Study Objective: The first objective of the study is to determine the frequency and reversibility of carbohydrate intolerance in thyrotoxicosis and to determine the importance of gut factors by doing oral and intravenous glucose tolerance test. The second objective is to study the mechanisms of carbohydrate intolerance. This objective will be approached by measuring glucose, insulin, glucagon and free fatty acids, basally and after oral intravenous glucose and by measuring the responses to exogenous insulin.

(16) Technical Approach: Ten non-diabetic patients who are taking no medications, are less than age 45, are less than 120% of ideal body weight, will be studied while thyrotoxic and after recovery. Each

CONTINUATION SHEET, FY 90, ANNUAL PROGRESS REPORT Protocol #: 80/120

patient will have an oral and an intravenous glucose tolerance test. Each patient will have an insulin tolerance test basally and following glucose infusion.

(17) Progress: No patients have been enrolled in this study during the past academic year. The research study is still entirely valid and worthwhile in purpose. The principal investigator has not had adequate time to pursue this project as it is very complex. However, it is still hoped that a new Endocrine Fellow will pick up this project and complete it within the next year to a year and a half. A tremendous amount of effort has already been expended on this study, and it is requested that the protocol be continued in hopes of mobilizing associate investigators to pursue the project.

Publications and Presentations: None

(1) Date: 30 Sep 90 (2) Protoc	<b>ol #: 81/117 (3) Status: Ongoing</b>
(4) Title: The Role of Calcitonin in Osteoporosis	
(5) Start Date: Reactivate 1987	(6) Est Compl Date:
(7) Principal Investigator: Michael T. McDermott, LTC, MC	(8) Facility: FAMC
(9) Dept/Svc: MED/Endocrine	(10) Associate Investigators: Gerald S. Kidd, COL, MC
<pre>(11) Key Words: osteoporosis bone density calcitonin deficiency thyroid hormone</pre>	
(12) Accumulative MEDCASE:* *Refer to Unit Summary Sheet	(13) Est Accum OMA Cost:* of this Report.
<ul> <li>Number of Subjects Enrolled Du</li> <li>Total Number of Subjects Enrol</li> </ul>	led to Date:35 as reported to the FDA or sponsor for awarded IND. May be continued on a
patients who have calcitonin defic thyroid hormone, loose radial bon	he if, longitudinally, thyroid cancer ciency and are on suppressive doses of the more rapidly than goiter patients, ses of thyroid hormone but are not rmal controls. Also to compare these
calcitonin deficient, and than no	bone density of the spine and hip.

CONTINUATION SHEET, FY 90, ANNUAL PROGRESS REPORT Protocol #: 81/117

controls. (SPA) single photon absorptiometry-distal and midradius serially for 5-6 yrs (in progress since 1981) (DPA) dual photon absorptiometry - spinal & hip- cross-sectionally.

(17) Progress: Thyroidectomized patients had lower bone density in the forearm in the first cross-sectional analysis but after 2 years did not lose bone at a greater rate than goiter or control patients. 6-8 year longitudinal data in the forearm and cross-sectional data in the spine and hips have been collected in most patients but the data have not yet been analyzed. (FY 90) Many of the initial subjects have had their followup single photon absorptiometry and their initial dual photon absorptiometry, but not all have been restudied as of yet. Subjects benefit from knowledge of their bone density value but have no other benefit.

Publications:

McDermott MT, Kidd GS, Blue P, Ghaed V, Hofeldt FD: Reduced bone mineral content in totally thyroidectomized patients: Possible effect of calcitonin deficiency. J Clin Endocrinol Metab 56:936-9, 1983.

McDermott MT, Hofeldt F, Kidd GS: Calcitonin deficiency does not affect the rate of radial bone loss. J Bone Min Res (1(suppl. 1):352, 1986 (Abstract).

**Presentations:** 

McDermott MT, Hofeldt FD, Kidd GS: Calcitonin deficiency does not affect the rate of radial bone loss. Presented: 8th Annual Scientific Meeting, American Society for Bone and Mineral Research, Anaheim, CA 1986.



1) Date:	30 Sep 90	(2) Protocol #: 81/118 (3) Status: Ongoing
4) Title:	Hypothalamic P	Pituitary Gonadal Function in Hypothyroidism
5) Start I	Date: 1981	(6) Est Compl Date: Indefinite
	pal Investigato L T. McDermott,	
9) Dept/Sv 11) Key Wo	vc: MED/Endocri	.ne (10) Associate Investigators: Gerald S. Kidd, LTC, MC
gonada	nyroidism al dysgenesis otropins, pitui	tary
		:* (13) Est Accum OMA Cost:* ary Sheet of this Report.
. number (	of Subjects Enr	colled During Reporting Period:
. Total Nu . Note any tudies co eparate sh	umber of Subjec y adverse drug nducted under neet, and desig	ets Enrolled to Date: 1 reactions reported to the FDA or sponsor for an FDA-awarded IND. May be continued on a mated as "(14)e". None
. Total Nu . Note any tudies co eparate sh 15) Study learly t ypothyroid	umber of Subjec y adverse drug nducted under neet, and desig Objective: The he mechanisms	ets Enrolled to Date: 1 reactions reported to the FDA or sponsor for an FDA-awarded IND. May be continued on a gnated as "(14)e". None objectives of this protocol are to define more s of gonadal dysfunction occurring in if these abnormalties resolve after treatment
. Total Nu . Note any tudies con eparate sh 15) Study learly t ypothyroid f the hypo 16) Tech anner res ypothyroid	umber of Subjecty adverse drug nducted under neet, and desig Objective: The the mechanisms dism and to see othyroid state. nical Approach sults of alter dism when evalu	ets Enrolled to Date: 1 reactions reported to the FDA or sponsor for an FDA-awarded IND. May be continued on a gnated as "(14)e". None objectives of this protocol are to define more s of gonadal dysfunction occurring in if these abnormalties resolve after treatment
. Total Nu . Note any tudies con- eparate sh 15) Study learly t ypothyroid f the hypo 16) Tech anner res ypothyroid linical st	umber of Subject y adverse drug nducted under neet, and desig Objective: The the mechanisms dism and to see othyroid state. nical Approach sults of altes dism when evalu timulation and	ets Enrolled to Date: 1 reactions reported to the FDA or sponsor for an FDA-awarded IND. May be continued on a mated as "(14)e". None objectives of this protocol are to define more s of gonadal dysfunction occurring in if these abnormalties resolve after treatment a: A prospective study to assess in a pair rations in HPG axis as a consequence of mated with GnRH infusion and TRH testing,
. Total Nu . Note any tudies comparate should be 15) Study learly t ypothyroid f the hypo 16) Tech anner res ypothyroid linical st 17) Progree	umber of Subject y adverse drug nducted under neet, and desig Objective: The the mechanisms dism and to see othyroid state. nical Approach sults of altes dism when evalu timulation and	<pre>cts Enrolled to Date:</pre>
. Total Nu . Note any tudies com- eparate sh 15) Study learly t ypothyroid f the hypo 16) Tech anner res ypothyroid linical st 17) Progre	umber of Subject y adverse drug nducted under neet, and desig Objective: The the mechanisms dism and to see othyroid state. nical Approach sults of altes dism when evalu timulation and ess: No progre	<pre>cts Enrolled to Date:</pre>
. Total Nu . Note any tudies con- eparate sh 15) Study learly t ypothyroid f the hypo 16) Tech anner res ypothyroid linical st 17) Progre	umber of Subject y adverse drug nducted under neet, and desig Objective: The the mechanisms dism and to see othyroid state. nical Approach sults of altes dism when evalu timulation and ess: No progre	<pre>cts Enrolled to Date:</pre>
. Total Nu . Note any tudies con- eparate sh 15) Study learly t ypothyroid f the hypo 16) Tech anner res ypothyroid linical st 17) Progre	umber of Subject y adverse drug nducted under neet, and desig Objective: The the mechanisms dism and to see othyroid state. nical Approach sults of altes dism when evalu timulation and ess: No progre	<pre>cts Enrolled to Date:</pre>

(1) Date: 30 Sep 90 (2) Protocol #: 81/119	(3) Status: Completed
(4) Title: The Effect of Thyrotropin Releasing Hor Releasing Hormone Stimulated Gonadotro	
(5) Start Date: 1981 (6) Est Compl	Date:
<pre>(7) Principal Investigator: (8) Facility: Michael T. McDermott, MAJ, MC</pre>	FAMC
	e Investigators: Kidd, LTC, MC
(11) Key Words: hypothyroidism gonadal dysgenesis	
<pre>(12) Accumulative MEDCASE:* (13) Est Accum *Refer to Unit Summary Sheet of this Report.</pre>	OMA Cost:*
<pre>(14) a. Date, Latest IRC Review:6/90 b. Review c. Number of Subjects Enrolled During Reporting F d. Total Number of Subjects Enrolled to Date: e. Note any adverse drug reactions reported to t studies conducted under an FDA-awarded IND. M separate sheat, and designated as "(14)e". None</pre>	Period:6 16
(15) Study Objective: In order to gain a beta mechanism of gonadal dysfunction in hypothyroid this protocol is to study the effect of a thyrotro (TRH) infusion on basal and gonadotropin rele stimulated gonadotropins in normal subjects.	ism, the objective of pin releasing hormone
(16) Technical Approach: Sixteen normal males either a normal saline infusion or a TRH infu infusions, GnRH will be given as a bolus with measu hormone to determine interaction between releasing	usion. During these
(17) Progress: Sixteen subjects have been studied is complete. The TRH infusion produced a statist	and the data analysis ically significant

augmentation of the FSH response (both peak and total integrated response) to GnRH, while the LH response was unaffected.

Publications: McDermott MT, Bornemann M, Sjoberg RJ, Walden T, Hofeldt F, Kidd GS: Effects of a continuous TRH infusion on GnRH stimulated gonadotropin secretion. J. Lab. Clin. Med. (In press, 1990)

Presentations: None

(1) Date: 30 Sep 90 (2) Protocol #: 82/114A (3) Status: Terminated

(4) Title: Growth of Basal Cell Carcinoma Cells in Defined Medium and Study of their Growth and Immunological Characteristics

(5) Start Date: 1982 (6) Est Compl Date: 1990

(7) Principal Investigator: (8) Facility: FAMC Charles F. Ferris, MAJ, MS

(9) Dept/Svc: DCI (10) Associate Investigators:

(11) Key Words: basal cell, carcinoma

(12) Accumulative MEDCASE:\* (13) Est Accum OMA Cost:\* \*Refer to Unit Summary Sheet of this Report.

(14) a. Date, Latest IRC Review: b. Review Results: c. Number of Subjects Enrolled During Reporting Period: d. Total Number of Subjects Enrolled to Date: e. Note any adverse drug reactions reported to the FDA or sponsor studies conducted under an FDA-awarded IND. May be continued c. separate sheet, and designated as "(14)e".

(15) Study Objective: Growth and study of basal cell carcinoma cells in culture.

(16) Technical Approach: The approach to culturing of basal cells has, and will be the use of the media formulated by Dr. Ham's lab at the University of Colorado in Boulder termed MCDB 153. We have been successful to date in culturing normal cell carcinomas. This has included an attempt utilizing fibronectin coated plates. We next will be attempting growth utilizing basal cell tumors that we have successfully grown in nude mice.

(17) Progress: The Dermatology Service is unable to continue support. No further progress occurred.

FAMC A.P.R. (RCS MED 300) Detail Summary Sheet (HSCR 40-23 as amended) (1) Date: (2) Protocol #: 83/107 (3) Status: Ongoing 30 Sep 90 (4) Title: Use of Isotretinoin in Prevention of Basal Cell Carcinoma (5) Start Date: 1984 (6) Est Compl Date: 1991 (7) Principal Investigator: (8) Facility: FAMC M. James Schleve, LTC, MC (9) Dept/Svc: MED/Dermatology (10) Associate Investigators: Scott Bennion, LTC, MC (11) Key Words: Richard Gentry, LTC, MC retinoids Kathy David, MAJ, MC basal cell carcinoma (12) Accumulative MEDCASE:\* (13) Est Accum OMA Cost:\* \*Refer to Unit Summary Sheet of this Report.

(14) a. Date, Latest IRC Review:\_\_\_\_\_\_b. Review Results: c. Number of Subjects Enrolled During Reporting Period: \_\_\_\_\_NA\_\_\_\_ d. Total Number of Subjects Enrolled to Date: \_\_\_\_\_\_98\_\_\_\_ e. Note any adverse drug reactions reported to the FDA or sponsor for studies conducted under an FDA-awarded IND. May be continued on a separate sheet, and designated as "(14)e". Dry skin, chapped lips, myalgias.

(15) Study Objective: To evaluate the effectiveness of low dosage levels of Isotretinoin in reducing the incidence of basal cell carcinomas in high risk population; to examine possible side effects with long term administration of isotretinoin.

(16) Technical Approach: The study is a double-blind study with participants randomly assigned to the medication. Patients will take the med for three years and will be followed for a total of four-five years. Compliance side-effects and basal cells are very closely monitored.

(17) Progress: Total 98 patients randomized. 84 remain on the study. Five patients are deceased: Four have transferred to other sites: Five other are off the study for misc reasons. All patients have completed the three years on the medication and have been notified as to whether or not they were on isotretinoin or the placebo. All patients have opted to stay on the program until closure which will be 30 Sept 1991. CONTINUATION SHEET, FY 90, ANNUAL PROGRESS REPORT Protocol #: 83/107

Publications:

Fitzpatrick JE, Mellette, JR: Geriatric Dermatology. In Geriatric Medicine: The Care of the Elderly Patient. First edition. W.B. Saunders Company.

Reed OM, Mellette JR, Fitzpatrick JE: Familiar Cervical Hypertrichosis with Underlying-Kypho-Scoliosis. Journal of the American Academy of Dermatology.

Presentations:

Flap Combinations for Large Facial Defects - American Academy of Dermatology Annual Meeting, San Antonio, Texas, December 1987.

Helpful Hints for Dermatological Surgery - Thirteenth Annual Tri-Services Dermatology Symposium, San Antonio, Texas.

(1) Date: 30 Sep 90 (2) Protocol #: 83/113A (3) Status: Ongoing

(4) Title: Growth of Human Keratinocytes

(5) Start Date: 1983

(6) Est Compl Date:

(7) Principal Investigator: (8) Facility: FAMC Ronald L. Jackson, CPT, MS

(9) Dept/Svc: DCI

(11) Key Words:

(10) Associate Investigators: Scott D. Bennion, LTC, MC Jose A. CruzSaez, SPC Rodney F. Williams, SPC

keratin

(12) Accumulative MEDCASE:\* (13) Est Accum OMA Cost:\* \*Refer to Unit Summary Sheet of this Report.

		IRC Review:					
c. Numbe	r of Subjects	Enrolled Duri	ng Reporting	Perio	d:		
d. Total	Number of Sul	bjects Enrolle	d to Date:				
e. Note	any adverse of	irug reactions	reported to	the 1	FDA or	sponso	r for
studies	conducted un	der an FDA-aw	arded IND.	May 1	be com	ntinued	on a
separate	sheet, and d	lesignated as '	"(14)e".	-			

(15) Study Objective: Growth and study of human kertinocytes in culture and subsequent studies using athymicmice as an in vivo culture system.

(16) Technical Approach: The technical approach has been to grow keratinocytes obtained from newborn foreskins using serum-free media. A more successful approach has been to culture the cells in complete MCDB 153 media. A new mechanism of freezing the cells has commenced. The final phase of the study will include identifying specific proteins expressed by these cells and the presence of protein hormone receptors on the cell surfaces.

(17) Progress: Improved growth of cultures, new principal investigator on this study.

CONTINUATION SHEET, FY 90, ANNUAL PROGRESS REPORT Protocol #: 03/113

Publications:

μ.

Grimwood RE, Clark RAF, Baskin JB, Nielson LD, Ferris CF: Fibronectin is Deposited by Keratiocytes in the Basement Membrane Zone during Tissue Organization. Accepted for publication in Journal of Investigative Dermatology.

Grimwood RE, Ferris CF, Baskin JB, Nielson LD, Clark RAF: Fibronectin is Depostied by Keratinocytes in the Basement Membrane Zone during Tissue Organization. J. Invest. Dermatol., Vol 86, #4, 479, 1986.

Presentations: None

FAMC A.P.R. (RCS MED 300) Detail Su	mmary Sheet (HSCR 40-23 as amended)
(1) Date: 30 Sep 90 (2) Protoc	col #: 83/122 (3) Status: Ongoing
(4) Title: The Role of Food Allergy Headaches	y in the Pathogenesis of Migraine
(5) Start Date: 1983	(6) Est Compl Date: 1990
(7) Principal Investigator: Thurman R.Vaughan, MAJ, MC	(8) Facility: FAMC
<pre>(9) Dept/Svc: MED/Allergy (11) Key Words:     migraine     food hypersensitivity     mediators</pre>	(10) Associate Investigators: _ Teresa Copeland, CPT, MC David L. Goodman, LTC, MC
(12) Accumulative MEDCASE:* *Refer to Unit Summary Sheet of	(13) Est Accum OMA Cost:* of this Report.
studies conducted under an FDA-aw separate sheet, and designated as ' (15) Study Objective: To study the	ing Reporting Period:12 ed to Date:104 reported to the FDA or sponsor for arded IND. May be continued on a
frequency of migraine headaches in immunological mediators can be dete	affected patients. To determine if
headaches who suffered 3 or more diary/st diary. They will then be undergo an additional 1 mo diet el: test positive foods. Positive regin	ely 100 patients with dx of migraine IIA/month will keep a 1 month food skin tested to 83 common foods and iminating suspected food, and skin mens will be studied with open chall. th immunologic mediators precursors.

CONTINUATION SHEET, FY 90, ANNUAL PROGRESS REPORT Protocol #: 83/122

(17) Progress: 104 patients completed the protocol. 37% report a 50% reduction in migraine frequency; 17 patients with positive double-blind patient with Five studied histamine, PGD2 challenge. food determinations during DBPCFC's. No problems encountered. Results of immunol. studies show initial increase in histamine and PGD2 and late rise of PGD2 alone during active challenge. Source of late PGD2 is unclear. Request one year extension to study additional patients with addition of serotonin assay. This will allow cell source of PGD2 to be determined (basophil vs platelet).

Presentations:

(1) Vaughan, TR, Stafford, WW, Miller, BT, Weber, RW, Tipton, WR, Nelson, HS: Food and Migraine Headache: A Controlled Study. Presented: American College of Allergists, Phoenix, AZ, January 1986.

(2) Vaughan, TR, Stafford, WW, Miller, BT, Tipton, WR, Weber, RW, Nelson, HS: Food and Migraine Headache: A Controlled Study. Presented: Aspen Allergy Conference, Aspen, CO, July 1986.

(3) Vaughan TR, Stafford WW, Miller BT, Tipton WR, Weber RW, Nelson HS: Food and Migraine Headache: A Controlled Study. Presented. Southwest Allergy Forum, El Paso, TX, March 1987.

(4) Vaughan TR, Stafford WS, Miller BT, Tipton WR, Weber RW, Nelson HS: Food and Migraine Headache: A Controlled Study. Accepted for presentation American College of Allergists.

(5) Kossoy AF, Vaughan TR, Stafford WW, Miller BT, Nelson HS, Weber RW: Food and Migraine Headache: A Double-Blind, Long-term Followup Study. Presented: VI International Food Allergy Symposium, Boston, MA., November 1987.

(6) Kossoy AF, Vaughan TR, Stafford WW, Miller BT, Nelson HS, Weber RW: Food and Migraine Headache: A Double Blind, Long Term Followup Study. Presented: Harold S. Nelson Allergy Symposium, Aurora, CO., January 1988.

(7) Vaughan TR: Food and Migraine Headache. Presented: Keystone Allergy Conference, Keystone, CO., February 1988.

Publications:

1. Stafford WM, Weber RW, Vaughan TR. The Role of Food in Migraine Headache. Am J Asthma Allergy, 3:143-152, 1990.

2. Vaughan TR. Food and Migraine Headache: A Review. Current Views in Allergy (in press) 1990.

(1) Date: 30 Sep 90 (2) Protocol #: 33/126 (3) Status. Ongoing

(4) Title: The Role of Altered Prostaglandin Synthesis in the Impaired Water Excretion and Abnormal Renin-Aldosterone Axis of Hypothyroidism

(5) Start Date: 1983 (6) Est Compl Date: 1991

(7) Principal Investigator: (8) Facility: FAMC Gerald S. Kidd, COL, MC

(9) Dept/Svc: MED/ Endocrine (10) Associate Investigators:

- (11) Key Words: prostaglandin synthetic hypothyroidism water electrolyte balance, imbalance
- (12) Accumulative MEDCASE:\* (13) Est Accum OMA Cost:\*
   \*Refer to Unit Summary Sheet of this Report

(14) a. Date, Latest IRC Review: \_\_\_\_\_b. Review Results: \_\_\_\_\_c. Number of Subjects Enrolled During Reporting Period: \_\_\_\_\_d. Total Number of Subjects Enrolled to Date: \_\_\_\_\_e. Note any adverse drug reactions reported to the FDA or sponsor for studies conducted under an FDA-awarded IND. May be continued on a separate sheet, and designated as "(14)e"

(15) Study Objective: The objective of this study is to determine in an indirect manner i.e., with prostaglandin synthesis inhibition, if the abnormal suppressibility of vasopressin and/or altered renal sensitivity to vasopressin seen in hypothyroid patients is caused by altered prostaglandin levels. This will be done by measuring serum vasopressin levels and urinary water excretion in response to a water load, as well as the renal response to exogenous vasopressin, in hypothyroid patients with and without prostaglandin synthesis intibition, both before and after treatment with thyroid hormone to the point of euthyroidism. In the same way, the influence of altered prostaglandin levels on the renin-aldosterone axis of hypothyroidism will be studied by measuring plasma renin activity and aldosterone levels in these patients while in

CONTINUATION SHEET, FY 90, ANNUAL PROGRESS REPORT Protocol #: 83/126

a relatively volume depleted state, that is before the water loading is performed. Altered renal prostaglandin synthesis in hypothyroidism will also be assessed directly by measuring urinary PGE-2 excretion in the hypothyroid and euthyroid states. (Urinary PGE-2 excretion is thought to reflect primarily renal PGE-2 production.)

(16) Technical Approach: By measuring urinary prostaglandin E and water loading responses in hypothyroid patients before and after indomethacin administration as well as measuring plasma, aldosterone, and plasma renin activity we will evaluate the effects of prostaglandin synthesis inhibition on water metabolism.

(17) Progress: Because of competing priorities, no subjects have yet been studied. A new fellow will be assigned to complete the study, protocol is still worthwhile and should be continued.

FAMC A.P.R. (RCS MED 300) Detail Summary Sheet (HSCR 40-23 as amended 30 Sep 90 (2) Protocol #: 84/100 (3) Status: Ongoing (1)Date: Title: The Effect of Abnormal Thyroid State, on the Metabolism of (4)Theophyllinc and Methylprednisolone (6) Est Compl Date: 1990 (5) Start Date: 1984 (8) Facility: (7) Principal Investigator: FAMC Michael T. McDermott, LTC, MC Ray Vaughan, MAJ, MC (9) Dept/Svc: MED/Endocrine (10) Associate Investigators: Stanley J. Szefler, MD (11) Key Words: Harold S. Nelson, MD theophylline methylprednisolone hyperthyroidism hypothyroidism (12) Accumulative MEDCASE:\* (13) Fst Accum OMA Cost:\* \*Refer to Unit Summary Sheet of this Report (14) a. Date, Latest IRC Review: b. Review Results: c. Number of Subjects Enrolled During Reporting Period: 0 Total Number of Subjects Enrolled to Date: d. 7 Note any adverse drug reactions reported to the FDA or sponsor for e. studies conducted under an FDA-awarded IND. May be continued on a separate sheet, and designated as "(14)e" None (15) Study Objective: To determine whether hyperthyroidism and hypothyroidism result jn alterations theophylline of and methylprednisolone metabolism. (16) Technical Approach: Hypo- and hyperthyroid subjects are studied when thyroid function is abnormal and again when it is normal by studying the disappearance rate of theophylline and methylprednisolone from serum after bolus injections.

(17) Progress: No further patient enrollment. A manuscript is being prepared.

43

CONTINUATION SHEET, FY 90, ANNUAL PROGRESS REPORT Protocol #: 84/100

Presentations: Lavins B, Vaughan R, Szefler S, Weber R, Nelson H: Effect of thyroid disease on metabolism of theophylline and methylprednisolone. Meetings of the American College of Allergists, Boston, Mass, October 1987.

Publications: None

FAMC A.P.R. (RCS MED 300) Detail Summary Sheet (HSCR 40-23 as amended (2) Protocol #: 84/115 (3) Status: Completed Date: 30 Sep 90  $\overline{(1)}$ Title: Heterotransplantation of Basal Cell Carcinomas to Nude Mice (4)Start Date: 1984 (6) Est Compl Date: 1990 (5) Facility: Principal Investigator: (8) FAMC (7) Charles F. Ferris, MAJ, MS (10) Associate Investigators: (9) Dept/Svc: DCI (11) Key Words: carcinoma, basal cell transplantation mice, nude (13) Est Accum OMA Cost:\* (12) Accumulative MEDCASE:\* \*Refer to Unit Summary Sheet of this Report (14) a. Date, Latest IRC Review: b. Review Results: c. Number of Subjects Enrolled During Reporting Period: Total Number of Subjects Enrolled to Date: d. Note any adverse drug reactions reported to the FDA or sponsor for e. studies conducted under an FDA-awarded IND. May be continued on a separate sheet, and designated as "(14)e" (15) Study Objective: To develop an in-vivo model of human basal cell carcinoma in the athymic mouse.

(16) Technical Approach: Basal cell carcinoma tissue obtained from excess tissue obtained from Moh's surgery is transplanted to a subcutaneous pocket created by a linear incision on the abdomen of the nude mouse. The mouse will have been splenectomized and transplantation is followed by weekly intraperitoneal injections of antilymphocyte serum. Tumor weight is taken before implantation and measurements of tumor size taken at weekly intervals. Autoradiography and immunofluorescent studies are performed at the time of tumor harvest as well as routine histology and tumor weight.

(17) Progress: No progress this year. Dermatology Service is unable to continue support.

CONTINUATION SHEET, FY 90, ANNUAL PROGRESS REPORT Protocol #: 84/115

Presentations:

(1) Grimwood RE, Johnson CA, Kramer LC, MercillDB and Huff JC: Heterotransplantaion of Human Basal Cell Epithelimoas in Nude Mice. Presented: SID Meeting, Washington, DC, May 1984.

(2) Grimwood, RE, Ferris CF, Nielsen LE, Huff JC, Clark RAF: Basal Cell Carcinomas Grown in Nude mice Produce and Deposit Fibronectin in the Extracellular Matrix. Presented: SID Meeting, Washington, DC, May 1985.

Publications:

(1) Grimwood RE, Harbel J, Clark RAF: Fibronectin in Basal cell Epitheliomas: Sources and Significance. Journal of Investigative Derm 82:145-149, 1984.

(2) Grimwood RE, Johnson CA, Ferris CF, MercillDB, Mellette JR, Huff, JC: Transplantatin of Human Basal Cell Carcinomas in Athymic Mice. Cancer

(3) Ferris, CF, Grimwood, RE, Kramer LC, Mercill DB and Huff JC: The Proliferating Cells of a Human Basal Cell Carcinoma are the Peripheal Pallisaded Cells. Abst. Clinical Research, Vol. 33, No. 2, 636A, April 1985.

(4) Grimwood RE, Ferris CF, Mercill DB and Huff JC: The Proliferating Cells of Human Basal Cell Carcinoma are Located on the Periphery of Tumor Nodules. J. Investigative Derm. Clin. Res., Vol. 33 No. 4, Page 825A.

(5) Grimwood RE, Ferris CF, Mercill DB, Huff JC: The Proliferating Cells of Human Cell Carcinoma are Locatede on the Periphery of Tumor Nodules. J. Invest. Dermatol., Vol 86, No. 2, Pg 191-194, February 1986.

(6) Grimwood RE, Ferris CF, Nielson LD, Huff JC, Clark RAF: Basal Cell Carcinomas Grown in Nude Mice Produce and Deposit Fibronectin in the Extracellular Matrix. J. Invest. Dermatol., 87:42-46, 1986.

(7) Grimwood RE, Siegle RJ, Ferris CF and Huff JC: The Biology of Basal Cell Carcinomas - A Revisit and Recent Developments. J. Dermatol. Surg. Oncol., 12:8, August 1986.

(8) Siegle R, Grimwood R: Athymic Mice - A Model for the Transplantation of Human Basal Cell Carcinoma. J. Dermatol. Surg. Oncol., 12:6, June 1986, pp. 646.

30 Sep 90 (2) Protocol #: 84/119 (3) Status: Ongoing  $\overline{(1)}$ Date: Title: Treatment of Graves' Ophthalmopathy with Cyclosporin (4)(6) Est Compl Date: 1992 (5) Start Date: 1984 (8) Facility: FAMC (7) Principal Investigator: Michael T. McDermott, LTC, MC WRAMC Leonard Wartofsky, COL, MC MAMC BAMC (9) Dept/Svc: MED/Endocrine (10) Associate Investigators

Anthony Truxal, CPT, MC

FAMC A.P.R. (RCS MED 300) Detail Summary Sheet (HSCR 40-23 as amended)

- (11) Key Words: aye disease cyclosporin prednisone
- (12) Accumulative MEDCASE:\* (13) Est Accum OMA Cost:\* \*Refer to Unit Summary Sheet of this Report.

(14) a. Date, Latest IRC Review: \_\_\_\_\_\_ b. Review Results: \_\_\_\_\_\_ c. Number of Subjects Enrolled During Reporting Period: \_\_\_\_\_0 d. Total Number of Subjects Enrolled to Date: \_\_\_\_5 e. Note any adverse drug reactions reported to the FDA or sponsor for studies conducted under an FDA-awarded IND. May be continued on a separate sheet, and designated as "(14)e". Cyclosporinte - Acne (1 pt.) Prednisone - Acne, swelling (1 pt.) Arthralgia on withdrawal (1 pt.)

(15) Study Objective: To determine the effectiveness of cyclosporin in the treatment of Graves' eye disease.

(16) Technical Approach: Patients with Graves' eye disease will receive a 3-week course of cyclosporine or prednisone, then have a 3-week rest. Then, 3 weeks of prednisone or cyclosporine (crossover). They will be followed by complete eye examination and CT scan of the orbits before and after each drug period, and twice weekly with CBC, SMA-18, urinalysis and B-2 microglobulin (urine).

(17) Progress: No new patients enlisted from FAMC in the past year. Two patients added from other medical centers. Results in patients evaluated thus far as a group are kept at walter Reed and have not yet been analyzed.

(1)	Date:	30 Sep	90	(2)	Protoc	:01 #	: 8	5/100	(3)	Status	: Ongo	ing
(4)	Title: SWOG #	Mitomy Localy	cin-C	(FAM	) vs. S	Surge	ry A	lone	for F	, Adria Patients Phase II	with	and
(5)	Start D	ate: 19	78			(6)	Est	Compl	Date	: Indef	inite	
(7)	Princip Thomas					(8)	Faci	lity:	FAM	IC		
9)	Dept/Sv	c: MED/	'Hema/	Oncol		(10)	Ass	ociat	e Inv	vestigat	ors	
11)	) Key Wo drug t					-						
(12)	Accumu *Refer								m OMA	Cost:*		
c. N d. 1 e. 1	) a. Date Number of Total Nur Note any lies con	f Subje mber of advers	cts Er Subje se dru	nrolle ects H ng rea	ed Durin Inrolle Actions	ng Re 1 to rep	port Date orte	ing P : i to 1	eriod _0 che F	DA or s	ponsor	for

(15) Study Objective: The objective is to participate in the SWOG group in the study of adult oncological malignancies.

(16) Technical Approach: See Protocol

separate sheet, and designated as "(14)e".

(17) Progress: Ongoing

Publications and Presentations: None

53

(1) Date: 30 Sep 90 (2) Protocol #: 85/102 (3) Status: Completed
(4) Title: Combined Modality Therapy for Breast Carcinoma, Phase III SWOG #7827
(5) Start Date: 1979 (6) Est Compl Date: 1990
<pre>(7) Principal Investigator: (8) Facility: FAMC Thomas Cosgriff, COL, MC</pre>
<pre>(9) Dept/Svc: MED/Hema/Oncol (10) Associate Investigators (11) Key Words:     drug therapy</pre>
<pre>(12) Accumulative MEDCASE:* (13) Est Accum OMA Cost:*  *Refer to Unit Summary Sheet of this Report.</pre>
<pre>(14) a. Date, Latest IRC Review: b. Review Results: c. Number of Subjects Enrolled During Reporting Period: d. Total Number of Subjects Enrolled to Date: e. Note any adverse drug reactions reported to the FDA or sponsor for studies conducted under an FDA-awarded IND. May be continued on a separate sheet, and designated as "(14)e".</pre>
(15) Study Objective: The objective is to participate in the SWOG group in the study of adult oncological malignancies.
(16) Technical Approach: See Protocol
(17) Progress: Closed to patient accrual.

Publications and Presentations: None

54

 $\overline{(1)}$ Date: 30 Sep 90 (2) Protocol #: 85/122 (3) Status: Completed Title: Treatment of Advanced Bladder Cancer with Preoperative (4) Irradiation and Radical Cystectomy vs. Radical Cystectomy Alone, Phase III SWOG #8221 (6) Est Compl Date: (5) Start Date: 1982 Indefinite (7) Principal Investigator: (8) Facility: FAMC Daniel Tell, MAJ, MC (9) Dept/Svc: MED/Hema/Oncol (10) Associate Investigators (11) Key Words: drug therapy (12) Accumulative MEDCASE:\* (13) Est Accum OMA Cost:\* \*Refer to Unit Summary Sheet of this Report. (14) a. Date, Latest IRC Review: b. Review Results: c. Number of Subjects Enrolled During Reporting Period:

d. Total Number of Subjects Enrolled to Date: e. Note any adverse drug reactions reported to the FDA or sponsor for studies conducted under an FDA-awarded IND. May be continued on a

(15) Study Objective: The objective is to participate in the SWOG group in the study of adult oncological malignancies.

(16) Technical Approach: See Protocol

separate sheet, and designated as "(14)e".

(17) Progress: Completed.

(1) Date: 30 Sep 90 (2) Protocol #: 85/132 (3) Status: Completed

(4) Title: Evaluation of Adjuvant Therapy and Biological Parameters in Node Negative Operable Female Breast Cancer, Intergroup Study SWOG #8294

(5) Start Date: 1982

(6) Est Compl Date: 1990

- (7) Principal Investigator: (8) Facility: FAMC Thomas Cosgriff, COL, MC
- (9) Dept/Svc: MED/Hema/Oncol (10) Associate Investigators

(11) Key Words: drug therapy

(12) Accumulative MEDCASE:\* (13) Est Accum OMA Cost:\* \*Refer to Unit Summary Sheet of this Report.

(14) a. Date, Latest IRC Review: b. Review Results: c. Number of Subjects Enrolled During Reporting Period: d. Total Number of Subjects Enrolled to Date: 9 e. Note any adverse drug reactions reported to the FDA or sponsor for studies conducted under an FDA-awarded IND. May be continued on a separate sheet, and designated as "(14)e".

(15) Study Objective: The objective is to participate in the SWOG group in the study of adult oncological malignancies.

(16) Technical Approach: See Protocol

(17) Progress: Closed to patient accrual.

Publications and Presentations: None

56

(1)	Date:	30	Sep	90	(2)	Proto	col #	85,	/133	(3)	Sta	tus:	Completed
(4)	Title: SWOG #	Vei	sus	ent o Radi	f Lin latio	nited I n Plus	Non-Sm 5 Chemo	all	Cell rapy	Lung (FOM:	Can i/CA	cer: P),	Radiation Phase III
(5)	Start D	ate	: 19	84			(6)	Est	Comp	L Dat	te:	Inde	finite
(7)	Princip Daniel						(8)	Fac	ility	: F2	AMC		
(9)	Dept/Sv	/c: 1	IED/I	Hema,	/Onco	1	(10)	) As	social	te II	nves	tiga	tors
(11	) Key Wo drug t												

(12) Accumulative MEDCASE:\* (13) Est Accum OMA Cost:\* \*Refer to Unit Summary Sheet of this Report.

(14) a. Date, Latest IRC Review: \_\_\_\_\_\_b. Review Results: \_\_\_\_\_\_ c. Number of Subjects Enrolled During Reporting Period: \_\_\_\_\_\_ d. Total Number of Subjects Enrolled to Date: \_\_\_\_\_\_ e. Note any adverse drug reactions reported to the FDA or sponsor for studies conducted under an FDA-awarded IND. May be continued on a separate sheet, and designated as "(14)e".

(15) Study Objective: The objective is to participate in the SWOG group in the study of adult oncological malignancies.

(16) Technical Approach: See Protocol

(17) Progress: Completed.

- (1) Date: 30 Sep 90 (2) Protocol #: 85/136 (3) Status: Completed
- (4) Title: Multiple Drug Adjuvant Chemotherapy for Patients with ER Negative Stage II Carcinoma of the Breast, Phase III SWOG #8313
- (5) Start Date: 1974 (6) Es

(6) Est Compl Date: Indefinite

- (7) Principal Investigator: (8) Facility: TAMC Thomas Cosgriff, COL, MC
- (9) Dept/Svc: MED/Hema/Oncol (10) Associate Investigators
- (11) Key Words: drug therapy
- (12) Accumulative MEDCASE:\* (13) Est Accum OMA Cost:\*
   \*Refer to Unit Summary Sheet of this Report.

(14) a. Date, Latest IRC Review:\_\_\_\_\_\_b. Review Results:\_\_\_\_\_ c. Number of Subjects Enrolled During Reporting Period:\_\_\_\_\_\_ d. Total Number of Subjects Enrolled to Date:\_\_\_\_\_0\_\_\_ e. Note any adverse drug reactions reported to the FDA or sponsor for studies conducted under an FDA-awarded IND. May be continued on a separate sheet, and designated as "(14)e".

(15) Study Objective: The objective is to participate in the SWOG group in the study of adult oncological malignancies.

- (16) Technical Approach: See Protocol
- (17) Progress: Closed.
- Publications and Presentations: None

(1) Date: 30 Sep 90 (2) Protocol #: 85/139 (3) Status: Ongoing

(4) Title: National Intergroup Protocol for Intermediate Thickness Melanoma 1.0-4.0 mm. Evaluation of Optimal Surgical Margins (2 vs 4 cm) Around the Primary Melanoma and Evaluation of Elective Regional Lymph Node Dissection SWOG #8393

(5) Start Date: 1983 (6) Est Compl Date: Indefinite

(7) Principal Investigator: (8) Facility: FAMC Thomas Cosgriff, COL, MC

(9) Dept/Svc: MED/Hema/Oncol

(10) Associate Investigators

(11) Key Words: drug therapy

(12) Accumulative MEDCASE:\* (13) Est Accum OMA Cost:\*
 \*Refer to Unit Summary Sheet of this Report.

(14) a. Date, Latest IRC Review:\_\_\_\_\_\_ b. Review Results:\_\_\_\_\_ c. Number cf Subjects Enrolled During Reporting Period:\_\_\_\_\_\_ d. Total Number of Subjects Enrolled to Date:\_\_\_\_\_0 e. Note any adverse drug reactions reported to the FDA or sponsor for studies conducted under an FDA-awarded IND. May be continued on a separate sheet, and designated as "(14)e".

(15) Study Objective: The objective is to participate in the SWOG group in the study of adult oncological malignancies.

(16) Technical Approach: See Protocol

(17) Progress: Ongoing

- (1) Date: 30 Sep 90 (2) Protocol #: 85/141 (3) Status: Completed g
- (4) Title: Evaluation of DTIC in Metastatic Carcinoid, Phase II SWOG #8411
- (5) Start Date: 1984 (6) Est Compl Date: Indefinite
- (7) Principal Investigator: (8) Facility: FAMC Thomas Cosgriff, COL, MC
- (9) Dept/Svc: MED/Hema/Oncol (10) Associate Investigators
- (11) Key Words: drug therapy
- (12) Accumulative MEDCASE:\* (13) Est Accum OMA Cost:\* \*Refer to Unit Summary Sheet of this Report.

(14) a. Date, Latest IRC Review: \_\_\_\_\_\_ b. Review Results: \_\_\_\_\_\_ c. Number of Subjects Enrolled During Reporting Period: \_\_\_\_\_\_ d. Total Number of Subjects Enrolled to Date: \_\_\_\_\_0 e. Note any adverse drug reactions reported to the FDA or sponsor for studies conducted under an FDA-awarded IND. May be continued on a separate sheet, and designated as "(14)e".

(15) Study Objective: The objective is to participate in the SWOG group in the study of adult oncological malignancies.

(16) Technical Approach: See Protocol

(17) Progress: Closed.

FAMC A.P.R. (RCS MED 300) Detail Summary Sheet (HSCR 40-23 as amended) (2) Frotocol #: 85/142 (3) Status: Completed (1) Date: 30 Sep 90 Title: Evaluation of Tamoxifen in Unresectable and Refractory (4) Meningiomas, Phase II SWOG #8415 (5) Start Date: 1984 (6) Est Compl Date: Indefinite (8) Facility: (7) Principal Investigator: FAMC Thomas Cosgriff, COL, MC (9) Dept/Svc: MED/Hema/Oncol (10) Associate Investigators

(11) Key Words: drug therapy

(12) Accumulative MEDCASE:\* (13) Est Accum OMA Cost:\*
 \*Refer to Unit Summary Sheet of this Report.

(14) a. Date, Latest IRC Review: \_\_\_\_\_\_ b. Review Results:\_\_\_\_\_\_ c. Number of Subjects Enrolled During Reporting Period: \_\_\_\_\_\_ d. Total Number of Subjects Enrolled to Date: \_\_\_\_\_\_ e. Note any adverse drug reactions reported to the FDA or sponsor for studies conducted under an FDA-awarded IND. May be continued on a separate sheet, and designated as "(14)e".

(15) Study Objective: The objective is to participate in the SWOG group in the study of adult oncological malignancies.

(16) Technical Approach: See Protocol

(17) Progress: Closed to patient accural.

Date: 30 Sep 90 (2) Protocol #: 85/147 (3) Status: Completed (1) (4) Title: HLA and Gm Genes in Systemic Lupus Erythematosus Antibody Expression (5) Start Date: 1985 (6) Est Compl Date: 1988 (8) Facility: FAMC (7) Principal Investigator: Christopher LeSueur, MD Sterling West, MD (9) Dept/Svc: MED/Rheumatology (10) Associate Investigators (11) Key Words: Moses Shanfield, Ph.D. lupus erythematosus, systemic HLA antigens

FAMC A.P.R. (RCS MED 300) Detail Summary Sheet (HSCR 40-23 as amended)

(12) Accumulative MEDCASE:\* (13) Est Accum OMA Cost:\*
 \*Refer to Unit Summary Sheet of this Report.

(14) a. Date, Latest IRC Review: \_\_\_\_\_b. Review Results: \_\_\_\_\_b. Review R

(15) Study Objective: To see if patients with systemic lupus erythematosus have increased prevalence of any HLA and Gm genes as it relates to their autoantibody expression compared to a control group.

(16) Technical Approach: After patient education and consent form is signed, the patient has eight tubes of heparinized blood drawn for HLA and Gm typing. The patient's clinical symptoms, signs and other laboratory parameters are collected according to protocol and correlated with the patient's HLA and Gm typing.

(17) Progress: A total of 150 patients have been HLA and Gm typed. Data collected from this protocol is presently being compiled for publication.

Publications and Presentations: Mone

62

(1)30 Sep 90 (2) Protocol #: 85/157 (3) Status: Completed Date: (4)Title: Phase III Study to Determine the Effect of Combining Chemotherapy with Surgery and Radiotherapy for Resectable Squamous Cell Carcinoma of the Head and Neck SWOG #8590 (5) Start Date: 1985 (6) Est Compl Date: Indefinite (7) Principal Investigator: (8) Facility: FAMC Thomas Cosgriff, COL, MC (9) Dept/Svc: MED/Hema/Oncol (10) Associate Investigators (11) Key Words: chemotherapy (12) Accumulative MEDCASE:\* (13) Est Accum OMA Cost:\* \*Refer to Unit Summary Sheet of this Report. (14) a. Date, Latest IRC Review: b. Review Results: c. Number of Subjects Enrolled During Reporting Period: d. Total Number of Subjects Enrolled to Date: n e. Note any adverse drug reactions reported to the FDA or sponsor for studying under an FDA-awarded IND. May be continued on a separate sheet, and designated as "(14)e". (15) Study Objective: The objective is to participate in the SWOG group in the study of adult oncological malignancies. (16) Technical Approach: See Protocol

Publications and Presentations: None

Closed.

(17) Progress:

(1) Date: 30 Sep 90 (2) Protocol #: 85/158 (3) Status: Completed

(4) Title: NCI Intergroup #0035, An Evaluation of Levamisole Alone or Levamisole Plus 5-Fluorouracil as Surgical Adjuvant Treatment for Resectable Adenocarcinoma of the Colon, Phase III-Intergroup SWOG #8591

(5) Start Date: 1985

(6) Est Compl Date: 1990

(7) Principal Investigator: (8) Facility: FAMC Thomas Cosgriff, COL, MC

(9) Dept/Svc: MED/Hema/Oncol (10) Associate Investigators

(11) Key Words: drug therapy

(12) Accumulative MEDCASE:\* (13) Est Accum OMA Cost:\* \*Refer to Unit Summary Sheet of this Report.

(14) a. Date, Latest IRC Review: \_\_\_\_\_\_ b. Review Results: \_\_\_\_\_\_ c. Number of Subjects Enrolled During Reporting Period: \_\_\_\_\_\_ d. Total Number of Subjects Enrolled to Date: \_\_\_\_\_\_2 e. Note any adverse drug reactions reported to the FDA or sponsor for studying under an FDA-awarded IND. May be continued on a separate sheet, and designated as "(14)e".

(15) Study Objective: The objective is to participate in the SWOG group in the study of adult oncological malignancies.

(16) Technical Approach: See Protocol

(17) Progress: Closed to patient accrual.

Publications and Presentations: None

64

	col #: 85/163 (3) Status: Completed
(5) Start Date: Reactivate 1987	(6) Est Compl Date:
(7) Principal Investigator: Michael McDermott, LTC, MC	(8) Facility: FAMC
<pre>(9) Dept/Svc: MED/Endocrine (11) Key Words:    theophylline    nifedipine</pre>	(10) Associate Investigators Gerald S. Kidd, COL, MC
(12) Accumulative MEDCASE:* *Refer to Unit Summary Sheet	
c. Number of Subjects Enrolled Dur d. Total Number of Subjects Enroll e. Note any adverse drug reaction	
effect of theophylline and nifedi	ves of this protocol are to study the pine on hormone secretion patterns in mechanisms of hormone secretion and the

(16) Technical Approach: Subjects will have a combined pituitary stimulation study (TRH, GnRH and ACTH) on 3 occasions: control period, during a theophilline intusion, after 2 days of taking nifedipine. Basal and peak hormone responses to the stimulating hormones will be compard among the 3 periods.

better understnd the effects of these medications on endocrine function

tests.

CONTINUATION SHEET, FY 90, ANNUAL PROGRESS REPORT Protocol #: 85/163

......

and an end for marked from the second state of the second

(17) Progress: 10 subjects have been studied. Theophylline enhanced the cortisol response to ACTH but no other hormone responses. Nifedipine had no significant effect on any hormone response.

Publications: McDermott MT, WaldenT, Bornemann M, Sjoberg RJ, Hofeldt F, Kidd GS: The effects of theophylline and nifedipine on ACTH stimulated adrenal cortisol secretion. clin Pharmacol Ther 47:435-8, 1990.

Presentations: None

. . . . . . .

· · · · ·

and the contraction data and

	ocol #: 85/165A (3) Status: Ongoing
	ss Allergenicity Among Pollen Extracts encpodiaceae and Amaranthaceae
(5) Start Date: 1985	(6) Est Compl Date: 1990
(7) Principal Investigator: David Goodman, LTC, MC	(8) Facility: FAMC
(9) Dept/Svc: MED/Allergy	(10) Associate Investigators
<pre>(11) Key Words: pollen hypersensitivity allergens</pre>	R. Ledoux Bernard L. Crosby, MAJ, MC
c. Number of Subjects Enrolled Du d. Total Number of Subjects Enrol e. Note any adverse drug reactio	b. Review Results: aring Reporting Period: led to Date: ons reported to the FDA or sponsor for IND. May be continued on a separate
(15) Study Objective: To evaluate pollens of the weed families, Ch	e patterns of cross allergenicity among enopodiaceae and Amaranthaceae.
pollens of the weed families, Ch (16) Technical Approach: Evalua	enopodiaceae and Amaranthaceae. tion of cross reactivity using human on, rabbit antisera and CIE, CRIE



CONTINUATION SHEET, FY 90, ANNUAL PROGRESS REPORT Protocol #: 85/165

specific rabbit antipollen antibody (IgG) production, and specific human antipollen antibody (IgE, IgG) production. Additiionally, we are developping an enzyme-linked crossed-immunoelectrophoretic assay that may offer additional evidence of allergenic similarities amongst these weed pollen family members. This protocol using polyvalent antisera from the rabbit model will represent an important foundation step for the work of MAJ Larsen from this Service utilizing monoclonal antibodies. The delineation of the specific allergenic epitopes of these pollen families is realistically achievable.

**Presentations:** 

Crosby BL, Ledoux RA, Vaughan TR, Weber RW, and Goodman DL: Cehnopod-Amaranth Crossreactivity: Evaluation of Cross-Reactivity Between Redroot Pigweed, Russian Thistle, Palmers Amaranth, and Lenscale by ELISA Inhibition and Enzyme-Linked Immunoblots: Presented: Harold S. Nelson Allergy Symposium, FAMC, February 1990 and American Academy of Allergy and Immunology, Baltimore, MD, March 1990.

Goodman DL, Crosby BL, Weber RW, Vaughan TR: Chenopod-Amaranth Cross-Reactivity: Comparison of Four Adjuvant Systems in the Production of Rabbit Anti-Russian Thistle IgG: Presented: Harold S. Nelson Allergy Symposium, FAMC, February 1990.

Goodman DL, Ledoux RA, Weber RW: Comparison of Adjuvant Systems in the Production of Pollen Antisera in Rabbits. Presented: American Academy of Allergy & Immunology Annual Meeting, Washington, DC, February 1987.

Muggleberg, ML, Ledoux RA, Weber RW: Cross-Allergenicity of Western Prairie Grasses Evaluation by ELISA Inhibition. Presented: American Academy of Allergy & Immunology, Anaheim, CA., March 1988.

Publications: Two publications expected to be completed this FY.

FAMC A.P.R. (RCS MED 300) Detail Summary Sheet (HSCR 40-23 as amended) (2) Protocol #: 85/166 (3) Status: Completed 30 Sep 90 (1)Date: (4) Title: Colon Inflammation in Reiter's Syndrome: Response to Sulfasalazine. Results in a Controlled Study (6) Est Compl Date: 1989 (5) Start Date: 1985 (7) Principal Investigator: (8) Facility: FAMC David Nordstrom, MD Sterling West, MD Peter Andersen, MD (9) Dept/Svc: MED/Rheumatology (10) Associate Investigators (11) Key Words: Reiter's disease reactive arthritis (12) Accumulative MEDCASE:\* (13) Est Accum OMA Cost:\* \*Refer to Unit Summary Sheet of this Peport. (14) a. Date, Latest IRC Review: b. Review Results: c. Number of Subjects Enrolled During Reporting Period: 10 d. Total Number of Subjects Enrolled to Date: 10 e. Note any adverse drug reactions reported to the FDA or sponsor for studying under an FDA-awarded IND. May be continued on a separate sheet, and designated as "(14)e". None (15) Study Objective: To see if patients with idiopathic Reiter's syndrome have colon inflammation and to see (in double-blinded fashion)

if this responds to Sulfasalazine. (16) Technical Approach: Colonoscopy with biopsy is performed on Reitoris nationts and controls (nationts with inflammatory arthritic

Reiter's patients and controls (patients with inflammatory arthritis that is not Reiter's).

(17) Progress: Completed, manuscript in preparation. Patients and controls continue to be added to the protocol. Although numbers are still small, patients with Reiters seem to have a favorable response to Sulfasalazine, and their microscopic inflammation improves as well. A small number of new patients (10) have been added this FY and patients treated with Sulfasalazine continue to be followed closely for 6-8 months.



CONTINUATION SHEET, FY 90 ANNUAL PROGRESS REPORT Protocol #: 85/166

Publication: Nordstrom DM, West SG, Freeman S, Reddy V: HIA-B27 Postivie Enterogenic Mactive Arthritis: Respone of Arthritis and Microscopic Colitis to Sulfasalazine. Arthritis Rheum. 30,524, 1987.

Presentation: HLA-B27 Positive Enterogenic Reactive Arthritis: Response of Arthritis and Microscopic Colitis to Sulfasalazine. Presented: Nat. A. Rheu. Ass., Washington, DC, July 1987.

FAMC A.P.R. (RCS MED 300) Detail Su	ummary Sheet (HSCR 40-23 as amended)				
(1) Date: 30 Sep 90 (2) Protoc	ol #: 85/167 (3) Status: Ongoing				
(4) Title: The Effect of Age on T Perchlorate Discharge					
(5) Start Date: 1985	(6) Est Compl Date: 1991				
(7) Principal Investigator: Gerald S. Kidd, COL, MC	(8) Facility: FAMC				
(9) Dept/Svc: MED/Endocrine	(10) Associate Investigators				
(11) Key Words: thyroid diseases thyroid function tests thyroid gland	William J. Georgitis, MAJ, MC Michael T. McDermott, MAJ, MC Peter Blue, LTC, MC Stephen M. Manier, MAJ, MC Tony L. Walden, CPT, MC				
(12) Accumulative MEDCASE:* *Refer to Unit Summary Sheet					
	ing Reporting Period:				
	ve of this study is to determine the discharge test in individuals with				
(16) Technical Approach: Patients over the age of 60 years without thyroid disease by history, physical examination and lab evaluation will be studied. A perchlorate test will be performed in Nuclear Medicine.					
principal investigator; however, t	een made due to inadequate time of he study is thought to still be valid ellow will pick up this protocol and				
Publications and Presentations: No	ene				

(1) Date: 30 Sep 90 (2) Protocol #: 85/174 (3) Status: Completed

(4) Title: Evaluation of Combination Chemotherapy Using High Dose ARA-C in Adult Acute Leukemia and Chronic Granulocytic Leukemia in Blastic Crisis, Phase III SWOG 8326/27

(5) Start Date: 1983

(6) Est Compl Date: 1990

(7) Principal Investigator: (8) Facility: FAMC Thomas Cosgriff, COL, MC

(9) Dept/Svc: MED/Hema/Oncol

(10) Associate Investigators

(11) Key Words: drug therapy

(12) Accumulative MEDCASE:\* (13) Est Accum OMA Cost:\* \*Refer to Unit Summary Sheet of this Report.

(14) a. Date, Latest IRC Review: \_\_\_\_\_\_ b. Review Results: \_\_\_\_\_\_ c. Number of Subjects Enrolled During Reporting Period: \_\_\_\_\_\_ d. Total Number of Subjects Enrolled to Date: \_\_\_\_\_\_\_ e. Note any adverse drug reactions reported to the FDA or sponsor for studying under an FDA-awarded IND. May be continued on a separate sheet, and designated as "(14)e".

(15) Study Objective: The objective is to participate in the SWOG group in the study of adult oncological malignancies.

(16) Technical Approach: See Protocol

(17) Progress: Closed to patient accrual

Publications and Presentations: None

- (1) Date: 30 Sep 90 (2) Protocol #: 86/10X-001 (3) Status: Terminated
- (4) Title: Feasibility Study to Determine if Estrogen and Progesterone Affect in-vitro Growth of Cultured Malignant Melanoma (MM) Cell Lines
- (5) Start Date: 1986 (6) Est Compl Date: 1990
- (7) Principal Investigator: (8) Facility: FAMC Charles F. Ferris, MAJ, MS
- (9) Dept/Svc: MED/Dermatology

(11) Key Words: malignant melanoma receptors estrogen progesterone

- (10) Associate Investigators Donald B. Mercill, DAC Thomas P. O'Barr, DAC Charles F. Ferris, CPT, MS
- (12) Lccumulative MEDCASE:\* (13) Est Accum OMA Cost:\* \*Refer to Unit Summary Sheet of this Report.

(14) a. Date, Latest IRC Review: b. Review Results: c. Number of Subjects Enrolled During Reporting Period:\_\_\_\_\_\_ d. Total Number of Subjects Enrolled to Date: e. Note any adverse drug reactions reported to the FDA or sponsor for

studying under an FDA-awarded IND. May be continued on a separate sheet, and designated as "(14)e".

(15) Study Objective: To determine whether malignant melanoma cell lines previously obtained and stored (frozen) have estrogen and progesterone receptors. If receptors can be identified, then a full scale protocol can be undertaken to determine if estrogen and progesterone have an effect on cell growth.

(16) Technical Approach: Malignant melanoma cells lines currently stored in the Cell Physiology Service will be grown to confluence. Specific binding will be characterized utilizing a dextran-coated charcoal technique.

(17) Progress: The feasibility study did not support the original hypothesis.

(1) Date: 30 Sep 90 (2) Protocol #: 86/103 (3) Status: Completed

(4) Title: Evaluation of Low Dose Ara-C versus Supportive Therapy Alone in the Treatment of Myelodysplastic Syndromes (ECOG EST 4483) SWOG #8592

(5) Start Date: 1985 (6) Est Compl Date: Indefinite

(7) Principal Investigator: (8) Facility: FAMC Thomas Cosgriff, COL, MC

(9) Dept/Svc: MED/Hema/Oncol (10) Associate Investigators

(11) Key Words: drug therapy

(12) Accumulative MEDCASE:\* (13) Est Accum OMA Cost:\* \*Refer to Unit Summary Sheet of this Report.

(14) a. Date, Latest IRC Review: \_\_\_\_\_\_ b. Review Results: \_\_\_\_\_\_ c. Number of Subjects Enrolled During Reporting Period: \_\_\_\_\_\_ d. Total Number of Subjects Enrolled to Date: \_\_\_\_\_\_ e. Note any adverse drug reactions reported to the FDA or sponsor for studying under an FDA-awarded IND. May be continued on a separate sheet, and designated as "(14)e".

(15) Study Objective: To participate in the SWOG group in the study of adult oncological malignancies.

(16) Technical Approach: See Protocol

(17) Progress: Closed to patient accrual.

FAMC A.P.R. (RCS MED 300) Dctail Summary Sheet (HSCR 40-23 as amended) (2) Protocol #: 86/107A (3) Status: Ongoing 30 Sep 90 Date: (1)Title: In-Vitro Drug Sensitivity Utilizing the Guinea Pig Airway (4)Smooth Muscle Model (5) Start Date: 1986 (6) Est Compl Date: 1991 (8) Facility: FAMC (7) Principal Investigator: T. Ray Vaughan, MAJ, MC (9) Dept/Svc: MED/Allergy (10) Associate Investigators (11) Key Words: Anthony R. Henry, LTC, MC drug sensitivity Michael A. O'Connell (12) Accumulative MEDCASE:\* (13) Est Accum OMA Cost:\* \*Refer to Unit Summary Sheet of this Report. (14) a. Date, Latest IRC Review: b. Review Results: c. Number of Subjects Enrolled During Reporting Period: d. Total Number of Subjects Enrolled to Date:\_ 47-60 Guinea PIgs

e. Note any adverse drug reactions reported to the FDA or sponsor for studying under an FDA-awarded IND. May be continued on a separate sheet, and designated as "(14)e". None

(15) Study Objective: We have previously demonstrated in the guinea pig tracheal model the development of subsensitivity to beta-adrenergic agonists. It would now be useful to have an animal model in which we can safely study the pharmacodynamic interactions involved in betaadrenergic blocker induced bronchoconstriction. Specifically, it will be important to determine the direct effects of beta-adrenergic blockers on tracheal smooth muscle prior to histamine-induced tracheal constriction. Then, it will be important to determine the effects of beta-adrenergic agonists and anticholinergics on beta-adrenergic blocker induced tracheal constriction.

(16) Technical Approach: In-vitro blockade of beta-adrenergic receptors of the guinea pig trachea will be achieved after the guinea pig tracheas have been excised, divided into segments, and placed into tissue chambers under physiologic conditions. Subsequently, the effects of beta-adrenergic blockers will be studied before and after the induction of tracheal smooth muscle contraction by histamine. Finally, the effects of beta-adrenergic agonists and anticholinergics on the betaadrenergic blocker induced tracheal smooth muscle constriction will be studied. CONTINUATION SHEET, FY 90, ANNUAL PROGRESS REPORT Protocol #: 86/107

(17) Progress: (a) Propranolol (10-4M) causes no significant tracheal smooth muscle contraction. (b) Pretreatment with propranolol potentiates histamine-induced tracheal smooth muscle contraction. (c) Pretreatment with propranolol attentuates albuterol reversal of histamine-induced smooth muscle contraction. (d) We have established an in-vitro model with which we can safely study the pharmacodynamic interactions involved in beta-blocker potentiated bronchoconstriction. (e) Atropine methylnitrate causes no significant reversal of the histamine-induced tracheal smooth muscle contraction during the observation period (5-10 minutes). (f) Atropine sulfate causes reversal of the histamine-induced tracheal smooth muscle contraction.  $(\alpha)$ Propranolol (10-6M) causes no significant tracheal smooth muscle (h) Pretreatment with propranolol (10-6M) appears to contraction. potentiate histamine-induced tracheal smooth muscle contraction. (i) Both q & h are important because of 10-6M propranolol reflects reported tissue concentrations of propranolol in the lung.

Presentations: American College of Allergist National Meeting. 1986; Hugh Mahon Lectureship Award Competition (1st place award in lab category and grand prize award) FAMC, 1989. Aspen Allergy Conference Regional Meeting, 1989. American College of Allergy & Immunology National Meeting, 1989. American Academy of Allergy & Immunology 1990. Harold S. Nelson Symposium, FAMC 1990. Aspen Allergy Conference, Aspen, CO 1990. 1st Place Lab Category HMLAC 1990.

Publications: Ann. All. 56:117-119, 1986.

FAMC A.P.R. (RCS MED 300) Detail Summary Sheet (HSCR 40-23 as amended) (2) Protocol #: 86/109 (3) Status: Ongoing  $\overline{(1)}$ Date: 30 Sep 90 Title: The Effect of INH and Combination INH-Rifampin Therapy on (4) Calcium and Vitamin D Metabolism (6) Est Compl Date: 1991 (5) Start Date: 1986 (8) Facility: (7) Principal Investigator: FAMC John Merenich, MAJ, MC (9) Dept/Svc: MED/Endocrine (10) Associate Investigators Gerald S. Kidd, LTC, MC (11) Key Words: Michael E. Perry, COL, MC calcium Michael T. McDermott, MAJ, MC vitamin D rifampin Fred Negron, CPT, MC vitamin D deficiency Peter Blue, LTC, MC (12) Accumulative MEDCASE:\* (13) Est Accum OMA Cost:\* \*Refer to Unit Summary Sheet of this Report. (14) a. Date, Latest IRC Review: b. Review Results: c. Number of Subjects Enrolled During Reporting Period: \_\_\_\_0\_ d. Total Number of Subjects Enrolled to Date: e. Note any adverse drug reactions reported to the FDA or sponsor for studying under an FDA-awarded IND. May be continued on a separate sheet, and designated as "(14)e". None (15) Study Objective: The purpose of this study is to see if INH therapy alters vitamin D and/or calcium metabolism in a significant manner. This may then lead to further evaluation to determine if patients would benefit from vit D or calcium supplementation while receiving INH therapy. (16) Technical Approach: Ten to 20 patients will be begun on INH therapy for their recent PPD conversion. Determinations of Vit D (25-OH, 1,25-OH), serum calcium, PTH, 24-hour urine calcium and SMA-18 are drawn at baseline, 2 weeks, 6 and 9 months. Bone densitometry is obtained before and after therapy. (17) Progress: Seven patients have been entered in the study as of this date. No progress made concerning patients. The following events and progress has been made: 1) Protocol approved in November at Eisenhower

Publications and Presentations: None

Medicine, for recruiting patients.

77

AMC (Dr. Asp); 2) A plan has been set up with LTC Criswell, Preventive

(1) Date: 30 Sep 90 (2) Protocol #: 86/114 (3) Status: Ongoing

(4) Title: Natural History of HTLV-1 Infection and Disease in a United States Military Community

(5) Start Date: 1986 (6) Est Compl Date: 1992

(7) Principal Investigator: Gates, Robert H. LTC, MC (8) Facility: FAMC

(9) Dept/Svc: DCI

(11) Key Words: HIV virus (10) Associate Investigators Leo A. Andron, LTC, MS Roland N. Hannon, PA-C, CW3(RET) Jefferey Casserly, PA-C, CW3(RET) Shannon M. Harrison, LTC, MC William R. Byrne, LTC, MC

(12) Accumulative MEDCASE:\* (13) Est Accum OMA Cost:\* \*Refer to Unit Summary Sheet of this Report.

(14) a. Date, Latest IRC Review: Jan 90 b. Review Results: Ongoing\_
c. Number of Subjects Enrolled During Reporting Period: 100\_\_\_\_\_\_
d. Total Number of Subjects Enrolled to Date: 550
e. Note any adverse drug reactions reported to the FDA or sponsor for
studying under an FDA-awarded IND. May be continued on a separate
sheet, and designated as "(14)e". None

(15) Study Objective: To develop an accurate, thorough understanding of the pattern of disease progression and clinical course in individuals with documented HIV infection within the general military population including active duty, dependents, and retirees. This will provide critical information for clinical and administrative management of patients.

(16) Technical Approach: Collect data on all patients who are required to be stagged by DA directives and any who request stagging.

(17) Progress: No changes except as noted for emendments in the protocol.

FAMC	A.P.R.	(RCS	MED 300	) Detail	Summary	Sheet	(HSCR	40-23 a	s amended)
(1)	Date:	30 S	ep 90	(2) Proto	ocol #:	86/118	(3)	Status:	Completed
(4)	Title: SWOG #1	Supe		vs. No Ma Bladder (		nce BCG	Immun	otherap	y of
(5)	Start Da	ate:	1985		(6)	Est Comp	pl Dat	e: 1990	<u> </u>
	Principa Thomas				(8)	Facility	Y: FA	MC	
	Dept/Svo Key Wo chemoti	rds:		Oncol	(10)	Associa	ate In	vestiga	tors
(12)				SE:* mary Sheet				A Cost:	*
<pre>(14) a. Date, Latest IRC Review: b. Review Results: c. Number of Subjects Enrolled During Reporting Period: d. Total Number of Subjects Enrolled to Date: e. Note any adverse drug reactions reported to the FDA or sponsor for studying under an FDA-awarded IND. May be continued on a separate sheet, and designated as "(14)e".</pre>									
				o particip nancies.	pate in	the SWG	DG gro	oup in the	he study of
(16)	Techni	cal A	pproach	: See Pro	otocol				
(17)	(17) Progress: Closed to patient accrual.								

Publications and Presentations: None

- (1) Date: 30 Sep 90 (2) Protocol #: 86/119 (3) Status: Completed
- (4) Title: Randomized Comparison of Cisplatin 3 5-Fluorouracil vs. CBDCA + 5-Fluorouracil vs. Methotresate in Advanced Squamous Cell Carcinoma of the Head and Neck, Fluor III SWOG #8514
- (5) Start Date: 1986 (6) Est Compl Date: 1990
- (7) Principal Investigator: (8) Facility: FAMC Thomas Cosgriff, COL, MC
- (9) Dept/Svc: MED/Hema/Oncol (10) Associate Investigators
- (11) Key Words: drug therapy

(12) Accumulative MEDCASE:\* (13) Est Accum OMA Cost:\* \*Refer to Unit Summary Sheet of this Report.

(14) a. Date, Latest IRC Review: \_\_\_\_\_\_ b. Review Results: \_\_\_\_\_\_ c. Number of Subjects Enrolled During Reporting Period: \_\_\_\_\_\_ d. Total Number of Subjects Enrolled to Date: \_\_\_\_\_\_ e. Note any adverse drug reactions reported to the FDA or sponsor for studying under an FDA-awarded IND. May be continued on a separate sheet, and designated as "(14)e".

(15) Study Objective: To participate in the SWOG group in the study of adult oncological malignancies.

(16) Technical Approach: See protocol.

(17) Progress: Closed to patient accrual.

(1) Date: 30 Sep 90 (2) Protocol #: 86/120 (3) Status: Ongoing

(4) Title: A Phase II Comparison of CHOP versus m-BACOD versus ProMaCE-CytaBOM versus MACOP-B in Patients with Intermediate or High Grade Non-Hodgkin's Lymphoma SWOG #8516

- (5) Start Date: 1986 (6) Est Compl Date: Indefinite
- (7) Principal Investigator: (8) Facility: FAMC Thomas Cosgriff, COL, MC
- (9) Dept/Svc: MED/Hema/Oncol

(10) Associate Investigators

(11) Key Words: drug therapy

(12) Accumulative MEDCASE:\* (13) Est Accum OMA Cost:\*
 \*Refer to Unit Summary Sheet of this Report.

(14) a. Date, Latest IRC Review: \_\_\_\_\_\_b. Review Results: \_\_\_\_\_c. Number of Subjects Enrolled During Reporting Period: \_\_\_\_\_0\_\_\_\_d. Total Number of Subjects Enrolled to Date: \_\_\_\_\_2 e. Note any adverse drug reactions reported to the FDA or sponsor for studying under an FDA-awarded IND. May be continued on a separate sheet, and designated as "(14)e".

(15) Study Objective: To participate in the SWOG group in the study of adult oncological malignancies.

(16) Technical Approach: See Protocol

(17) Progress: Ongoing

- (1) Date: 30 Sep 90 (2) Protocol #: 86/123 (3) Status: Completed
- (4) Title: Phase II Evaluation of Methyl-Glyoxal Bid-Gdanylhydrazone (MGBG) in Patients with Advanced Bladder Cancer SWOG #8519

(5) Start Date:

(6) Est Compl Date: 1990

(7) Principal Investigator: (8) Facility: DAME Thomas Cosgriff, COL, MC

(9) Dept/Svc: MED/Hema/Oncol (10) Associate Investigators

(11) Key Words: drug therapy

(12) Accumulative MEDCASE:\* (13) Est Accum OMA Cost:\*
 \*Refer to Unit Summary Sheet of this Report.

(14) a. Date, Latest IRC Review: b. Review Results:
c. Number of Subjects Enrolled During Reporting Period:
d. Total Number of Subjects Enrolled to Date:
e. Note any adverse drug reactions reported to the FDA or sponsor for studying under an FDA-awarded IND. May be continued on a scy rate sheet, and designated as "(14)e".

(15) Study Objective: To participate in the SROG group in the study of adult oncological malignancies.

(16) Technical Approach: See Protocol

(17) Progress: Closed to accrual.

FAMC A.P.R. (RCS MED 300) Detail Summary Sheet (HSCR 40-23 as amended) Protocol #: 86/124 (3) Status: Completea  $\overline{(1)}$ Date: 30 Sep 90 (2) Title: Treatment of Limited Small Cell Lung Cancer with Concurrent (4) Chemotherapy, Radiotherapy and Intensification with High Dose Cyclophosphamide SWOG #8573 (6) Est Compl Date: 1990 (5) Start Date: 1985 (8) Facility: (7) Principal Investigator: FAMC Thomas Cosgriff, COL, MC (9) Dept/Svc: MED/Hema/Oncol (10) Associate Investigators (11) Key Words: drug therapy (12) Accumulative MEDCASE:\* (13) Est Accum OMA Cost:\* \*Refer to Unit Summary Sheet of this Report. (14) a. Date, Latest IRC Review: b. Review Results: c. Number of Subjects Enrolled During Reporting Period: d. Total Number of Subjects Enrolled to Date: e. Note any adverse drug reactions reported to the FDA or sponsor for studying under an FDA-awarded IND. May be continued on a separate sheet, and designated as "(14)e". (15) Study Objective: To participate in the SWOG group in the study of adult oncological malignancies. (16) Technical Approach: See Protocol

(17) Progress: Closed to accrual.

Publications and Presentations: None

FAMC A.P.R. (RCS MED 300) Detail Summary Sheet (HDTR 40-23 content of a

(1) Date: 30 Sep 90 (2) Protocol #: 86/126 (3) Statistical indication

(4) Title: A Prospective Randomized Trial to Determine the product of Surgical Resection of Residual Disease Pollowing Response of Small Cell Lung Cancer to Combination Chemotherapy LCSG #832

(5) Start Date:

(6) Est Compl Date:

(7) Principal Investigator: (8) Facility: FAMC Thomas Cosgriff, COL, MC

(9) Dept, Svc: MED/Hema/Oncol (10) Associate Investig.

(11) Key Words: drug therapy

(12) Accumulative MEDCASE:\* (13) Est Accum Charlet \* \*Refer to Unit Summary Sheet of this Report.

(14) a. Date, Latest IRC Review: b. Review Kesnetta
c. Number of Subjects Enrolled During Reporting Formation
d. Total Number of Subjects Enrolled to Date:
e. Note any adverse drug reactions reported to the .DA or openations
studying under an FDA-awarded IND. May be to the studying under as "(14)e".

(15) Study Objective: To participate in the LOSG TATE AND A

(16) Technical Approach: See Protocol

(17) Progress: Terminated

Publications and Presentations: None

(1) Date: 30 Sep 90 (2) Protocol #: 86/128 (3) Status: Terminated

(4) Title: A Clinical Trial in Patients with Stage II and III Completely Resected Non-Small Cancer of the Lung Comparing Chemotherapy vs. No Therapy Following Surgery LCSG #853

- (5) Start Date: (6) Est Compl Date:
- (7) Principal Investigator: (8) Facility: FAMC Thomas Cosgriff, COL, MC
- (9) Dept/Svc: MED/Hema/Oncol (10) Associate Investigators

(11) Key Words: drug therapy

(12) Accumulative MEDCASE:\* (13) Est Accum OMA Cost:\*
 \*Refer to Unit Summary Sheet of this Report.

(14) a. Date, Latest IRC Review: \_\_\_\_\_ b. Review Results:\_\_\_\_\_ c. Number of Subjects Enrolled During Reporting Period:

d. Total Number of Subjects Enrolled to Date:

e. Note any adverse drug reactions reported to the FDA or sponsor for studying under an FDA-awarded IND. May be continued on a separate sheet, and designated as "(14)e".

(15) Study Objective: To participate in the LCSG group protocols.

(16) Technical Approach: See Protocol

(17) Progress: Terminated

(1) Date: 30 Sep 90 (2) Protocol #: 86/132A (3) Statues is matched

(4) Title: The Effect of Theophylline on Calvium and Vitarian of Metabolism in Male Sprague-Dawley Rats

(5) Start Date:

(6) Est Compl Date: 1988

- (7) Principal Investigator: (8) Facility: FAMC Edwin J. Fortenberry, CPT, MC Michael T. McDermott, MAJ, MC
- (9) Dept/Svc: MED/Endocrinology

(10) Associate Investigators Gerald S. Kidd, CDL, MC

- (11) Key Words: theophylline vitamin D calcium
- (12) Accumulative MEDCASE:\* (13) Est Accum OMA Cost:\* \*Refer to Unit Summary Sheet of this Report.

(14) a. Date, Latest IRC Review: b. Review Results: c. Number of Subjects Enrolled During Reporting Period: 49 make rats d. Total Number of Subjects Enrolled to Date: 10 make rate e. Note any adverse drug reactions reported to the FDA or sponsor for studies conducted under an FDA-awarded IND. Hay to continued on a separate sheet, and designated as "(14)e".

(15) Study Objective: The objectives of the description to the Settemine the effect of chronic theophylline administration of chronic theophylline administration of chronic theophylline in statement of the set of the set

(16) Technical Approach: Theophylline (NeW1) or calline (NeW1) are subministered by continuous infusion with an Azzah period brack for a period of 4 weeks. After 2 1/2 weeks, measurements are made of 24 hour calcium intake, urine calcium, and fecal calcium excretion and overall calcium balance is calculated. After 4 weeks, the rats are socrificed and serum calcium PTH, 25 (OH) Vitamin D and 1,25 (OH)2 vitamin D are measured. The rats are ashed for determination of total body calcium CONTINUATION SHEET, FY 90, ANNUAL PROGRESS REPORT Protocol #: 86/132A

(17) Progress: All animals have been studied. Chronic theophylline incresed urinary calcium excretin and decreased 25 (OH) vitamin D levels.

Presentations:

(1) McDermott MT, Fortenbery EJ, Duncan WE. Theophylline alters vitamin D and calcium metabolism in rats. 10th Annual Scientific Meeting, American Society for Bone and Mineral Research, New Orleans, La, 1988.

## Publications:

(1) McDermott MT, Fortenbery EJ, Duncan WE: Theophylline alters vitamin D and calcium metabolism in rats. J Bone Min Res 3(Suppl. 1): 5115 (188A)

(2) Fortenbery EJ, McDermott MT, Duncan WE: The effect of theophylline on calcium metabolism and circulating vitamin D metabolites. J Bone Min Res 5:321-4, 1990.

(1) Date: 30 Sep 90 (2) Protocol #: 87/102 (3) Status: Terminated

(4) Title: Anti-Histone Antibody Production in Procainamide Associated Drug-Induced Lupus Erythematosus: Association of Serologic Patterns and Lymphocyte Subsets

(5) Start Date: 1987

(6) Est Compl Date: 1989

(10) Associate Investigators

Peter A. Andersen, LTC, MC

West, Sterling, LTC, MC

(7) Principal Investigator: (8) Facility: FAMC James D. Singleton, MAJ, MC

(9) Dept/Svc: MED/Rheumatology

- (11) Key Words: procainamide drug-induced lupus histones
- (12) Accumulative MEDCASE:\* (13) Est Accum OMA Cost:\* \*Refer to Unit Summary Sheet of this Report.

(14) a. Date, Latest IRC Review: \_\_\_\_\_\_b. Review Results: \_\_\_\_\_\_ c. Number of Subjects Enrolled During Reporting Period: \_\_\_\_\_0 d. Total Number of Subjects Enrolled to Date: \_\_\_\_\_\_19\_\_\_\_ e. Note any adverse drug reactions reported to the FDA or sponsor for studies conducted under an FDA-awarded IND. May be continued on a separate sheet, and designated as "(14)e". None

(15) Study Objective: There are two study objectives: a) to survey the population of patients receiving procainamide to determine baseline data and b) to evaluate a subgroup of patients chosen randomly from patient populations determind by amount of drug administered, serologic status, and the presence of symptomatology.

(16) Technical Approach: Autoantibodies are one of the hallmarks of SLE yet mechanisms of their production and their pathogenetic import remain unclear. Drug-induced lupus makes feasible the investigation of potential early immunologic abnormalities which would lead to autoantibody production. Demographic, clinical and serologic data will be obtained on patients taking procainamide. Selected patients will, additionally, have T-cell and B-cell lymphocyte studies and be followed serially to

CONTINUATION SHEET, FY 90, ANNUAL PROGRESS REPORT Protocol #: 87/102

discover correlates, if any, in studied parameters.

(17) Progress: Although only 19 patients have been enrolled in the study and baseline data obtained, approximately 110 individuals receiving procainamide have been identified. Very few patients could be contacted; an inorginate number of those enrolled were lost to followup due to death or unwillingness to continue in the study.

(1) Date: 30 Sep 90 (2) Protocol #: 87/103 (3) Status: Ongoing

(4) Title: Identification of Those at Risk for Osteoporotic Fractures by a Non-Invasive Measurement

(5) Start Date: 1987 (6) Est Compl Date: June 1990

(7) Principal Investigator: (8) Facility: FAMC Michael T. McDermott, LTC, MC

(9) Dept/Svc: MED/Endocrine (10) Associate Investigators Gerald Kidd, COL, MC

(11) Key Words: osteoporosis hip fractures

(12) Accumulative MEDCASE:\* (13) Est Accum OMA Cost:\* \*Refer to Unit Summary Sheet of this Report.

(14) a. Date, Latest IRC Review: \_\_\_\_\_\_b. Review Results: \_\_\_\_\_\_ c. Number of Subjects Enrolled During Reporting Period: \_\_\_\_25\_\_\_\_ d. Total Number of Subjects Enrolled to Date: \_\_\_\_\_70\_\_\_\_ e. Note any adverse drug reactions reported to the FDA or sponsor for studying under an FDA-awarded IND. May be continued on a separate sheet, and designated as "(14)e".

(15) Study Objective: To evaluate possible risk factors for osteoporosis by comparing hip fracture patients and matched controls for bone density, calcium intake, smoking, medications, mental status, visual acuity, vitamin D leves and exercise history.

(16) Technical Approach: Hip fracture patients, within 5 days of fracture, and normal matched controls will have measurement of bone density at 3 sites in the unaffected hip and in the spine by dual photon absorptiometry and in the non-dominat midradius by single photon absorptiometry. All subjects will have a history and physical examination to include dietary and exercise history. Twenty subjects from each group will have visual acuity and 25-hydroxy vitamin D levels evaluated. CONTINUATION SHEET, FY 90, ANNUAL PROGRESS REPORT Protocol #87/103

(17) Progress: Patients with hip fractures had significantly reduced bone density in the hip and lumbar spine and significantly lower calcium intakes. No further progress. The manuscript has been submitted for publication.

**Presentations:** 

(1) McDermott MT, Perloff KG, Kidd GS: Risk factors for osteoporotic hip fractures. Presented: 10th Annual Scientific Meeting, American Society for Bone and Mineral Research, New Orleans, La, 1988.

Publications:

(1) Perloff JJ, McDermott MT, Perloff KG, Kidd GS: Risk factors for osteoporotic hip fractures. J Bone Min Res 3(Suppl. 1):587(73A), 1988, (Abstract).

(2) Perloff JJ, McDermott MT, Perloff KG, Blue PW, Enzenhauer R, Seik E, Chantelois A, Dolbow A, Kidd GS: Risk factors for osteoporotic hip fractures (Submitted for publication).

(1) Date: 30 Sep 90 (2) Protocol #: 87/104 (3) Status: Ongoing

(4) Title: A Randomized Investiation of HIgh-Dose Versus Standard Dose Cytosine Abarinoside with Daunorubicin in Patients with Acute Non-Lymphocytic Leukemia, Phase III SWOG 8600

(5) Start Date: (6) Est Compl Date: 1990

(7) Principal Investigator: (8) Facility: Thomas Cosgriff, COL, MC

(9) Dept/Svc: MED/Hema/Oncol

(10) Associate Investigators

FAMC

(11) Key Words: drug therapy

(12) Accumulative MEDCASE:\* (13) Est Accum OMA Cost:\* \*Refer to Unit Summary Sheet of this Report.

(14) a. Date, Latest IRC Review: \_\_\_\_\_\_ b. Review Results: \_\_\_\_\_\_ c. Number of Subjects Enrolled During Reporting Period: \_\_\_\_\_\_ d. Total Number of Subjects Enrolled to Date: \_\_\_\_\_\_0 e. Note any adverse drug reactions reported to the FDA or sponsor for studies conducted under an FDA-awarded IND. May be continued on a separate sheet, and designated as "(14)e".

(15) Study Objective: The objective is to participate in the SWOG group in the study of adult oncological malignancies.

(16) Technical Approach: See Protocol

(17) Progress: Ongoing

Publications and Presentations: None

(1) Date: 30 Sep 90 (2) Protocol #: 87/105 (3) Status: Completed						
(4) Title: Pre-operative Cimetidine Therapy in Patients Undergoing Parathyroid Exploration: Efficacy and Mechanisms of Action						
(5) Start Date: 1987 (6) Est Compl Date: 1989						
<pre>(7) Principal Investigator: (8) Facility: FAMC John A. Merenich CPT, MC Jeffrey R. Clark, COL, MC</pre>						
(9) Dept/Svc: MED/Endocrine Svc (10) Associate Investigators Michael T. McDermott, MC						
(11) Key Words:William J. Georgitis, MAJ, MChyperparathyroidismArnold A. Asp, MAJ, MCpostoperative hypocalcemiaGerald S. Kidd, COL, MC						
<pre>(12) Accumulative MEDCASE:* (13) Est Accum OMA Cost:*  *Refer to Unit Summary Sheet of this Report.</pre>						
c. Number of Subjects Enrolled During Reporting Period: 20 d. Total Number of Subjects Enrolled to Date: 20 e. Note any adverse drug reactions reported to the FDA or sponsor for studies conducted under an FDA-awarded IND. May be continued on a separate sheet, and designated as "(14)e"Last year one patient developed moderate elevations of liver function tests. She was com- pletely asymptomatic, but her parathyroid surgery was postponed (until her tests returned to normal) and she was dropped from the study. She has subsequently undergone surgery without complications and LFT's remain normal. This year, none of the new patients experienced any com- plications.						
(15) Study Objective: To determine whether or not pre-operative cimetidine therapy can reduce the incidence of post-operative hypocal-cemia in patients undergoing parathyroid explorative surgery.						
(16) Technical Approach: Patients are given placebo or cimetidine for 10 days prior to their surgery in a double-blind fashion. Calcium and its regulatory hormones are monitored before and after surgery to see if cimetidine favorably alters calcium homeostasis.						
(17) Progress: Completed. All but one subject undergoing parathyroid exploration agreed to participate.						
Publications: Abstract submitted to 1990 Endocrine Meeting.						
Presentations: None						
93						

FAMC	A.P.R.	(RC	S MED	300)	Detai	l Summ	nary	Sheet	: (H	SCR	40-2	23 a	s ar	nende	d)
(1)	Date:	30	Sep 9	90 (	(2) Pro	otocol	#:	87/11	1	(3)	Stat	us:	Ong	going	
(4)	Title:			pectiv fectio	ve Doul	ole Bl	ind	Study	of	Zid	lovud	line	in	Earl	y (
(5)	Start Da	ate:	31 (	Oct 87	7	(	6) E	st Co	mpl	Dat	e: 1	991	, 00	ct	
(7)	Principa Shannon					(		acili enver	_			losp	ita	ls	
(9)	Dept/Svo	c:	DCI				(10)	Asso	ciat	te I	nves	stig	ato	rs	
(11)	Key Wor ZDV asympto			IV				R.N. Leo A Rober	ndro	on, İ	LTC,	MS		MC	

## (12) Accumulative MEDCASE:\* (13) Est Accum OMA Cost:\* \*Refer to Unit Summary Sheet of this Report. (Fenced HSC/HIV monies & P6 MED R&D Grant renewed for FY 90 & 91

(14) a. Date, Latest IRC Review: Feb 90 b. Review Results: Ongoing \_\_\_\_\_\_ c. Number of Subjects Enrolled During Reporting Period: \_\_\_\_\_\_\_none d. Total Number of Subjects Enrolled to Date: \_\_\_\_\_\_66 & 1500 DH&H\_\_\_\_\_\_ e. Note any adverse drug reactions reported to the FDA or sponsor for studies conducted under an FDA-awarded IND. May be continued on a separate sheet, and designated as "(14)e". (1 RBC aplasia; 4 granulocytopenia; 6 thrombocytopenia; 1 severe nausea and vomiting; none off study).

(15) Study Objective: To look for efficacy and toxicity in terms of difference in natural history of DoD class 2 through early 5, HIV infected individuals given zidovudine at 200mg every 6 hours, 1/2 started 87, 88, 1/2 started 15 Aug 90.

(16) Technical Approach: 16 study endpoints/78 withdrawals: misentries, 1 for toxicity.

(17) Progress: Protocol was closed 1 February 1989. 110 patients still on study.

Publications and Presentations: (a) 3 abstracts; International HIV Meeting, San Francisco, CA, Jun 90; (b) 2 presentations; WRAIR Retrovirology Seminar, Sep 88, Sep 89; (c) 1 presentation; US Army HIV symposium, Dallas, TX 28 Jan 90 - 2 Feb 90.

(1)	Date:	30 Sep 90	(2) Pro	tocol #:	87/112	(3) S	tatus:	Ongoing
(4)		(PTOG-85-01) Esophasgus: Combination III Intergre	Compari of Radi	ng Radia	tion as a	Single	Modali	ty to the
	SWOG-85	98						
(5)	Start D	ate:	<u></u>	(6)	Est Compl	Date:	1990	
(7)		al Investiga Cosgriff, CO		(8)	Facility:	FAMC		
		c: MED/Hema/	Oncol	(10)	Associat	e Inve	stigato	rs
(11)	) Key Wo drug t							
(12)		lative MEDCAS to Unit Sum		(13) et of th	Est Accu nis Report	m OMA	Cost:*	
c. N d. 1 e. N stud	Number o: Cotal Nur Note any lies con	e, Latest IRC f Subjects En mber of Subje adverse dru ducted under eet, and des	rolled E cts Enro g reacti an FDA-	During Re Diled to Lons rep awarded	porting F Date: orted to IND. May	eriod:	0 or sp	onsor for
(15) in t	Study the stud	Objective: Th y of adult or	ne object ncologic	tive is al malig	to partici nancies.	ipate i	n the S	WOG group
(16)	Techni	cal Approach:	See P	rotocol				
(17)	Progre	ss: Ongoing	J					
Pub]	ication	s and Present	ations:	None				

(1) Date: 30 Sep 90 (2) Protocol #: 87/113 (3) Status: Completed

(4) Title: A Phase II Randomized Trial of Combination Therapy for Multiple Myeloma: Comparison of (1) VMCP/VBAP to VAD or VMCPP/VBAPP for Induction, (2) Alpha-2b Interferon or No Therapy for Maintenance; and (3) Alpha -2b Interferon + Dexamethasone for Incomplete or Nonresponders

SWOG 8624

(5) Start Date: (6) Est Compl Date: Indefinite

FAMC

(7) Principal Investigator: (8) Facility: Thomas Cosgriff, COL, MC

(9) Dept/Svc: MED/Hema/Oncol (10) Associate Investigators

(11) Key Words: drug therapy

(12) Accumulative MEDCASE:\* (13) Est Accum OMA Cost:\*
 \*Refer to Unit Summary Sheet of this Report.

(14) a. Date, Latest IRC Review: \_\_\_\_\_\_b. Review Results: \_\_\_\_\_\_ c. Number of Subjects Enrolled During Reporting Period: \_\_\_\_\_\_1 d. Total Number of Subjects Enrolled to Date: \_\_\_\_\_\_1 e. Note any adverse drug reactions reported to the FDA or sponsor for studies conducted under an FDA-awarded IND. May be continued on a separate sheet, and designated as "(14)e".

(15) Study Objective: The objective is to participate in the SWOG group in the study of adult oncological malignancies.

(16) Technical Approach: See Protocol

(17) Progress: Completed

FAMC A.P.R. (RCS MED 300) Detail Summary Sheet (HSCR 40-23 as amended)
(1) Date: 30 Sep 90 (2) Protocol #: 87/114 (3) Status: Ongoing
(4) Title: Patient Evaluation of Physicians' Humanistic Qualities

(5) Start Date:

(6) Est Compl Date: 1992

- (7) Principal Investigator: (8) Facility: FAMC Michael J. Weaver, COL, MC
- (9) Dept/Svc: MED/Gen. Med Svc. (10) Associate Investigators Cathy L. Ow, CPT, MC
- (11) Key Words: humanistic qualities medical residents
- (12) Accumulative MEDCASE:\* (13) Est Accum OMA Cost:\* \*Refer to Unit Summary Sheet of this Report.

(14) a. Date, Latest IRC Review: \_\_\_\_\_5/90\_\_\_ b. Review Results: \_\_\_\_\_\_ c. Number of Subjects Enrolled During Reporting Period: \_\_\_\_\_\_ d. Total Number of Subjects Enrolled to Date: \_\_\_\_\_\_12\_\_\_\_ e. Note any adverse drug reactions reported to the FDA or sponsor for studies conducted under an FDA-awarded IND. May be continued on a separate sheet, and designated as "(14)e".

(15) Study Objective: a) to determine what behaviors are c. sideled by patients to be important markers of humanistic qualities in their physicians; b) to develop and test a questionnarie for a patient to rate the humanistic qualities of their own physician, and (c) to determine whether feedback, based on their own paients' ratings, can result in a change in physicians' humanistic behaviors.

(16) Technical Approach: The study consists of three phases: (a) openended interviews with patients to elicit important physicians' humanistic behaviors; (b) development and testing of a questionnaire from the responses generated in Phase a, and (c) we will give back feedback to physicians, based on their own patients'evaluation of their humanistic behaviors, using the questinnaire developed, and measure whether there is any change on a repeat questionnaire, post-feedback.

(17) Progress: Data analysis completed for 1st version of questionaire. Questionaire is being revised for 2nd version to be tested on larger number of interns and residents.



CONTINUATION SHEET, FY 90, ANNUAL PROGRESS REPORT Protocol #:87/114

## Publications:

Weaver MJ, Ow CL, Walker DJ and Degenhardt EF: Evaluation of Residents Humanistic Qualities by Patients and Attending Physicians (Abstract Submitted)

**Presentations:** 

Ow C, Weaver M, Walker D, Degenhardt E: Patient Evaluation of Physicians Humanistic Qualities. (Accepted for presentation at Army Regional LAP meeting, October 1989).

Weaver MJ, Ow CL, Walker DJ, Degenhardt EF: Evaluation of resident's humanistic qualities by patients and attending physicians. Presented at 5th Biennial Symposium for Teaching Internal Medicine, Boston, MA Nov. 1989.

(1) Date: 30 Sep 90 (2) Protocol #: 87/115 (3) Status: Terminated

(4) Title: Double Blind, Multicenter, Placebo Controlled Clinical Trial to Evaluate the Efficacy and Safety of HA-1A Human Monoclonal Antibody in Patients with Severe Gram-Negative Sepsis/Gram-Negative Septic Shock

(5) Start Date: (6) Est Compl Date: 1990

(7) Principal Investigator: (8) Facility: FAMC Richard Winn, LTC, USAF, MC

(9) Dept/Svc: MED/Pul Dis Svc.

(10) Associate Investigators Shannon M. Harrison, LTC, MC Robert H. Gates, MAJ, MC

- (11) Key Words: gram negative shock gram negative spesis monoclonal antibody HA-1A monoclonal antibody
- (12) Accumulative MEDCASE:\* (13) Est Accum OMA Cost:\* \*Refer to Unit Summary Sheet of this Report.

(14) a. Date, Latest IRC Review: \_\_\_\_\_\_ b. Review Results: \_\_\_\_\_\_ c. Number of Subjects Enrolled During Reporting Period: \_\_\_\_\_\_ d. Total Number of Subjects Enrolled to Date: \_\_\_\_\_4 e. Note any adverse drug reactions reported to the FDA or sponsor for studies conducted under an FDA-awarded IND. May be continued on a separate sheet, and designated as "(14)e".

(15) Objective: To determine the efficacy of HA-1A monoclonal antibody in reducing the mortality and/or direct morbidity of gram-negative sepsis as compared to a placebo treated control group. To determine the impact that HA-1A has on patient benefit. To determine the impact that HA-1A has on laboratory parameters/clinical signs associated with sepsis. To determine the safety and potential for immunogenicity of HA-1A monoclonal antibody administration in patients presenting with clinical syndrome of gram-negative sepsis.

(16) Technical Approach: Patients with the clinical diagnosis of septic shock or sepsis suspected of being secondary to gram-negative organisms will be treated with one dose of either placebo or HA-1A monoclonal antibody. A comparison of morbidity and mortality between the placebo and HA-1A group will be made to determine efficacy and safety of the drug.

(17) Progress: Enrollment of patients at FAMC is complete. Additional study on specimens and samples will be performed. Terminate study.

Date: 30 Sep 90 (2) Protocol #: 87/116 (3) Status: Ongoing (1)Title: Effect of Iodine Containing Water Purification Tablets (4) on Thyroid Function in Man (5) Start Date: Aug 87 (6) Est Compl Date: (8) Facility: FAMC (7) Principal Investigator: Michael T. McDermott, LTC, MC Gerald S. Kidd, COL, MC (9) Dept/Svc: MED/Encocrinology (10) Associate Investigators John R. Barrett, LTC, MC (11) Key Words: William J. Georgitis, LTC, MC Robert J. Sjoberg, MAJ, MC iodine

John A. Merenich, CPT, MC

Kenneth Simcic, CPT, MC

(12) Accumulative MEDCASE:\* (13) Est Accum OMA Cost:\* \*Refer to Unit Summary Sheet of this Report.

(14) a. Date, Latest IRC Review: \_\_\_6/90 \_\_\_b. Review Results: Ongoing\_\_\_\_c. Number of Subjects Enrolled During Reporting Period: \_\_\_\_\_\_d. Total Number of Subjects Enrolled to Date: \_\_\_\_\_14 \_\_\_\_e. Note any adverse drug reactions reported to the FDA or sponsor for studies conducted under an FDA-awarded IND. May be continued on a separate sheet, and designated as "(14)e".

(15) Study Objective: The objectives of this study are to investigate the effects of iodine containing water purification tablets on thyroid function and job performance in soldiers in a field environment.

(16) Technical Approach: See Protocol

water purification tablets

thyroid function tests

(17) Progress: No progress has been since last FY. The manuscript has been submitted for publication and the reviewers have asked that we measure serum iodine levels. We have been working with Biochemistry Service, DCI, since then to try to develop an assay for serum iodine but have so far been unsuccessful. Alternately we may eventually send them to a commercial lab. We are still trying to get serum iodide measurements.

**Presentations:** Georgitis WJ, McDermott MT. Iodide water purification tablets alter thyroid function in man. Presented: 71st Meeting of the Endocrine Society, Seattle, WA. Endocrinology 124(Suppl):480 (1830A), 1989.

Publications: None

FAMC A.P.R. (RCS MED 300) Detail Summary Sheet (HSCR 40-23 as amended) 30 Sep 90 (2) Protocol #: 67/117 (3) Status: Terminated (1) Date: Analysis of von Willebrand Factor Multimers Before (4) Title: and After Cardiopulmonary Bypass (5) Start Date: 1987 (6) Est Compl Date: 1990 (7) Principal Investigator: (8) Facility: FAMC B. Vishnu V. Reddy, LTC, MC (9) Dept/Svc: Pathology (10) Associate Investigators (11) Key Words:

(12) Accumulative MEDCASE:\* (13) Est Accum OMA Cost:\* \*Refer to Unit Summary Sheet of this Report.

(14) a. Date, Latest IRC Review: Nov b. Review Results: c. Number of Subjects Enrolled During Reporting Period: d. Total Number of Subjects Enrolled to Date: 25 e. Note any adverse drug reactions reported to the FDA or sponsor for studies conducted under an FDA-awarded IND. May be continued on a separate sheet, and designated as "(14)e".

(15) Study Objective: To determine the effect of the cardiopulmonary bypass machine on the multimeric structure of von Willebrand's factor and to provide clinical research experience for FAMC residents and staff.

(16) Technical Approach: See Protocol

(17) Progress: Since the PCS of the original principal investigator no new subjects have been enrolled. Efforts to establish a laboratory method to analyze the multimeric structure of von Willebrand's factor have failed.



- (1) Date: 30 Sep 90 (2) Protocol #: 88/101 (3) Status: Terminated
- (4) Title: Centralized Non-Small Cell Lung Cancer Specimen Repository and DNA/RNA Bank LCSG 871

(5) Start Date:

(6) Est Compl Date:

- (7) Principal Investigator: (8) Facility: FAMC Thomas Cosgriff, COL, MC
- (9) Dept/Svc: MED/Hemo/Oncol Svc (10) Associate Investigators:
- (11) Key Words:
- (12) Accumulative MEDCASE:\* (13) Est Accum OMA Cost:\*
   \*Refer to Unit Summary Sheet of this Report

(14) a. Date, Latest IRC Review: \_\_\_\_\_\_b. Review Results: \_\_\_\_\_\_ c. Number of Subjects Enrolled During Reporting Period: \_\_\_\_\_\_ d. Total Number of Subjects Enrolled to Date: \_\_\_\_\_2 e. Note any adverse drug reactions reported to the FDA or sponsor for studies conducted under an FDA-awarded IND. May be continued on a separate sheet, and designated as "(14)e"

(15) Study Objective: To participate in the LCSG group protocol.

- (16) Technical Approach: See protocol.
- (17) Progress: Terminated
- Publications and Presentations: None

FAMC A.P.R. (RCS MED 300) Detail Summary Sheet (HSCR 40-23 as amended) (2) Protocol #: 88/102 (3) Status: Completed 30 Sep 90 (1)Date: (4) Title: Effect of Chronic Coumadin Therapy on Cortical and Trabecular Bone Density in Man (5) Start Date: (6) Est Compl Date: 1989 (7) Principal Investigator: (8) Facility: FAMC Michael McDermott, LTC, MC (9) Dept/Svc: MED/Endocrine Svc. (10) Associate Investigators Gerald S. Kidd, COL, MC (11) Key Words: Peter Blue, LTC, MC bone density coumadin osteocalcin (12) Accumulative MEDCASE:\* (13) Est Accum OMA Cost:\* \*Refer to Unit Summary Sheet of this Report. (14) a. Date, Latest IRC Review: b. Review Results: c. Number of Subjects Enrolled During Reporting Period: 0

d. Total Number of Subjects Enrolled to Date: 20 e. Note any adverse drug reactions reported to the FDA or sponsor for studies conducted under an FDA-awarded IND. May be continued on a separate sheet, and designated as "(14)e".

(15) Study Objective: The objective of this study is to investigate the bone density of cortical and trabecular bone in patients on chronic coumadin therapy and in age-matched controls.

(16) Technical Approach: See protocol.

(17) Progress: Coumadin patients do not have lower bone density than matched controls.

FAMC A.P.R. (RCS MED 300) Detail Summary Sheet (HSCR 40-23 as amended)						
(1) Date: 30 Sep 90 (2) Protocol #: 88/103 (3) Status: Completed						
(4) Title: Clinical Efficacy of Phenindamine as Determined by Skin Test Suppression						
(5) Start Date: (6) Est Compl Date:						
<pre>(7) Principal Investigator: (8) Facility: FAMC Thurman R. Vaughan, MAJ, MC</pre>						
<ul> <li>(9) Dept/Svc: MED/Allergy Svc</li> <li>(10) Associate Investigators Edward W. Green COL, MC</li> <li>(11) Key Words: antihistamine phenindamine</li> <li>(10) Associate Investigators Edward W. Green COL, MC</li> <li>Paul R. Sklarew, CPT, MC</li> </ul>						
<pre>(12) Accumulative MEDCASE:* (13) Est Accum OMA Cost:*  *Refer to Unit Summary Sheet of this Report.</pre>						
<pre>(14) a. Date, Latest IRC Review: b. Review Results: c. Number of Subjects Enrolled During Reporting Period:12 d. Total Number of Subjects Enrolled to Date:12 e. Note any adverse drug reactions reported to the FDA or sponsor for studies conducted under an FDA-awarded IND. May be continued on a separate sheet, and designated as "(14)e". None</pre>						
(15) Study Objective: To examine the null hypotheses that there is no difference in skin test suppression and side effects produced by phenin- damine 25mg qid, chlorpheniramine 8mg tid, and placebo in 2 week trials in normal subjects.						
(16) Technical Approach: Twenty subjects will take part in a placebo controlled crossover study of the skin test suppression produced by phenindamine, chlorpheniramine, and placebo. Results will be used to evaluate the efficacy, as determined by skin test suppression, of phenindamine compared to chlorpheniramine and placebo.						
(17) Progress: Investigators are now available. However, as phenindamine is being marketed as a non-sedating antihistamine, we feel the more appropriate comparison would be with terfenadine (seldane). An amendement to this protocol is being prepared. FY 90 - 12 completed study, results statistically significant in that phenindamine was less potent and produced more drowsiness than terfinadine.						
Publications and Presentations: Nolson WS: Allorgy-Immunology						

Publications and Presentations: Nelson HS: Allergy-Immunology Symposium, Feb 90; Am. College of Allergy-Immunology, San Francisco, CA Nov 90.

Quality of Life	atients in Achieving Their Maximum
(5) Start Date: 1988	(6) Est Compl Date: 1990
<pre>(7) Principal Investigator: F. William Miles, LTC, USAR (Chaplain)</pre>	(8) Facility: FAMC
<pre>(9) Dept/Svc: Minis. &amp; Past. Care (11) Key Words:     psycho-social-spiritual     cognitive, moral and     faith development</pre>	(10) Associate Investigators Shannon M. Harrison, LTC, MC Robert L. Campbell (CH), COL Jerry Webb, COL (CH) Robert H. Gates, LTC, MC
<pre>(12) Accumulative MEDCASE:*  *Refer to Unit Summary Sheet</pre>	(13) Est Accum OMA Cost:* of this Report.
d. Total Number of Subjects Enroll	uring Reporting Period:Tst 47/Intr Led to Date:_Tst 397/Intr 96s s reported to the FDA or sponsor fo arded IND. May be continued on a

(15) Study Objective: (a) To observe and document the continuity of pastoral care with a traumatically stressed patient population (FAMC and beyond). (b) To conduct a longitudinal descriptive study that shows process from the point of view of patient, family member, supervisor and pastoral care giver. (c) To encourage personal processing of issues that impact on a sense of well being, decision making, psycho-socialspiritual growth through the use of an intentional and prescribed series of pastoral interventions. To provide the patient personal gain from telling his/her own "story." (d) To look at life histories, values, moral/faith development, personality types as they inform the pastoral care giver for ministry.

(16) Technical Approach: We have developedg a pastoral data base of information relative to providing pastoral care to HIV+/AIDS patients. This was accomplished through regular personality inventories and interviews every six months during the HIV staging process, as well as follow-up questionaires and support visits/calls to determine continuity of pastoral care and individuals functioning at unit/home.



## CONTINUATION SHEET, FY 90, ANNUAL PROGRESS REPORT Protocol # 88/104

(17) Progress: The protocol ended the data gathering phase in May 1990. We cut off new data gathering, except for followup testing and interviews, and prisoners and women, by 30 Mary 90. coordination with HSC, FORSCOM, and Ft. Carson to obtain a control group, a random sample of soldiers by age, MOS, and rank, with whom to compare our patient group was not successful. An inadequate (not randomized, etc.) control group is used which consists mostly of soldiers and dependents form the FAMC area (or who cam through the I.D.S. for other reasons), as well as spouses of patients. During the last two years, the following testing was completed in the HIV Pastoral Research Project (since began testing o/a 1 Oct 87). Totals for the current year, 16 Dec 89-30 Jun 90, are included to the right in [bold] parentheses.

a.	Patients tested/intervie	wed -	<b>397[47](Black=136,White=156,Others=36)</b>
b.	Second testings - 115	5 <b>[18]</b>	(Prisoners=30)
c.	Third testings - 45	5 <b>[ 9]</b>	(Women=63,HIV+=25)(Total=86)
d.	Fourth testings - 12	2 [ 6]	
e.	Fifth testings - 6	5 [ 6]	
d.	Values inventories -302	2 ]26]	(includes 43 HIV-)
e.	Second values Inv 6	5 [ 2]	
e.	D.I.T 290	[16]	(includes 47 HIV-)
f.	D.I.T. #2 - 79	) [22]	(given at 1 year)
g.	MBTI - 335	5 [27]	
ĥ.	TJTA - 493	8 [66]	(253+, 63-)
i.	MPD - 212	2 [27]	(includes 33 HIV-)
j.	MPD #2 - 18	3 [ 5]	
k.	Fowler Interviews - 90	5 [ O]	
1.	2nd Interviews - 53	L [ 7]	

Publications:

(1) For the General Convention of the Episcopal Church, Detroit, Michigan, July 1988, Short article describing the research projects being conducted in Infectious Disease Service/DMPC at FAMC.

(2) Haburchak DR, Harrison SM, Hannon RN, Miles FW: Resolving Patient Feelings of Guilt - A Need for Physician Chaplain Liaison. AIDS Patient Care, Oct 1989, p.42-3.

(3) Letter to the Editor of the Colorado Episcopalian, dated June 1989.

(4) Miles F.Wm: Churches Must Be Hospitable as AIDS Virus Spreads. Colorado Episcopalian, p. 10, October 1989.

(5) Miles F.Wm: What Happens When a Soldier is HIV+? Submitted to Command Magazine, in press, 1990.

Presentations:

(1) Psycho-social-spiritual Aspects of HIV+Patients: Presented: Ft. Leavenworth, Kansas, September 1987.

CONTINUATION SHEET, FY 90, ANNUAL PROGRESS REFORT Protocol + 38/104

(?) AIDS for professionals, The Next Step. 2 presentations: "Guilt, Shame, and Grief" and "A Wellness/wholeness Approach for the HIV+ Patient." New York City, 15 April 1988.

(3) Episcopal Diocese of Colorado Workshop: AIDS, The Church's Response. w/Mr. Hannon and Dr. Harrison. Presented: Denver, Colorado, 6-7 February 1988.

(4) HIV/AIDS Briefing - Psycho-social-spiritual Aspects. Enysical Therapy Students. Presented: University of Colorado Medical Center, Denver, CO, April 1988.

(5) HIV/AIDS Briefing/A Psycho-Social-Spiritual Model of Wellnes in the HIV+ Patient. Presented: MEDDAC, Ft. Hood, Texas, May 1988.

(6) Workshop on Ministry to the HIV+Soldier/AIDS Ministry. Presented four times; FORSCOM/TRADOC Chaplains' Conference, st. Luis, MO, December 1988

(7) HIV/AIDS Update-A Psycho-Social-SpiritualModel of Wellness in the HIV+ Patient. Presented: Chaplain Training Conference, Health Services Command, San Antonio, TX, May 1988.

(8) HIV/AIDS Briefing for Physical Therapists w/a Wellness model of Treatment. Presented: Physical Therapy Students, UCMC, February 1990.

(9) Wellness & Spiritual Aspects of Ministry to HIV+PWA for Medical Professionals. Presented: Patient Care Conference; Nursing Conference on AIDS, FAMC March 1990.

(10) The Challenge to the Church in the Age of AIDS. Presented: Wild Rose UCC, Evergreen, CO April 1990.

(11) Free Indeed: Christians Workshop: AIDS and Addictions Reaching the Addicted. Presented: Second Annual National Freed Indeed Conference, Denver, CO, August 1990.

(1) Date: 30 Sep 90 (2) Protocol #: 88/106 (3) Status: Completed

(4) Title: Use of Nifedipine Gastrointestinal Therapeutic System in the Treatment of Hypertension

(5) Start Date: Sep 1988 (6) Est Compl Date: 1989

- (7) Principal Investigator: (8) Facility: FAMC
  J. Hasbargen, LTC, MC
- (9) Dept/Svc: MED/Nephrology Svc. (10) Associate Investigators V. Bray
- (11) Key Words: nifedipine hypertension
- (12) Accumulative MEDCASE:\* (13) Est Accum OMA Cost:\* \*Refer to Unit Summary Sheet of this Report.

(14) a. Date, Latest IRC Review: \_\_\_\_\_\_b. Review Results: \_\_\_\_\_\_ c. Number of Subjects Enrolled During Reporting Period: \_\_\_\_8 d. Total Number of Subjects Enrolled to Date: \_\_\_\_\_21\_\_\_\_\_ e. Note any adverse drug reactions reported to the FDA or sponsor for studies conducted under an FDA-awarded IND. May be continued on a separate sheet, and designated as "(14)e".

(15) Study Objective: To assess the efficacy of the gastrointestial therapeutic system utilizing nifedipine in the control of hypertension.

(16) Technical Approach: Study with baseline, titration, and efficacy phases study. Blood studies and baseline and after 12 week efficacy period.

(17) Progress: Twenty-one patients enrolled, 9 completed entire study. Eight patients did not meet required BP measurements during baseline. One patient withdrew for personal reasons. Three withrawn for protocol violations.

Publications and Presentations: Abstract presented at Am. Heart. Assn. Meeting with all collaborative centers.

FAMC A.P.R. (RCS MED 300) Detail Summary Sheet (HSCR 40-23 as amended)
(1) Date: 30 Sep 90 (2) Protocol #: 88, 109 (3) Status: Ongoing
(4) Title: Methotrexate in the Treatment of Steroid Dependent Asthmatics
(5) Start Date: 1989 (6) Est Compl Date: 1992
<pre>(7) Principal Investigator: (8) Facility: FAMC Thurman R. Vaughan, MAJ, MC</pre>
(9) Dept/Svc: MED/Allergy Svc. (10) Associate Investigators
<pre>(11) Key Words: David L. Goodman, LTC, MC asthma, steroid dependent methotrexate</pre>
<pre>(12) Accumulative MEDCASE:* (13) Est Accum OMA Cost:*  *Refer to Unit Summary Sheet of this Report.</pre>
<pre>(14) a. Date, Latest IRC Review: b. Review Results: c. Number of Subjects Enrolled During Reporting Period:4 d. Total Number of Subjects Enrolled to Date:15 e. Note any adverse drug reactions reported to the FDA or sponsor for studies conducted under an FDA-awarded IND. May be continued on a separate sheet, and designated as "(14)e".</pre>
(15) Study Objective: To evaluate the effectiveness of weekly methotrexate in reducing the steroid requirements of steroid dependent asthmatics. The purpose is to demonstrate a statically significant reduction in the steroid dose over the placebo control, without involve-

(16) Technical Approach: Double blind crossover design with methotrexate and placebo following pulmonary function tests, symptom scores with attempt to taper corticosteroids.

(17) Progress: Twelve patients have completed the study, and eight have benefited judged by increase in PFTs and decrease in total steroid use.

Presentations:

ment of the other parameters.

Dyer PD, Vaughan TR, Weber RW: Methotrexate in the treatment of steroid dependent asthmatics. Presented: Harold S. Nelson Symposium, FAMC, Feb 89.



CONTINUATIONS SHEET, FY 90, ANNUAL PROGRESS REPORT Protocol #:88/109

1

Dyer PD, Vaughan TR, Weber RW: Methotrexate in the treatment of steroid dependent asthmatics. Presented: Aspen Allergy Conference, Aspen, CO July 1989.

American College of Allergy & Immunology Annual Scientific Meeting, Orlando, FL, Nov, 89.

Publications: None

(1) Dyer PD, Vaughan TR, Weber RW: Methotrexate in the Treatment of Steroid Requiring Asthma. J All Clin Immunol (in press) 1990.

(1) Date: 30 Sep 90 (2) Protocol #: 88/110A (a) Status: Ongoin:

(4) Title: Biological Investigation of Cutaneous Lupuz Employing Athymic Mice as Skin Heterotransplant Pecipients

(5)	Start Date:	6) Est Compl Date:	
(7)	Principal Investigator: Scott Bennion, LTC, MC	8) Facility: TAMO	······································
(9)	Dept/Svc: MED/Dermatclogy Svc.	10) Associate Inves Larry Urry, MAJ	
(11	) Key Words:	Don Mercill, DA	

Silvija Coulter, UCHSC James Fitzpatrick, LTC, C William Weston, MD, UCHSC

(12) Accumulative MEDCASE:\* (13) Est Accum OMA Cost:\* \*Refer to Unit Summary Sheet of this Report.

(14) a. Date, Latest IRC Review: b. Review Results: c. Number of Subjects Enrolled During Reporting Period: d. Total Number of Subjects Enrolled to Date: e. Note any adverse drug reactions reported to the FDA or sponsor for studies conducted under an FDA-awarded IND. May be continued on a separate sheet, and designated as "(14)e".

(15) Study Objective: To develop an in vivo model demonstrating cutaneous lupus as manifested in humans and to use such model to sequentially study the biological causes of the diseases.

(16) Technical Approach: See Protocol.

(17) Progress: Recently we did an experiment to determine the ability of the Hsd:Athymic Nude-nu AF mice which are currently in our mouse colony to accept human skin grafts. That experiment is not yet completed but the necessity of finding a better immunocomprimised mouse for human skin grafting is apparent from the current results.

(1) Date: 30 Sep 90 (2) Protocol #: 88/111 (3) Status: Completed

(4) Title: The Use of Fibrin Monomer and D-Dimer in the Evaluation of Patients with Chest Pain

(5) Start Date: April 1988 (6) Est Compl Date: 1991

(7) Principal Investigator: Mark E. Dorosy, CPT, MC Robert W. Hull, CPT, MC (8) Facility: FAMC

Leo W. Jordan, MAJ, MC

Steven H. Atchley, MAJ, MCC

(9) Dept/Svc: MED/Internal Med Svc (10) Associate Investigators

- (11) Key Words: fibrin monomer D-dimer unstable coronary artery disease
- (12) Accumulative MEDCASE:\* (13) Est Accum OMA Cost:\*
   \*Refer to Unit Summary Sheet of this Report.

(14) a. Date, Latest IRC Review: \_\_\_\_\_\_ b. Review Results: \_\_\_\_\_\_ c. Number of Subjects Enrolled During Reporting Period: \_\_\_\_\_10\_\_\_\_ d. Total Number of Subjects Enrolled to Date: \_\_\_\_\_\_30\_\_\_\_\_ e. Note any adverse drug reactions reported to the FDA or sponsor for studies conducted under an FDA-awarded IND. May be continued on a separate sheet, and designated as "(14)e".

(15) Study Objective: To determine the diagnostic usefulness of fibrin monomer and D-dimer in patients presenting with chest pain requiring evaluation for unstable coronary disease. To determine the prognostic value of these levels in patients with unstable angina and acute myocardial infarction.

(16) Technical Approach: Patients admitted to the CCU for evaluation of chest pain are divided into two groups - those with unstable coronary d3 (MI, unstable angina), and those determined to have noncardiac chest pain based on initial history and physical, EKG, serial CK determinations and additional workup (TMST, cardiac cath, etc.). Blood is drawn at the time of admission for determination of fibrin monomer and D-dimer levels.

(7) Progress: The sensitivity and specificty of the initial D-dimer study were found to be 90% each for detecting unstable coronary disease. An unexpected finding of markedly elevated D-dimer levels were found in the patients with unstable angina. We are looking at plasminogen activator inhibitors levels in these patients in an attempt to explain this observation. Patient enrollment complete, awaiting results of PAJ-1 levels. CONTINUATION SHEET, ANNUAL PROGRESS REPORT FY 90 Protocol No.88/111

Publications and Presentations: Information is to be presented in abstract form at the 1988 Army ACP metings, Cardiology section by Dr. Hull.

1989 Colorado Regional ACP meeting presentation.

October 1989 Army ACP Meeting, San Francisco. Abstract accepted and published. Meeting cancelled due to earthquake.

FAMC A.P.R. (RCS MED 300) Detail Su	ummary Sheet (HSCR 40-23 as amended)
(1) Date: 30 Sep 90 (2) Protoc	ol #: 88/112 (3) Status: Completed
(4) Title: Long Term 5-Fluorourac and Neck Cancer	il Infusion for Recurrent Head
(5) Start Date: 1988	(6) Est Compl Date: 1990
7) Principal Investigator: Thomas Cosgriff, COL, MC	(8) Facility: FAMC
9) Dept/Svc: MED/Hem/Oncol Svc	(10) Associate Investigators Frank Ward, MAJ, MC
11) Key Words:	Denis Lanier, LTC, MC Patrick W. Cobb, CPT, MC
<pre>(12) Accumulative MEDCASE:*  *Refer to Unit Summary Sheet o</pre>	(13) Est Accum OMA Cost:* f this Report.

(14) a. Date, Latest IRC Review: b. Review Results: c. Number of Subjects Enrolled During Reporting Period: d. Total Number of Subjects Enrolled to Date: e. Note any adverse drug reactions reported to the FDA or sponsor for studies conducted under an FDA-awarded IND. May be continued on a separate sheet, and designated as "(14)e".

(15) Study Objective: The study is designed to assess the effectiveness of a continuous infusion of 5-FU on patients with recurrent head and Tumor response, toxicity and survival will be monitored. neck cancer.

(16) Technical Approach: See Protocol.

(7) Progress: No patients entered at FAMC. Patient accrual completed. FAMC inactive in SWOG when protocol was active.

Publications and Presentations: None

Date: 30 Sep 90 (2) Protocol #: 88/113 (3) Status: Ongoing (1)Title: Metholremate versus D-Penicilloning in Rheumatoid (4)Arthritis: A Randomized Comparative Study (5) Start Date: 1938 (6) Est Compl Date: 1991 (7) Principal Investigator: (8) Facility: FAMC James D. Singlaton, MAJ, MC (9) Dept/Svc: MED/Rheumatology Svc (10) Associate Investigators Sterling G. West, LTC, MC (11) Key Words: methotrexate D-penicillamine rheumatoid arthritis

(12) Accumulative MEDCASE:\* (13) Est Accum OMA Cost:\* \*Refer to Unit Summary Sheet of this Report.

(14) a. Date, Latest IRC Review: b. Review Results: c. Number of Subjects Enrolled During Reporting Period: 1\_\_\_\_\_\_ d. Total Number of Subjects Enrolled to Date: 28\_\_\_\_\_\_ e. Note any adverse drug reactions reported to the FDA or sponsor for studies conducted under an FDA-awarded IND. May be continued on a separate sheet, and designated as "(14)e".

(15) Study Objective: To compare clinical efficacy, toxicity and radiographic progression of joint disease in patients receiving methotrexate or D-penicillamine.

(16) Technical Approach: Patients with rheumatoid arthritis will be randomly assigned to receive either methotrexate or D-penicillamine. Clinical assessment will be performed every 3 months and radiographic assessment every year.

(7) Progress: A total of 28 pts have now been in enrolled in study. Very few patients have dropped out of the study; several have been continued on the protocol on the "other" medication. MTX patients have responded more quickly overall; D-PCM patients are responding but more slowly.

(1) Date: 30 Sep 90 (2) Protocol #: 88/115 (3) Status: Ongoing

(4) Title: The Impact of an Ambulatory Care Rotation on Interns Psychosocial Attitudes

(5) Start Date:

(6) Est Compl Date:

(7) Principal Investigator: (8) Facility: FAMC Michael J. Weaver, COL, MC

(9) Dept/Svc: MED/Int. Med. Svc. (10) Associate Investigators

(11) Key Words:

(12) Accumulative MEDCASE:\* (13) Est Accum OMA Cost:\* \*Refer to Unit Summary Sheet of this Report.

(14) a. Date, Latest IRC Review: \_\_\_\_\_\_b. Review Results: \_\_\_\_\_\_ c. Number of Subjects Enrolled During Reporting Period: \_\_\_\_8\_\_\_\_\_ d. Total Number of Subjects Enrolled to Date: \_\_\_\_\_16\_\_\_\_\_ e. Note any adverse drug reactions reported to the FDA or sponsor for studies conducted under an FDA-awarded IND. May be continued on a separate sheet, and designated as "(14)e".

(15) Study Objective: We propose to test the hypotheses that this ambulatory care rotation will result in increased awareness of psychosocial problems and the increase in awareness will be correlate with an increase in knowledge of psychosocial content.

(16) Technical Approach: Each intern who does a one month ambulatory care rotation in the internal medicine clinic is given a cognitive knowledge test and a psychosocial attitudes questionnaire at the beginning of the rotation, and again at the end of the rotation.

(17) Progress: We have completed testing 8 interns during the training 1989-90. We will continue testing the next 8 interns who are scheduled to have the ambulatory care rotation through June 1991.

FAMC A.P.R. (RCS MED 300) Detail S	ummary Sheet (HSCR 40-23 as amended)
(1) Date: 30 Sep 89 (2) Protoc	col #: 88/116A (3) Status: Ongoing
(4) Title: Mouse Anti-Chenopod/An Antibody Production	maranth Pollen Monoclonal
(5) Start Date:	(6) Est Compl Date:
(7) Principal Investigator: Thurman R. Vaughan, MAJ, MC	(8) Facility: FAMC
(9) Dept/Svc: MED/Allergy Svc.	(10) Associate Investigators
(11) Key Words:	Lawrence V. Larsen, CPT, MC

(12) Accumulative MEDCASE:\* (13) Est Accum OMA Cost:\*
 \*Refer to Unit Summary Sheet of this Report.

(14) a. Date, Latest IRC Review: \_\_\_\_\_\_ b. Review Results: \_\_\_\_\_\_ c. Number of Subjects Enrolled During Reporting Period: \_\_\_\_\_\_ d. Total Number of Subjects Enrolled to Date: \_\_\_\_\_\_ e. Note any adverse drug reactions reported to the FDA or sponsor for studies conducted under an FDA-awarded IND. May be continued on a separate sheet, and designated as "(14)e".

(15) Study Objective: To develop mouse monoclonal antibodies to chenopod-amaranth pollen antigens. The purpose is to use these antibodies to study the crossreactivity of chenopod-amaranth pollen antigens. The importance of the latter is the eventual improvement of allergen extracts for diagnostic and therapeutic utilizations.

(16) Technical Approach: Stage I: Characterization of allergen extracts by PAGE and Western Blot. Stage II: Monoclonal antibody production and characterization by injecting mice with allergen extract, screen for antibody with ELISA, and develop hybridomas.

(17) Progress: Have obtained monoclonal antibody against three antigenic determinants to the weed russian thistle; have shown by Western Blot that two determinants occur in several molecular weight protein species; have shown that limited crossreactivity exists for the monoclonal antibodies between russian thistle and kochia; have polyclonal sera for redroot pigweed, kochia. Protocol on hold until return of Dr. Larsen.



CONTINUATION SHEET, ANNUAL PROGRESS REPORT FY 90 Proto. No. 88/116A

Publications: None

Presentations:

(1) Larsen LV, Copeland T, Vaughan TR: Allergen Extraction Methods: Effect of Temperature and Time: Presented: Harold S. Nelson Symposium, FAMC, February 1990.

(2) Larsen LV, Copeland T, Vaughan TR: Characteristic of Chenopod-Amaranth Extract Enzyme Activity: Presented: Harold S. Nelson Symposium, FAMC, February 1990.

(1)	Date:	30 Se	p 90	(2)	Protoco	<b>51</b> #:	88/	117	(3)	Status	s: Ong	Joing
(4)	Title:	as Ad	juvant	ts to	Amitrip Opiate Patients	Anal						
(5)	Start D	ate: 1	988				(6)	Est	Com	pl Date	2: 199	91
(7)	Princip Thomas				2	(8)	Faci	lity	: F2	AMC		
(9) (11	Dept/Sv ) Key Wo drug t	rds:	/Hemo,	/Oncol	Svc	(10)				nvestic es, MAI		
(12)	) Accumu	lative	MEDCA	ASE:*		(13)	Est	Acc	um Ol	MA Cost	::*	

\*Refer to Unit Summary Sheet of this Report.

(14) a. Date, Latest IRC Review: May 90\_\_\_\_\_b. Review Results:\_\_\_\_\_\_ c. Number of Subjects Enrolled During Reporting Period:\_\_\_\_\_\_\_ d. Total Number of Subjects Enrolled to Date:\_\_\_\_\_\_3\_\_\_\_ e. Note any adverse drug reactions reported to the FDA or sponsor for studies conducted under an FDA-awarded IND. May be continued on a separate sheet, and designated as "(14)e". NONE

(15) Study Objective: a. To compare the relative effectiveness of amitriptyline and trazodone as adjuvants to opiate analgesics for the management of pain of malignant diseases; b. Quantify the "opiate sparing" effect of these two agents when used in conjunction with morphine sulfate; c. Evaluate the cost-efficiency/effectiveness of trazodone and amitriptyline, as adjuvants to opiate analgesics in the treatment of pain associated with malignant disease.

(16) Technical Approach: See protocol.

(7) Progress: Three subjects at Fitzsimons. One of our patients receiving an antidepressant noted a difference in pain control when the study medication was withdrawn. Problems encountered was obtaining patients who meet the criteria and getting patients who are willing to complete the pain diary.



- (1) Date: 30 Sep 90 (2) Protocol #: 88/118 (3) Status: Completed
- (4) Title: CAP Study 12-21-87 Use of Nifedipine (Gastrointestinal Therapeutic System) in the Treatment of Angina Pectoris

(5) Start Date: 1988

(6) Est Compl Date: 1990

(7) Principal Investigator: (8) Facility: FAMC Richard C. Davis, Jr., COL, MC

(9) Dept/Svc: MED/Cardiology Svc (10) Associate Investigators John M. VanDeren, III, CPT, MC

- (11) Key Words: nifedipine GITS angina pectoris silent ischemia
- (12) Accumulative MEDCASE:\* (13) Est Accum OMA Cost:\*
   \*Refer to Unit Summary Sheet of this Report.

(14) a. Date, Latest IRC Review: 5/90\_\_\_\_\_b. Review Results:\_\_\_\_\_ c. Number of Subjects Enrolled During Reporting Period:\_\_\_\_\_\_ d. Total Number of Subjects Enrolled to Date: \_\_\_\_\_8\_\_\_\_ e. Note any adverse drug reactions reported to the FDA or sponsor for studies conducted under an FDA-awarded IND. May be continued on a separate sheet, and designated as "(14)e". None

(15) Study Objective. To establish the officacy of Nifedipine GITS as monotherapy or combined therapy with beta blockers in angina pectoris. Secondly, to try to clarify some of the issues regarding mechanism of action of a new delivery system, Nifedipine GITS compared to other antianginal therapies.

(16) Technical Approach: Qualified patients will be placed on Nifedipine GITS placebo in a single blind fashion after all other antianginal therapy except beta blockers are discontinued. They will then undergo Holter monitoring. Those with objective evidence of ischemia will be placed on Nifedipine GITS and dose titrated over 7-12 weeks to maximum efficacy with Holter monitoring performed at the completion of the efficacy phase. A single blind placebo control period will then be repeated with Holter monitoring at the completion. CONTINUATION SHEET, FY 90, ANNUAL PROGRESS REPORT Protocol #: <u>88/118</u>

(7) Progress: To date, eight patients have been enrolled in the study, five patients have been dropped after the first placebo control period due to lack of ST changes on Holter monitoring. One patient has been dropped from the study due to significant resting ST segment depression. Two patients have completed the study. These two individuals responded well to the study drug with marked improvement in frequency of angina. They are currently on chronic long term drug therapy and doing well. Holter monitoring did not reveal significant change in the frequency of silent ischemia in these two individuals. No problems encountered. No new patients entered during the last year. In November 1989 Nifedipine GITS was approved by the FAMC formulary committee after FDA approval. The two patients on chronic therapy are now on the commercially available form of the drug.

Publications and Presentations: Abstract accepted for Army ACP Meeting, Cardiology Section, San Francisco, CA October 1989. Abstract title: "The Use of Nifedipine GITS in the Treatment of Angina Pectoris" ACP meeting was cancelled.

(1)	Date: 30 Sep 90 (2) Protocol #:	: 88/120 (3) Status: Ongoing
(4)	Title: Ventilatory Effects of Tra	anstracheal Oxygenation
(5)	Start Date: (6)	Est Compl Date:
(7)	Principal Investigator: (8) Michael Perry, COL, MC Peter Blue, COL, MC	Facility: FAMC
(9)	Dept/Svc: MED/Pulmonary Dis. Key Words:	(10) Associate Investigators Douglas Dothager, CPT, MC

(12) Accumulative MEDCASE:\* (13) Est Accum OMA Cost:\* \*Refer to Unit Summary Sheet of this Report

(14) a. Date, Latest IRC Review: \_\_\_\_\_\_b. Review Results: \_\_\_\_\_\_ c. Number of Subjects Enrolled During Reporting Period: \_\_\_\_\_1\_\_\_ d. Total Number of Subjects Enrolled to Date: \_\_\_\_\_10\_\_\_\_ e. Note any adverse drug reactions reported to the FDA or sponsor for studies conducted under an FDA-awarded IND. May be continued on a separate sheet, and designated as "(14)e"

(15) Study Objective: To demonstrate the ventilatory effects of transtracheal oxygen therapy.

(16) Technical Approach: A group of 10 COPD patients will have their resp. parameters measured while receiving supplemental oxygen through a nasal cannula and then again while receiving transtracheal oxygen at a flow rate equivalent to that of the nasal cannula. The 2nd part of the study will examine the effects of transtracheal oxygen on radioactive xenon wash.

(17) Progress: Computer program modified as per ammendment. One new patient enrolled since modification.

Publications and Presentations: HMLAC, Oct 88; Army ACP meeting; An. Thoracic Soc. May 89; Abstract: Review of Am. Respiratory, Apr 89.

(1) Date: 30 Sep 90 (2) Protocol #: 88/121 (3) Status: Ongoing

(4) Title: Bone Densitometry in Thyroid Extract Treated Patients

(5) Start Date:

(6) Est Compl Date:

(7) Principal Investigator: (8) Facility: FAMC William J. Georgitis, LTC,MC

(9) Dept/Svc: MED/Endocrine Svc (10) Associate Investigators:

(11) Key Words:

(12) Accumulative MEDCASE:\* (13) Est Accum OMA Cost:\* \*Refer to Unit Summary Sheet of this Report

(14) a. Date, Latest IRC Review: Aug 89 b. Review Results: Approved
c. Number of Subjects Enrolled During Reporting Period: 27 controls
d. Total Number of Subjects Enrolled to Date: 47

e. Note any adverse drug reactions reported to the FDA or sponsor for studies conducted under an FDA-awarded IND. May be continued on a separate sheet, and designated as "(14)e"

(15) Study Objective: To determine whether thyroid extract has greater adverse effects on bone density and calcium metabolism than synthetic 1-thyroxine. The second is to assess the reversibility of any documented effect.

(16) Technical Approach: The effects of thyroid extract treatment on bone densitometry will be investigated. Subjects taking thyroid extract treatment matched with a thyroxine controlled group will have assessments of thyroid replacement therapy status, mineral metabolism and bone density. Thyroid extract subjects found to be subclinially hyperthyroid may enter a longitudinal assessment of bone density after crossing over to euthyroid thyroxine replacement.

(17) Progress: From eighty-five refill prescriptions for thyroid extract, seventy-one patients were sent letters. Twenty-eight potential subjects were counseled about the study and twenty have been studied.

## CONTINUATION SHEET, FY 90, ANNUAL PROGRESS REPORT Protocol #: 88/121

TRH tests and 24hr urine collections have been completed on the controls who are all awaiting bone densitometry measurements through the Nuclear Medicine Service.

Publications and Presentations:

1. Georgitis WJ, Abrams LF, Dolbow A, Bunker DM: Bone densitometry in patients taking thyroid extract. Presented: American Society for Boen and Mineral Research/International Conference on Calcium-regulating Hormones. 1st Joint Meeting. Abstract 219:S172, Montreal, Quebec, September 1989.

2. Abrams L, Georgitis W, Dolbow A, Bunker D, Kidd G: Is anyone taking thyroid extract consistently euthyroid? The Endocrine Society, 72nd Meeting, Atlanta, GA, 1990.

(1) Date: 30 Sep 90 (2) Protocol #: 88/122 (3) Status: Terminated

(4) Title: LCSG 881 - A Randomized Phase II Study of Preoperative Therapy for Patients with Technically Unresectable Non Small Cell Lung Cancer

- (5) Start Date: (6) Est Compl Date:
- (7) Principal Investigator: (8) Facility: FAMC Thomas Cosgriff, COL, MC

(9) Dept/Svc: Med/Hem-Onc (10) Associate Investigators:

(11) Key Words:

(12) Accumulative MEDCASE:\* (13) Est Accum OMA Cost:\*
 \*Refer to Unit Summary Sheet of this Report

(14) a. Date, Latest IRC Review: \_\_\_\_\_b. Review Results:\_\_\_\_\_b.
c. Number of Subjects Enrolled During Reporting Period:

d. Total Number of Subjects Enrolled to Date:

e. Note any adverse drug reactions reported to the FDA or sponsor for studies conducted under an FDA-awarded IND. May be continued on a separate sheet, and designated as "(14)e"

(15) Study Objective: To participate in the LCSG group protocol.

(16) Technical Approach: See Protocol

(17) Progress: Terminate.

Publications and Presentations: None

FAMC A.P.R. (RCS MED 300) Detail Summary Sheet (HSCR 40-23 as amended) (1) Date: 30 Sep 90 (2) Protocol #: 88/124 (3) Status: Ongoing Corticosteroids in the Treatment of Stable Chronic Title: (4) Obstructive Pulmonary Disease (6) Est Compl Date: (5) Start Date: (8) Facility: FAMC (7)Principal Investigator: Thurman R. Vaughan, MAJ, MC (9) Dept/Svc: MED/Allergy Svc (10) Associate Investigators: David L. Goodman, LTC, MC (11) Key Words: COPD obstructive lung disease corticosteroids (12) Accumulative MEDCASE:\* (13) Est Accum OMA Cost:\* \*Refer to Unit Summary Sheet of this Report (14) a. Date, Latest IRC Review: b. Review Results: c. Number of Subjects Enrolled During Reporting Period: 3 Total Number of Subjects Enrolled to Date: 7 - 4 complete d. e. Note any adverse drug reactions reported to the FDA or sponsor for studies conducted under an FDA-awarded IND. May be continued on a ceparate sheet, and designated as "(14)e" None (15) Study Objective: To determine if subjects with severe obstruction lung disease would benefit from extended therapy with corticosteroids.

(16) Technical Approach: Approximately 10 subjects who have COPD that is not responsive to maximal beta-agonist therapy will be enrolled (elevated FEC, <10%) they will then be randomized to receive either 32mg methylprednisolone per day or placebo for 4 weeks followed by a washout period of 4 weeks and finally crossover to receive the alternate drug. Spirometry and body plethysmography will be performed prior to beginning the study and at 2 week intervals throughout the study period.

(18) Progress: Four subjects enrolled; 2 in the final 4-week period. Patient recruitment is somewhat difficult in that most "irreversible" COPD subjects have demonstrated a >10% response to  $\Omega^2$  therapy. Q2 therapy still remains a problem.

		<u> </u>	- ^^	( ) \	Dweteed			121	Status: 0	00000000
( 1 )	Date		<u>ה אוו</u>	1/1	Protocot	# :	A4/100	1 3 1	SUDUS: U	/
				(~,	T T O C O O O T	<i>n</i> •	02/200	(9)	000000000000000000000000000000000000000	****

(4) Title: The Application of Orem's Self-Care Model in Type II Diabetes: An Outcome Study of Diabetic Self-Care Classes and Self-Care Contracting Comparing Self-Care Knowledge, Health Care Beliefs, Weight Loss and Metabolic Control

(5) Start Date: Aug 88 (6) Est Compl Date: Aug 90

(7) Principal Investigator: (8) Facility: FAMC Ann Marie Bianchi, MAJ, An

(9) Dept/Svc: Nursing	(1
-----------------------	----

10) Associate Investigators: Nancy Pfander, MAJ, AN

- (11) Key Words: noninsulin dependent diabetes Orem's self-care model locus of control contract vs noncontract
- (12) Accumulative MEDCASE:\* (13) Est Accum OMA Cost:\*
   \*Refer to Unit Summary Sheet of this Report

(14) a. Date, Latest IRC Review: \_\_\_\_\_b. Review Results: \_\_\_\_\_ c. Number of Subjects Enrolled During Reporting Period: \_\_4\_\_\_\_\_ d. Total Number of Subjects Enrolled to Date: \_\_\_\_\_27\_\_\_\_ e. Note any adverse drug reactions reported to the FDA or sponsor for studies conducted under an FDA-awarded IND. May be continued on a separate sheet, and designated as "(14)e"

(15) Study Objective: To examine whether Type II (NIDDM) clients who attend diabetic self-care classes and also contract for specific selfcare activities will significantly gain in self-care knowledge and activities as measure by knowledge questionnaire, Locus of control tool, wt. control, and metabolic control (FBS, HgbAlc, chol, TG), relative to those who do not contract for self-care behaviors.

(16) Technical Approach: Subjects were randomly selected from type II diabetic clients referred for diabetic education. They were given a pretest questionnaire. The locus of control tool was also given to elicit information about subjects' health beliefs. Metabolic data (FBS, HgbAlc, chol. TG) was also obtained. The clients were then randomly assigned to the contract or noncontract group. The above data will be collected again at 3 mo., 6 mo., and at 12 months.

(17) Progress: 20 clients have completed the study. One more will complete it by 31 Aug 90. Then all that remains is the analysis of the data.

(1) Date: 30 Sep 90 (2) Protocol #: 89/102 (3) Status: Ongoing

(4) Title: Factors Determining Peak Bone Mass and Subsequent Bone Loss

(5) Start Date: (6) Est Compl Date:

(7) Principal Investigator: (8) Facility: FAMC Michael T. McDermott, LTC, MC Gerald S. Kidd, COL, MC Peter W. Blue, COL, MC Harry N. Tyler, Jr., DAC

(9) Dept/Svc: MED/Endocrinology (10) Associate Investigators:

(11) Key Words: bone density peak bone mass

(12) Accumulative MEDCASE:\* (13) Est Accum OMA Cost:\*
 \*Refer to Unit Summary Sheet of this Report

(14) a. Date, Latest IRC Review: \_\_\_\_\_b. Review Results:\_\_\_\_\_ c. Number of Subjects Enrolled During Reporting Period: \_\_\_\_\_ d. Total Number of Subjects Enrolled to Date: \_\_\_\_\_

e. Note any adverse drug reactions reported to the FDA or sponsor for studies conducted under an FDA-awarded IND. May be continued on a separate sheet, and designated as "(14)e"

(15) Study Objective: To determine factors associated with the development of peak bone mass and subsequent bone loss.

(16) Technical Approach: Bone density of the radius (single photon absorptiometry) and of the hip and spine (dual photon absorptiometry) will be done in a large group of male and female volunteers, who will also, on another protocol, be having total body fat and lean mass measured by dual photo absorptiometry. Questionnaire concerning present and past calcium intake, exercise and other habits will also be administered.

(17) Progress: No progress this FY.

FAMC A.P.R. (RCS MED 300) Detail Summary	y Sheet (HSCR 40-23 as amonded)
(1) Date: 30 Sep 90 (2) Protocol #:	89/103 (3) Status: Ongeing
(4) Title: Transient Hypoxia During S	edated Endoscopis Frace
(5) Start Date: Dec 88 (6)	Est Compl Date: Jun 80
(7) Principal Investigator: (8) Steven P. Lawrence, CPT, MC	Facility: FAMC
(9) Dept/Svc: MED/Gastroent	(10) Associate Investigators: Stephen Freeman, LTC, MC
(11) Key Words: endoscopy hypoxia	Scott Hallgren, MAJ, MC Jeffrey Dunkelberg, MAJ, MC John Van Deren, CPT, MC

(12) Accumulative MEDCASE:\* (13) Est Accum OMA Cost:\*
 \*Refer to Unit Summary Sheet of this Report

(14) a. Date, Latest IRC Review: b. Review Results:
c. Number of Subjects Enrolled During Reporting Period:
d. Total Number of Subjects Enrolled to Date:
e. Note any adverse drug reactions reported to the FDA or sponsor for studies conducted under an FDA-awarded IND. May be continued on a separate sheet, and designated as "(14)e"

(15) Study Objective: To determine the incidence of transient hpoxia during sedated endoscopy and correlate this with changes in blood pressure, cardiac rhythm, overall clinical status of the patient and type and/or stage of endoscopy.

(16) Technical Approach: Room air arterial oxygen saturation, plood pressure and heart rate will be recorded prior to, during and after intravenous sedation and endoscopy.

(17) Progress: No work has been done on this protocol in the past year. The protocol, however, should remain active as the intent of the principal investigator is still to continue and complete the protocol.

FAMC A.P.R. (RCS MED 300) Detail Summary Sheet (HSCR 40-23 as amended) (2) Protocol #: 89/104 (3) Status: Ongoing (1)Date: 30 Sep 90 Efficacy of Corticosteroids in the Acute Treatment of (4) Title: Asthma: Is Duration of Symptoms Important? (6) Est Compl Date: Sep 91 (5) Start Date: Sep 89 FAMC (7) Principal Investigator: (8) Facility: Thurman R. Vaughan, MAJ, MC Dept/Svc: MED/Allergy (9)(10) Associate Investigators: David L. Goodman, LTC, MC (11) Key Words: asthma corticosteroids emergency management

(12) Accumulative MEDCASE:\* (13) Est Accum OMA Cost:\* \*Refer to Unit Summary Sheet of this Report

(14) a. Date, Latest IRC Review: \_\_\_\_\_\_b. Review Results: \_\_\_\_\_ c. Number of Subjects Enrolled During Reporting Period: \_\_\_\_8 d. Total Number of Subjects Enrolled to Date: \_\_\_\_\_8 e. Note any adverse drug reactions reported to the FDA or sponsor for studies conducted under an FDA-awarded IND. May be continued on a separate sheet, and designated as "(14)e"

(15) Study Objective: To determine if the beneficial effect of corticosteroids seen in the treatment of status asthmatics is dependent on the duration of asthmatic symptoms.

(16) Technical Approach: 120 subjects presenting to the E.R. or allergy clinic with acute episode of asthma will be studied. Subjects will receive either 125mg methylpredisolone or placebo within 30 minutes of arriving for tx. They will be divided into 2 sps - these with IRS of <24 hours duration and those with sxs for more than 24°. Spirometry and admission rate will be analyzed.

(17) Progress: Pharmacy and ER staff have been consulted and have agreed to participate in the study.

Publications and Presentations: None

(1) Date: 30 Sep	90 (2) Proto	col #:	89/105 (3) Status: Ongoing
			trol in Progression of ther Microangiopathies
(5) Start Date: D	ec 88	(6)	Est Compl Date: Dec 93
(7) Principal Inve Gerald S. Kidd		(8)	Facility: FAMC
<pre>(9) Dept/Svc: MED/ (11) Key Words:     nephropathy     diabetes</pre>	Endocrine	(10)	Associate Investigators: Gerald Kidd, COL, MC Joseph White, MAJ, MS
(12) Accumulative *Refer to Unit			) Est Accum OMA Cost:* is Report
*Refer to Unit (14) a. Date, Lates c. Number of Subjec d. Total Number of e. Note any advers studies conducted	t IRC Review: cts Enrolled Du Subjects Enrol e drug reactio under an FDA	uring R lled to ons rep awarded	is Report b. Review Results: eporting Period: Date: orted to the FDA or sponsor for I IND. May be continued on a
*Refer to Unit (14) a. Date, Lates c. Number of Subject d. Total Number of e. Note any advers studies conducted separate sheet, and (15) Study Objecti prospective, random the progression of complications of dia to either a CEI or hypertension in r	Summary Sheet t IRC Review: cts Enrolled Du Subjects Enrol e drug reaction under an FDA- designated as ve: a)Define a ized, non-blin of diabetic r abetes; b) dete a Ca++ channe	aring R lled to ons rep awarded s "(14) level ded fas hephrop ermine el bloc	is Report b. Review Results: eporting Period: Date: orted to the FDA or sponsor for I IND. May be continued on a
*Refer to Unit (14) a. Date, Lates C. Number of Subject d. Total Number of e. Note any advers studies conducted separate sheet, and (15) Study Objection prospective, random the progression of complications of dia to either a CEI or hypertension in r mephropathy.	Summary Sheet t IRC Review: cts Enrolled Du Subjects Enrol e drug reaction under an FDA- designated as ve: a)Define a ized, non-blin of diabetic r abetes; b) dete a Ca++ channe egard to the	ring R lled to ons rep awarded s "(14) level ded fas hephrop ermine el bloc onset	is Report b. Review Results: porting Period:  Date: onted to the FDA or sponsor for d IND. May be continued on a e" ( of blood pressure control in a shion needed to prevent or delay athy and other microvascular if there is a specific advantage ker as a mode of treatment for c or progression of diabetic
*Refer to Unit (14) a. Date, Lates c. Number of Subject d. Total Number of e. Note any advers studies conducted separate sheet, and (15) Study Objecti prospective, random the progression of complications of dia to either a CEI or hypertension in r nephropathy. (16) Technical App (17) Progress: investigational new other participating	Summary Sheet t IRC Review: cts Enrolled Du Subjects Enrol e drug reaction under an FDA- designated as ve: a)Define a ized, non-blin of diabetic r abetes; b) dete a Ca++ channe egard to the proach: See pr None. Cu drug, Nitreno g institutions	cotocol urrentl dipine. cotocol	is Report b. Review Results: porting Period:  Date: onted to the FDA or sponsor for d IND. May be continued on a e" ( of blood pressure control in a shion needed to prevent or delay athy and other microvascular if there is a specific advantage ker as a mode of treatment for c or progression of diabetic

(1)	Date: 30 Sep 90 (2) Protocol #: 89/106 (3) Status: Ongoin
(4)	Title: Immunologic Criteria for the Cessation of Immunotherap
(5)	Start Date: (6) Est Compl Date:
(7)	Principal Investigator: (8) Facility: FAMC James S. Brown, COL, MC
(9)	Dept/Svc: MED/Allergy Svc. (10) Associate Investigators: Richard W. Weber, COL, MC
(11)	
	Accumulative MEDCASE:* (13) Est Accum OMA Cost:*

(14) a. Date, Latest IRC Review: \_\_\_\_\_\_b. Review Results: \_\_\_\_\_\_ c. Number of Subjects Enrolled During Reporting Period: \_\_\_\_\_5\_\_\_\_ d. Total Number of Subjects Enrolled to Date: \_\_\_\_\_26\_\_\_\_ e. Note any adverse drug reactions reported to the FDA or sponsor for studies conducted under an FDA-awarded IND. May be continued on a separate sheet, and designated as "(14)e"

(15) Study Objective: To determine the presence of a marker for long term efficacy of immunotherapy.

(16) Technical Approach: A. Identifiable change in sub-populations of lymphocytes with immunotherapy; B. Identification of anti-idiotypic antibodies to allergens; C. Demonstration of effect of immunotherapy on late-phase skin tests.

(17) Progress: Delays have occurred with the development of various assays. The three areas of investigation appear to be nearly ready. We have shown an interesting non-specific adhesion of allergen to bcells. Adhesive problem is being worked on, and we are also awaiting reagents. No new patients enrolled since last APR. The idiotypic assay appears to be working and the significance of its demonstration is under assessment. The significance of adhesion of allergen to lymphocytes is also under consideration. Stimulation of lymphocyte populations to proliferate has been achieved. Whether this is associated with adhesion or not is being studied.

Publications and Presentations: None

(1)	Date:	30	Sep	90 (2)	Protocol	#:	89/107	(3)	Status:	Terminated
Titl	of (H	the the	Safe 0) V€	ety, Ef	server-Pl ficacy an eftazidim	d Tol	erance	of Ce	fpirome	
(5)	Start	: Dat	e: 19	89		(6)	Est Com	pl Da	te: 1991	
(7)				estigat n, LTC		(8)	Facili	ty:	FAMC	
(9)	Dept/	Svc:	MED/	'Pul.Di	s.	(10)			nvestiga rison, L	
(11)	Key W pneum Cefpi	nonia		tazidi	me	_	Willia Ray C.	m E. John	Caras, M son, MAJ llef, CP	AJ, MC , MC
(12)				MEDCAS Summa	E:* ry Sheet				OMA Cost	:*
c. 1 d. 2 e. 3 stud	Number Fotal : Note a ies co	of S Numbe ny ac onduc	ubje er of dvers ted	cts En Subjec se drug under	colled Dur ts Enroll reaction	ing R ed to s rep varded	eportin Date:_ orted t I IND.	g Per	iod: 13 FDA or	: sponsor for inued on a
	Tecl	hnica	l Ap	proach	per titl : Refer g study p	to Ho	oechst- ol 203.	Rouss	el Pharm	aceuticals,

(17) Progress: Cefpirome worked well, no adverse reaction. One patient died while on drug, but was heart related rather than drug related.

(1)	Date: 30 Sep 90 (2) Protocol	#: 89/108 (3) Status: Ongoin
(4)	Title: Efficacy of Pentoxifyll Impotence	ine in Treating Diabetic
(5)	Start Date: 1989	(6) Est Compl Date: 1991
(7)	Principal Investigator: John A. Merenich, MAJ, MC	(8) Facility: FAMC
(9)	Dept/Svc: MED/Endocrine	(10) Associate Investigators: Clyde Roy, MAJ, MC
(11)	Key Words: diabetes impotence pentoxifylline	Nancy Pfander, MAJ, MC William Georgitis, LTC, MC Gerald S. Kidd, COL, MC Ernie Lin, LTC, MC
(12)	Accumulative NEDCACE.t	(12) Est Acour ONA Cost +

(12) Accumulative MEDCASE:\* (13) Est Accum OMA Cost:\*
 \*Refer to Unit Summary Sheet of this Report

(14) a. Date, Latest IRC Review: \_\_\_\_\_b. Review Results: \_\_\_\_\_b. Review Results: \_\_\_\_\_c. Number of Subjects Enrolled During Reporting Period: \_\_\_\_\_d. Total Number of Subjects Enrolled to Date: \_\_\_\_2
e. Note any adverse drug reactions reported to the FDA or sponsor for

studies conducted under an FDA-awarded IND. May be continued on a separate sheet, and designated as "(14)e"

(15) Study Objective: To determine if pentoxifylline is more effective than placebo in improving sexual function in non-insulin dependent diabetic men.

(16) Technical Approach: A single center, double-blind, placebo controlled study to examine the efficacy of pentoxifylline in improving sexual function in impotent NIDDM men. Diabetic men with impotence who meet the protocol entrance criteria will be randomly assigned placebo or pentoxifylline for 12 weeks. After completion of the treatment course subjects will be reevaluated, and groups will be compared to determine beneficial effects.

(17) Progress: No progress has been made on this study. Necessary equipment is still on order. Equipment reordered.

(1)	Date: 30 Sep 90 (2) Prctoc	ol #: 89/109 (3) Status: Ongoing
(4)	Title: The Effect of Percuta Tube Placement on Gas	neous Endoscopic Gastrostomy tric Emptying
(5)	Start Date: Jan 89	(6) Est Compl Date: 1990
(7)	Principal Investigator: James E. Cremins, CPT, MC	(8) Facility: FAMC
(9)	Dept/Svc: MED/Int. Med.	(10) Associate Investigators: Jeffery Dunkelberg, MAJ, MC
(11)	Key Words:	Stephen Freemen, LTC, MC
	gastric emptying	Scott E. Hallgren, MAJ, MC
	gastrostomy tube	Peter Blue, LTC, MC
(12)	Accumulative MEDCASE:* Refer to Unit Summary Sheet	
(14)	a. Date, Latest IRC Review:	b. Review Results:
c.	Number of Subjects Enrolled Dur	ring Reporting Period: 2
d. '	Total Number of Subjects Enroll	ed to Date: 2
		s reported to the FDA or sponsor for
	lies conducted under an FDA-au trate sheet, and designated as	warded IND. May be continued on a "(14)e"
	Study Objective: To define t ying.	he effect of PEG placement on gastric
subj stud char	ects' status prior to PEG pl lies at definite intervals post	e gastric emptying studies will define acement. Repeast gastric emptying procedure will allow detection of any s will impact possibly on defining a e patients.

(17) Progress: To date only two patients have been enrolled who meet the inclusion criteria. However, both subjects expressed significant improvement in life by study participation, and one subject has actually gained weight while on protocol. Insertion of the PEG has allowed the two subjects who completed this protocol adequate means of maintaining nutritional status.

FAMC A.P.R. (RCS MED 300) Detail S	ummary Sheet (HSCR 40-23 as amended)
(1) Date: 30 Sep 90 (2) Protoc	col #: 89/110 (3) Status: Ongoing
(4) Title: Cyclic Oxygen Therapy	y at Rest and During Exercise
(5) Start Date: Jan 89	(6) Est Compl Date: Jun 89
(7) Principal Investigator: Ray C. Johnson, MAJ, MC	(8) Facility: FAMC
(9) Dept/Svc: MED/Pul. Dis.	(10) Associate Investigators: Michael E. Perry, COL, MC
(11) Key Words: cyclic oxygen therapy	Peter Blue, COL, MC
(12) Accumulative MEDCASE:* *Refer to Unit Summary Sheet	(13) Est Accum OMA Cost:* t of this Report

	a. Date, Latest IRC Review:	
c.	Number of Subjects Enrolled During Re	eporting Period:
d.	Total Number of Subjects Enrolled to I	Date: 10
e.	Note any adverse drug reactions repor	rted to the FDA or sponsor for
stud	lies conducted under an FDA-awarded	IND. May be continued on a
sepa	rate sheet, and designated as "(14)e"	"

(15) Study Objective: To determine if cyclic oxygenation can be used as an oxygen conservation measure. To determine physiologic correlates of efficacy.

(16) Technical Approach: A "baseline" continuous flow rate will be determined for each subject. The timing sequence and cycling flow will identify the corrected cycle flow for each subject at rest. The studies will be repeated while the subjects exercise to ascertain exercise baseline flows as a benchmark for comparison, to determine optimum timing sequences independant of resting conditions and to determine the effect of higher cycling flows.

(17) Progress: Preliminary findings indicate some people have good response to this therapy (two out of ten). The other subjects did not experience benefit. No subjects experienced adverse reactions.

Publications and Presentations: None.

FAMC A.P.R. (RCS MED 300) Detail Summary Sheet (HSCR 40-23 as amended) 30 Sep 90 (2) Protocol #: 89/111  $\overline{(1)}$ Date: (3) Status: Ongoing Multicenter Clinical Evaluation of Penicillin (4) Title: Skin Testing Materials (5) Start Date: (6) Est Compl Date: (7)Principal Investigator: (8) Facility: FAMC James S. Brown, COL, MC (9) Dept/Svc: MED/Allergy Svc (10) Associate Investigators: (11) Key Words: Robert Ledoux, DAC penicillin minor determinants (12)Accumulative MEDCASE:\* (13) Est Accum OMA Cost:\* \*Refer to Unit Summary Sheet of this Report (14) a. Date, Latest IRC Review: b. Review Results: c. Number of Subjects Enrolled During Reporting Period: 70 d. Total Number of Subjects Enrolled to Date: 148 e. Note any adverse drug reactions reported to the FDA or sponsor for studies conducted under an FDA-awarded IND. May be continued on a separate sheet, and designated as "(14)e" Study Objective: To determine the optimal test reagent (15)in assessment for anaphylactic grade sensitivity to minor determinants of penicillin. (16) Technial Approach: Prick and intradermal skin testing.

(17) Progress: 148 patients have been studied to date A number of individuals with a history of penicillin sensitivity have been tested and found to be positive to several of the test reagents. None of the negative controls have had positive tests. Benefits include demonstration of possible drug sensitivity. Need 50-60 persons who are history negative as controls and will be able to complete the study.

- (1) Date: 30 Sep 90 (2) Protocol #: 89/112 (3) Status: Terminated
- (4) Title: The Use of Megestrol Acetate to Treat Cachexia in Patients with Chronic Obstructive Pulmonary Disease and the Possible Improvement of Pulmonary Function
- (5) Start Date: Apr 89 (6) Est Compl Date: 1991
- (7) Principal Investigator: (8) Facility: FAMC James I. Meyer, CPT, MC

(9)	Dept/Svc: MED/Pulmonary	(10) Associate Investigators:
		Marin Kollef, CPT, MC
(11)	Key Words:	Michael E. Perry, COL, MC

(12) Accumulative MEDCASE:\* (13) Est Accum OMA Cost:\*
 \*Refer to Unit Summary Sheet of this Report

(14) a. Date, Latest IRC Review: \_\_\_\_\_b. Review Results: \_\_\_\_\_ c. Number of Subjects Enrolled During Reporting Period: \_\_\_\_2 d. Total Number of Subjects Enrolled to Date: \_\_\_\_\_4 e. Note any adverse drug reactions reported to the FDA or sponsor for studies conducted under an FDA-awarded IND. May be continued on a separate sheet, and designated as "(14)e" None

(15) Study Objective: To se if patients with COPD improve pulmonary function with wt gain 2° to using megestrol.

(16) Technical Approach: Clinial Trial.

(17) Progress: A total of four patients have been enrolled. Data collection is complete. Patients report improved appetite and well being. Study terminated due to insufficient patient referral.

FAMC A.P.R. (RCS MED 300) Detail Summary Sheet (HSCR 40-23 as amended) 30 Sep 89 (2) Protocol #: 89/113 (3) Status: Terminated (1)Date: (4) LCSG NC 3 Natural History Registry for Patients with Title: Stage II Non-Small Cell Lung Cancer (5) Start Date: (6) Est Compl Date: (7)Principal Investigator: (8) Facility: FAMC Thomas Cosqriff, COL, MC (10) Associate Investigators: (9) Dept/Svc:MED/Hem/Oncol (11) Key Words: (12)Accumulative MEDCASE:\* (13) Est Accum OMA Cost:\* \*Refer to Unit Summary Sheet of this Report

(14) a. Date, Latest IRC Review: \_\_\_\_\_b. Review Results:\_\_\_\_\_ c. Number of Subjects Enrolled During Reporting Period:\_\_\_\_\_\_ d. Total Number of Subjects Enrolled to Date: \_\_\_\_\_1 e. Note any adverse drug reactions reported to the FDA or sponsor for studies conducted under an FDA-awarded IND. May be continued on a separate sheet, and designated as "(14)e"

(15) Study Objective: To participate in the LCSG group protocol.

(16) Technical Approach: See Protocol.

(17) Progress: Closed.

(1) Date: 30 Sep 90 (2) Protocol #: 89/114 (3) Status: Ongoing

(4) Title: Response of Arthritis and Microscopic Colitis to Sulfasalazine in Rheumatoid Arthritis Patients

(5) Start Date: 1989

(6) Est Compl Date: 1992

(7) Principal Investigator: (8) Facility: FAMC Raymond J. Enzenauer, MAJ, MC

(9)	Dept/Svc: MED/Rheumatology	(10) Associate Investigators:
		Sterling G. West, MD
(11)	Key Words:	James Singleton, MD
		Stephen Freeman, MD
		Kenneth Sherman, MD, Ph.D.

(12) Accumulative MEDCASE:\* (13) Est Accum OMA Cost:\*
 \*Refer to Unit Summary Sheet of this Report

(14) a. Date, Latest IRC Review: <u>May 90</u> b. Review Results: <u>Approved</u> c. Number of Subjects Enrolled During Reporting Period: \_\_\_\_\_\_\_ d. Total Number of Subjects Enrolled to Date: <u>9 patients entered</u> e. Note any adverse drug reactions reported to the FDA or sponsor for studies conducted under an FDA-awarded IND. May be continued on a separate sheet, and designated as "(14)e"

(15) Study Objective: To evaluate the effect of sulfasalazineor both microscopic colitis and arthritis in RA.

(16) Technical Approach: See Protocol.

(17) Progress: Approximately 8 total control colonoscopies with biopsy have been completed per the protocol addendum; one patient was entered onto the sulfasalazine protocol, however she discontinued her medication after less than one month due to gastrointestinal intolerance. Principal Investigator is due to PCS, Dr. West will assign a new PI.

FAMC A.P.R. (RCS MED 300) Detail Summary Sheet (HSCR 40-23 as amended)
(1) Date: 30 Sep 90 (2) Protocol #: 89/115 (3) Status: Ongoing
(4) Title: The Effect of Congestisve Heart Failure (CHF) on the Erythrocyte Sedimentation Rate (ESR)
(5) Start Date: Aug 89 (6) Est Compl Date: Aug 91
<pre>(7) Principal Investigator: (8) Facility: FAMC Mitchell Kruger, CPT, MC</pre>
(9) Dept/Svc: Cardiology Svc (10) Associate Investigators: Raymond Enzenauer, MAJ, MC
<pre>(11) Key Words: congestive heart failure erythrocyte sedimentation rate (12) Accumulative MEDCASE:* (13) Est Accum OMA Cost:* *Refer to Unit Summary Sheet of this Report</pre>
<ul> <li>(14) a. Date, Latest IRC Review: _6/90b. Review Results: _Ongoing_</li> <li>c. Number of Subjects Enrolled During Reporting Period:</li> <li>d. Total Number of Subjects Enrolled to Date:</li> <li>e. Note any adverse drug reactions reported to the FDA or sponsor for studies conducted under an FDA-awarded IND. May be continued on a</li> </ul>
separate sheet, and designated as "(14)e"
(15) Study Objective: To establish the effect of acute uncomplicated CHF on the ESR and attempt to analyze specific variables affecting the ESR in the setting of CHF.
(16) Technical Approach: Fifty patients evaluated will be admitted for routine elective cardiac catheterization while fifty patients evaluated will be admitted for treatment of congestive heart failure. This study will analyze certain blood chemistries that are not routinely drawn for examination in patients with CHF or for routine cardiac catheterization.
(17) Progress: Control subjects have been entered into the study. Patient's with CHF have been difficult to obtain. Many were excluded because of acute MI, some with CHF could not have appropariate labs drawn.

(1) Date: 30 Sep 90 (2) Protocol #: 89/116 (3) Status: Terminated

(4) Title: Atrial Natriuretic Peptide (ANP) Levels in Patients With VVI Pacing With and Without Ventriculoatrial (VA) Conduction Versus Dual Chamber Pacing

(5) Start Date: Aug 89 (6) Est Compl Date: Oct 89

(7) Principal Investigator: (8) Facility: FAMC John Madonna, CPT, MC

(9) Dept/Svc: Internal Medicine

(10) Associate Investigators: John Van Deren, MAJ, MC

(11) Key Words: atrial natriuretic peptide pacemaker syndrome

(12) Accumulative MEDCASE:\* (13) Est Accum OMA Cost:\*
 \*Refer to Unit Summary Sheet of this Report

(14) a. Date, Latest IRC Review: \_\_\_\_\_\_b. Review Results: \_\_\_\_\_\_ c. Number of Subjects Enrolled During Reporting Period: \_\_\_\_\_\_ d. Total Number of Subjects Enrolled to Date: \_\_\_\_\_\_

e. Note any adverse drug reactions reported to the FDA or sponsor for studies conducted under an FDA-awarded IND. May be continued on a separate sheet, and designated as "(14)e"

(15) Study Objective: To obtain data which could possibly add information about the pathophysiology of Pacemaker Syndrome.

(16) Technical Approach: To take patients who have a dual chamber pacemaker and measure serum ANP levels while they are in dual chamber pacing mode, and compare these serum ANP levels with levels obtained while these patients are in the VVI pacing mode. We will also document VA conduction while in the VVI mode and relate this phenomenon to serum ANP levels.

(17) Progress: Protocol was administratively terminated.

Publications and Presentations: None.

FAMC A.P.R. (RCS MED 300) Detail Summar	ry Sheet (HSCR 40-23 as amended)
(1) Date: 30 Sep 90 (2) Protocol #	: 89/117 (3) Status: Ongoing
(4) Title: Evaluation of Thermography Phase Skin Tests	in the Delineation of Late
(5) Start Date: Sep 89 (6)	Est Compl Date: Mar 90
<pre>(7) Principal Investigator: (8)    James Brown, COL, MC</pre>	Facility: FAMC
(9) Dept/Svc: Allergy Svc	(10) Associate Investigators: Edward Green, COL, MC
(11) Key Words: skin tests thermography	Richard Sherman, MAJ, MS Richard Weber, COL, MC
<pre>(12) Accumulative MEDCASE:* (1  *Refer to Unit Summary Sheet of t</pre>	3) Est Accum OMA Cost:* his Report
d. Total Number of Subjects Enrolled t e. Note any adverse drug reactions re studies conducted under an FDA-award separate sheet, and designated as "(14 (15) Study Objective: The accurat involvement in the late phase reaction a tool in studying the immunologic rea	ed IND. May be continued on a )e" e measurement of the area of would enhance this parameter as
(16) Technical Approach: Skin test mallergic and six non-allergic voluphotographed using the thermographic until the maximal immediate reaction minutes), and then photographed hourly be recorded on a VCR. Visual estimatic by circumscribing the area of involv transferring the image to paper using	Inteers. The sites will be camera from the time of testing has been reached (usually 15-20 for six hours. All studies will ons of reaction size will be made ement with a ballpoint pen and
(17) Progress: Subjects are currently approved study. Six subjects complete	y being enrolled in this recently , need 2-4 more.
Publications: Brown J, et al: Evaluati of Late Phase Skin Tests. J All Clin I	
Presentations: Brown J: Evaluation of T Phase Skin Tests: Presented: 46th Ann of Allergy and Immunology, Baltimore,	nual Meeting of American Academy

(1)	Date: 30 Sep 90 (2) Protoco	1 #: 89/118 (3) Status: Terminated
(4)	Adult Respiratory Syndi	in Intubated Patients with the come for the Evaluation of Fat es in Alveolar Characteristics
(5)	Start Date: Aug 89	(6) Est Compl Date: Jun 90
(7)	Principal Investigator: Martin Kollef, MAJ, MC	(8) Facility: FAMC
(9)	Dept/Svc: MICU Key Words:	(10) Associate Investigators: _ Vishnu Reddy, LTC, MC James Meyers, CPT, MC
intr	avenous fat emulsion therapy onary abnormalities	(13) Est Accum OMA Cost:*
d. e. stud	a. Date, Latest IRC Review: Number of Subjects Enrolled Duri Total Number of Subjects Enroll	_6/90b. Review Results: ng Reporting Period: ed to Date: s reported to the FDA or sponsor for arded IND. May be continued on a
(BAI	) to detect changes in the chem:	ne abilaity of bronchoalveolar lavage ical and histologic properties of the of intravenous fat emulsion therapy.
afte lava	be analyzed and compared to one r administration of the intral ge fluid will be compared to on	glyceride levels in the lavage fluid e another for ten patients before and ipid. The Oil Red O stains of the ne another and analyzed for staining fat in the fluid itself. Cell counts

(17) Progress: Three patients enrolled without any evidence of fat on BAC samples so the protocol was terminated. My method is not sensitive enough to find fat in BAL fluid at present time.

Publications and Presentations: None.

144

will be made in the lavage fluid in a standard manner.

FAMC A.P.R. (RCS MED 300) Detail Summary Sheet (HSCR 40-23 as amended) (2) Protocol #: 89/119 Status: Ongoing 30 Sep 90 (3) (1)Date: Title: Development of a Cardiopulmonary Resuscitation (CPR) (4)Information Sheet and Assessment of Patient and Staff Response (6) Est Compl Date: (5) Start Date: Oct 89 Sep 91 (7)Principal Investigator: (8) Facility: FAMC Rose Gates, MAJ, An (10) Associate Investigators: (9)Dept/Svc: Hema/Oncol Michael Weaver, COL, MC (11) Key Words: Robert Gates, MAJ, MC cardiopulmonary resuscitation do-not-resuscitate order Accumulative MEDCASE:\* (13) Est Accum OMA Cost:\* (12)\*Refer to Unit Summary Sheet of this Report (14) a. Date, Latest IRC Review: b. Review Results: c. Number of Subjects Enrolled During Reporting Period: d. Total Number of Subjects Enrolled to Date: 219 Note any adverse drug reactions reported to the FDA or sponsor for e. studies conducted under an FDA-awarded IND. May be continued on a separate sheet, and designated as "(14)e" (15) Study Objective: a) To assess the acceptability of an information sheet on CPT to both patients and professional staff; b) To determine the attitude of patients and professional staff regarding discussion of CPR and CPR options. (16) Technical Approach: A CPR information shee, and questionnaire will distributed as per objective. Discussions will be held at the time of collection of the questionnaires.

(17) Progress: Twenty-seven patient surveys have been completed; would like to collect approximately 25 more. Benefits subjects experience information about CPR options. Plan to ammend this protocol for survey of patients with revised information sheet and more detailed patient questionnaire.

FAMC	A.P.R.	(RCS MED 300) Detail Summary Sheet (HSCR 40-23 as amended)
(1)	Date:	30 Sep 89 (2) Protocol #: 89/120A (3) Status: Completed
(4)	Title:	Mediastinal Tamponade Due to Closed Thoracostomy in a Goat
(5)	Start I	Date: Sep 1989 (6) Est Compl Date: Jan 90
(7)		pal Investigator: (8) Facility: FAMC H. Kollef, MAJ, MC
(9)	Dept/S	Svc: Pulmonary Dis. Svc. (10) Associate Investigators:
(11)	Key Wor	rds: Douglas Dothager, CPT, MC

(11) Key Words: tamponade thoracostomy

(12) Accumulative MEDCASE:\* (13) Est Accum OMA Cost:\* \*Refer to Unit Summary Sheet of this Report

(14) a. Date, Latest IRC Review: \_\_\_\_\_b. Review Results: \_\_\_\_\_b.
c. Number of Subjects Enrolled During Reporting Period: \_\_\_\_\_\_

d. Total Number of Subjects Enrolled to Date:
e. Note any adverse drug reactions reported to the FDA or sponsor for studies conducted under an FDA-awarded IND. May be continued on a separate sheet, and designated as "(14)e"

(15) Study Objective: To document objectively in an animal model whether a closed thoracostomy tube can cause impairment in cardiac output and thus hypotension by tamponading the inferior vena cava or right ventricle.

(16) Technical Approach: The design of the study is a prospective animal model which will evaluate the above stated hypothesis.

(17) Progress: Completed.

Publications and Presentations: Publication pending approval in Chest.

FAMC	A.P.R. (RCS MED 300) Detail Sur	nmary Sheet (HSCR 40-23 as amended)
(1)	Date: 30 Sep 90 (2) Protoco	ol #: 90/100 (3) Status: Ongoing
(4)		and Aggregation and Whole Blood in Human Thyroid Disease
(5)	Start Date: 1990	(6) Est Compl Date:
(7)	Principal Investigator: Lynn F. Abrams, CPT, MC	(8) Facility: FAMC
(9)	Dept/Svc: Endocrinology	(10) Associate Investigators: Gerald S. Kidd, COL, MC
(11)	Key Words:	John A. Merenich, MAJ, MC Michael T. McDermott, LTC, MC Chris White, MAJ, MS
(12)	Accumulative MEDCASE:* *Refer to Unit Summary Sheet o	(13) Est Accum OMA Cost:* f this Report
(14)	a. Date. Latest IRC Review:	b. Review Results:

(14) a. Date, Latest IRC Review: \_\_\_\_\_b. Review Results: \_\_\_\_\_c. Number of Subjects Enrolled During Reporting Period: \_\_\_\_\_\_d. Total Number of Subjects Enrolled to Date: \_\_\_\_\_15\_\_\_\_e. Note any adverse drug reactions reported to the FDA or sponsor for studies conducted under an FDA-awarded IND. May be continued on a separate sheet, and designated as "(14)e"

(15) Study Objective: To determine the roles of thromboxane and prostacyclin in mediating the phenomenon associated with thyroid dysfunction.

(16) Technical Approach: See protocol.

(17) Progress: Fifteen patients as of this date, no data yet.

FAMC A.P.R. (RCS MED 300) Detail Summary Sheet (HSCR 40-23 as amended) Date: 30 Sep 90 (2) Protocol #: 90/101 (3) Status: Completed (1)Title: Study of the Efficacy of Influenza Vaccine in Chronic (4)Lung Disease - Serologic Response and Disease Prevention (6) Est Compl Date: 1990 (5) Start Date: 1989 (7) Principal Investigator: (8) Facility: FAMC Richard Winn, LTC, USAF, MC (9) Dept/Svc: (10) Associate Investigators: Gordon Meiklejohn, MD (11) Key Words: SSG Kenneth Williams influenza vaccine serologic response (12) Accumulative MEDCASE:\* (13) Est Accum OMA Cost:\* \*Refer to Unit Summary Sheet of this Report (14) a. Date, Latest IRC Review: b. Review Results: c. Number of Subjects Enrolled During Reporting Period: Total Number of Subjects Enrolled to Date: d. Note any adverse drug reactions reported to the FDA or sponsor for e. studies conducted under an FDA-awarded IND. May be continued on a separate sheet, and designated as "(14)e" (15) Study Objective: To address influenza, vaccine serologic response and protective efficacy among patients with chronic structural lung disease in a prospective fashion. Technical Approach: Serum will be drawn from each patient prior (16) to vaccine administration, 4-6 weeks following vaccination and at the conclusion of influenza season. (17) Progress: Serologic and viral isolation studies are being performed by Dr. Meiklejohn at CU Medical Center. Publications and Presentations: None

FAMC	A.P.R. (RCS MED 300) Detail Su	mmary Sheet (HSCR 40-23 as amended)
(1)	Date: 30 Sep 90 (2) Protoc	col #: 90/102 (3) Status: Ongoing
(4)	Title: Effect of Prolonged Ad Water Purification Tab	lministration of Iodine Containing olets in Man
(5)	Start Date: 1990	(6) Est Compl Date:
(7)	Principal Investigator: Michael T. McDermott, LTC, MC	(8) Facility: FAMC
(9) (11)	Dept/Svc: Endocrinology Key Words:	(10) Associate Investigators: William J. Georgitis, LTC, MC
(12)	Accumulative MEDCASE:*	(13) Est Accum OMA Cost:*

\*Refer to Unit Summary Sheet of this Report

(14) a. Date, Latest IRC Review: \_\_\_\_\_b. Review Results:\_\_\_\_\_ c. Number of Subjects Enrolled During Reporting Period: \_\_\_\_\_ d. Total Number of Subjects Enrolled to Date:

e. Note any adverse drug reactions reported to the FDA or sponsor for studies conducted under an FDA-awarded IND. May be continued on a separate sheet, and designated as "(14)e"

(15) Study Objective: To determine if prolonged iodine administration (3 mos) causes persistent hypothyroidism or if compensation occurs and if goiters occur.

(16) Technical Approach: Iodine containing water purification tablets (4 tabs/day, 8mg iodine/tab) will be given to 15 subjects for 3 months. Baseline studies will include thyroid hormone and TSH levels, a TRH test, a radioactive iodine uptake and thyroid ultrasound thereafter, thyroid hormone levels, tSH and TRH test will be repeated at 7, 28 and 90 days. The radioactive iodine uptake will be separated at 7 and 90 days and the thyroid ultrasound will be repeated at 90 days.

(17) Progress: None thus far. We have been unable, so far, to standardize the thyroid ultrasound measurement.

FAMC A.P.R. (RCS MED 300) Detail Summary Sheet (HSCR 40-23 as amended) 30 Sep 90 (2) Protocol #: 90/103 (3) Status: Ongoing (1)Date: The Limulus Amoebocyte Lysate Assay for the Diagnosis (4)Title: of Spontaneous Bacterial Peritonitis in Ascitic Fluid (5) Start Date: 1990 (6) Est Compl Date: June 1991 Principal Investigator: (8) Facility: FAMC (7) Kenneth E. Sherman, MAJ, MC Dept/Svc: Gastro. (10) Associate Investigators: (9) Stephen Freeman, LTC, MC (11) Key Words: limulus SBP Accumulative MEDCASE:\* (12)(13) Est Accum OMA Cost:\* \*Refer to Unit Summary Sheet of this Report

(14) a. Date, Latest IRC Review: \_\_\_\_\_b. Review Results:\_\_\_\_\_ c. Number of Subjects Enrolled During Reporting Period: \_\_\_8\_\_\_\_ d. Total Number of Subjects Enrolled to Date: \_\_\_\_\_8\_\_\_\_ e. Note any adverse drug reactions reported to the FDA or sponsor for studies conducted under an FDA-awarded IND. May be continued on a separate sheet, and designated as "(14)e"

(15) Study Objective: Determine efficacy of the limulus amoebocyte lysate assay in the early diagnosis of Gram negative spontaneous bacterial peritonitis.

(16) Technical Approach: The limulus assay is run on peritoneal fluid obtained from patients with ascites, and then compared to standard cell count/culture definitions of SBP.

(17) Progress: No cases of gram negative SBP have been seen since the onset of this study at this hospital. The cases examined to date were all negative by the limulus assay, as would be expected. However, several cases resulted in a negative inhibition control, indicating reaction inhibition does occur.

FAMC A.P.R. (RCS MED 300) Detail Summary Sheet (HSCR 40-23 as amended) 30 Sep 90 (2) Protocol #: 90/104 (3) Status: Completed (1)Date: (4) Group C/Treatment Protocol: Levamisole (NSC 177023) Title: Plus 5-Fluorouracil as an Adjuvant to Surgerv for Resectable Adenocarcinoma of the Colon (NCI Protocol 89 - 0017) (6) Est Compl Date: 1990 (5) Start Date: 1990 (7)Principal Investigator: Facility: (8) FAMC Patrick Judson, MAJ, MC Dept/Svc: Hem/Onc Svc (9) (10) Associate Investigators: (11) Key Words: (12)Accumulative MEDCASE:\* (13) Est Accum OMA Cost:\* \*Refer to Unit Summary Sheet of this Report (14) a. Date, Latest IRC Review: b. Review Results: c. Number of Subjects Enrolled During Reporting Period: Total Number of Subjects Enrolled to Date: d. Note any adverse drug reactions reported to the FDA or sponsor for e. studies conducted under an FDA-awarded IND. May be continued on a separate sheet, and designated as "(14)e" (15) Study Objective: To make Levamisole available to treat patients until FDA approval is obtained.

(16) Technical Approach: Per NCI protocol.

(17) Progress: Approximately 5 patients were treated. Drug recently approved by the FDA. Protocol no longer needed.

ГАМС		•	- <u>-</u>						)-23 as a	
(1)	Date:	30 S	ep 90	(2)	Protocol	. #:	90/105	(3)	Status:	Ongoing
(4)	Title:				Prevalenc oagulati		Hematur	ia in	Patients	; on
(5)	Start I	Date:	1990			(6	) Est C	ompl C	ate:	
(7)			nvestiga sbargen			(8	) Faci	lity:	FAMC	
(9) (11)	Dept/Sy Key Won hematun anticoa	rds: ria	ephrolog	gy Sv	c	(1			Investig Culclas	
(12)	Accum *Refer				Sheet of				Cost:*	
c. N ā. 7 e. 1 stud:	Number c Fotal Nu Note any ies con	of Sub umber y adve ducte	jects E of Subj erse dru d under	nroll jects ug re an	led Durir Enrolle actions	lg Rep d to repor ded	Dorting Date: ted to IND. M	Period	ults: l:180 DA or spo continu	nsor for
	Study nticoagu					idenc	e and p	revela	nce of h	ematuria
(16) clin:		ical <i>P</i>	Approach	h: U	A perfor	med m	ontly of	n pati	ents in	coumadin
(17)	Progre	ess:	Approx	imate	lv 1200	pt/ma	nths fo	llowur	).	

Publications and Presentations: Abstract submitted to Army Regional ACP meeting.

FAMC	A.P.R. (RCS MED 300) Detail Sum	mary Sheet (HSCR 40-23 as amended)
(1)	Date: 30 Sep 90 (2) Protocol	#: 90/106 (3) Status: Completed
(4)	Title: Self-Treatment of Anaph Population	ylaxis in an Outpatient
(5)	Start Date: 1990	6) Est Compl Date:
(7)	Principal Investigator: ( Paul R. Sklarew, CPT, MC	8) Facility: FAMC
(9) (11)	Dept/Svc: Allergy Svc ( Key Words:	10) Associate Investigators: David L. Goodman, LTC, MC

(12) Accumulative MEDCASE:\* (13) Est Accum OMA Cost:\*
 \*Refer to Unit Summary Sheet of this Report

(14) a. Date, Latest IRC Review: \_\_\_\_\_b. Review Results: \_\_\_\_\_c. Number of Subjects Enrolled During Reporting Period: \_\_\_\_65\_\_\_\_d. Total Number of Subjects Enrolled to Date: \_\_\_\_\_65\_\_\_\_e. Note any adverse drug reactions reported to the FDA or sponsor for studies conducted under an FDA-awarded IND. May be continued on a separate sheet, and designated as "(14)e"

(15) Study Objective: To study the factors which influence a physician's decision to prescribe epinephrine and a patient's decision to self inject the epinephrine.

(16) Technical Approach: I have received completed questionaires from 65 patients who received epinephrine kits at FAMC.

(17) Progress: The study has been completed and is being prepared for presentation.

Publications and Presentations: Presertation at the 1990 American College of Allergy & Immunology Meeting; abstract publication in the Annals of Allergy, 1991, and the publication sometime in 1991 or 1992.

(1) Date: 30 Sep 90 (2) Protocol #: 90/107 (3) Status: Ongoing

(4) Title: A Double-Blind, Placebo-Controlled Randomized Trial of the Clinical and Hemodynamic Effects of Vasopressin in Patients with Cirrhosis and Acute Variceal Hemorrhage --A Multi-center Study

- (5) Start Date: 1990 (6) Est Compl Date:
- (7) Principal Investigator: Michael Fisher, CPT, MC

(8) Facility: FAMC

(9) Dept/Svc: Gastro.

(10) Associate Investigators: Stephen Freeman, LTC, MC

- (11) Key Words: vasopressin variceal hemorrhage
- (12) Accumulative MEDCASE:\* (13) Est Accum OMA Cost:\* \*Refer to Unit Summary Sheet of this Report

(14) a. Date, Latest IRC Review: \_\_\_\_\_b. Review Results:\_\_\_\_\_ c. Number of Subjects Enrolled During Reporting Period:\_\_\_\_\_

d. Total Number of Subjects Enrolled to Date: e. Note any adverse drug reactions reported to the FDA or sponsor for studies conducted under an FDA-awarded IND. May be continued on a separate sheet, and designated as "(14)e"

Study Objective: Clinical: to evaluate the effect of vasopressin (15) on the volume of variceal bleeding, early rebleeding, and death from bleeding compared to placebo. Hemodynamic: (1) to determine the relationship between the infusion rate of vasopressin, hepatic extraction of vasopressin, peripheral plasma concentration of vasopressin, and its clinical efficacy; (2) to determine whether hemodynamic tachyphylaxis occurs during prolonged infusion of vasopressin; (3) to determine whether abrupt discontinuation of vasopressin causes a rebound increase in portal pressure.

(16) Technical Approach: Multicenter, double-blind, placebo-controlled, randomized trial using a medical intensive care unit patient population.

(17) Progress: Patient accrual continues. Data analysis will be performed when the code is broken.

Publications and Presentations: None

	·	ummary Sheet (HSCR 40-23 as amended)
(1)	Date: 30 Sep 90 (2) Protoc	<pre>col #: 90/108 (3) Status: Ongoing</pre>
(4)		ce Plethymography, Venogram and Diagnosing Deep Venous Thrombosis
(5)	Start Date: 1990	(6) Est Compl Date:
(7)	Principal Investigator: David Kristo, CPT, MC	(8) Facility: FAMC
(9)	Dept/Svc: Int. Med.	(10) Associate Investigators: Marin Kollef, MAJ, MC
(11)	Key Words:	James Luethke, CPT, MC
(12)	Accumulative MEDCASE:* *Refer to Unit Summary Sheet of	(13) Est Accum OMA Cost:* of this Report

(14) a. Date, Latest IRC Review: \_\_\_\_\_b. Review Results: \_\_\_\_\_ c. Number of Subjects Enrolled During Reporting Period: \_\_\_\_\_ d. Total Number of Subjects Enrolled to Date: \_\_\_\_\_15\_\_\_\_ e. Note any adverse drug reactions reported to the FDA or sponsor for studies conducted under an FDA-awarded IND. May be continued on a separate sheet, and designated as "(14)e"

(15) Study Objective: To compare IPG and doppler vs and with venogram at this facility.

(16) Technical Approach: A blinded comparison fo the three studies.

(17) Progress: 15 patients enrolled to date.

Publications: Abstract sent to American Thoracic Society October 1990.

Presentations: None

(1)	Date: 30 Sep 90 (2) Proto	<pre>pcol #: 90/109 (3) Status: Ongoing</pre>
(4)	Title: Altitude Effects on O in Acclimatized Fit T	xygen Kinetics During Exercise roops
(5)	Start Date: 1990	(C) Est Compl Date:
(7)	Principal Investigator: Michael E. Perry, COL, MC	(8) Facility: FAMC
(9)	Dept/Svc: Pulmonary Svc	(10) Associate Investigators: James Meyers, CPT, MC
(11)	Key Words: altitude exercise oxygen kinetics	
(12)	Accumulative MEDCASE:* *Refer to Unit Summary Sheet	(13) Est Accum OMA Cost:* of this Report
d. : e. : stud.	Number of Subjects Enrolled Du Fotal Number of Subjects Enro Note any adverse drug reactio	Iring Reporting Period:29 lled to Date:29 ns reported to the FDA or sponsor for warded IND. May be continued on a
(15) perf	Study Objective: To demons ormance and oxygen kinetics i	trate effects of altitude on exercise n altitude-acclimatized troops.
(16)	Technical Approach: Troops	s stationed at altitude for a least 1

(16) Technical Approach: Troops stationed at altitude for a least 1 year will undergo formal exercise testing both at altitude and at sea level.

(17) Progress: 29 subjects have completed studies at 5800 ft elevation (Ft. Carson) and -300 ft elevation (Death Valley, CA). Data indicates profound effects on ventilation parameters and also on oxygen kinetics. Data is still being analyzed for anaerobic threshold determinations as well as additional parameters of oxygen kinetics.

Publications and Presentations: Submitted, pending acceptance.

FAMC A.P.R. (RCS MED 300) Detail Summary Sheet (HSCR 40-23 as amended) (2) Protocol #: 90/110 30 Sep 90 (3) Status: Ongoing Date: (1)Title: Effects of Altered Calcium on Blood Pressure (4) (6) Est Compl Date: (5) Start Date: 1990 1991 Principal Investigator: (8) Facility: FAMC (7) James A. Hasbargen, LTC, MC (9) Dept/Svc: Nephrology Svc (10) Associate Investigators: Philip S. Travis, MAJ, MC (11) Key Words: renal failure dialysis hypercalcienia hypertension (12) Accumulative MEDCASE:\* (13) Est Accum OMA Cost:\* \*Refer to Unit Summary Sheet of this Report (14) a. Date, Latest IRC Review: \_\_Jan\_\_\_b. Review Results: \_ c. Number of Subjects Enrolled During Reporting Period: Total Number of Subjects Enrolled to Date: d. e. Note any adverse drug reactions reported to the FDA or sponsor for studies conducted under an FDA-awarded IND. May be continued on a separate sheet, and designated as "(14)e" (15) Study Objective: Establish the effect of high calcium dialysate with calcium supplementation vs low calcium dialysate without calcium supplementation on blood pressure. (16)Technical Approach: Randomized prospective crossover study utilizing a low or high calcium dialysate bath in the correction of hypertension in patients with renal failure. Progress: Patient enrollment continues. Insufficient data for (17) analysis at this time. Publications and Presentations: None.

- (2) Protocol #: 90/111A (3) Status: Ongoing Date: 30 Sep 90  $\overline{(1)}$
- Prevention of Pseudomonas Colonization by Saccharomyces (4) Title: boulardii or Lactobacillus Acidophilus in Antibiotic Treated Mice

(8)

(5) Start Date: 1990 (6) Est Compl Date:

- (7) Principal Investigator: Mark J. Jarek, CPT, MC
- (10) Associate Investigators: (9) Dept/Svc: Pulmonary Svc
- (11) Key Words:

Marin Kollef, MAJ, MC Raymond Johnson, MAJ, MC

Facility: FAMC

(12) Accumulative MEDCASE:\* (13) Est Accum OMA Cost:\* \*Refer to Unit Summary Sheet of this Report

(14) a. Date, Latest IRC Review: b. Review Results: c. Number of Subjects Enrolled During Reporting Period: Total Number of Subjects Enrolled to Date: d.

Note any adverse drug reactions reported to the FDA or sponsor for e. studies conducted under an FDA-awarded IND. May be continued on a separate sheet, and designated as "(14)e"

Study Objective: То prove a benefit of prophylactic (15)administration of either Saccharomyces boulardii or Lactobacillus acidophilus in the prevention of enteric Pseudomonas colonization in mice treated with antibiotics.

Technical Approach: See protocol. (16)

Progress: This study has never been started due to difficulties (17) in obtaining support for maintenance of the study animals. No plans to continue it in the near future exist.

FAMC	A.P.R.	(RCS	MED 300)	Detail	l Summar	y Sheet (	HSCR 40	<b>-23 as</b> a	mended)
(1)	Date:	30 S	ep 90	(2) Pr	otocol	#: 90/112	(3)	Status:	Ongoing
(4)	Title:	Hemod	catory So chromatos ates Meli	sis Amc	ong Pati	cect Bioc ents with	hemical n Non-Ir	Evidenc nsulin D	e of ependent
(5)	Start I	Date:	1990		(6)	Est Comp	l Date:		
(7)			nvestiga enich, M		(8)	Facilit	y: FAM	С	
(9)	Dept/Sv	vc: Ei	ndocrine		(10)	Associa Michael	te Inve	stigator ermott,	S:
$\overline{(11)}$	Key Wo	rds:				Donna B			Lie, ne
<b>、 /</b>	··· •							ly, MAJ,	MC
						Vishnu Darci D		Y, LTC,	MC
						Darci D	. Ashte	Y, DAC	
(12)						3) Est Ac his Repor		Cost:*	
c. 1 d. 1 e. 1 stud	Number c Total Nu Note any ies con	of Sub umber y advo ducte	jects En of Subj erse dru	rolled ects En g react an FDJ	During rolled ions re A-awarde	b. Rev Reporting to Date: ported to d IND. )e"	Period	:32 A or spo	0 onsor for

Study Objective: To provide a systemic means for all NIDDM (15) patients at FAMC to be screened and to make physicians aware of the need for this intervention.

(16) Technical Approach: See protocol.

(17) Progress: 320 patients screened to date, no complications. POC is Dr. McNally and Dr. McDermott.

Publications and Presentations: None

(1) Date: 30 Sep 90 (2) Protocol #: 90/113 (3) Status: Ongoing

(4) Title: Effect of Cold Remedies on Metabolic Control of Noninsulin Dependent Diabetes Mellitus

(5) Start Date: 1990 (6) Est Compl Date: 1991

(7) Principal Investigator: (8) Facility: Homer Lemar, MAJ, MC

(9) Dept/Svc: Endocrine

(10) Associate Investigators: W.J. Georgitis, LTC, MC Darci U. Ashley

FAMC

(11) Key Words: diabetes mellitus sucrose alcohol antitussive

(12) Accumulative MEDCASE:\* (13) Est Accum OMA Cost:\*
 \*Refer to Unit Summary Sheet of this Report

(14) a. Date, Latest IRC Review: \_\_\_\_\_b. Review Results: \_\_\_\_\_ c. Number of Subjects Enrolled During Reporting Period: \_\_\_5\_\_\_\_ d. Total Number of Subjects Enrolled to Date: \_\_\_\_\_5\_\_\_\_ e. Note any adverse drug reactions reported to the FDA or sponsor for studies conducted under an FDA-awarded IND. May be continued on a separate sheet, and designated as "(14)e"

(15) Study Objective: Determine if sugar and alcohol free cough formulas have clinically significantly fewer adverse metabolic effects inpatients with diabetes mellitus compared to standard (sugar and alcohol containing) cough formulas.

(16) Technical Approach: Prospective crossover study in which all subjects will take both preparations in series and effects on blood sugar and lipids will be compared. Two groups of patients will be studied (well controlled and poorly controlled) in this manner.

(17) Progress: A small number of subjects have been enrolled but have not begun the actual study.

FAMC	A.P.R. (RCS MED 300) Detail Summary Sheet (HSCR 40-23 as amended)
(1)	Date: 30 Sep 90 (2) Protocol #: 90/114 (3) Status: Ongoing
(4)	Title: Assessment of Patient Utilities for Health Outcomes: Influence on Aspirin Prophylaxis to Prevent Myocardial Infarction
(5)	Start Date: 1990 (6) Est Compl Date:
(7)	Principal Investigator: (8) Facility: FAMC Cathy Ow, MAJ, MC
(9)	Dept/Svc: Gen. Int. Med. (10) Associate Investigators:
(11)	Key Words:
(12)	Accumulative MEDCASE:* (13) Est Accum OMA Cost:* *Refer to Unit Summary Sheet of this Report

(14) a. Date, Latest IRC Review: \_\_\_\_\_b. Review Results:\_\_\_\_\_ c. Number of Subjects Enrolled During Reporting Period: \_\_\_\_\_52\_\_\_\_ d. Total Number of Subjects Enrolled to Date: \_\_\_\_\_\_52\_\_\_\_ e. Note any adverse drug reactions reported to the FDA or sponsor for studies conducted under an FDA-awarded IND. May be continued on a separate sheet, and designated as "(14)e"

(15) Study Objective: To determine what patients' utilities are for various health outcome states: (1) MI; (2) mild CVA; (3) moderate - severe CVA. Determine whether patient utilities influence decision to take ASA to prevent MI.

(16) Technical Approach: Decision analysis tree constructed using probabilities from published trials of ASA as prophylaxis against MI. Determine patient utilities by standard reference gamble interview.

(17) Progress: 52 subjects interviewed.



FAMC	C A.P.R. (RCS MED 300) Detail Sum	mary Sheet (HSCR 40-23 as amended)
(1)	Date: 30 Sep 90 (2) Protoco	01 #: 90/115 (3) Status: Ongoing
(4)	Title: Relationship of Blood F Recirculation with Vari	
(5)	Start Date: 1990 (	6) Est Compl Date:
(7)	Principal Investigator: ( James Hasbargen, LTC, MC	8) Facility: FAMC
(9)	Dept/Svc: Nephrology (	10) Associate Investigators: CPT Bergstrom
(11)	Key Words: recirculation access dialysis	
(12)	Accumulative MEDCASE:* *Refer to Unit Summary Sheet of	(13) Est Accum OMA Cost:* this Report
c. N 1. 7 ≥. N studi	a. Date, Latest IRC Review: Number of Subjects Enrolled Durin Total Number of Subjects Enrolle Note any adverse drug reactions lies conducted under an FDA-awan arate sheet, and designated as "(	ng Reporting Period: d to Date:12 reported to the FDA or sponsor for rded IND. May be continued on a
	Study Objective: Relationship rculation.	between blood pump flow rate and
(16) speed	Technical Approach: Measure re ds.	ecirculation at variable blood pump
(17)	Progress: Twelve patients enr	olled, no data yet.

(1)	Date:	30 Se	ep 90	(2) Pr	otocol #	: 90/116	(3)	Status:	Ongoing
(4)	Title:	Smok Meas	ing Ces ured Ex	sation pirator	Enhancem Y Carbon	ent by Es Monoxide	timated Level:	l Lung A S	ge and
(5)	Start	Date:	1990	<u>.                                    </u>	(6)	Est Compl	Date:	1992	
(7)			vestiga CPT, MC	tor:	(8)	Facility	: FAMO	2	
(9)	Dept/S	vc: I	nt. Med	•	(10)	Associat Michael	Weaver	COL, M	
(12)	*Refer a. Da	g cess age ilativ to Un ce, La	e MEDCA it Summ test IR	ary She C Revie	et of th w:_Jun_	Ernest D ) Est Acc is Reportb. Revi eporting	um OMA ew Resu	Cost:*	
(12) (14) c. 1 d. e. stud	smoking lung Accum *Refer a. Da Number of Total N Note an ies con	g cess age ilativ to Un ce, La of Sub imber ducted	e MEDCA it Summ test IR jects Er of Subj rse diu under	ary She C Revie wrolled ects En y react an FDA	et of th w:_Jun_ During R rolled t ions rep a-awarded	) Est Acc is Report b. Revi eporting o Date: ortcd to I IND. 1	um OMA ew Resu Period the FD2	Cost:*	
(12) (14) c. 1 d. e. stud sepa (15) upon	smoking lung Accum *Refer a. Da Number of Total N Note an ies con rate sho Study calcul	g cess age ilativ to Un ce, La f Sub- imber adve ducted eet, a Objec ated	e MEDCA it Summ test IR ects Er of Subj rse diu under nd desi tive: lung ag	ary She C Revie arolled ects En g react an FDA gnated Evaluat	et of th w:_Jun_ During R rolled t ions rep a-awarded as "(14) e the ef	) Est Acc is Report b. Revi eporting o Date: ortcd to I IND. 1	um OMA ew Resu Period the FD2 May be atient	Cost:*	onsor for and on a on based
(12) (14) c. 1 d. e. stud sepa (15) upon smok (16) meas in g grou	smoking lung Accum *Refer a. Da Number of Total N Note an ies con rate sho study calcul ing cess Urement roups p ps of s	g cess age ilativ to Un ce, La f Sub- imber , adve ducted eet, a Objec ated sation nnical and g artic: mokers	e MEDCA it Summ test IR fects Er of Subj rse diu under nd desi tive: Lung ag Appro uestion pating not pa	ary She C Revie arolled ects En g react an FDA gnated Evaluat e and n ach: naires in the articipa	et of th w:_Jun During R rolled t ions rep a-awarded as "(14) e the ef measured Initial will be current	) Est Acc is Report b. Revi eporting o Date: ortcd to I IND. P e" fect of p carbon m spirome repeated smoking e classes	um OMA ew Resu Period the FDA May be atient nonoxid try, c at 6, 2 cessat	Cost:*	on based ation or monoxide 8 months sses and
(12) (14) c. 1 d. e. stud sepa (15) upon smok (15) upon smok (16) meas grou term (17)	smoking lung Accum *Refer a. Da Number of Total N Note an ies con rate sho study calcul ing cess Urement roups p ps of s	g cess age ilativ to Un ce, La f Sub- imber ducted eet, a Objec ated sation and g artic: mokers s rate	e MEDCA it Summ test IR fects Er of Subj rse dru under nd desi tive: lung ag Appro uestion pating not pat of pat	ary She C Revie wrolled ects En y react an FDA gnated Evaluat e and m ach: naires in the wrticipa ient ed	et of th w:_Jun_ During R rolled t ions rep awarded as "(14) e the ef measured Initial will be current ting the ucation.	) Est Acc is Report b. Revi eporting o Date: ortcd to I IND. P e" fect of p carbon m spirome repeated smoking e classes	um OMA ew Resu Period the FD2 May be atient nonoxid try, o at 6, 2 cessat to eva	Cost:*	on based ation or monoxide 8 months sses and he long-

- (1) Date: 30 Sep 90 (2) Protocol #: 90/117 (3) Status: Ongoing
- (4) Title: The Effect of Prolonged Thyroxine Suppression Therapy on Thyroid Nodule Size, Cytology and Serum Thyroglobulin in Patients with Solitary Palpable Thyroid Lesions

(5) Start Date: 1990 (6) Est Compl Date:

(7) Principal Investigator: (8) Facility: FAMC John Merenich, MAJ, MC

(9) Dept/Svc: Endocrine	(10) Associate Investigators:
	Homer J. Lemar, MAJ, MC
(11) Key Words:	Gerald S. Kidd, COL, MC
	Michael McDermott, COL, MC
	William Georgitis, COL, MC
	Mark Larson, LTC, MC

(12) Accumulative MEDCASE:\* (13) Est Accum OMA Cost:\*
 \*Refer to Unit Summary Sheet of this Report

(14) a. Date, Latest IRC Review: \_\_\_\_\_b. Review Results: \_\_\_\_\_\_ c. Number of Subjects Enrolled During Reporting Period: \_\_\_\_\_\_ d. Total Number of Subjects Enrolled to Date:

e. Note any adverse drug reactions reported to the FDA or sponsor for studies conducted under an FDA-awarded IND. May be continued on a separate sheet, and designated as "(14)e"

(15) Study Objective: To determine if suppressive doses of levothyroxine (documented by an 'ultrasensitive" TSH assay) reduces the size (by ultrasound) of newly discovered, biopsy "non-malignant" thyroid ncdules; if response to suppression therapy differs between patients with truly uninodular lesions VS those in whom ultrasound examination uncovers the presence of multiple nodules; if any FNA cytologic enanges occur after a course of suppression therapy and the utility of serum thyroglobulin as a biochemical marker of changes in nodular size or cytology.

(16) Technical Approach: See protocol.

(17) Progress: No data yet, placebo to arrive by 1 September 90 and then the project can be started.

FAMC	CA.P.R. (RCS MED 300) Detail Sum	mary Sheet (HSCR 40-23 as amended)
(1)	Date: 30 Sep 90 (2) Protoc	ol #: 90/118 (3) Status: Ongoing
(4)	Title: Effect of Gymnema Sylve Insulin Levels	stre on Blood Glucose and Serum
(5)	Start Date: 1990	(6) Est Compl Date:
(7)	Principal Investigator: Lynn Abrams, CPT, MC	(8) Facility: FAMC
(9)	Dept/Svc: Endocrine Svc	(10) Associate Investigators:
(11)	Key Words:	
(12)	Accumulative MEDCASE:*	(13) Est Accum OMA Cost:*
(12)	*Refer to Unit Summary Sheet o	

(14) a. Date, Latest IRC Review:	b. Review Results:
c. Number of Subjects Enrolled During	g Reporting Period: 5
d. Total Number of Subjects Enrolled	to Date:5
e. Note any adverse drug reactions r	eported to the FDA or sponsor for
studies conducted under an FDA-award	ded IND. May be continued on a
separate sheet, and designated as "(1	.4)e"

(15) Study Objective: To investigate the acute effects of gurmar on blood glucose and insulin levels acutely and during a 7-day treatment period.

(16) Technical Approach: A baseline 5-hour oral glucose tolerance test with measurement of glucose, insulin and c-peptide will be performed. Three days later the acute effect of the ingestion of 2 tablets of gurmar on glucose, insulin and c-peptide will be studied over 5 hours. Following this a 7-day period of daily ingestion of gurmar will be followed by a repeat 5-hour oral glucose tolerance test.

(17) Progress: Although formal statistical evaluation of the results for the first 5 subjects has not been performed, none experience symptomatic hypoglycemia or blood sugars below 50 mg/dl. Dr. William Georgitis prepared this report for FY 90.

(1) Date: 30 Sep 90 (2) Protocol #: 90/119 (3) Status: Ongoing

(4) Title: Epidemiological and Retrospective Analysis of Patients Consuming L-Tryptophan Containing Products

(5) Start Date: 1990 (6) Est Compl Date: 1991

(7) Principal Investigator: Harry Spaulding, COL, MC (8) Facility: FAMC

(9) Dept/Svc: MED/Allergy Svc (10) Associate Investigators:

(11) Key Words: L-tryptophan eosinophilia-myalgia syndrome

(12) Accumulative MEDCASE:\* (13) Est Accum OMA Cost:\*
 \*Refer to Unit Summary Sheet of this Report

(14) a. Date, Latest IRC Review: Jun b. Review Results: c. Number of Subjects Enrolled During Reporting Period:

d. Total Number of Subjects Enrolled to Date:

e. Note any adverse drug reactions reported to the FDA or sponsor for studies conducted under an FDA-awarded IND. May be continued on a separate sheet, and designated as "(14)e"

(15) Study Objective: To understand the side effects of L-tryptophan ingestion and its association with eosinophilia-myalgia syndrome.

(16) Technical Approach: A review of records, a questionnaire, and selected laboratory studies will be performed. Positive results will be relayed to the subject and a generic information letter will be sent to each subject explaining the results of the overall study.

(17) Progress: No progress to date.

Publications and Presentations: None.

FAMC A.F.R. (RCS MED 300) Detail Summary Sheet (HSCR 40-23 as amended)
(1) Date: 30 Sep 90 (2) Protocol #: 90/120 (3) Status: Ongoing
(4) Title: Dose Hepatitis-B Vaccine Promote Eosinophilia, Increase Serum IgE Levels or Sensitize Recipients?
(5) Start Date: 1990 (6) Est Compl Date: 1991
<pre>(7) Principal Investigator: (8) Facility: FAMC Harry Spaulding, COL, MC</pre>
(9) Dept/Svc: MED/Allergy Svc (10) Associate Investigators: David Goodman, LTC, MC
<pre>(11) Key Words: hepatitis-B vaccine eosinophilia IgE</pre>
( 12) Accumulative MEDCASE:* (13) Est Accum OMA Cost:* *Refer to Unit Summary Sheet of this Report
(14) a. Date, Latest IRC Review: Jun b. Review Results: c. Number of Subjects Enrolled During Reporting Period:
d. Total Number of Subjects Enrolled to Date:
e. Note any adverse drug reactions reported to the FDA or sponsor for studies conducted under an FDA-awarded IND. May be continued on a separate sheet, and designated as "(14)e"
(15) Study Objective: To determine if the standard hepatitis vaccine, in this case, Hepatvax-B, lot 074R, promotes any sensitivity, eosiniphilia, or changes in total IgE to human recipients.
(16) Technical Approach: Only patients who are receiving this first series of vaccinations and, therefore, antibody negative will be entered into the study. Prick skin testing will be performed to hepatitis vaccine, 1:10 and full strength. After 15 minutes histamine control will be added. If prick testing is negative, they will be tested intradermally to 1:100 dilution of the vaccine. Blood will be drawn for baseline determinations. Subjects will be re-evaluated after their first booster and then 6 months after the third booster was administered.
(17) Progress: Subjects are currently being enrolled. No data is yet available.

Publications and Presentations:

(1)	Date: 30 Sep 90 (2) Protoco	ol #:	90/121 (3) Status: Ongoing
(4)	Title: Temporal Course of Al	titud	e Acclimatization
(5)	Start Date: 1990	(6)	Est Compl Date: 1991
(7)	Principal Investigator: Michael Perry, COL, MC	(8)	Facility: Fort Sill, OK Fort Carson, CO
(9)	Dept/Svc: MED/Pul. Dis. Svc.	(10)	Associate Investigators: Willian Annan, COL, IN
(11)	Key Words: altitude effects acclimatization	_	Harry Dolton, Jr., LTC, FA Gerald Kidd, COL, MC John O'Connor, LTC, IN
(12)	Accumulative MEDCASE:* *Refer to Unit Summary Sheet	•	) Est Accum OMA Cost:* is Report

(14) a. Date, Latest IRC Review: Jun b. Review Results: \_\_\_\_\_\_ c. Number of Subjects Enrolled During Reporting F riod: \_\_\_\_\_\_ d. Total Number of Subjects Enrolled to Date: \_\_\_\_\_\_

e. Note any adverse drug reactions reported to the FDA or sponsor for studies conducted under an FDA-awarded IND. May be continued on a separate sheet, and designated as "(14)e"

(15) Study Objective: To determine the time requirement for completion of altitude-acclimatization

(16) Technical Approach: Subjects' anaerobic threshold will be determined using a 2-mile run and a two-part bicycle ergometer test at Ft. Sill. Arterial blood sample will be obtained. Using the same troops, the identical protocol will be carried out at Ft. Carson at 72 hrs, 1 mo, 6 mo, 9 mo 12 mo, and 18 mo after arrival for duty with the 4th ID.

(17) Progress: Approximately 20 subjects at Ft. Sill have undergone testing according to protocol guidelines. The same subjects are now undergoing testing at Ft. Carson.

FAMC A.P.R. (RCS MED 300) Detai	il Summary Sheet (HSCR 40-23 as amended)
(1) Date: 30 Sep 90 (2) P	rotocol #: 90/122 (3) Status: Ongoing
	l Hepatitis in Patients Infected with ficiency Virus (HIV)
(5) Start Date: 1990	(6) Est Compl Date: 1990
(7) Principal Investigator: Kenneth Sherman, MAJ, MC	(8) Facility: FAMC
<pre>(9) Dept/Svc: MED/Gastro. (11) Key Words:     HIV     hepatitis</pre>	(10) Associate Investigators: Stephen Freeman, MAJ, MC Shannon Harrison, LTC, MC Leo Andron, LTC, MS
*Refer to Unit Summary Sha (14) a. Date, Latest IRC Revie c. Number of Subjects Enrolled d. Total Number of Subjects E e. Note any adverse drug reac	ew:Junb. Review Results: l During Reporting Period: nrolled to Date: tions reported to the FDA or sponsor for DA-awarded IND. May be continued on a

(15) Study Objective: To evaluate the prevalence of serologic markers of viral hepatitis including hepatitis B, hepatitis C, and hepatitis D in a military population and to determine the effect of AZT therapy on the markers of HB infection.

(16) Technical Approach: Bank sera of 220 HIV subjects will be used. Sera banked prior to AZT therapy will be studied using qualitative heaptitis B DNA probe assay. Data will be correlated to helper:suppressor status and serum markers of hepatic injury. Hepatitis C assay by ELISA will be performed on serial serum samples and at 6 month to 1 yr intervals to determine the incidence of hepatitis C in this population. Hepatitis D antibody testing will be performed in all HBsAg positive samples as well as any that my be HBV DNA positive but antigen negative on testing.

(17) Progress: Laboratory assays are being performed.

(1) Date: 30 Sep 90 (2) Protocol #: 90/123 (3) Status: Ongoing

(4) Title: Urinary Indices in Acute Renal Failure

(5) Start Date: 1990 (6) Est Compl Date: 1993

(7) Principal Investigator: (8) Facility: FAMC James Hasbargen, LTC, MC

(9) Dept/Svc: MED/Gastroent. (10) Associate Investigators:

(11) Key Words: renal failure serum creatinine

(12) Accumulative MEDCASE:\* (13) Est Accum OMA Cost:\* \*Refer to Unit Summary Sheet of this Report

(14) a. Date, Latest IRC Review: Jun b. Review Results:\_\_\_\_\_\_ c. Number of Subjects Enrolled During Reporting Period:\_\_\_\_\_\_ d. Total Number of Subjects Enrolled to Date:

e. Note any adverse drug reactions reported to the FDA or sponsor for studies conducted under an FDA-awarded IND. May be continued on a separate sheet, and designated as "(14)e"

(15) Study Objective: To evaluate the use of serval tests in diagnosing acute renal failure.

(16) Technical Approach: Prospective survey of serum creatinine in hospitalized patients for acute renal failure. Review of urinary diagnostic indices to include U/P creatinine, osmolality, FENA and FECL, FELI, NMR spectroscopy and transmission electron microscopy of urine as well as chart review.

(17) Progress: Patient enrollment is ongoing.

FAMC	A.P.R. (RCS MED 300) Detail	Summary Sheet (HSCR 40-23 as amended)
(1)	Date: 30 Sep 90 (2) Prot	tocol #: 90/124 (3) Status: Ongoing
(4)	Pancreatitis Caused I	Octreotide (Sandostatin*) to Prevent by Endoscopic Pancreato-Biliary -Blind, Randomized Study
(5)	Start Date: 1990	(6) Est Compl Date: 1991
(7)	Principal Investigator: Michael Fisher, CPT, MC	(8) Facility: FAMC
(9)	Dept/Svc: MED/Gastroent.	(10) Associate Investigators: Stephen Freeman, COL, Mc
(11)	Key Words: pancreatitis octreotide	Scott Hallgren, MAJ, MC Peter McNally, MAJ, MC
(12)	Accumulative MEDCASE:* *Refer to Unit Summary Sheet	(13) Est Accum OMA Cost:* t of this Report
c. N d. 7 e. 1 stud:	Number of Subjects Enrolled Du Total Number of Subjects Enro Note any adverse drug reactio	ons reported to the FDA or sponsor for awarded IND. May be continued on a

(15) Study Objective: To determine if administration of octreotide will decrease the risk of pancreatitis associated with endoscopic pancreato-biliary procedures and facilitate ampullary cannulation by decreasing S.O. and small bowel motility.

(16) Technical Approach: Patients undergoing endoscopic pancreatobiliary procedures will be randomized to either a treatment or placebo group, given 5-6 hrs pre- and then immediately post procedure. After each procedure the investigators will perform an abdominal exam and interview directed toward the presence or absence of pain. Cholangiopancreatogrphy will be done by standard method.

(17) Progress: Patients are currently being enrolled in the study.



(1) Date: 30 Sep 90 (2) Protocol #: 90/125 (3) Status: Ongoing

(4) Title: SWOG 8697 Phase III Combination Chemotherapy of Predominantly Hormone Insensitive Metastatic Breast Cancer: An Evaluation of CAF Versus Rotating Regimens of CAF and TSAVBH Induction Therapy Followed by Observation or Maintenance Therapy with CMF(P)TH or CMFH---Intergroup

(5) Start Date: 1990 (6) Est Compl Date:

(7) Principal Investigator: (8) Facility: FAMC Thomas Cosgriff, COL, MC

(9) Dept/Svc: MED/Hema/Oncol (10) Associate Investigators:

(11) Key Words:

(12) Accumulative MEDCASE:\* (13) Est Accum OMA Cost:\*
 \*Refer to Unit Summary Sheet of this Report

(14) a. Date, Latest IRC Review: \_\_Jun\_\_\_b. Review Results: \_\_\_\_\_ c. Number of Subjects Enrolled During Reporting Period: \_\_\_\_\_\_ d. Total Number of Subjects Enrolled to Date: \_\_\_\_\_\_ e. Note any adverse drug reactions reported to the FDA or sponsor for studies conducted under an FDA-awarded IND. May be continued on a separate sheet, and designated as "(14)e"

(15) Study Objective: To participate in SWOG.

(16) Technical Approach: To determine most effective cancer treatment method.

(17) Progress: Open to patient accural. No patients enrolled at FAMC.

FAMC A.P.R. (RCS MED 300) Detail Summary Sheet (HSCR 40-23 as amended) (2) Protocol #: 90/126 30 Sep 90 (3) Status: Ongoing  $\overline{(1)}$ Date: Title: SWOG 8710 Trial of Cystectomy Alone Versus Neoadjuvant (4) M-VAC + Cystectomy in Patients with Locally Advanced Bladder Cancer, Phase III (6) Est Compl Date: (5) Start Date: 1990 Facility: FAMC (7) Principal Investigator: (8) Thomas Cosgriff, COL, MC Dept/Svc: MED/Hema/Oncol (9) (10) Associate Investigators: (11) Key Words:

(12) Accumulative MEDCASE:\* (13) Est Accum OMA Cost:\*
 \*Refer to Unit Summary Sheet of this Report

(14) a. Date, Latest IRC Review: Jun b. Review Results:
c. Number of Subjects Enrolled During Reporting Period:
d. Total Number of Subjects Enrolled to Date:
e. Note any adverse drug reactions reported to the FDA or sponsor for studies conducted under an FDA-awarded IND. May be continued on a separate sheet, and designated as "(14)e"

(15) Study Objective: To participate in SWOG.

(16) Technical Approach: To determine most effective treatment method.

(17) Progress: Open to patient accrual, no patients enrolled at FAMC.

Publications and Presentations:



FAMC	A.P.R. (RCS MED 300) Detail Su	mmary Sheet (HSCR 40-23 as amended)
(1)	Date: 30 Sep 90 (2) Proto	col #: 90/127 (3) Status: Ongoing
(4)		Study, AZQ 24 Hour Infusion Versus rade Gliomas (Intergroup 0093)
(5)	Start Date: 1990	(6) Est Compl Date:
(7)	Principal Investigator: Thomas Cosgriff, COL, MC	(8) Facility: FAMC
(9)	Dept/Svc: MED/Hema/Oncol	(10) Associate Investigators:
(11)	Key Words:	-

(12) Accumulative MEDCASE:\* (13) Est Accum OMA Cost:\* \*Refer to Unit Summary Sheet of this Report

(14) a. Date, Latest IRC Review: _Junb. Review Results:
c. Number of Subjects Enrolled During Reporting Period:
d. Total Number of Subjects Enrolled to Date:
e. Note any adverse drug reactions reported to the FDA or sponsor for
studies conducted under an FDA-awarded IND. May be continued on a
separate sheet, and designated as "(14)e"

(15) Study Objective: To participate in SWOG.

(16) Technical Approach: To determine most effective treatment method.

(17) Progress: One patient enrolled at FAMC.

FAMC A.P.R. (RCS MED 300) Detail Summary Sheet (HSCR 40-23 as amended) 30 Sep 90 (2) Protocol #: 90/128 (3) Status: Ongoing (1) Date: Title: SWOG 8750 Pilot Study to Examine Cytogenic Abnormalities (4) in Patients with Acute Leukemia, Ancillary Start Date: 1990 (6) Est Compl Date: (5) (7) Principal Investigator: (8) Facility: FAMC Thomas Cosgriff, COL, MC (9) Dept/Svc: MED/Hema/Oncol (10) Associate Investigators: (11) Kev Words: (12) Accumulative MEDCASE:\* (13) Est Accum OMA Cost:\* \*Refer to Unit Summary Sheet of this Report a. Date, Latest IRC Review: Jun b. Review Results: (14) c. Number of Subjects Enrolled During Reporting Period:

d. Total Number of Subjects Enrolled to Date: e. Note any adverse drug reactions reported to the FDA or sponsor for studies conducted under an FDA-awarded IND. May be continued on a separate sheet, and designated as "(14)e"

(15) Study Objective: To participate in SWOG.

(16) Technical Approach: To determine most effective treatment.

(17) Progress: Open to patient accrual, no patients enrolled at FAMC.

(1) Date: 30 Sep 90 (2) Protocol #: 90/129 (3) Status: Ongoing

(4) Title: SWOG 8814 A Phase III Comparison of Adjuvant Chemoendocrine Therapy with CAF and Concurrent or Delayed Tamoxifen to Tamoxifen Alone in Postmenopausal Patients with Involved Axillary Lymph Nodes and Positive Receptors

(5) Start Date: 1990 (6) Est Compl Date:

(7) Principal Investigator: (8) Facility: FAMC Thomas Cosgriff, COL, MC

(9) Dept/Svc: MED/Hema/Oncol (10) Associate Investigators:

(11) Key Words:

(12) Accumulative MEDCASE:\* (13) Est Accum OMA Cost:\* \*Refer to Unit Summary Sheet of this Report

(14) a. Date, Latest IRC Review: Jun b. Review Results: c. Number of Subjects Enrolled During Reporting Period: d. Total Number of Subjects Enrolled to Date:

e. Note any adverse drug reactions reported to the FDA or sponsor for studies conducted under an FDA-awarded IND. May be continued on a separate sheet, and designated as "(14)e"

(15) Study Objective: To participate in SWOG.

(16) Technical Approach: To determine most effective treatment.

(17) Progress: Open to patient accrual, no patients enrolled at FAMC.

**Publications and Presentations:** 

FAMC A.P.R. (RCS MED 300) Detail Summary Sheet (HSCR 40-23 as amended) (1) Date: 30 Sep 90 (2) Protocol #: 90/130 (3) Status: Ongoing

(4) Title: SWOG 8899 A Prospective, Randomized Trial of Low-Dose Leucovorin + 5-FU, High-Dose Leucovorin + 5-FU, Levamisole +5-FU, or Low-Dose Leucovorin +5-FU + Levamisole Following Curative Resection in Selected Patients with Dukes' B or C Colon Cancer

(5) Start Date: (6) Est Compl Date:

(7) Principal Investigator: (8) Facility: FAMC Thomas Cosgriff, COL, MC

(9) Dept/Svc: MED/Hema/Oncol (10) Associate Investigators:

(11) Key Words:

(12) Accumulative MEDCASE:\* (13) Est Accum OMA Cost:\*
 \*Refer to Unit Summary Sheet of this Report

(14) a. Date, Latest IRC Review: \_\_\_\_\_b. Review Results: \_\_\_\_\_c. Number of Subjects Enrolled During Reporting Period: \_\_\_\_\_\_d. Total Number of Subjects Enrolled to Date: \_\_\_\_\_\_e. Note any adverse drug reactions reported to the FDA or sponsor for studies conducted under an FDA-awarded IND. May be continued on a separate sheet, and designated as "(14)e"

(15) Study Objective: To participate in SWOG.

(16) Technical Approach: To determine the most effective treatment.

(17) Progress: Open to patient accrual, no patients enrolled at FAMC.

Publications and Presentations: None

(1) Date: 30 Sep 90 (2) Protocol #: 90/131 (3) Status: Ongoing

(4) Title: VA Cooperative Study No. 316: Efficacy of Passive Immunization in the Prevention of Infection Due to <u>Klebsiella Penumoniae</u> and <u>Psudomonas Aeruginosa</u>

(	5)	Start Date:	1990	(6)	Est	Compl	Date:	1992	

(7) Principal Investigator: (8) Facility: FAMC William Byrne, LTC, MC

(9)	(9) Dept/Svc: MED/Inf.Dis.Svc	(10) Associate Investigators: Marin Kollef, MAJ, MC
$\overline{(11)}$	Key Words:	Phillip Mallory, MAJ, MC
	IVIG	Thomas Cosgriff, COL, MC
		Robert Gates, LTC, MC
		Shannon Harrison, LTC, MC

(12) Accumulative MEDCASE:\* (13) Est Accum OMA Cost:\* \*Refer to Unit Summary Sheet of this Report

(14) a. Date, Latest IRC Review:\_Jul\_\_\_b. Review Results:\_\_\_\_ c. Number of Subjects Enrolled During Reporting Period:\_\_\_\_\_ d. Total Number of Subjects Enrolled to Date:

e. Note any adverse drug reactions reported to the FDA or sponsor for studies conducted under an FDA-awarded IND. May be continued on a separate sheet, and designated as "(14)e"

(15) Study Objective: To determine if prophylactic administration of hyperimmune IVIG will prevent the acquisition of infection with those Klebsiella and P. aeruginosa serotypes included in the vaccine and that it will delay the onset and/or decrease the severity of infection in those patients who do become infected with these strains.

(16) Technical Approach: See protocol.

(17) Progress: OTSG approval pending.

Publications and Presentations: None.

	Date: 30 Sep 90 (2) Protocol #:	90/132 (3) Status: Ongoing
(4)	Title: Prevention and Treatment of	Steroid Induced Osteoporosis
(5)	Start Date: 1990 (6) Es	t Compl Date: 1994
(7)	Principal Investigator: (8) F Michael McDermott, LTC, MC	acility: FAMC
(9) (11)	J L) Key Words: W osteoporosis J steroids S	ssociate Investigators: ohn Merenich, MAJ, MC illiam Georgitis, LTC, MC ames Singleton, MAJ, MC terling West, LTC, MC ames Brown, COL, MC
(14) c. d. e.	*Refer to Unit Summary Sheet of this ) a. Date, Latest IRC Review: Jul Number of Subjects Enrolled During Rep Total Number of Subjects Enrolled to	b. Review Results: orting F_riod: Date: ted to the FDA or sponsor for
sepa (15)	parate sheet, and designated as "(14)e"	
(16)	5) Technical Approach: Randomized of and evaluation of the efficacy of a con evention and treatment of steroid induc	erence therapy regimen in the
prev	7) Progress: Patients are currently	being enrolled.

(1) Date: 30 Sep 90 (2) Protocol #: 90/133 (3) Status: Ongoing

(4) Title: The Effect of Terfenadine on Urination

(5) Start Date: 1990 (6) Est Compl Date: 1991

(7) Principal Investigator: (8) Facility: FAMC Paul Sklarew, CPT, MC

(9) Dept/Svc: MED/Allergy Svc

(11) Key Words: antihistamine urodynamics (10) Associate Investigators: Harry Spaulding, COL, MC Brant Thrasher, CPT, MC Craig Donatucci, MAJ, MC

(12) Accumulative MEDCASE:\* (13) Est Accum OMA Cost:\*
 \*Refer to Unit Summary Sheet of this Report

(14) a. Date, Latest IRC Review: Jul\_\_\_\_b. Review Results:\_\_\_\_ c. Number of Subjects Enrolled During Reporting Period:\_\_\_\_\_

d. Total Number of Subjects Enrolled to Date:

e. Note any adverse drug reactions reported to the FDA or sponsor for studies conducted under an FDA-awarded IND. May be continued on a separate sheet, and designated as "(14)e"

(15) Study Objective: To determine if terfenadine alters the urinary pattern in normal, healthy men or in men with prostatic hypertrophy.

(16) Technical Approach: Randomized crossover study with at least a one-week washout. Subjects will be skin tested prior to the initiation of the drug, after 72 hours, and after one week of treatment. Following skin testing, the urinary flow rate will be measured with a Lifetech flowmeter. Total urine volume voided, micturation time, peak or maximum flow rate and corrected maximum flow rate will be measured.

(17) Progress: Phase I study in normal subjects completed. Seldane did not have any appreciable effects on urinary function.

Publications and Presentations: Abstracted submitted.

(1)	Date: 30 Sep 90 (2) Prot	ocol #	: 90/134 (3) Status: Ongoing
(4)	Title: Fibrinolytic and Thro Disease	ombotio	c Activity in Unstable Coronary
(5)	Start Date: 1990	(6)	Est Compl Date: 1991
(7)	Principal Investigator: Mark Dorogy, CPT, MC	(8)	Facility: FAMC
(9)	Dept/Svc: MED/Cardiology	(10)	Associate Investigators: Christopher Kozlowski, CPT, MC
(11)	Key Words: fibrinopeptide analysis	_	Thomas Cosgriff, COL, MC Bohdan Kudryk, PhD

(14) a. Date, Latest IRC Review: \_\_\_Jul\_\_b. Review Results:\_\_\_\_\_ c. Number of Subjects Enrolled During Reporting Period:\_\_\_\_\_\_ d. Total Number of Subjects Enrolled to Date:\_\_\_\_\_ e. Note any adverse drug reactions reported to the FDA or sponsor for studies conducted under an FDA-awarded IND. May be continued on a separate sheet, and designated as "(14)e"

(15) Study Objective: To determine the relative contributions of thrombosis and fibrinolysis in the development of acute myocardial infarction and unstable angina.

(16) Technical Approach: Specific markers of thombosis and fibrinolysis will be studied. These markers are fibrinopeptide A, and two other fibrinopeptides known as B-beta-1-42 and B-beta-15-42.

(17) Progress: Blood specimens are being accrued.

Publications and Presentations:

(1) Date: 30 Sep 90 (2) Protocol #: 90/135 (3) Status: Ongoing

(4) Title: Comparison of Liver Biopsy Versus Noninvasive Testing Using Hepatic Ultrasound, Radionuclide Scanning, Erythrocyte Folate Levels and Methotrexate Levels for the Determination of Methotrexate-Induced Hepatotoxicity

(5)	Start Date:	(6) Est Compl Date:
(7)	Principal Investigator: Michael Fisher, CPT, MC	(8) Facility: FAMC

(10) Associate Investigators:

Jeffrey Dunkelberg, MAJ, MC

Stephen Freeman, COL, MC

(9) Dept/Svc: MED/Gastro

(11) Key Words: methotrexate hepatotoxicity

(12) Accumulative MEDCASE:\* (13) Est Accum OMA Cost:\* \*Refer to Unit Summary Sheet of this Report

(14) a. Date, Latest IRC Review: \_\_\_\_\_b. Review Results:\_\_\_\_ c. Number of Subjects Enrolled During Reporting Period:\_\_\_\_\_ d. Total Number of Subjects Enrolled to Date:

e. Note any adverse drug reactions reported to the FDA or sponsor for studies conducted under an FDA-awarded IND. May be continued on a separate sheet, and designated as "(14)e"

(15) Study Objective: To correlate the findings at the time of liver biopsy with blood tests as well as images of the liver obtained by ultrasound and nuclear imaging of the effect of methotrexate on the liver.

(16) Technical Approach: See protocol.

(17) Progress: Subjects are being enrolled in the study.

Publications and Presentations: None

(1)	Date: 30 Sep 90 (2) Pro	tocol #: 90/136 (3) Status: Ongoing
(4)		I Trial of Cyclophosphamide/IL-2, Cisplatin/Tamoxifen in Stage IV
(5)	Start Date: 1990	(6) Est Compl Date:
(7)	Principal Investigator: Thomas Cosgriff, COL, MC	(8) Facility: FAMC
(9)	Dept/Svc: MED/Hema/Oncol	(10) Associate Investigators:
(11)	Key Words:	

(12) Accumulative MEDCASE:\* (13) Est Accum OMA Cost:\*
 \*Refer to Unit Summary Sheet of this Report

(14) a. Date, Latest IRC Review: Jul b. Review Results:
c. Number of Subjects Enrolled During Reporting Period:
d. Total Number of Subjects Enrolled to Date:
e. Note any adverse drug reactions reported to the FDA or sponsor for

studies conducted under an FDA-awarded IND. May be continued on a separate sheet, and designated as "(14)e"

(15) Study Objective: To participate in SWOG.

(16) Technical Approach: To determine the most effective cancer treatment.

(17) Progress: Open to patient accrual, no patients enrolled at FAMC.

(1) Date: 30 Sep 90 (2) Protocol #: 90/137 (3) Status: Ongoing

(4) Title: SWOG 8312 Megestrol Acetate and Aminoglutethimide/ Hydrocortisone in Sequence or in Combination as Second-Line Endocrine Therapy of Estrogen Receptor Positive Metastatic Breast Cancer, Phase III

(5) Start Date: 1990 (6) Est Compl Date:

(7) Principal Investigator: (8) Facility: FAMC Thomas Cosgriff, COL, MC

(9) Dept/Svc: MED/Hema/Oncol (10) Associate Investigators:

(11) Key Words:

(12) Accumulative MEDCASE:\* (13) Est Accum OMA Cost:\* \*Refer to Unit Summary Sheet of this Report

(14) a. Date, Latest IRC Review: Jul b. Review Results: \_\_\_\_\_\_ c. Number of Subjects Enrolled During Reporting Period: \_\_\_\_\_\_

d. Total Number of Subjects Enrolled to Date:\_\_\_\_

e. Note any adverse drug reactions reported to the FDA or sponsor for studies conducted under an FDA-awarded IND. May be continued on a separate sheet, and designated as "(14)e"

(15) Study Objective: To participate in SWOG.

(16) Technical Approach: To determine the most effective cancer treatment.

(17) Progress: Open to patient accrual, no patients enrolled at FAMC.

FAMC A.P.R. (RCS MED 300) Detail Summary Sheet (HSCR 40-23 as amended) (2) Protocol #: 90/138 30 Sep 90 (3) Status: Ongoing (1) Date: SWOG 8520 Cis-Diamminedichloroplatinum (II), Methotrexate (4) Title: and Bleomycin in the Treatment of Advanced Epidermoid Carcinoma of the Penis, Phase II (5) (6) Est Compl Date: Start Date: 1990 1991 (7) Principal Investigator: (8) Facility: FAMC Thomas Cosgriff, COL, MC Dept/Svc: MED/Hema/Oncol (9) (10) Associate Investigators: (11) Key Words:

(12) Accumulative MEDCASE:\* (13) Est Accum OMA Cost:\* \*Refer to Unit Summary Sheet of this Report

(14) a. Date, Latest IRC Review: Jul\_\_\_b. Review Results:\_\_\_\_ c. Number of Subjects Enrolled During Reporting Period:\_\_\_\_\_

d. Total Number of Subjects Enrolled to Date: e. Note any adverse drug reactions reported to the FDA or sponsor for studies conducted under an FDA-awarded IND. May be continued on a separate sheet, and designated as "(14)e"

(15) Study Objective: To participate in SWOG.

(16) **Technical Approach:** To determine the most effective cancer treatment.

(17) Progress: One patient enrolled at FAMC.

FAMC A.P.R. (RCS MED 300) Detail Summary Sheet (HSCR 40-23 as amended) (2) Protocol #: 90/139 (3) Status: Ongoing 30 Sep 90  $\overline{(1)}$ Date: Title: SWOG 8621 Chemo-Hormonal Therapy of Postmenopausal (4) Receptor-Positive Breast Cancer, Phase III (6) Est Compl Date: (5) Start Date: 1990 (7) Principal Investigator: (8) Facility: FAMC Thomas Cosgriff, COL, MC (9) Dept/Svc: MED/Hema/Oncol (10) Associate Investigators: (11) Key Words: (12) Accumulative MEDCASE:\* (13) Est Accum OMA Cost:\*

(14) a. Date, Latest IRC Review: Jul b. Review Results: \_\_\_\_\_\_ c. Number of Subjects Enrolled During Reporting Period: \_\_\_\_\_\_

d. Total Number of Subjects Enrolled to Date:

\*Refer to Unit Summary Sheet of this Report

e. Note any adverse drug reactions reported to the FDA or sponsor for studies conducted under an FDA-awarded IND. May be continued on a separate sheet, and designated as "(14)e"

(15) Study Objective: To participate in SWOG.

(16) Technical Approach: To determine the most effective cancer treatment.

(17) Progress: Open to patient accrual, no patients enrolled at FAMC.

(1)	Date: 30 Sep 90 (2) Pr	rotocol #: 90/140 (3) Status: Ongoing
(4)	ER Positive or PgR	in Premenopausal Women with Advanced Positive Breast Cancer: Surgical E LH-RH Analog, Zoladex. Phase III
(5)	Start Date:	(6) Est Compl Date:
(7)	Principal Investigator: Thomas Cosgriff, COL, MC	(8) Facility: FAMC

(9) Dept/Svc: MED/Hema/Oncol (10) Associate Investigators:

(11) Key Words:

(12) Accumulative MEDCASE:\* (13) Est Accum OMA Cost:\* \*Refer to Unit Summary Sheet of this Report

(14) a. Date, Latest IRC Review: b. Review Results:\_\_\_\_\_\_ c. Number of Subjects Enrolled During Reporting Period:\_\_\_\_\_\_ d. Total Number of Subjects Enrolled to Date: e. Note any adverse drug reactions reported to the FDA or sponsor for studies conducted under an FDA-awarded IND. May be continued on a separate sheet, and designated as "(14)e"

(15) Study Objective: To participate in SWOG.

(16) Technical Approach: To determine the most effective cancer treatment.

(17) Progress: Open to patient accrual, no patients enrolled at FAMC.

Publications and Presentations: None

•	ummary Sheet (HSCR 40-23 as amended)
1) Date: 30 Sep 90 (2) Proto	col #: 90/141 (3) Status: Ongoing
4) Title: SWOG 8711 A Study of with Testicular Cance	Reproductive Function in Patients r
5) Start Date: 1990	(6) Est Compl Date:
7) Principal Investigator: Thomas Cosgriff, COL, MC	(8) Facility: FAMC
9) Dept/Svc: MED/Hema/Oncol	(10) Associate Investigators:
11) Key Words:	-
12) Accumulative MEDCASE:* *Refer to Unit Summary Sheet	(13) Est Accum OMA Cost:* of this Report
<ul> <li>Number of Subjects Enrolled Dur</li> <li>Total Number of Subjects Enrol</li> <li>Note any adverse drug reaction</li> </ul>	led to Date: s reported to the FDA or sponsor for varded IND. May be continued on a

(15) Study Objective: To participate in SWOG.

(16) Technical Approach: To determine the most effective cancer treatment.

(17) Progress: Open to patient accrual, no patients enrolled at FAMC.

**Publications and Presentations:** 

FAMC	A.P.R. (RCS MED 300) Detail	Summary Sheet (HSCR 40-23 as amended)
(1)	Date: 30 Sep 90 (2) Pro	tocol #: 90/142 (3) Status: Ongoing
(4)		of Localized Non-Hodgkin's Lymphoma: therapy (CHOP) to Chemotherapy Plus
(5)	Start Date: 1990	(6) Est Compl Date:
(7)	Principal Investigator: Thomas Cosgriff, COL, MC	(8) Facility: FAMC
(9)	Dept/Svc: MED/Hema/Oncol	(10) Associate Investigators:
(11)	Key Words:	

(12) Accumulative MEDCASE:\* (13) Est Accum OMA Cost:\* \*Refer to Unit Summary Sheet of this Report

(14) a. Date, Latest IRC Review: \_\_\_\_\_b. Review Results: \_\_\_\_\_ c. Number of Subjects Enrolled During Reporting Period: \_\_\_\_\_ d. Total Number of Subjects Enrolled to Date: \_\_\_\_\_ e. Note any adverse drug reactions reported to the FDA or sponsor for studies conducted under an FDA-awarded IND. May be continued on a separate sheet, and designated as "(14)e"

(15) Study Objective: To participate in SWOG.

(16) Technical Approach: To determine the most effective cancer treatment.

(17) Progress: Open to patient accrual, no patients enrolled at FAMC.

(1) Date: 30 Sep 90 (2) Protocol #: 90/143 (3) Status: Ongoing

(4) Title: SWOG 8793 Randomized Phase III Evaluation of Hormonal Therapy Vs Observation in Patients with Stage D1 Adenocarcinoma of the Prostate Following Pelvic Lymphadenectomy and Radical Prostatectomy

(5) Start Date: 1990 (6) Est Compl Date:

(7) Principal Investigator: (8) Facility: FAMC Thomas Cosgriff, COL, MC

(9) Dept/Svc: MED/Hema/Oncol (10) Associate Investigators:

(11) Key Words:

(12) Accumulative MEDCASE:\* (13) Est Accum OMA Cost:\* \*Refer to Unit Summary Sheet of this Report

(14) a. Date, Latest IRC Review: \_\_\_Jul\_b. Review Results:\_\_\_\_\_ c. Number of Subjects Enrolled During Reporting Period:\_\_\_\_\_ d. Total Number of Subjects Enrolled to Date:

e. Note any adverse drug reactions reported to the FDA or sponsor for studies conducted under an FDA-awarded IND. May be continued on a separate sheet, and designated as "(14)e"

(15) Study Objective: To participate in SWOG.

(16) Technical Approach: To determine the most effective cancer treatment.

(17) Progress: Open to patient accrual, no patients enrolled at FAMC.

FAMC	CA.P.R. (RCS MED 300) Detail Summ	ary Sheet (HSCR 40-23 as amended)
(1)	Date: 30 Sep 90 (2) Protoco	L #: 90/144 (3) Status: Ongoing
(4)	Title: SWOG 8794 Treatment of Pa the Prostate with Adjuva	
(5)	Start Date: 1990 (6	5) Est Compl Date:
(7)	Principal Investigator: (8 Thomas Cosgriff, COL, MC	3) Facility: FAMC
(9)	Dept/Svc: MED/Hema/Oncol (1	0) Associate Investigators:
(11)	Key Words:	
(12)	Accumulative MEDCASE:* *Refer to Unit Summary Sheet of	(13) Est Accum OMA Cost:* this Report

(14) a. Date, Latest IRC Review: Jul\_\_\_\_b. Review Results:\_\_\_

c. Number of Subjects Enrolled During Reporting Period:\_\_\_\_

d. Total Number of Subjects Enrolled to Date: e. Note any adverse drug reactions reported to the FDA or sponsor for studies conducted under an FDA-awarded IND. May be continued on a separate sheet, and designated as "(14)e"

(15) Study Objective: To participate in SWOG.

(16) Technical Approach: To determine the most effective cancer treatment.

(17) Progress: Open to patient accrual, no patients enrolled at FAMC.

FAMC A.P.R. (RCS MED 300) Detail Summary Sheet (HSCR 40-23 as amended) Date: 30 Sep 90 (2) Protocol #: 90/145 (3)  $\overline{(1)}$ Status: Ongoing Title: SWOG 8806 A Phase II Study of Recombinant Tumor Necrosis (4) Factor (rTNF) in Patients with Advanced Bladder Cancer (6) Est Compl Date: (5) Start Date: 1990 Principal Investigator: (8) Facility: FAMC (7) Thomas Cosqriff, COL, MC (9) Dept/Svc: MED/Hema/Oncol (10) Associate Investigators:

(11) Key Words:

(12) Accumulative MEDCASE:\* (13) Est Accum OMA Cost:\* \*Refer to Unit Summary Sheet of this Report

(14) a. Date, Latest IRC Review: Jul b. Review Results: c. Number of Subjects Enrolled During Reporting Period: d. Total Number of Subjects Enrolled to Date: e. Note any adverse drug reactions reported to the FDA or sponsor for studies conducted under an FDA-awarded IND. May be continued on a separate sheet, and designated as "(14)e"

(15) Study Objective: To participate in SWOG.

(16) Technical Approach: To determine the most effective cancer treatment.

(17) Progress: Open to patient accrual, no patients enrolled at FAMC.

**Publications and Presentations:** 

(1) Date: 30 Sep 90 (2) Protocol #: 90/146 (3) Status: Ongoing

(4) Title: SWOG 8809 A Phase III Study of Alpha Interferon Consolidation Following Intensive Chemotherapy with ProMACE-MOPP (Day 1-8) in Patients with Low Grade Malignant Lymphomas

(5) Start Date: (6) Est Compl Date:

(7) Principal Investigator: (8) Facility: FAMC Thomas Cosgriff, COL, MC

(9) Dept/Svc: MED/Hema/Oncol (10) Associate Investigators:

(11) Key Words:

(12) Accumulative MEDCASE:\* (13) Est Accum OMA Cost:\*
 \*Refer to Unit Summary Sheet of this Report

(14) a. Date, Latest IRC Review: \_\_\_\_\_b. Review Results: \_\_\_\_\_c. Number of Subjects Enrolled During Reporting Period: \_\_\_\_\_\_d. Total Number of Subjects Enrolled to Date: \_\_\_\_\_\_e. Note any adverse drug reactions reported to the FDA or sponsor for studies conducted under an FDA-awarded IND. May be continued on a separate sheet, and designated as "(14)e"

(15) Study Objective: To participate in SWOG.

(16) Technical Approach: To determine the most effective cancer treatment.

(17) Progress: Open to patient accrual, no patients enrolled at FAMC.

	itle: SWOG 8819 C Protocol	entral Lymphoma Repository Tissue Procu	rement
(5) (1			
(5) S <sup>1</sup>	tart Date: 1990	(6) Est Compl Date:	
	rincipal Investig homas Cosgriff, C		
	ept/Svc: MED/Hema ey Words:	/Oncol (10) Associate Investigator	s:

(12) Accumulative MEDCASE:\* (13) Est Accum OMA Cost:\* \*Refer to Unit Summary Sheet of this Report

(14) a. Date, Latest IRC Review: Jul b. Review Results: c. Number of Subjects Enrolled During Reporting Period: d. Total Number of Subjects Enrolled to Date: e. Note any adverse drug reactions reported to the FDA or sponsor for studies conducted under an FDA-awarded IND. May be continued on a separate sheet, and designated as "(14)e"

(15) Study Objective: To participate in SWOG.

(16) Technical Approach: To determine the most effective cancer treatment.

(17) Progress: Open to patient accrual, no patients enrolled at FAMC.

FAMC A.P.R. (RCS MED 300) Detail Summary Sheet (HSCR 40-23 as amended) 30 Sep 90 (2) Protocol #: 90/148 (3) Status: Ongoing Date: (1)Title: SWOG 8836 A Study of Chest Irradiation Plus Concurrent (4) Daily Low-Dose Cisplatin Followed by HIgh Dose Consolidation for Locally Advanced Non-Small Cell Lung Cancer Start Date: 1990 (6) Est Compl Date: (5) Principal Investigator: (8) Facility: FAMC (7) Thomas Cosgriff, COL, MC Dept/Svc: MED/Hema/Oncol (10) Associate Investigators: (9) (11) Key Words:

(12) Accumulative MEDCASE:\* (13) Est Accum OMA Cost:\* \*Refer to Unit Summary Sheet of this Report

(14) a. Date, Latest IRC Review: Jul b. Review Results: c. Number of Subjects Enrolled During Reporting Period: d. Total Number of Subjects Enrolled to Date: e. Note any adverse drug reactions reported to the FDA or sponsor for studies conducted under an FDA-awarded IND. May be continued on a separate sheet, and designated as "(14)e"

(15) Study Objective: To participate in SWOG.

(16) **Technical Approach:** To determine the most effective cancer treatment.

(17) Progress: One patient enrolled at FAMC.

Publications and Presentations:

(1) Date: 30 Sep 90 (2) Protocol #: 90/149 (3) Status: Ongoing

(4) Title: SWOG 8896 Intergroup Phase III Protocol for Surgical Adjuvant Therapy of Rectal Carcinoma: A Controlled Evaluation of (A), Protracted Infusion of 5-Fluorouracil as a Radiation Enhancer and (B), 5-Fluorouracil Plus Methyl-CCNU Chemotherapy

(5) Start Date: 1990 (6) Est Compl Date:

(7) Principal Investigator: (8) Facility: FAMC Thomas Cosgriff, COL, MC

(9) Dept/Svc: MED/Hema/Oncol (10) Associate Investigators:

(11) Key Words:

(12) Accumulative MEDCASE:\* (13) Est Accum OMA Cost:\*
 \*Refer to Unit Summary Sheet of this Report

(14) a. Date, Latest IRC Review: Jul b. Review Results:
c. Number of Subjects Enrolled During Reporting Period:
d. Total Number of Subjects Enrolled to Date:
e. Note any adverse drug reactions reported to the FDA or sponsor for studies conducted under an FDA-awarded IND. May be continued on a

(15) Study Objective: To participate in SWOG.

separate sheet, and designated as "(14)e"

(16) Technical Approach: To determine the most effective cancer treatment.

(17) Progress: Open to patient accrual, no patients enrolled at FAMC.

FAMC A.P.R. (RCS MED 300) Detail Summary Sheet (HSCR 40-23 as amended) (2) Protocol #: 90/150 (1)Date: 30 Sep 90 (3) Status: Ongoing Title: SWOG 8905 Phase II/III Study of Fluorouracil (5-FU) and (4) Its Modulation in Advanced Colorectal Cancer (5) Start Date: (6) Est Compl Date: 1990 Principal Investigator: Facility: FAMC (7) (8) Thomas Cosqriff, COL, MC (9) Dept/Svc: MED/Hema/Oncol (10) Associate Investigators: (11) Key Words:

(12) Accumulative MEDCASE:\* (13) Est Accum OMA Cost:\*
 \*Refer to Unit Summary Sheet of this Report

(14) a. Date, Latest IRC Review: Jul b. Review Results: c. Number of Subjects Enrolled During Reporting Period: d. Total Number of Subjects Enrolled to Date: e. Note any adverse drug reactions reported to the FDA or sponsor for

studies conducted under an FDA-awarded IND. May be continued on a separate sheet, and designated as "(14)e"

(15) Study Objective: To participate in SWOG.

(16) Technical Approach: To determine the most effective cancer treatment.

(17) Progress: Open to patient accrual, no patients enrolled at FAMC.

(1) Date: 30 Sep 90 (2) Protocol #: 90/151 (3) Status: Ongoing

(4) Title: Extrinsic Positive End-Expiratory Pressure (PEEP) Effects on Functional Residual Capacity in Normal Subjects and in Ventilated Patients Experiencing Air Trapping (AUTO-PEEP)

						والمستعد بالمستع المستعد والمستعوب المستعوب المستع	
- (!	5)	Start Date:	: 1990	(6	) Est (	Compl Date:	1991

(7) Principal Investigator: (8) Facility: FAMC Douglas Dothager, CPT, MC

(9) Dept/Svc: MED/Pul.Dis.Svc.(10) Associate Investigators:<br/>Marin Kollef, MAJ, MC(11) Key Words:<br/>lung volumePhillip Mallory, MAJ, MC<br/>Robert Browning, BS, DAC

(12) Accumulative MEDCASE:\* (13) Est Accum OMA Cost:\* \*Refer to Unit Summary Sheet of this Report

(14) a. Date, Latest IRC Review: \_Aug\_\_b. Review Results:\_\_\_\_\_ c. Number of Subjects Enrolled During Reporting Period:\_\_\_\_\_ d. Total Number of Subjects Enrolled to Date:

e. Note any adverse drug reactions reported to the FDA or sponsor for

studies conducted under an FDA-awarded IND. May be continued on a separate sheet, and designated as "(14)e"

(15) Study Objective: To determine lung volume changes when airpressure is added through a ventilator in patients with lung disease on ventilators.

(16) Technical Approach: Ventilated subjects will be placed in an "iron lung" which will be used to measure lung volumes and changes in lung volumes. Computer hookup to subject will allow measurement of lung volume changes. Air pressure will be added to the ventilator a little at a time and any change in lung volumes will be measured. Blood pressure and heart rate will also be monitored.

(17) **Progress:** Patient enrollment continues, and data is being accrued.

Publications and Presentations:

FAMC A.P.R. (RCS MED 300) Detail Summary Sheet (HSCR 40-23 as amended) (2) Protocol #: 90/152 Status: Ongoing Date: 30 Sep 90 (3) (1)Title: Residual Renal Function in Dialysis Patients (4)(6) Est Compl Date: (5) Start Date: 1990 1991 Facility: (7) Principal Investigator: (8) FAMC James Hasbargen, LTC, MC (9) Dept/Svc: MED/Nephrology (10) Associate Investigators: Barbara Hasbargen, RN, BSN (11) Key Words: Peter Blue, COL, MC dialysis renal function (12)Accumulative MEDCASE:\* (13) Est Accum OMA Cost:\* \*Refer to Unit Summary Sheet of this Report (14) a. Date, Latest IRC Review: Aug b. Review Results: c. Number of Subjects Enrolled During Reporting Period: Total Number of Subjects Enrolled to Date: d. Note any adverse drug reactions reported to the FDA or sponsor for e.

e. Note any adverse drug reactions reported to the FDA or sponsor for studies conducted under an FDA-awarded IND. May be continued on a separate sheet, and designated as "(14)e"

(15) Study Objective: The principal objective of the study is to elucidate the relationship between modality of dialysis and residual renal function.

(16) Technical Approach: Fifteen patients who are on hemodialysis and 15 patients who are on CAPD and approximately 6 patients that will change from one modality to the other will be studied using blood samples and renal scans.

(17) Progress: Patients are currently being enrolled on this study which was approved in Aug '90.

FAMC A.P.R. (RCS MED 300) Detail Summary Sheet (HSCR 40-23 as amended)
(1) Date: 30 Sep 90 (2) Protocol #: 90/153 (3) Status: Ongoing
(4) Title: Relationship of Calcium and Glucose Metabolism on Blood Pressure
(5) Start Date: 1990 (6) Est Compl Date: 1991
<pre>(7) Principal Investigator: (8) Facility: FAMC James Hasbargen, LTC, MC</pre>
(9) Dept/Svc: MED/Nephrology (10) Associate Investigators: Joseph White, MAJ, MC
(11) Key Words: hypertension calcium glucose
<pre>(12) Accumulative MEDCASE:* (13) Est Accum OMA Cost:*  *Refer to Unit Summary Sheet of this Report</pre>
(14) a. Date, Latest IRC Review: Aug b. Review Results:
<ul> <li>c. Number of Subjects Enrolled During Reporting Period:</li> <li>d. Total Number of Subjects Enrolled to Date:</li> </ul>
e. Note any adverse drug reactions reported to the FDA or sponsor for studies conducted under an FDA-awarded IND. May be continued on a

(15) Study Objective: To allow for a more rational approach to antihypertensive therapy.

(16) Technical Approach: Evaluate the subgroups of essential hypertensives with respect to calcium/PTH axis, vs glucose/insulin axis, vs Na/renin axis. Specifically to evalute the relationships of Ca/PTH and the potential role of diminished insulin release and hyperglycemia in essential hypertensives.

(17) Progress: Patients are currently being enrolled in this study which was approved in Aug '90.

Publications and Presentations:

separate sheet, and designated as "(14)e"

FAMC A.P.R. (RCS MED 300) Detail Summary Sheet (HSCR 40-23 as amended) (2) Protocol #: 90/154 30 Sep 90 (3) Status: Ongoing  $\overline{(1)}$ Date: Title: SWOG 0326 Evaluation of Combination Chemotherapy Using (4)High Dose Ara-C inAdult Acute Leukemia and Chronic Granulocytic Leukemia in Blastic Crisis, Phase III (6) Est Compl Date: (5) Start Date: 1990 Principal Investigator: (7) (8) Facility: FAMC Thomas Cosgriff, COL, MC (9) Dept/Svc: MED/Hema/Oncol (10) Associate Investigators: (11) Key Words: Accumulative MEDCASE:\* (13) Est Accum OMA Cost:\* (12)\*Refer to Unit Summary Sheet of this Report (14) a. Date, Latest IRC Review: b. Review Results: c. Number of Subjects Enrolled During Reporting Period: Total Number of Subjects Enrolled to Date: d. Note any adverse drug reactions reported to the FDA or sponsor for e. studies conducted under an FDA-awarded IND. May be continued on a separate sheet, and designated as "(14)e" (15)Study Objective: To participate in SWOG. Technical Approach: To determine the most effective cance (16) treatment. Open to patient accrual, no patients enrolled at FAMC (17) Progress:

Publications and Presentations:

(1) Date: 30 Sep 90 (2) Protocol #: 90/155 (3) Status: Ongoing

(4) Title: SWOG 8810 Six Courses of 5-Gluorouracil and Cis-Platinum with Correlation of Clinical and Cellular DNA Parameters in Patients with Advanced, Untreated and Unresectable Squamous Cell Carcinoma of the Head and Neck, Phase II Pilot Study

(5) Start Date: 1990 (6) Est Compl Date:

(7) Principal Investigator: (8) Facility: FAMC Thomas Cosgriff, COL, MC

(9) Dept/Svc:MED/Hema/Oncol (10) Associate Investigators:

(11) Key Words:

(12) Accumulative MEDCASE:\* (13) Est Accum OMA Cost:\*
 \*Refer to Unit Summary Sheet of this Report

(14) a. Date, Latest IRC Review: b. Review Results:
c. Number of Subjects Enrolled During Reporting Period:
d. Total Number of Subjects Enrolled to Date:
e. Note any adverse drug reactions reported to the FDA or sponsor for

studies conducted under an FDA-awarded IND. May be continued on a separate sheet, and designated as "(14)e"

(15) Study Objective: To participate in SWOG.

(16) Technical Approach: To determine the most effective cancer treatment.

(17) Progress: Open to patient accrual, no patients enrolled at FAMC.

(1) Date: 30 Sep 90 (2) Protocol #: 90/156 (3) Status: Ongoing

(4) Title: SWOG 8812 Treatment of Limited Small Cell Lung Cancer with Concurrent Chemotherapy, Radiotherapy, with or without GM-CSF and Subsequent Randomization to Maintenance Interferon or No Maintenance

(5) Start Date: 1990

(6) Est Compl Date:

(10) Associate Investigators:

(7) Principal Investigator: (8) Facility: FAMC Thomas Cosgriff, COL, MC

(9) Dept/Svc: MED/Hema/Oncol

(11) Key Words:

(12) Accumulative MEDCASE:\* (13) Est Accum OMA Cost:\*
 \*Refer to Unit Summary Sheet of this Report

(14) a. Date, Latest IRC Review: \_\_\_\_\_b. Review Results: \_\_\_\_\_ c. Number of Subjects Enrolled During Reporting Period: \_\_\_\_\_

d. Total Number of Subjects Enrolled to Date: e. Note any adverse drug reactions reported to the FDA or sponsor for studies conducted under an FDA-awarded IND. May be continued on a separate sheet, and designated as "(14)e"

(15) Study Objective: To participate in SWOG.

(16) Technical Approach: To determine the most effective cancer treatment.

(17) Progress: Open to patient accrual, no patients enrolled at FAMC.

FAMC A.P.R. (RCS MED 300) Detail Summary Sheet (HSCR 40-23 as amended) (1) Date: 30 Sep 90 (2) Protocol #: 90/157 (3) Status: Ongoing

Facility: FAMC

(4) Title: SWOG 8828 A Phase II Trial of Carboplatin (CBDCA) in Relapsed or Refractory Acute Myeloid Leukemia

(5) Start Date: 1990 (6) Est Compl Date:

(7) Principal Investigator: (8)
Thomas Cosgriff, COL, MC

(9) Dept/Svc: MED/Hema/Oncol (10) Associate Investigators:

(11) Key Words:

(12) Accumulative MEDCASE:\* (13) Est Accum OMA Cost:\* \*Refer to Unit Summary Sheet of this Report

(14) a. Date, Latest IRC Review: b. Review Results:
c. Number of Subjects Enrolled During Reporting Period:
d. Total Number of Subjects Enrolled to Date:
e. Note any adverse drug reactions reported to the FDA or sponsor for studies conducted under an FDA-awarded IND. May be continued on a

studies conducted under an FDA-awarded IND. May be separate sheet, and designated as "(14)e"

(15) Study Objective: To participate in SWOG.

(16) Technical Approach: To determine the most effective cancer treatment.

(17) Progress: Open to patient accrual, no patients enrolled at FAMC.

1 2 2	<b>N</b> - <b>h</b>	20	0	~~	121	Dweteel	- H -	00/150	(2)	Status:	Angoing
1 1 1	LIAT O'		Sen	90	1/1	Protocol		907108	1.31	aldus:	
( - /		50	O C P	20	(~)	TTO COOCT		20/200	(~/		•

- (4) Title: SWOG 3851 A Phase III Comparison of Combination Chemotherapy (CAF) and Chemohormonal Therapy (CAF + Zoladex or CAF + Zoladex and Tamoxifen) in Premenopausal Women with Axillary Node-Positive, Receptor-Positive Breast Cancer
- (5) Start Date: 1990 (6) Est Compl Date:
- (7) Principal Investigator: (8) Facility: FAMC Thomas Cosgriff, COL, MC
- (9) Dept/Svc: MED/Hema/Oncol (10) Associate Investigators:

(11) Key Words:

(12) Accumulative MEDCASE:\* (13) Est Accum OMA Cost:\* \*Refer to Unit Summary Sheet of this Report

(14) a. Date, Latest IRC Review: \_\_\_\_\_b. Review Results: \_\_\_\_\_ c. Number of Subjects Enrolled During Reporting Period: \_\_\_\_\_

d. Total Number of Subjects Enrolled to Date:

e. Note any adverse drug reactions reported to the FDA or sponsor for studies conducted under an FDA-awarded IND. May be continued on a separate sheet, and designated as "(14)e"

(15) Study Objective: To participate in SWOG.

(16) Technical Approach: To determine the most effective cancer treatment.

(17) Progress: Open to patient accrual, no patients enrolled at FAMC.

(1) Date: 30 Sep 90 (2) Protocol #: 90/159 (3) Status: Ongoing

(4) Title: SWOG 8892 A Study of Radiotherapy with or without Concurrent Cisplatin in Patients with Nasopharyngeal Cancer, Phase III

(5) Start Date: 1990 (6) Est Compl Date:

(7) Principal Investigator: (8) Facility: FAMC Thomas Cosgriff, COL, MC

(9) Dept/Svc: MED/Hema/Oncol (10) Associate Investigators:

(11) Key Words:

(12) Accumulative MEDCASE:\* (13) Est Accum OMA Cost:\* \*Refer to Unit Summary Sheet of this Report

(14) a. Date, Latest IRC Review: \_\_\_\_\_b. Review Results:\_\_\_\_\_ c. Number of Subjects Enrolled During Reporting Period:\_\_\_\_\_\_ d. Total Number of Subjects Enrolled to Date: e. Note any adverse drug reactions reported to the FDA or sponsor for studies conducted under an FDA-awarded IND. May be continued on a separate sheet, and designated as "(14)e"

(15) Study Objective: To participate in SWOG.

(16) Technical Approach: To determine the most effective cancer treatment.

(17) Progress: Open to patient accrual, no patients enrolled at FAMC.

FAMC A.P.R.	(RCS MED 300) Detail Summary Sheet (HSCR 40-23 as amended)
(1) Date:	30 Sep 90 (2) Protocol #: 90/160 (3) Status: Ongoing
(4) Title:	SWOG 8897 Phase III Comparison of Adjuvant Chemotherapy with or without Endocrine Therapy in High-Risk, Node Negative Breast Cancer Patients and a Natural History Follow-up Study in Low-Risk, Node Negative Patients
(5) Start	Date: 1990 (6) Est Compl Date:
	pal Investigator: (8) Facility: FAMC Cosgriff, COL, MC
(9) Dept/S	vc: MED/Hema/Oncol (10) Associate Investigators:
(11) Key Wc	rds:

(12) Accumulative MEDCASE:\* (13) Est Accum OMA Cost:\* \*Refer to Unit Summary Sheet of this Report

(14) a. Date, Latest IRC Review: \_\_\_\_\_b. Review Results: \_\_\_\_\_
c. Number of Subjects Enrolled During Reporting Period: \_\_\_\_\_\_
d. Total Number of Subjects Enrolled to Date: \_\_\_\_\_\_
e. Note any adverse drug reactions reported to the FDA or sponsor for studies conducted under an FDA-awarded IND. May be continued on a

(15) Study Objective: To participate in SWOG.

separate sheet, and designated as "(14)e"

(16) Technical Approach: To determine the most effective cancer treatment.

(17) Progress: Open to patient accrual, no patients enrolled at FAMC.

(1) Date: 30 Sep 90 (2) Protocol #: 90/161 (3) Status: Ongoing

- (4) Title: SWOG 8910 Evaluation of Low Dose Continuous 5-Fluorouracil (5-FU) and Weekly Cisplatinum (CDDP) in Advanced Adenocarcinoma of the Stomach, Phase II Pilot
- (5) Start Date: 1990 (6) Est Compl Date:
- (7) Principal Investigator: (8) Facility: FAMC Thomas Cosgriff, COL, MC

(9) Dept/Svc: MED/Hema/Oncol (10) Associate Investigators:

(11) Key Words:

(12) Accumulative MEDCASE:\* (13) Est Accum OMA Cost:\* \*Refer to Unit Summary Sheet of this Report

(14) a. Date, Latest IRC Review: \_\_\_\_\_b. Review Results: \_\_\_\_ c. Number of Subjects Enrolled During Reporting Period: \_\_\_\_\_

d. Total Number of Subjects Enrolled to Date:
e. Note any adverse drug reactions reported to the FDA or sponsor for studies conducted under an FDA-awarded IND. May be continued on a separate sheet, and designated as "(14)e"

(15) Study Objective: To participate in SWOG.

(16) Technical Approach: To determine the most effective cancer treatment.

(17) Progress: Open to patient accrual, no patients enrolled at FAMC.

(1)	Date: 30 Sep 90 (2) Prot	<pre>ocol #: 90/162 (3) Status: Ongoing</pre>
(4)		Study of 6-Thioguanine Administered 5 Infusion for Refractory or Recurrent
(5)	Start Date: 1990	(6) Est Compl Date:
(7)	Principal Investigator: Thomas Cosgriff, COL, MC	(8) Facility: FAMC
(9)	Dept/Svc: MED/Hema/Oncol	(10) Associate Investigators:
(11)	Key Words:	

(12) Accumulative MEDCASE:\* (13) Est Accum OMA Cost:\* \*Refer to Unit Summary Sheet of this Report

(14) a. Date, Latest IRC Review: \_\_\_\_\_b. Review Results:\_\_\_\_\_ c. Number of Subjects Enrolled During Reporting Period: \_\_\_\_\_\_ d. Total Number of Subjects Enrolled to Date: \_\_\_\_\_\_ e. Note any adverse drug reactions reported to the FDA or sponsor for studies conducted under an FDA-awarded IND. May be continued on a separate sheet, and designated as "(14)e"

(15) Study Objective: To participate in SWOG.

(16) Technical Approach: To determine the most effective cancer treatment.

(17) Progress: Open to patient accrual, no patients enrolled at FAMC.

(1)	· · · · ·	ummary Sheet (HSCR 40-23 as amended)
•••		
(4)	Title: SWOG 8916 Evaluation Adenocarcinoma, Phase	
(5)	Start Date: 1990	(6) Est Compl Date:
(7)	Principal Investigator: Thomas Cosgriff, COL, MC	(8) Facility: FAMC
(9)	Dept/Svc: MED/Hema/Oncol	(10) Associate Investigators:
(11)	Key Words:	
(12)	Accumulative MEDCASE:* *Refer to Unit Summary Sheet	
c. N	a. Date, Latest IRC Review: umber of Subjects Enrolled Dur otal Number of Subjects Enrol	b. Review Results: ing Reporting Period: led to Date:

e. Note any adverse drug reactions reported to the FDA or sponsor for studies conducted under an FDA-awarded IND. May be continued on a separate sheet, and designated as "(14)e"

(15) Study Objective: To participate in SWOG.

(16) Technical Approach: To determine the most effective cancer treatment.

(17) Progress: Open to patient accrual, no patients enrolled at FAMC.

FAMC	A.P.R.	(RCS ME	D 300)	Detai	il Summa:	ry	Sheet	(HS	CR 40	-23 as	ame	ended)
(1)	Date:	30 Sep	90	(2) P	rotocol	#:	90/16	4	(3)	Status	: 0	ngoing
(4)	Title:		nized 1		nt of Ad III Stud							
(5)	Start D	ate:	1990		(6)	E	st Comp	<u>pl</u> [	Date:			
(7)	Princip Thomas				(8)	]	Facilit	zy:	FAM	c		
(9)	Dept/Sv	c: MED,	/Hema/(	ncol	(10	) 1	Associa	ate	Inve	stigato	rs:	
(11)	Key Wor	ds:	. <u></u>		<u></u>							

(12) Accumulative MEDCASE:\* (13) Est Accum OMA Cost:\*
 \*Refer to Unit Summary Sheet of this Report

(14) a. Date, Latest IRC Review: \_\_\_\_\_b. Review Results: \_\_\_\_\_c. Number of Subjects Enrolled During Reporting Period: \_\_\_\_\_d. Total Number of Subjects Enrolled to Date: \_\_\_\_\_e. Note any adverse drug reactions reported to the FDA or sponsor for studies conducted under an FDA-awarded IND. May be continued on a separate sheet, and designated as "(14)e"

(15) Study Objective: To participate in SWOG.

(16) Technical Approach: To determine the most effective cancer treatment.

(17) Progress: Open to patient accrual, no patients enrolled at FAMC.

(1) Date: 30 Sep 90 (2) Protocol #: 90/165 (3) Status: Ongoing

(4) Title: SWOG 8997 A Phase III Chemotherapy of Disseminated Advanced Stage Testicular Cancer withCisplatin Plus Etoposide with Either Bleomycin or Ifosfamide

(5) Start Date: 1990 (6) Est Compl Date:

(7) Principal Investigator: (8) Facility: FAMC Thomas Cosgriff, COL, MC

(9) Dept/Svc: MED/Hema/Oncol (10) Associate Investigators:

(11) Key Words:

(12) Accumulative MEDCASE:\* (13) Est Accum OMA Cost:\* \*Refer to Unit Summary Sheet of this Report

(14) a. Date, Latest IRC Review: \_\_\_\_\_b. Review Results: \_\_\_\_\_ c. Number of Subjects Enrolled During Reporting Period: \_\_\_\_\_ d. Total Number of Subjects Enrolled to Date:

e. Note any adverse drug reactions reported to the FDA or sponsor for studies conducted under an FDA-awarded IND. May be continued on a separate sheet, and designated as "(14)e"

(15) Study Objective: To participate in SWOG.

(16) Technical Approach: To determine the most effective cancer treatment.

(17) Progress: Open to patient accrual, no patients enrolled at FAMC.

	Date: 30 Sep 90 (2) Protocol #: 90/166A (3) Status: Ongoing
(4)	Title: Evaluation of Allergenic Cross-Reactivity Amongst Cockroach Species
(5)	Start Date: 1990 (6) Est Compl Date: 1992
(7)	Principal Investigator: (8) Facility: FAMC David Goodman, LTC, MC
(9) (11)	Dept/Svc: MED/Allergy(10) Associate Investigators: T. Ray Vaughan, MAJ, MC Anthony Henry, LTC, MC Jeffrey Glassheim, MAJ, MC antigenicity allergenicityDept/Svc: MED/Allergy T. Ray Vaughan, MAJ, MC Anthony Henry, LTC, MC Jeffrey Glassheim, MAJ, MC Robert Ledoux, BS, DAC
c. N d. 7 e. 1 stud:	a. Date, Latest IRC Review: Sepb. Review Results: Number of Subjects Enrolled During Reporting Period: Total Number of Subjects Enrolled to Date: Note any adverse drug reactions reported to the FDA or sponsor for ies conducted under an FDA-awarded IND. May be continued on a rate sheet, and designated as "(14)e"
(15) hype disea	
dete	s and mite antigens.
deter pests (16) antis under	s and mite antigens. Technical Approach: Animal models will be used to develop sera specific for cockroach and other insect species rinvestigation in this protocol. Prior to skin testing blood will drawn for immunochemical analysis. Subjects will then be skin

(1) Date: 30 Sep 90 (2) Protocol #: 90/167A (3) Status: Ongoing
(4) Title: Animal Model of Physiologic PEEP (Positive End-Expiratory Pressure)
(5) Start Date: 1990 (6) Est Compl Date: 1991
<pre>(7) Principal Investigator: (8) Facility: FAMC Marin Kollef, MAJ, MC</pre>
(9) Dept/Svc: MED/Pul.Dis.Svc. (10) Associate Investigators: Michael McCormack, CPT, MC
(11) Key Words: Positive end-expiratory pressure Michael Perry, COL, MC Kevin Bright, CPT, MC Michael Lepore, COL, MC
(12) Accumulative MEDCASE:* (13) Est Accum OMA Cost:* *Refer to Unit Summary Sheet of this Report
<pre>(14) a. Date, Latest IRC Review:Sepb. Review Results: c. Number of Subjects Enrolled During Reporting Period: d. Total Number of Subjects Enrolled to Date: e. Note any adverse drug reactions reported to the FDA or sponsor for studies conducted under an FDA-awarded IND. May be continued on a separate sheet, and designated as "(14)e"</pre>
(15) Study Objective: To determine that physiologic PEEP does exist and that its removal will cause a decrease in lung volume, worsening gass exchange, and decrease in end-expiratory pressures of the trachea.

(16) Technical Approach: A prospective animal model will be used to evaluate the above stated hypothesis.

(17) Progress: None. New study approved in Sep'90.

Publications and Presentations:

FAMC A.P.R. (RCS MED 300) Detail Summary Sheet (HSCR 40-23 as	amended)
(1) Date: 30 Sep 90 (2) Protocol #: 90/168A (3) Status	Congoing
(4) Title: A Histologic and Immunopathologic Study of the Si Internal Organs of MRL+/+Mice	cin and
(5) Start Date: 1990 (6) Est Compl Date: 1991	
<pre>(7) Principal Investigator: (8) Facility: FAMC Kathleen David, MAJ, MC VA Hospital, Denver</pre>	
(9)Dept/Svc: MED/Dermatology(10)Associate Investigato Cheryl Teuton, CPT(11)Key Words: lupus erythematosusLele Lee, MD Thomas Santoro, MD Pat Skavlen, DVM	ors:
*Refer to Unit Summary Sheet of this Report (14) a. Date, Latest IRC Review: Sep b. Review Results: c. Number of Subjects Enrolled During Reporting Period: d. Total Number of Subjects Enrolled to Date: e. Note any adverse drug reactions reported to the FDA or sp studies conducted under an FDA-awarded IND. May be contin separate sheet, and designated as "(14)e"	ponsor for
(15) Study Objective: We predict that the MRL+/+ mice pthologic findings similar to those reported in MRL/1pr mice, develop these findings in a more delayed manner. Further, we that the 1pr gene is not a prerequisite for autoimmune disea MRL mouse.	, but will ve predict
(16) Technical Approach: This autopsy study will involve 1 in each age group studied, 4,16,32,40,48 and 60 weeks or appr 60-100 animals. Blood will be obtained, and various intern removed for pathologic studies. We will compare our findings we reported for MRL/1pr mice and with findings reported in hu lupus.	roximately al organs with those
(17) Progress: New study recently approved. No progress.	
Publications and Presentations:	

Title: The Effect of Steroid	
Tonsillectomy	Therapy on Recovery After
Start Date: 1990	(6) Est Compl Date: 1991
Principal Investigator: Glen Yoshida, MAJ, MC	(8) Facility: FAMC
Dept/Svc: SURG/Otolaryn.	(10) Associate Investigators:
Key Words: steroids consillectomy anti-inflammatory	-
Accumulative MEDCASE:* Refer to Unit Summary Sheet of	(13) Est Accum OMA Cost:* of this Report
	Principal Investigator: Slen Yoshida, MAJ, MC Dept/Svc: SURG/Otolaryn. Key Words: Steroids consillectomy Inti-inflammatory Accumulative MEDCASE:*

(14) a. Date, Latest IRC Review: \_\_Sep\_\_\_D. Review Results: \_\_\_\_\_\_
c. Number of Subjects Enrolled During Reporting Period: \_\_\_\_\_\_
d. Total Number of Subjects Enrolled to Date: \_\_\_\_\_\_
e. Note any adverse drug reactions reported to the FDA or sponsor for studies conducted under an FDA-awarded IND. May be continued on a separate sheet, and designated as "(14)e"

(15) Study Objective: To demonstrate the effectiveness of steroids to reduce the incidence and severity of postoperative symptoms and complications in patient undergoing tonsillectomy.

(16) Technical Approach: Twenty adult subjects will be randomized to receive either steroid or placebo intravenously at the time of surgery. A total of three doses will be given every 6 hrs. Patients will be asked to answer questions pertaining to their postoperative course at 24 hrs, 2 weeks and 2 months.

(17) Progress: No progress as stipulations for IRC approval are still pending.

FAMC	A.P.R.	(RCS ME	D 300)	Detai	l Summa:	ry Sh	eet (HS	SCR 4	0-23 as a	mended)
(1)	Date:	30 Sep	90	(2) Pi	rotocol	#: 9	0/170	(3)	Status:	Ongoing
(4)	Title:				-				Tumor Ne Multiple	
(5)	Start I	Date: 1	990	<u></u>	(6)	Est	Compl	Date:		
(7)	-	pal Inve Cosgrif	-		(8)	Fac	cility:	FAM	IC	
(9)		vc: MED/	Hema/O	ncol	(10	) Ass	sociate	Inve	estigator	s:
(11)	Key Wo	rds:								

(12) Accumulative MEDCASE:\* (13) Est Accum OMA Cost:\*
 \*Refer to Unit Summary Sheet of this Report

(14) a. Date, Latest IRC Review: b. Review Results: c. Number of Subjects Enrolled During Reporting Period: d. Total Number of Subjects Enrolled to Date: e. Note any adverse drug reactions reported to the FDA or sponsor for studies conducted under an FDA-awarded IND. May be continued on a separate sheet, and designated as "(14)e"

(15) Study Objective: To participate in SWOG.

(16) Technical Approach: To determine the most effective cancer treatment.

(17) Progress: Open to patient accrual, no patients enrolled at FAMC.

(1) Date: 30 Sep 90 (2) Protocol #: 90/171 (3) Status: Ongoing

(4) Title: SWOG 8789 A Randomized Study of Etoposide plus Cisplatin and Etoposide Plus Carboplatin (CBDCA) in the Management of Good Risk Patients with Advanced Germ Cell Tumors

(5) Start Date: 1990 (6) Est Compl Date:

(7) Principal Investigator: (8) Facility: FAMC Thomas Cosgriff, COL, MC

(9) Dept/Svc: MED/Hema/Oncol (10) Associate Investigators:

(11) Key Words:

(12) Accumulative MEDCASE:\* (13) Est Accum OMA Cost:\* \*Refer to Unit Summary Sheet of this Report

(14) a. Date, Latest IRC Review: \_\_\_\_\_b. keview Results:\_\_\_\_\_ c. Number of Subjects Enrolled During Reporting Period: \_\_\_\_\_\_ d. Total Number of Subjects Enrolled to Date: \_\_\_\_\_\_

e. Note any adverse drug reactions reported to the FDA or sponsor for studies conducted under an FDA-awarded IND. May be continued on a separate sheet, and designated as "(14)e"

(15) Study Objective: To participate in SWOG.

(16) Technical Approach: To determine the most effective cancer treatment.

(17) Progress: Open to patient accrual, no patients enrolled at FAMC.

Publications and Presentations:

(1)	Date: 30 Sep 90 (2) Pro	<pre>btocol #: 90/172 (3) Status: Ongoind</pre>
(4)		I Study of Alfa-nl (Wellferon) as For Resectable Renal Cell Carcinoma
(5)	Start Date: 1990	(6) Est Compl Date:
(7)	Principal Investigator: Thomas Cosgriff, COL, MC	(8) Facility: FAMC
(9)	Dept/Svc: MED/Hema/Oncol	(10) Associate Investigators:

(12) Accumulative MEDCASE:\* (13) Est Accum OMA Cost:\* \*Refer to Unit Summary Sheet of this Report

(14) a. Date, Latest IRC Review: \_\_\_\_\_b. Review Results:\_\_\_\_\_ c. Number of Subjects Enrolled During Reporting Period:\_\_\_\_\_\_ d. Total Number of Subjects Enrolled to Date: e. Note any adverse drug reactions reported to the FDA or sporsor for studies conducted under an FDA-awarded IND. May be continue1 on a separate sheet, and designated as "(14)e"

(15) Study Objective: To participate in SWOG.

(16) Technical Approach: To determine the most effective cancer treatment.

(17) Progress: Open to patient accrual, no patients enrolled at FAMC.

FAMC A.P.R. (RCS MED 300) Detail Summary Sheet (HSCR 40-23 as amended) 30 Sep 90 (2) Protocol #: 90/173 (3) Status: Ongoing  $\overline{(1)}$ Date: (4) Title: SWOG 8842 Dihydroxyazacytidine in Malignant Mesothelioma, Phase II (6) Est Compl Date: (5) Start Date: 1990 (7) Principal Investigator: (8) Facility: FAMC Thomas Cosgriff, COL, MC (9) Dept/Svc: MED/Hema/Oncol (10) Associate Investigators: (11) Key Words: (12) Accumulative MEDCASE:\* (13) Est Accum OMA Cost:\* \*Refer to Unit Summary Sheet of this Report (14) a. Date, Latest IRC Review: b. Review Results: c. Number of Subjects Enrolled During Reporting Period: d. Total Number of Subjects Enrolled to Date: Note any adverse drug reactions reported to the FDA or sponsor for e. studies conducted under an FDA-awarded IND. May be continued on a separate sheet, and designated as "(14)e" Study Objective: To participate in SWOG. (15)

(16) Technical Approach: To determine the most effective cancer treatment.

(17) Progress: Open to patient accrual, no patients enrolled at FAMC.

(1)	Date: 30 Sep 90 (2) Pr	cotocol #: 90/174 (3) Status: Ongoin
(4)	Title: SWOG 8900 A Phase Refractory Multipl	II Pilot of VAD and VAD/Verapamil for e Myeloma
(5)	Start Date: 1990	(6) Est Compl Date:
(7)	Principal Investigator: Thomas Cosgriff, COL, MC	(8) Facility: FAMC
(9)	Dept/Svc: MED/Hema/Oncol	(10) Associate Investigators:
(11)	Key Words:	

(12) Accumulative MEDCASE:\* (13) Est Accum OMA Cost:\*
 \*Refer to Unit Summary Sheet of this Report

(14) a. Date, Latest IRC Review: \_\_\_\_\_b. Review Results: \_\_\_\_\_
c. Number of Subjects Enrolled During Reporting Period: \_\_\_\_\_\_
d. Total Number of Subjects Enrolled to Date: \_\_\_\_\_\_
e. Note any adverse drug reactions reported to the FDA or sponsor for

studies conducted under an FDA-awarded IND. May be continued on a separate sheet, and designated as "(14)e"

(15) Study Objective: To participate in SWOG.

(16) **Technical Approach:** To determine the most effective cancer treatment.

(17) Progress: Open to patient accrual, no patients enrolled at FAMC.

(1) Date: 30 Sep 90 (2) Protocol #: 90/175 (3) Status: Ongoing

(4) Title: SWOG 8931 Phase III Comparison of Cyclophoasphamide, Doxorubicin and 5-Fluorouracil (CAF) and a 16-Week Multi-drug Regimen as Adjuvant Therapy for Patients with Hormone Receptor Negative, Node-Postiive Brease Cancer

(5) Start Date: 1990 (6) Est Compl Date:

(7) Principal Investigator: (8) Facility: FAMC Thomas Cosgriff, COL, MC

(9) Dept/Svc:MED/Hema/Oncol (10) Associate Investigators:

(11) Key Words:

(12) Accumulative MEDCASE:\* (13) Est Accum OMA Cost:\*
 \*Refer to Unit Summary Sheet of this Report

(14) a. Date, Latest IRC Review: \_\_\_\_\_b. Review Results:\_\_\_\_\_ c. Number of Subjects Enrolled During Reporting Period:\_\_\_\_\_ d. Total Number of Subjects Enrolled to Date:\_\_\_\_\_

e. Note any adverse drug reactions reported to the FDA or sponsor for studies conducted under an FDA-awarded IND. May be continued on a separate sheet, and designated as "(14)e"

(15) Study Objective: To participate in SWOG.

(16) Technical Approach: To determine the most effective cancer treatemnt.

(17) Progress: Open to patient accrual, no patients enrolled at FAMC.

FAMC A.P.R. (RCS MED 300) Detail Summary Sheet (HSCR 40-23 as amended) (2) Protocol #: 90/176 (3) Status: Ongoing  $\overline{(1)}$ Date: 30 Sep 90 Title: SWOG 8994 Evaluation of Quality of Life in Patients with (4) Stage C Adenocarcinoma of the Prostate Enrolled on SWOG 8794 Start Date: (6) Est Compl Date: (5) 1990 Principal Investigator: (8) Facility: FAMC (7) Thomas Cosqriff, COL, MC Dept/Svc: MED/Hema/Oncol (10) Associate Investigators: (9) (11) Key Words:

(12) Accumulative MEDCASE:\* (13) Est Accum OMA Cost:\*
 \*Refer to Unit Summary Sheet of this Report

(14) a. Date, Latest IRC Review: \_\_\_\_\_b. Review Results: \_\_\_\_\_c. Number of Subjects Enrolled During Reporting Period: \_\_\_\_\_\_d. Total Number of Subjects Enrolled to Date: \_\_\_\_\_\_e. Note any adverse drug reactions reported to the FDA or sponsor for studies conducted under an FDA-awarded IND. May be continued on a separate sheet, and designated as "(14)e"

(15) Study Objective: To participate in SWOG.

(16) Technical Approach: To determine the most effective cancer treatment.

(17) Progress: Open to patient accrual, no patients enrolled at FAMC.

(1) Date: 30 Sep 90 (2) Protocol #: 90/177 (3) Status: Ongoing

(4) Title: National Co-operative rHu Erythropoietin Study in Patients with Chronic Renal Failure: A Phase IV Multi-center Study

(5) Start Date: 1990 (6) Est Compl Date: 1992

(7) Principal Investigator: (8) Facility: FAMC James Hasbargen, LTC, MC

(9) Dept/Svc: MED/Nephrology (10) Associate Investigators:

- (11) Key Words: renal failure erythropoietin
- (12) Accumulative MEDCASE:\* (13) Est Accum OMA Cost:\*
   \*Refer to Unit Summary Sheet of this Report

(14) a. Date, Latest IRC Review: \_\_Sep\_\_\_b. Review Results: \_\_ c. Number of Subjects Enrolled During Reporting Period: \_\_\_\_\_

d. Total Number of Subjects Enrolled to Date:

e. Note any adverse drug reactions reported to the FDA or sponsor for studies conducted under an FDA-awarded IND. May be continued on a separate sheet, and designated as "(14)e"

(15) Study Objective: Expand the safety profile of erythropoietin in anemic patients with chronic failure. To understand the medical and social impact of erythropoietin therapy on the United States chronic renal failure population, including patients currently receiving erythropoietin and patients receiving therapy for the first time.

(16) Technical Approach: Active study of patients currently receiving or starting on erythropoietin.

(17) Progress: No progress. Recently approved study.

FAMC	A.P.R. (RCS MED 300) Detail Su		
(1)	Date: 30 Sep 90 (2) Proto	col #	: 90/178 (3) Status: Ongoing
(4)	Title: The Efficacy and Safety in the Treatment of Acu in Immunocompetent Pat	te, L	ocalized Non-Trigemental Zector
(5)	Start Date: 1990	(6)	Est Compl Date: 1993
(7)	Principal Investigator: Scott Bennion, LTC, MC	(8)	Facility: FAMC
(9)	Dept/Svc: MED/Dermatology	(10)	Associate Investigators: James Fitzpatrick, LTC, M.
(11)	Key Words: herpes zoster	_	Katherine David, MAJ, MC M. Jim Schleve, LTC, MC

(12) Accumulative MEDCASE:\* (13) Est Accum OMA Cost:\*
 \*Refer to Unit Summary Sheet of this Report

(14) a. Date, Latest IRC Review: Sep b. Review Results:
c. Number of Subjects Enrolled During Reporting Period:
d. Total Number of Subjects Enrolled to Date:

e. Note any adverse drug reactions reported to the FDA or sponsor for studies conducted under an FDA-awarded IND. May be continued on a separate sheet, and designated as "(14)e"

(15) Study Objective: To assess the relative efficacy and safety of SQ 32,756 when given orally in doses of 10 mg once daily (gd) or 40 mg qd vs. placebo qd in the treatment of acute, localized, non-trigeminal zoster in immunocompetent adults.

(16) Technical Approach: Multi-institutional, randomized, double blinded, placebo-controlled study of an investigational new drug.

(17) Progress: No progress. Recently approved by IRC. HCS CLA approval pending.

(1) Date: 30 Sep 90 (2) Protocol #: 90/179 (3) Status: Ongoing

(4) Title: A Randomized Prospective Study of Clindamycin or Pyrimethamine Therapy for Prevention of Toxoplasmic Encephalitis in HIV-Infected Individuals with Serologic Evidence of Latent <u>Toxoplasma gondii</u> Infection (CPCRA 001).

(5) Start Date:

(6) Est Compl Date:

(7) Principal Investigator: (8) Facility: FAMC Robert Gates, LTC, MC

(9) Dept/Svc: MED/Inf.Dis.Svc. (10) Associate Investigators:

(11) Key Words:

(12) Accumulative MEDCASE:\* (13) Est Accum OMA Cost:\* \*Refer to Unit Summary Sheet of this Report

(14) a. Date, Latest IRC Review: \_\_\_\_\_b. Review Results: \_\_\_\_\_b.
c. Number of Subjects Enrolled During Reporting Period: \_\_\_\_\_\_
d. Total Number of Subjects Enrolled to Date:

e. Note any adverse drug reactions reported to the FDA or sponsor for studies conducted under an FDA-awarded IND. May be continued on a separate sheet, and designated as "(14)e"

(15) Study Objective: To evaluate clindamycin and pyrimethamine as prophylactic agents against toxoplasmic encephalitis in individuals who are coinfected with HIV and latent <u>t. gondii</u>.

(16) Technical Approach: Multicenter, prospective, 4-arm, placebocontrolled (clindamycin, placebo for clindamycin, pyrimethamine, placebo for pyrimethamine) randomized, modified double-blind study.

(17) Progress: No progress. Recently approved by the IRC. Pending approval from HCS-CIA.

Publications and Presentations: None

DEMARGMENT OF SURGERY

(1) Date: 30 Sep 90 (2) Protocol #: 78/20X-001 (3) Status: Ongoing

(4) Title: Repair of Femoral Artery by Microvascular Technique in Rabbit and Rats

(5) Start Date:

(6) Est Compl Date: Indefinite

FAMC

- (7) Principal Investigator: (8) Facility: James C. Johns, Jr. MAJ, MC
- (9) Dept/Svc: SUR/Orthopedic (10) Associate Investigators
- (11) Key Words: microvascular education and training
- (12) Accumulative MEDCASE:\* (13) Est Accum OMA Cost:\* \*Refer to Unit Summary Sheet of this Report.

(14) a. Date, Latest IRC Review: \_\_\_\_\_\_ b. Review Results: \_\_\_\_\_\_ c. Number of Subjects Enrolled During Reporting Period: \_\_\_\_\_\_ d. Total Number of Subjects Enrolled to Date: \_\_\_\_\_\_ e. Note any adverse drug reactions reported to the FDA or sponsor for studying under an FDA-awarded IND. May be continued on a separate sheet, and designated as "(14)e".

(15) Study Objective: To increase microsurgical technique for orthopedic staff and residents.

(16) Technical Approach: Perform all microvascular studies/techniques prior to human surgery.

(17) Progress: Continued training/education for resident/interns and students. Continued maintenance of staff skills. Microvascular techniques used for vein grafts, arterial and venous anastamoses, nerve repairs, and grafts. In progress, principal investigator on temporary duty elsewhere.

Publications and Presentations: None

FAMC A.P.R. (RCS MED 300) Detail Summary Sheet (HSCR 40-23 as amended) (1) Date: 30 Sep 90 (2) Protocol #: 78/20X-002 (3) Status: Ongoing Title: Repair of Femoral Artery by Microvascular Technique in (4) Rabbits and the Rat (6) Est Compl Date: Indefinite (5) Start Date: (8) Facility: (7) Principal Investigator: FAMC Thomas E. Carter, COL, MC (9) Dept/Svc: SUR/Neurosurgery (10) Associate Investigators (11) Key Words: microvascular education and training (12) Accumulative MEDCASE:\* (13) Est Accum OMA Cost:\* \*Refer to Unit Summary Sheet of this Report. (14) a. Date, Latest IRC Review: b. Review Results: c. Number of Subjects Enrolled During Reporting Period: d. Total Number of Subjects Enrolled to Date: e. Note any adverse drug reactions reported to the FDA or sponsor for studying under an FDA-awarded IND. May be continued on a separate sheet, and designated as "(14)e". (15) Study Objective: To increase microsurgical technique for staff and residents. (16) Technical Approach: Perform all microvascular studies/techniques prior to human surgery. (17) Progress: New principal investigator, study to restart in 1990.

(1) Date 30 Sep 90 (2) Protocol #: 78/20X-003 (3) Status: Ongoing

## (4) Title: Microsurgical Training in Free Flap Transfer and Vessel and Nerve Repair Utilizing the Rabbit and Rat

(5) Start Date:

(6) Est Compl Date:

- (7) Principal Investigator: (8) Facility: FAMC Berry E. Morton, LTC, MC
- (9) Dept/Svc: (10) Associate Investigators:
- (11) Key Words:
- (12) Accumulative MEDCASE:\* (13) Est Accum OMA Cost:\*
   \*Refer to Unit Summary Sheet of this Report

(14) a. Date, Latest IRC Review: \_\_\_\_\_b. Review Results: \_\_\_\_\_ c. Number of Subjects Enrolled During Reporting Period: \_\_\_\_\_ d. Total Number of Subjects Enrolled to Date:

e. Note any adverse drug reactions reported to the FDA or sponsor for studies conducted under an FDA-awarded IND. May be continued on a separate sheet, and designated as "(14)e"

- (15) Study Objective: Training protocol.
- (16) Technical Approach: See protocol.

(17) Progress: Five personnel have been trained this FY.

FAMC A.P.R. (RCS MED 300) Detail Summary Sheet (HSCR 40-23 as amended) 30 Sep 90 (2) Protocol #: 78/201 (3) Status: Ongoing  $\overline{(1)}$ Date: (4) Title: Clinical Study of Intraocular Lens (6) Est Compl Date: Start Date: (5)(7) Principal Investigator: (8) Facility: FAMC David Pernelli, MAJ, MC General Leonard Wood Army Community Hospital (9) Dept/Svc: Ophthalmology (10) Associate Investigators: (11) Key Words: intraocular lens Accumulative MEDCASE:\* (13) Est Accum OMA Cost:\* (12)\*Refer to Unit Summary Sheet of this Report

(14) a. Date, Latest IRC Review: Mar b. Review Results
c. Number of Subjects Enrolled During Reporting Period: \_\_\_\_\_\_\_\_
d. Total Number of Subjects Enrolled to Date: \_\_\_\_\_\_\_\_
e. Note any adverse drug reactions reported to the FDA or sponsor for studies conducted under an FDA-awarded IND. May be continued on a

(15) Study Objective: To establish the safety and effectiveness of intraocular lens implantation of the cataract patient. (See original protocol).

(16) Technical Approach: Extracapsular cataract extraction with posterior chamber IOL.

(17) Progress: In a 6-month period, 42 lenses have been implanted in aphakic subjects. Subjects have improved eyesight with no adverse reactions.

Publications and Presentations: None

separate sheet, and designated as "(14)e"

(1) Date: 30 Sep 90 (2) Protocol #: 78/201 (3) Status: Ongoing

(4) Title: Clinical Study of Intraolcular Lens

5) Start Date: 1978 (6) Est Compl Date: Indefinite

- (7) Principal Investigator: (8) Facility: FAMC Floyd M. Cornell, LTC, MC
- (9) Dept/Svc: SUR/Ophthalmology

(11) Key Words

cataract aphakia

(12) Accumulative MEDCASE:\* (13) Est Accum OMA Cost:\*

(10) Associate Investigators MAJ Robert Enzenauer

> MAJ Ricardo J. Ramirez CPT Thomas A. Gardner

\*Refer to Unit Summary Sheet of this Report.

(14) a. Date, Latest IRC Review: 3/90 b. Review Results: Ongoing c. Number of Subjects Enrolled During Reporting Period: 450 d. Total Number of Subjects Enrolled to Date: 400/year

e. Note any adverse drug reactions reported to the FDA or sponsor for studying under an FDA-awarded IND. May be continued on a separate sheet, and designated as "(14)e". NONE

3M, ALCON, IOLAB (PRECISION-COSMET), COBURN, CILCO, IOPEX, COPELAND, PHARMACIA INTERMEDICS, SURGIDEV, AMERICAN MEDICAL OPTICS

(15) Study Objective: To determine postoperative visual acuity of patients receiving intraocular lens, and to compare those results with those of a control group of patients who undergo cataract surgery but do not receive an intraocular lens.

(16) Technical Approach: Post-operative examinations include: pachyometry, keratometry and specular microscopy. Contraindications to surgery include: patients with good visual potential in only one eye, proliferative diabetic retinopathy, rubeosis irides, high axial myopia, and inadequately controlled glaucoma, Fuch's endothelial dystrophy.

(17) Progress: Results have been excellent with over 1,000 subjects enrolled. No adverse reactions due to implants perse, continue to enjoy good results. Silicon lenses are expensive but off core and adjunct studies.

FAMC	A.P.R. (RCS MED 300) Detail Summary Sheet (HSCR 40-23 as amended)
(1)	Date: 30 Sep 90 (2) Protocol #: 78/201.A (3) Status: Ongoing
(4)	Title: Clinical Study of Intraocular Lens
(5)	Start Date: (6) Est Compl Date: Continuous
(7)	Principal Investigator: (8) Facility: FAMC Monte Dirks, MAJ, MC Munson ACH Ft. Leavenworth, KS 66027
(9)	Dept/Svc: Ophthalmology (10) Associate Investigators:
(11)	Key Words: cataract extraction intra ocular lens implanting
(12)	Accumulative MEDCASE:* (13) Est Accum OMA Cost:* *Refer to Unit Summary Sheet of this Report
c. N d. T e. 1 stud:	a. Date, Latest IRC Review:b. Review Results: Number of Subjects Enrolled During Reporting Period:80 Fotal Number of Subjects Enrolled to Date:160 Note any adverse drug reactions reported to the FDA or sponsor for ies conducted under an FDA-awarded IND. May be continued on a rate sheet, and designated as "(14)e"
requ	Study Objective: Participation in IOL implantation to meet FDA irements for safety and efficacy and to improve eyesight in patients ng cataracts.
(16)	Technical Approach: See Protocol
(17) decre	Progress: Subjects are experiencing improved eyesight with eased incidence of posterior capsular fibrosis with B-1-convex

decreased incidence of posterior capsular fibrosis with B-1-convex lenses. Approximately 160 lens have been implanted to date without complications.

FAMC A.P.R. (RCS MED 300) Detail Summary Sheet (HSCR 40-23 as amended) Date: 30 Sep 90 (2) Protocol WU#: 78/201.C (3) Status: Ongoing (1) Title: Clinical Study of Intraolcular Lens (4) (6) Est Compl Date: (5) Start Date: (8) Facility: FAMC (7) Principal Investigator: Irwin Army Community Hospital Paul Kuck, MAJ, MC Ft. Riley, Kansas 66442 (9) Dept/Svc: SUR/Ophthalmology (10) Associate Investigators (11) Key Words: intraocular lens (12) Accumulative MEDCASE:\* (13) Est Accum OMA Cost:\* \*Refer to Unit Summary Sheet of this Report. (14) a. Date, Latest IRC Review: b. Review Results: c. Number of Subjects Enrolled During Reporting Period: d. Total Number of Subjects Enrolled to Date: e. Note any adverse drug reactions reported to the FDA or sponsor for

studying under an FDA-awarded IND. May be continued on a separate sheet, and designated as "(14)e".

(15) Study Objective: To determine postoperative visual acuity of patients receiving intraocular lens, and compare those results with those who undergo cataract surgery without an implant. To determine the occurrence and time of postoperative ocular complications and and adverse reactions for intraocular lens implant; to identify subgroups within the implant group that are risk of a particular complication.

(16) Technical Approach: After completing his residency, didactic courses, laboratory practice and assistance with an experienced surgeon, a surgeon who can perform a successful cataract surgery is then allowed to perform intraocular lens surgery. Postroperative examination includes: refraction, pachymetry, keratometry and a complete anterior and posterior segment examination. Contraindications to surgery with intraocular implants include: patients with good visual potential in only one eye, proliferative diabetic retinopathy, rubeosis irides, high axial myopia, any history of anterior or posterior uveitis. History of glaucoma would preclude the use of an anterior chamber implant. CONTINUATION SHEET, FY 90, ANNUAL PROGRESS REPORT Proto. No. 78/2010

(17) Progress: At this time no pre-market lenses are being used. Anticpate possible use of these types of lenses in the future.

Publications and Presentations: None

(1) Date: 30 Sep 90 (2) Protocol #: 78/201.D (3) Status: Ongoing

(4) Title: Clinical Study of Intraocular Lens

Start Date: (6) Est Compl Date: (5) **Principal Investigator:** Facility: (7) (8) FAMC Jeffrey L. Bezier, MAJ, MC Reynolds Army Hospital Ophthalmology, Box 21 4700 Hartell Blvd. Ft. Sill, OK 73503-6300 AV 639-0295/0296 Dept/Svc: Ophthalmology (10) Associate Investigators: (9)

(11) Key Words: intraocular lens

(12) Accumulative MEDCASE:\* (13) Est Accum OMA Cost:\*
 \*Refer to Unit Summary Sheet of this Report

(14) a. Date, Latest IRC Review: 3/90 b. Review Results: c. Number of Subjects Enrolled During Reporting Period: 45-50 d. Total Number of Subjects Enrolled to Date: 160 e. Note any adverse drug reactions reported to the FDA or sponsor for studies conducted under an FDA-awarded IND. May be continued on a separate sheet, and designated as "(14)e" None [CILCO]

(15) Study Objective: To determine postoperative visual acuity of patients receiving intraocular lens, and to compare those results with those of a control group of patients who undergo cataract surgery but do not receive an intraocular lens.

(16) Technical Approach: Post-operative examinations include: visual acuity testing and keratometry. Contraindications to surgery include: proliferative diabetic retinopathy, rubeosis irides. Implanting CILCO lens now, but also authorized to implant Precision Cosmet, 3M, Alcon, and IOLAB.

(17) Progress: Cataract surgery with the intraocular lens implantation has been satisfactory with no unusual post operative complications to date.

FAMC	A.P.R. (RCS MED 300) Detail Su	mmary Sheet (HSCR 40-23 as amended)
(1)	Date: 30 Sep 90 (2) Protoco	1 #: 78/201.E (3) Status: Ongoing
(4)	Title: Clinical Study of Intro	aocular Lens
(5)	Start Date:	(6) Est Compl Date: Indefinite
(7)	Principal Investigator: Charles E. Aronson, COL, MC	<pre>(8) Facility: FAMC Evans Army Community Hospital ATTN: EENT Clinic Ft. Carson, CO 80913-5207 AV 691-7450</pre>
(9)	Dept/Svc: Ophthalmology	<pre>(10) Associate Investigators: Horace Gardner, M.D.</pre>
(11)	Key Words: intraocular lens	

(12) Accumulative MEDCASE:\* (13) Est Accum OMA Cost:\*
 \*Refer to Unit Summary Sheet of this Report

(14) a. Date, Latest IRC Review: 3/90 b. Review Results: c. Number of Subjects Enrolled During Reporting Period: 200 d. Total Number of Subjects Enrolled to Date: 200 e. Note any adverse drug reactions reported to the FDA or sponsor for studies conducted under an FDA-awarded IND. May be continued on a separate sheet, and designated as "(14)e" None [COBURN]

(15) Study Objective: Participation in IOL implantation.

(16) Technical Approach: See protocol.

(17) Progress: Lens center well, none needed repositioned or removed. No evidence of prolonged inflammation other than normal healing process. No unusual complications.

Publications and Presentations: None

(1) Date: 30 Sep 90 (2) Protocol #: 84/20X-001 (3) Status: Ongoing

(4) Title: Microvascular Arterial and Venous Anastomosis in Laboratory Rats

(5) Start Date:	(6) Est Compl Date:
<pre>(7) Principal Investigator: Michael J. Raife COL, MC</pre>	(8) Facility: FAMC

(9) Dept/Svc: SUR/Urology
(10) Associate Investigators
Thomas A. Jones, MAJ, MC
Craig Donatucci, MAJ, MC
Ronald Sutherland, CPT, MC
James B. Thrasker, CPT, MC
Karl Kreder, MAJ, MC
Timothy A. Moses, CPT, MC

(12) Accumulative MEDCASE:\* (13) Est Accum OMA Cost:\* \*Refer to Unit Summary Sheet of this Report.

(14) a. Date, Latest IRC Review: b. Review Results:
c. Number of Subjects Enrolled During Reporting Period: \_\_\_\_\_\_\_\_\_
d. Total Number of Subjects Enrolled to Date: \_\_\_\_\_\_\_\_\_
e. Note any adverse drug reactions reported to the FDA or sponsor for studying under an FDA-awarded IND. May be continued on a separate sheet, and designated as "(14)e".

(15) Study Objective: To develop and maintain microvascular skills.

(16) Technical Approach: Microsurgical exercises of increasing complexity will be performed under anesthesia.

(17) Progress: The protocol has been valuable in teaching microsurgical techniques.

(1) Date: 30 Sep 90 (2) Protoco	ol WU#: 86/200A (3) Status: Ongoing
(4) Title: Treatment of Urinary Model	Tract Trauma in the Porcine Animal
(5) Start Date: 1986	(6) Est Compl Date: Indefinite
(7) Principal Investigator: Michael J. Raife, COL, MC	(8) Facility: FAMC
(9) Dept/Svc: SUR/Urology Svc	(10) Associate Investigators James B. Thrasher, CPT, MC
(11) Key Words: renal trauma renovascular surgery bladder augmentation and substitution	Thomas A. Jones, MAJ, MC Ronald Sutherland, CPT, MC Karl Kreder, MAJ, MC Craig Donatucci, MAJ, MC Timothy A. Moses, CPT, MC
(12) Accumulative MEDCASE:* *Refer to Unit Summary Sheet	(13) Est Accum OMA Cost:* c of this Report.

(15) Study Objective: To provide an opportunity for urologists in training to develop expertise in the surgical techniques which are useful in the management of urinary tract trauma, to include renovascular surgery, renal autotransplantation, and use of various types of bowel segments for augmentation or substitution.

(16) Technical Approach: Animals are subjected, under anesthesia, to simulated urinary tract trauma. Various surgical procedures are performed to allow resident training in management of these situations.

(17) Progress: This is an important teaching protocol for urology.

Publications and Presentations: None

(1) Date: 30 Sep 90 (2) Protocol #: 86/209A (3) Status: Terminated

(4) Title: Effects of Nonsteroidal Anti-inflammatory Agents on Tendon Healing

(5) Start Date:

(6) Est Compl Date:

(7) Principal Investigator: (8) Facility: FAMC R. Todd Hockenbury, CPT, MC

(9) Dept/Svc: SUR/Orthopedics (10) Associate Investigators

- (11) Key Words: tendon healing non-steroidal anti-inflammatory agent
- (12) Accumulative MEDCASE:\* (13) Est Accum OMA Cost:\*
   \*Refer to Unit Summary Sheet of this Report.

(14) a. Date, Latest IRC Review: \_\_\_\_\_\_ b. Review Results: \_\_\_\_\_\_ c. Number of Subjects Enrolled During Reporting Period: \_\_\_\_\_\_ d. Total Number of Subjects Enrolled to Date: \_\_\_\_\_\_ e. Note any adverse drug reactions reported to the FDA or sponsor for studies conducted under an FDA-awarded IND. May be continued on a separate sheet, and designated as "(14)e".

(15) Study Objective: To determine if NSAID's effect heal rate of strength in rat tendon model.

(16) Technical Approach: Suture tendon laceration followed by haling with and without NSAID's.

(17) **Progress:** More detailed literature review indicates that similar studies have already been done.

FAMC A.P.R. (RCS MED 300) Detail Su	mmary Sheet (HSCR 40-23 as amended)
(1) Date: 30 Sep 90 (2) Protoc	ol #: 87/202 (3) Status: Ongoing
(4) Title: Improving Cancer Mana	gement Through the Tumor Conference
(5) Start Date:	(6) Est Compl Date: 1989-1990
(7) Principal Investigator: Jeffrey R. Clark, COL, MC	(8) Facility: FAMC
(9) Dept/Svc: SUR/Gen. Surg. Svc.	(10) Associate Investigators Daniel T. Tell, MAJ, MC
(11) Key Words:	Harris W Hollis, Jr., LTC, MC
<pre>(12) Accumulative MEDCASE:*  *Refer to Unit Summary Sheet</pre>	• •
(14) a. Date, Latest IRC Review: c. Number of Subjects Enrolled Duri d. Total Number of Subjects Enrolle	ng Reporting Period:051 d to Date:851

e. Note any adverse drug reactions reported to the FDA or sponsor for studies conducted under an FDA-awarded IND. May be continued on a separate sheet, and designated as "(14)e".

(15) Study Objective: FAMC Tumor Board will be one of 22 in the state where in a randomized controlled fashion, multifaceted educational intervention (maintaining a randomly selected control group) will be introduced. The hypothesis is: Given emphasis on stimulating case presentations in a concert of patient management decision making, tumor boards can function as key elements in patient care and medical education.

(16) Technical Approach: The first 6 months will be baseline evaluation of tumor boards as they now exist. Then an interventional education package is randomly introduced to half the boards over one year and impact is seen. the other half receive no intervention. A crossover of intervention will occur after one year for one year's time. Then, six months of final analysis and recommendation made to NCI.

(17) Progress: Data is being collected through 31 Aug 90, then this data which was collected over the last two years will be analyzed.

Publications and Presentations: None

(1) Date: 30 Sep 90 (2) Protocol #: 87/203 (3) Status: Ongoing

(4) Title: Comparison of Thermography and Standard Techniques for Detection, Diagnosis and Tracing of Disorders Marked by Altered Patterns of Peripheral Blood Flow

(5) Start Date: (6) Est Compl Date: 6/92

(7) Principal Investigator: (8) Facility: FAMC Richard A. Sherman, MAJ, MS

(9) Dept/Svc: SUR/Orthopedics (10) Associate Investigators

- (11) Key Words: thermography pain
- (12) Accumulative MEDCASE:\* (13) Est Accum OMA Cost:\* \*Refer to Unit Summary Sheet of this Report.

(14) a. Date, Latest IRC Review: 6/90 b. Review Results: Ongoing c. Number of Subjects Enrolled During Reporting Period: 54 d. Total Number of Subjects Enrolled to Date: 145 e. Note any adverse drug reactions reported to the FDA or sponsor for studies conducted under an FDA-awarded IND. May be continued on a separate sheet, and designated as "(14)e".

(15) Study Objective: To determine the optimal utilizatin of thermography in clinical evaluation of the vascular status of the affected area for patients with orthopedic related pain disorders.

(16) Technical Approach: We will make thermographic recordings of groups of ten subjects having one of the following conditions each time they come to Orthopedic Clinic from the initial diagnostic appointment through post-resolution follow-up: Frostbite, Charcot Joints, Carpel Tunnel Syndrome, Fibrositis, Sympathetic Distrophy and Peripheral Neuropathy, Pre-amputation preparation, and Prediction of Bed Sore Formation. The clinical evaluations will not be related to the thermographic evaluations until the subject has completed participation in the study.

(17) Progress: This study is going smoothly but there are too few subjects in each group to determine the effectiveness of thermography for any of the groups begun to date. We have determined that videothermography is not a good way to track carpal tunnel syndrome, but is good for tracking reflex dystrophy.

Publications: None

**Presentations:** Thermography and Carpal Tunnel Syndrome. Presented to the Barnard Series at the University of Colorado Health Science Center, 1990.

(1) Date: 30 Sep 9	00 (2) Protoco	ol <b>#:</b> 87/204 (3) Status: Ongoing
(4) Title: Mechan	ism Based Treat	tments of Phantom Limb Pain
(5) Start Date: 198	7	(6) Est Compl Date: 1990
(7) Principal Invest Richard A. Shern		(8) Facility: FAMC
(9) Dept/Svc: SURG	/Orthopedics	(10) Associate Investigators
(11) Key Words:		Timothy Young, MD, Augusta, VAMC
phantom limb pa treatments	ain	Robert Rodinelli, MD, Denver, VAMC
(12) Accumulative M *Refer to Unit		(13) Est Accum OMA Cost:* of this Report.
(14) a Date Latest	TDC Dovious	h Dowiew Degulta

(14) a. Date, Latest IRC Review: b. Review Results: c. Number of Subjects Enrolled During Reporting Period: 15 d. Total Number of Subjects Enrolled to Date:\_\_\_\_\_ 67 e. Note any adverse drug reactions reported to the FDA or sponsor for studies conducted under an FDA-awarded IND. May be continued on a separate sheet, and designated as "(14)e".

(15) Study Objective: To demonstrate the effectiveness of treatments for burning phantom limb pain.

(16) Technical Approach: We will treat four groups of ten amputees each with the same six interventions. The amputees will be grouped by the description of their phantom pain. We will work with those describing their phantom pain as (1) only burning, (2) only cramping, (3) mixed cramping and burning, and (4) shooting / stabbing / shocking. Before treatment begins, there will be a three week baseline in which each amputee will be interviewed and stump muscle tension and heat outflow patterns will be recorded. Each amputee will receive each treatment for one month unless side effects force withdrawal. Treatment months will alternate with three week "washout" periods to permit phantom pain to return to baseline. The treatments will be: (1) topical application of nitroglycerine for mainly venous-side vasodilatative effects, (2) trental to reduce blood viscosity so more blood can reach tissues in the stump having compromised vascular beds, (3) Nifedipine as a Calcium channel blocker for its known peripheral vasodilatative effects, (4) Cyclobenzaprine for its ability to reduce spasms of local origin without interfering with muscle function, (5) muscle tension recognition and relaxation training for its proven ability to reduce microspasms and

FAMC A.P.R. (RCS MED 300) Detail Summary Sheet (HSCR 40-23 as amended)

CONTINUATION SHEET, FY 90, ANNUAL PROGRESS REPORT Protocol #: 87/204

tension related to intensification of phantom pain, and (6) body surface temperature recognition and control training for its ability to helppeople control vasodilation of peripheral vessels while under stress. Subjects will be recorded the same way they were during the baseline at each session to permit objective verification of physiological changes. They will come to the clinic every other week during treatments. At the end of the last treatment, there will be another three week baseline. Following the final baseline, the treatment which proved most effective, if any, will be continued for one year. Subjects will be recorded at monthly intervals. If no treatments are effective, subjects will still be followed for one year but will be recorded at six and twelve months.

(17) Progress: Virtually all patients were cured or helpd substantially to the point where no more medication is required.

Publications:

Sherman R, Ernst J, Barja R, Bruno G: Phantom pain: A lesson in the necessity for carrying out careful clinical research in chronic pain problems. Rehabilitation Research and Development, 25(2): vii-x, 1988. (Editorial)

Sherman R, Barja R: Treatment of post-amputation and phantom limb pain. In (K. Foley and R. Payne, eds.) Current therapy of pain. B.C. Decker, Publisher, Ontario, 1988. (Chapter)

Arena J, Sherman R, Bruno G, Smith J: The relationship between situational stress and phantom limb pain: Preliminary analysis. Biofeedback and Self-Regulation, 13(1):55, 1988. (Abstract)

Sherman R, Arena JG, Bruno GM, Smith JD: Precursor relationships between stress, physical activity, meterorological factors, and phantom limb pain: Results of six months of pain logs. Proceedings of the Joint meeting of the Canadian and American Pain Societies, Toronto Canada, November, 1988 (Abstract).

Sherman R: Phantom limb and stump pain. chapter in (R. Portenoy, ed) Neurologic Clinics of North America. W.B. Saunders Co., Publisher, 1989, (Chapter).

Sherman R, Sherman C, Grana A: Occurrence of acture muscle contractions in the residual limbs of amputees preceding acute episodes of phantom limb pain. Biofeedback and Self-Regulations, 1989 (Abstract).

Arena J, Sherman R, Bruno G: The relationship between humidity level, temperature, and phantom limb pain: Preliminary Analysis. Proceedings of the annual meeting of the Association for Applied Psychophysiology, 1989 (Abstract). CONTINUATION SHEET, FY 90, ANNUAL PROGRESS REPORT Protocol #: 87/204

### Presentations:

Sherman R: Mechanisms of phantom pain: new findings: Presented: Proceedings of the 21 Annual meeting of the Association for Applied Psychophysiology, Washington, D.C., 1990.

FAMC A.P.R. (RCS MED 300) Detail Summary Sheet (HSCR 40-23 as amended) (1)30 Sep 90 (2) Protocol #: 87/205 (3) Status: Ongoing Date: (4) Title: Etiology of Low Back Pain Due to Muscle Tension (5) Start Date:1987 (6) Est Compl Date: 1990 (7) Principal Investigator: (8) Facility: FAMC Richard A. Sherman, MAJ, MS (9) Dept/Svc: Orthopedics (10) Associate Investigators David Hahn, LTC, MC (11) Key Words: Timothy Young, MD, Augusta, VAMC low back pain Robert Rodinelli, Ph.D., Denver, environmental recording VAMC surface EMG Bertram Rothschild, Ph.D., Denver, VAMC John Arena, Ph.D., Augusta, VAMC (12) Accumulative MEDCASE:\* (13) Est Accum OMA Cost:\* \*Refer to Unit Summary Sheet of this Report. (14) a. Date, Latest IRC Review: \_\_\_\_\_6/90\_\_\_\_ b. Review Results: \_\_Approved c. Number of Subjects Enrolled During Reporting Period: 5 d. Total Number of Subjects Enrolled to Date:\_ 20 e. Note any adverse drug reactions reported to the FDA or sponsor for studies conducted under an FDA-awarded IND. May be continued on a separate sheet, and designated as "(14)e". (15) Study Objective: To determine the relationship between (a) the intensity and duration of work, (b) patterns of muscle tension, and (c) onset of low back pain. To determine whether patterns of muscle tension occurring durng normal daily activities are different among people with (a) chronic low back pain, (b) intermittent pain, and (c) no pain. To determine relationships between patterns of muscle tension observed among relatively young active duty soldiers with intermittent low back pain and relatively older veterans with intermittent and chronic low back pain of muscle tension origin. To determine whether simple preventive measures can decrease intensity and frequency of episodes of pain by changing response patterns of low back muscle tension. (16) Technical Approach: We sill do two week long , continuous muscle tension, activity, and pain recordings of relatively young active duty soldiers with duties ranging from strenuous to sedentary who are either

# CONTINUATION SHEET, FY 90, ANNUAL PROGRESS REPORT Protocol #:87/205

pain free, report intermittent low back pain due to muscle tension, or report almost continuous low back pain due to muscle tenison. We will do similar recordings of relatively older veterans having similar activity patterns and similar back pain problems. If we are able to identify abnormal patterns, we will provide people who clearly show these patterns with behaviorally oriented muscle control treatments or mild muscle relaxants in order to determine the effect of these interventions on muscle contractions patterns and pain.

(17) Progress: No problems have been encountered. When they are pain free, subjects who frequently report low back pain have low back muscle patterns similar to subjects who virtually never report low back pain. When experiencing low back pain, these subjects have very different patterns than pain free subjects. EMG increases prior to onset of low back pain. Funding from MRDC and staff has been hired, significant delays due to hiring freeze.

#### Publications:

Sherman R, Sherman C: Relationships between continuous environmental recordings of posterior trunk muscle tension and patterns of low back pain and tension headaches. <u>Biofeedback and Self-Regulation</u>, 1989.

Sherman R, Sherman C: Relationship between continuous environmental recordings of posterior trunk muscle tension and patterns of low back pain and tension headaches. Biofeedback & Self-Regulation (14(2):168, 1989.

Sherman R, Arena J, Searle J: Development of an ambulatory recorder for evaluation of muscle tension related to low back pain and fatigue in soldier's normal environments. Accepted, Military Medicine, 1990.

#### Presentations:

Sherman R, Arena JG, Searle J, Sherman CJ: Relationships between low back pain, stress, and continuous recordings of paraspinal surface EMG and movement in patients' normal environments. Presented: Joint meeting of the Canadian and American Pain Societies, Toronto, Canada, November, 1988.

Sherman R, Sherman C: Relationships between continuous environmental recordings of posterior trunk muscle tension and patterns of low back pain and tension headaches. Presented: <u>Annual meeting of the Association for Applied Psychophysiology</u>, San Diego, 1989.

Searle J, Arena J, Sherman R: A portable activity monitor for musculoskeletal pain disorders. Proceedings of the IEEE Engineering in Medicine Society's 11th Annual International Conference, 1989.

Sherman R: Ambulatory recording methodology. Proceedings of the 21st Annual Meeting of the Association for Applied Psychophysiology, Washington, DC, 1990.

(1) Date: 30 Sep 90 (2) Protocol #: 87/206 (3) Status: Ongoing

(4) Title: Evaluation of Psychophysiological Ways to Assess Chronic Low Back Pain

(5) Start Date: 1987

(6) Est Compl Date: 6/91

- (7) Principal Investigator:
   Richard A. Sherman, MAJ, MS
   John G. Arena, Ph.D.
- Augusta, VAMC

FAMC

(8) Facilicy:

- (9) Dept/Svc: Clin. Invstgn. (10) Associate Investigators
- (11) Key Words: low back pain thermography surface EMG MMPT
- (12) Accumulative MEDCASE:\* (13) Est Accum OMA Cost:\* \*Refer to Unit Summary Sheet of this Report.

(14) a. Date, Latest IRC Review: \_\_\_\_\_\_ b. Review Results: \_\_\_\_\_\_ c. Number of Subjects Enrolled During Reporting Period: \_\_\_\_38\_\_\_\_\_ d. Total Number of Subjects Enrolled to Date: \_\_\_\_\_\_130\_\_\_\_\_ e. Note any adverse drug reactions reported to the FDA or sponsor for studies conducted under an FDA-awarded IND. May be continued on a separate sheet, and designated as "(14)e". None

(15) Study Objective: To test the effectiveness of paraspinal surface EMG, the MMPI, videothermography, physical examination, and standard diagnostic procedures for ascertaining objective data concering the patient's actual low back pain intensity and underlying physical problems.

(16) Technical Approach: We completed process of performing paraspinal surface EMG and videothermographic recordings of at least 360 subjects with low back pain of six diagnostic categories and who hurt most while in one of six different positions (6 x 6 cell design with ten subjects in a group). Each subject is being recorded four times: Twice while their pain intensity is the same and twice while it varies up or down from the two similar recordings. Thus, each subject is recorded at between two and three pain intensities. This provides data on change with time while pain is constant. All of these subjects are given a modified version of the MMPI designed to differentiate between psychological factors and changes in responses due to presence or absence of low back pain. Each subject is also given a complete orthopedic physical examination and any standard diagnostic procedures not already well documented is done.

#### CONTINUATION SHEET, FY 90, ANNUAL PROGRESS REPORT Protocol #:87/206

(17) Progress: Thermography is usually able to pick up low back disorders independently diagnosed as being related to nerve problems but is not sensitive to pain due to muscle tension in the low back. Surface EMG is sensitive in the opposite way. When the two tests are used together, they are very efficient at quickly and noninvasively determining the physiological cause of the back pain.

The recorder portion of this study has been completed. The MMPI portion is proceeding according to the approved addendum.

Publications:

Arena J, Sherman R. Bruno G & Young T: Electromyographic recordings of five types of low back pain subjects and non-pain controls in different positions. Pain, 37:57-65, 1989.

Arena J, Sherman R. Bruno G & Young T: Electromyographic recordings of five types of low back pain subjects and non-pain controls in six different positions. Pain, 1990.

Arena J, Sherman R, Bruno G: Professionals and low back pain patients expectations of differences in response patterns on the MMPI as a function of presence or absence of chronic pain. Biofeedback and Self-Regulation, 1989.

Arena J. Sherman R, Bruno G: Reliability of multiple surface electromyographic recordings of the paraspinal muscles among subjects with and without low back pain. Int. J. Psychophysiology, 1989.

Sherman R, Arena J, Bruno: Electromyographic recordings of low back pain subjects in different positions during low and high pain levels. Biofeedback and Self-Regulation, 1989.

Arena J, Sherman R, Bruno G, Young T: Temporal stability of paraspinal electromyographic recordings in low back pain and non-pain subjects. Int. J. of Psychophysiology, 9:32-37, 1990.

**Presentations:** 

Arena J, Sherman R, Bruno G, Young T: Reliability of paraspinal electromyographic recordings in low pack pain and non-pain subjects. Presented: Am. Psychological Assoc., 1988.

Sherman R, Arena J, Bruno G, Young T: Electromyographic recordings of low back pain subjects in different positions vs. results of standard diagnosis. Presented: Am. Psychological Assoc, 1988.

Sherman R, Arena J, Bruno G, Young T: A comparison of surface EMG and thermographic evaluations of five diagnostic categories of low back pain subjects. Presented: Proceedings of the American Pain Society's 1989 annual meeting, Phoenix, AZ October 1989.

(1) Date: 30 Sep 90 (2) Protoco	ol #: 87/207 (3) Status: Ongoing
(4) Title: Determination of Mechanisms of Phantom Limb Pain: Phase 2	
(5) Start Date: 1987	(6) Est Compl Date: 1990
(7) Principal Investigator: Richard A. Sherman, MAJ, MS	(8) Facility: FAMC
(9) Dept/Svc: Orthopedics	(10) Associate Investigators Michael D. Getter, MAJ, MC
(11) Key Words:	Timothy Young, MD, Augusta, VAMO
phantom limb pain	Robert Rodinelli, MD, Ph.D.,
mechanisms	Denver, VAMC Jeffrey Ginther, MAJ, MC
(12) Legumulative MEDGACE.t	

(12) Accumulative MEDCASE:\* (13) Est Accum OMA Cost:\* \*Refer to Unit Summary Sheet of this Report.

(14) a. Date, Latest IRC Review: b. Review Results: c. Number of Subjects Enrolled During Reporting Period: 24 d. Total Number of Subjects Enrolled to Date: 24 e. Note any adverse drug reactions reported to the FDA or sponsor for studies conducted under an FDA-awarded IND. May be continued on a separate sheet, and designated as "(14)e". None

(15) Study Objective: To use MRI, nerve recording, and other techniques to monitor veteran and active duty amputees who report shocking, shooting, and stabbing descriptors of phantom limb pain while they are experiencing various intensities of pain in order to ascertain the physiological changes which are related to changes in pain intensity.

(16) Technical Approach: We will carry out the pilot for a full proposal in which we would record groups of twenty active duty or veteran amputees four times. In the pilot, only two amputees from each group will participata. Two of the recordings will be at one particular pain intensity while the other two will be at two different intensities. This will permit factoring changes due to time from those due to changes in pain intensity. Each subject will be recorded at about weekly intervals but the exact timing will have to depend on when their pain intensity changes. The groups will consist of two amputees with (1) only stabbing phantom pain, (2) only shooting phantom pain, (3) only shocking phantompain, (4) a combination of all three (which is common), and (5) no phantom pain. The fifth group of amputees without phantom pain is necessary

## CONTINUATION SHEET, FY 90, ANNUAL PROGRESS REPORT Protocol #:87/207

to further evaluate changes which occur in the normal stump over time so we can differentiate them from abnormal changes. We know from our experience in Phase I of this study that twenty is the minimum number of amputees we can have in a group due to normal physiological variability and in variability ir. reporting pain intensity. However, two per group will give us an idea of whether the following techniques are likely to show any differences at all. We propose to use MRI to record overall stump anatomy, plethysmography to record swelling and internal stump pressure, and signals from the neuroma to record responses to mechanical and other stimuli. Because of its invasive nature, we will carry out only one nerve signal study from the stump. For subjects who report phantom pain, we will perform the test on a day when they report the maximum phantom pain they usually experience. We will compare the results of this recording with those from pain free amputees. Due to its cost, we will do MRI recordings of only one subject per pilot group. Two MRI's will be done for each pilot subject. One will be while the subject is as pain free as they get and the other will be while they are experiencing the most pain they generally expect.

(17) Progress: Four amputees experiencing numerous acute episodes of cramping phantom pain had the surface muscle tension in their residual limbs recorded. They pressed a button during episodes of phantom pain. Temporal relationships between initiation of episodes and spasms in the limb were established. Spasms preceed start of pain by more than reaction time so causes the phantom pain. FY 90, no new patients or progress.

## Publications:

Sherman R, Sherman C, Grana A: Occurrence of acute muscle contractions in the residual limbs of amputees preceeding acute episodes of phantom limb pain. Biofeedback & Self-Regulation 14(2):169, 1989.

Sherman R, Bruno G: Concurrent variation of burning phantom limb and stump pain with near surface blood flow in the stump. Orthopedics, 10:1395-1402, 1987.

Sherman R, Sherman C, Bruno G: Psychological factors influencing chronic phantom limb pain: An analysis of the literature. Pain, 28:285-295, 1987.

Arena J, Sherman R, Bruno G, Smith J: The relationship between situational stress and phantom limb pain: Preliminary analysis. Biofeedback and Self-Regulation, 1988, (Abstract).

## **Presentations:**

Arena J, Sherman R, Bruno G, Smith J: The relationship between situational stress and phantom limb pain: Preliminary analysis. Presented at the 19th Annual meeting of the Society for Applied Psychophysiology in Colorado Springs, CO, March 1988.

(1) Date: 30 Sep 90 (2) Protocol #: 88/20x-003 (3) Status: Ongoing

- (4) Title: Evaluation of the Goat as a Model for Bone Grafting Studies
- (5) Start Date: (6) Est Compl Date:
- (7) Principal Investigator: (8) Facility: FAMC David B. Hahn, LTC, MC
- (9) Dept/Svc: Orthopedics

(11) Key Words:

(10) Associate Investigators: Richard Sherman, MAJ, MS Ross M. Wilkins, MD Presbyterian Hospital

(12) Accumulative MEDCASE:\* (13) Est Accum OMA Cost:\*
 \*Refer to Unit Summary Sheet of this Report

(14) a. Date, Latest IRC Review: \_\_\_\_\_b. Review Results: \_\_\_\_\_ c. Number of Subjects Enrolled During Reporting Period: \_\_\_\_\_

d. Total Number of Subjects Enrolled to Date:

e. Note any adverse drug reactions reported to the FDA or sponsor for studies conducted under an FDA-awarded IND. May be continued on a separate sheet, and designated as "(14)e"

(15) Study Objective: The overall objective is to determine the suitability of the goat as a model for studies on bone grafting.

(16) Technical Approach: See protocol

(17) Progress: We created 2cm defects in ulna in three goats. The goats were radiographed at three week intervals. Two out of three went on to heal their defects, thus bone grafts were not performed. We feel it is necessary to create a model that would consistently result in non-union. Plans are to do another preparatory study. Study in progress, principal investigator on temporary duty elsewhere.

- (1) Date: 30 Sep 90 (2) Protocol #: 88/20x-004 (3) Status: Ongoing
- (4) Title: Development of an Animal Model for the Study of Anterior Cruciate Ligament Repairs

(5) Start Date:

(6) Est Compl Date:

(7) Principal Investigator: (8) Facility: FAMC Steven D. Pals, CPT, MC

(9) Dept/Svc: Orthopedic Surgery (10) Associate Investigators:

(11) Key Words:

(12) Accumulative MEDCASE:\* (13) Est Accum OMA Cost:\* \*Refer to Unit Summary Sheet of this Report

(14) a. Date, Latest IRC Review: b. Review Results:
c. Number of Subjects Enrolled During Reporting Period:
d. Total Number of Subjects Enrolled to Date:
e. Note any adverse drug reactions reported to the FDA or sponsor for studies conducted under an FDA-awarded IND. May be continued on a separate sheet, and designated as "(14)e"

(15) Study Objective:

(16) Technical Approach:

(17) Progress: Resident on rotation. Gone from FAMC for the summary period. No progress.

(1) Date: 30 Sep 90 (2) Protocol #: 88/200 (3) Status: Ongoing

(4) Title: ALCON Surgical Intraolcular Lens Study

(5) Start Date:

(6) Est Compl Date:

(7) Principal Investigator: Floyd M. Cornell, LTC, MC (8) Facility: FAMC

(9) Dept/Svc: SUR/Ophthalmology	(10) Associate Investigators
	_ Jonathan Stock, MAJ, MC
(11) Key Words:	Ricardo J. Ramirez, MAJ, MC
intraocular lens	Robert W. Enzenauer, LTC, MC
	Thomas A. Gardner, CPT, MC
	Margaret B. Lisecki, CPT, MC
	Joseph E. O'Boyle, CPT, MC
	Robert W. Weller, CPT, MC
	William Walton, CPT, MC
	Roger K. George, CPT, MC

(12) Accumulative MEDCASE:\* (13) Est Accum OMA Cost:\* \*Refer to Unit Summary Sheet of this Report.

(14) a. Date, Latest IRC Review: b. Review Results: c. Number of Subjects Enrolled During Reporting Period: 11\_\_\_\_\_\_ d. Total Number of Subjects Enrolled to Date: 25\_\_\_\_\_\_\_ e. Note any adverse drug reactions reported to the FDA or sponsor for studying under an FDA-awarded IND. May be continued on a separate sheet, and designated as "(14)e".

(15) Study Objective: Adjunctive study with FDA for intraocular lenses used following cataract extraction.

(16) Technical Approach: Intraocular lenses are implanted into the anterior segment of the eye following cataract extraction either as a primary procedure or as a secondary procedure.

(17) Progress: All lenses in place are doing well. No adverse reactions.

AMC A.P.R. (RCS MED 300) Detail S	ummary Sheet (HSCR 40-23 as amended)
1) Date: 30 Sep 90 (2) Protoco	ol #: 88/201A (3) Status: Ongoing
4) Title: Use of Goats for Trai Support	ning in Advanced Trauma Life
5) Start Date: 1988	(6) Est Compl Date: Indefinite
7) Principal Investigator: Stephen M. Fall, COL, MC	(8) Facility: FAMC
9) Dept/Svc: SUR/Cardiothoracic	(10) Associate Investigators Dick R. Smith, COL, MC

(12) Accumulative MEDCASE:\* (13) Est Accum OMA Cost:\*
 \*Refer to Unit Summary Sheet of this Report.

(14) a. Date, Latest IRC Review: \_\_\_\_\_\_ b. Review Results: \_\_\_\_\_\_ c. Number of Subjects Enrolled During Reporting Period: \_\_\_\_\_\_ d. Total Number of Subjects Enrolled to Date: \_\_\_\_\_\_ e. Note any adverse drug reactions reported to the FDA or sponsor for studies conducted under an FDA-awarded IND. May be continued on a separate sheet, and designated as "(14)e".

(15) Study Objective: To conduct training courses in Advanced Trauma Life Support (ATLS).

(16) Technical Approach: See protocol

(17) Progress: 32 ATLS provider/instructors trained this calendar year.

(1) Date: 30 Sep 90 (2) Protocol #: 88/202 (3) Status: Ongoing

(4) Title: A Comparison of Clinical Features of Ulnar Nerve Compression at the Elbow Before and After Medial Epicondylectomy

- (5) Start Date: 1989 (6) Est Compl Date: 1990
- (7) Principal Investigator: (8) Facility: FAMC David Bizousky, CPT, MC

(9) Dept/Svc: SUR/Orthopedics (10) Associate Investigators
James C. Johns, MAJ, MC
Douglas Hemmler, CPT, MC
nerve compression
conduction velocity

(12) Accumulative MEDCASE:\* (13) Est Accum OMA Cost:\* \*Refer to Unit Summary Sheet of this Report.

(14) a. Date, Latest IRC Review: \_\_\_\_\_\_ b. Review Results: \_\_\_\_\_\_ c. Number of Subjects Enrolled During Reporting Period: \_\_\_\_\_\_6\_\_\_\_ d. Total Number of Subjects Enrolled to Date: \_\_\_\_\_\_21\_\_\_\_ e. Note any adverse drug reactions reported to the FDA or sponsor for studies conducted under an FDA-awarded IND. May be continued on a separate sheet, and designated as "(14)e".

(15) Study Objective: Assess results of medial epicardylectomy in the treatment of cubital tunnel syndrome.

(16) Technical Approach: Comparison of pregoperative and postoperative and electrical parameters.

(17) Progress: Approximately 21 patients have undergone the procedure of medial epicohdylectomy. Clinical impression is that operation is working well. No adverse reactions recorded. Data continues to be collected.

Publications and Presentations: None

(1) Date: 30 Sep 90 (2) Protocol #: 88/203 (3) Status: Ongoing

(4) Title: Evaluation of Current Nasal Surgical Techniques Used to Improve Nasal Obstruction (Subjective and Objective) Utilizing Anterior Rhinometric Techniques

(5) Start Date: 1988

(6) Est Compl Date: 1992

(7) Principal Investigator: (8) Facility: FAMC Michael L. Lepore, COL, MC

(9) Dept/Svc: SUR/Otolyn/Hd&NkSur. (10) Associate Investigators

- (11) Key Words: rhinomanometry nasal obstruction nasal surgery
- (12) Accumulative MEDCASE:\* (13) Est Accum OMA Cost:\*
   \*Refer to Unit Summary Sheet of this Report.

(14) a. Date, Latest IRC Review: \_\_\_\_\_\_ b. Review Results: \_\_\_\_\_\_ c. Number of Subjects Enrolled During Reporting Period: \_\_\_\_\_\_ d. Total Number of Subjects Enrolled to Date: \_\_\_\_\_\_ e. Note ary adverse drug reactions reported to the FDA or sponsor for studies conducted under an FDA-awarded IND. May be continued on a separate sheet, and designated as "(14)e".

(15) Study Objective: (a) to utilize anterior rhinometric principles in the pre-op assessment of patients prior to nasal surgery, (b) to utilize anterior rhinometric principles in the post-op evaluation of patients who have had either septoplasty surgery and/or total nasal septal reconstructive surgery (opened or closed), and (c) to determine, utilizing anterior rhinomanometric techniques, if the unobstructive nasal cavity after nasal surgery (opened or closed) is significantly altered at the expense of correcting the pre-op obstructive side, and is this subjectively noted by the patient to the point of causing secondary obstructive symptoms, of any degree on the unobstructive side which will be objectively measured.

(16) Technical Approach: Measurements of nasal airflow utilizing anterior rhinomanometry will be performed before surgery and after surgery CONTINUATION SHEET, FY 90, ANNUAL PROGRESS REPORT Protocol #: 88/203

at definite periods. Correlation will be made between the various surgical procedures and the measured test results to note if any significant alterations on the unobstructed side have resulted from the surgical procedures.

(17) Progress: This protocol has not been started due to multiple administrative problems and inability to set aside the appropriate research time because of lack of staff. It is hopeful, that when my operation is stable, I will be able to begin my endeavors. I would appreciate having the project open, so when I am able to begin, I will not have any particular delays.

(1) Date: 30 Sep 90 (2) Protoco	1 #: 88/206A (3) Status: Terminated
Inflammatory Medicatio Articular Cartilage in	fect of Nonsteroidal Anti- ons on Regeneration of n New Zealand White Rabbits nt Active Motion and Continuous
(5) Start Date:	(6) Est Compl Date: 1990
(7) Principal Investigator: Alexander Pruitt, MAJ, MC Anthony W. Colpini, MAJ, MC	(8) Facility: FAMC
<pre>(9) Dept/Svc: SUR/Orthopedics (11) Key Words:     articular cartilage regenerat:     continuous passive motion     nonsteroidal anti-inflammatory</pre>	
(12) Accumulative MEDCASE:* *Refer to Unit Summary Sheet of	
<ul> <li>(14) a. Date, Latest IRC Review:</li> <li>c. Number of Subjects Enrolled Dur</li> <li>d. Total Number of Subjects Enroll</li> <li>e. Note any adverse drug reactions</li> <li>studies conducted under an FDA-away</li> <li>separate sheet, and designated as "</li> </ul>	ring Reporting Period: led to Date: reported to the FDA or sponsor for rded IND. May be continued on a

(15) Study Objective: The object of this protocol is to determine whether non-steroidal anti-inflammatory medications have an effect upon the regeneration of articular cartilage in rabbit knees. We are also attempting to delineate whether two separate nonsteriodal antiinflammatories have different effects on regenerative of articular cartilage treated with continuous passive motion.

(16) Technical Approach: The rabbit knees will be arthrotomized and pieces of the articular cartilage will be moved and the knees will be closed, and then the rabbits will either be put on continuous passive motion on one leg and active intermittent motion on the other, after both arthrotomies. Then they will be reoperated at 4, 8 & 12 weeks, and one group will get no nonsteroidal, one group will get Piroxicam, one group will get Acetylsalicylic acid.

(17) Progress: Project terminated, was never started as resident left.

(1) Date: 30 Sep 90 (2) Protocol #: 88/208 (3) Status: Completed

(4) Title: A Retrospective Analysis of the Incidence of Pseudarthrosis in Posterior Spine Fusion Done Between 1971 and 1986, at St. Anthony's Hospital and Denver Children's Hospital

(5) Start Date:

(6) Est Compl Date:

(7) Principal Investigator: (8) Facility: FAMC Alexander Pruitt, MAJ, MC John A. Odom, MD Lakewood Clinic, Denver, CO

(9) Dept/Svc: SUR. Orthopedic (10) Associate Investigators John L. Brugman, LTC, MC

(11) Key Words:

(12) Accumulative MEDCASE:\* (13) Est Accum OMA Cost:\* \*Refer to Unit Summary Sheet of this Report.

(14) a. Date, Latest IRC Review: \_\_\_\_\_\_ b. Review Results: \_\_\_\_\_\_ c. Number of Subjects Enrolled During Reporting Period: \_\_\_\_\_\_ d. Total Number of Subjects Enrolled to Date: \_\_\_\_\_\_ e. Note any adverse drug reactions reported to the FDA or sponsor for studies conducted under an FDA-awarded IND. May be continued on a separate sheet, and designated as "(14)e".

(15) Study Objective: The purpose of this study is to evaluate those patients with pseudarthrosis and compare them with an age, sex, and diagnosed matched group of controls who also underwent posterior spine fusion but did not develop pseudarthrosis. We propose to evaluate the contributions of several factors which may effect the incidence of pseudarthrosis in these patients.

(16) Technical Approach: See protocol.

(17) Progress: Data is currently being put into the computer. Charts are still being reviewed. Project completed. No significant information derived. No further plans for progression, presentation or publications.

Publications and Presentations: None

FAMC A.P.R. (RCS MED 300) Detail	Summary Sheet (HSCR 40-23 as amended)
(1) Date: 30 Sep 89 (2) Proto	<pre>pcol #: 88/209 (3) Status: Ongoing</pre>
(4) Title: A Comparison of Perc of Achilles Tendon H	cutaneous Repair Versus Open Repair Ruptures
(5) Start Date:	(6) Est Compl Date: 1990
<pre>(7) Principal Investigator:</pre>	(8) Facility: FAMC
<ul> <li>(9) Dept/Svc: SUR/Orthopedics</li> <li>(11) Key Words:         <ul> <li>achilles tendon ruptures</li> <li>percutaneous repair of achilles</li> <li>tendon ruptures</li> </ul> </li> </ul>	(10) Associate Investigators James C. Johns, MAJ, MC Rick Wilkerson, MAJ, MC lles
<pre>(12) Accumulative MEDCASE:*  *Refer to Unit Summary Sheet</pre>	(13) Est Accum OMA Cost:* t of this Report.
c. Number of Subjects Enrolled D d. Total Number of Subjects Enro e. Note any adverse drug reactio	ns reported to the FDA or sponsor fo warded IND. May be continued on a
cutaneous repair to open repair of	pare the clinical results of per- f achilles tondon rupture and to inves -term outcome of these techniques. (b rengths of these techniques.
	s are now being randomized into 2 eing performed. The cadaver study i
(17) Progress: Only 4 additional	l patients enrolled.

CONTINUATION SHEET, FY 89, ANNUAL PROGRESS REPORT Protocol #: <u>88/209</u>

Publications:

"A Bicmechanical Comparison of Percutaneous Versus Open Repair of Achilles Tendon Defects" (Submitted for publication, Journal of Foot and Ankle Surgery).

**Presentations:** 

"A Biomechanical Comparison of Percutaneous Versus Open Repair of Achilles Tendon Defects" Presented: The Western Orthopaedic Society National Meeting. Honolulu, Hawaii, October 1988. Willner of the Vernon P. Thompson Award.

"A Biomechanical Comparison of Percutaneous Versus Open Repair of Achilles Tendon Defects" Presented: Foot and Ankle Society Section of The National Academy of Orthopedics Meeting. Las Vegas, Nevada, February 1989.

"A Biomechanical Comparison of Percutaneous Versus Open Repair of Achilles Tendon Defects" Presented: Rocky Mountain Chapter Meeting of the Western Orthopedic Society Barnard Lecture Competition. February 1988, and was selected as one of the five finalist papers.

FAMC A.P.R. (RCS MED 300) Detail Summary Sheet (HSCR 40-23 as amended)
(1) Date: 30 Sep 90 (2) Protocol #: 88/210A (3) Status: Completed
(4) Title: Delayed Repair of Traumatic Intratemporal Facial Nerve Palsy in the Pig
(5) Start Date: (6) Est Compl Date:
<pre>(7) Principal Investigator: (8) Facility: FAMC David M. Barrs, COL, MC</pre>
(9) Dept/Svc:SUR/Otolaryngology (10) Associate Investigators:
(11) Key Words: traumatic facial palsy nerve graft
(12) Accumulative MEDCASE:* (13) Est Accum OMA Cost:* *Refer to Unit Summary Sheet of this Report
<ul> <li>(14) a. Date, Latest IRC Review:b. Review Results:</li> <li>c. Number of Subjects Enrolled During Reporting Period:</li> <li>d. Total Number of Subjects Enrolled to Date:</li> <li>e. Note any adverse drug reactions reported to the FDA or sponsor for studies conducted under an FDA-awarded IND. May be continued on a separate sheet, and designated as "(14)e"</li> </ul>
(15) Study Objective: a. Determine optimal timing for facial nerve repair following temporal bone trauma; b. measure effect of stretch injury to facial nerve in cerebellopontine angle; c. refine direct facial nerve stimulation technique in the temporal bone; and d. develop an animal model for facial nerve study in the temporal bone.
(16) Technical Approach: The facial nerve is cut in the temporal bone and nerve grafted at intervals from immediately to three months after trauma. Histologic and electrophysiologic examinations will determine differences in return of function for different times of repair.
(17) <b>Progress: Protocol is completed.</b> Dr. Barrs received an honorable mention at the Triologic Society meeting.
Publications and Presentations: A thesis for the American Laryngological, Rhinological, and Otological Society has been completed and forwarded September 5, 1989. If accepted, the thesis will probably be broken into two separate publications due to its length. Several other publications may also be written concerning the electrophysiologic testing. This was presented at the Triologic Society and will be published in the future. 263

- (1) Date: 30 Sep 90 (2) Protocol #: 88/211 (3) Status: Terminated
- (4) Title: Double Blind Crossover Study of Cyclobenzaprine Versus Placebo in Patients with Primary Fibrositis: Correlation of Symtomatic Verus Thermographic Criteria of Improvement
- (5) Start Date: Jan '90 (6) Est Compl Date: June '90
- (7) Principal Investigator: (8) Facility: FAMC Robert A. Coe, CPT, MC
- (9) Dept/Svc: SURG/Orthopedic
- (11) Key Words: fibrositis flexeril thermography

(10) Associate Investigators: Alexander Pruitt, MAJ, MC Richard A. Sherman, MAJ, MS Douglas Hemler, MAJ, MC Sterling West, COL, MC

(12) Accumulative MEDCASE:\* (13) Est Accum OMA Cost:\* \*Refer to Unit Summary Sheet of this Report

(14) a. Date, Latest IRC Review: \_\_\_\_\_b. Review Results:\_\_\_\_\_b. Review Results: \_\_\_\_\_b. Review Results: \_\_\_\_\_b.

d. Total Number of Subjects Enrolled to Date:\_

e. Note any adverse drug reactions reported to the FDA or sponsor for studies conducted under an FDA-awarded IND. May be continued on a separate sheet, and designated as "(14)e"

(15) Study Objective: The objectives of this study are to compare Flexeril versus Placebo in the treatment of fibrositis, and to evaluate how subjective improvement of either drug or placebo corresponds to normalization of the thermogram.

(16) Technical Approach: Forty patients will be randomized to either the placebo or Flexeril (30mg qhs) group for a seven week period. Pain logs will be used by the subjects. PIs will assess subjects using subject interview, MMPI, pain log, physical exam and thermogram. After a one month washout period, the subjects will be crossed over.

(17) Progress: Protocol was withdrawn and terminated.

Publications and Presentations: None

FAMC A.P.R. (RCS MED 300) Detail Summary Sheet (HSCR 40-23 as amended)
(1) Date: 30 Sep 90 (2) Protocol #: 88/212 (3) Status: Terminated
(4) Title: Prevention of Nosocomial Pneumonia and Gastroduodenal Ulcer Prevention in Mechanically-Ventilated Patients
(5) Start Date: Oct 89 (6) Est Compl Date: Oct 92
(7) Principal Investigator: (8) Facility: FAMC Phillip L. Mallory, II, MAJ, MC
(9) Dept/Svc: SURG/Intensive Care (10) Associate Investigators: Kevin Dwyer, MD
(11) Key Words: nosocomial pneumonia gastroduodenal ulcer Brant Thrasher, MD William Marx, MAJ, MC
(12) Accumulative MEDCASE:* (13) Est Accum OMA Cost:* *Refer to Unit Summary Sheet of this Report
<pre>(14) a. Date, Latest IRC Review:b. Review Results: c. Number of Subjects Enrolled During Reporting Period: d. Total Number of Subjects Enrolled to Date: e. Note any adverse drug reactions reported to the FDA or sponsor for studies conducted under an FDA-awarded IND. May be continued on a separate sheet, and designated as "(14)e"</pre>

(15) Study Objective: To decrease the incidence of penumonia (nosocomial) in mechanically ventilated patients receiving antiulcer prophylaxis.

(16) Technical Approach: 4 groups of patients will be sequentially assigned to high, low, and moderate risk (based on APACHE) score) to receive either Cimetidine and antacids; Cimetidine, antacids, Tobramycin, Polymixin B, Amphotericin; Famotidine or Sulcralfate; GI bleeding will be noted; routine cultures will be performed.

(17) Progress: No progress as of this date. Medical Research and Development Command recently funded this project. FY 90, no progress as of this date so will terminate the protocol.

(1)	Date:	30 S	ep 9	0 (	2) Prot	.ocol #	: 88	/213	(3)	)	Stat	us:	Ongoi	ng
(4)	Title:	Tnv	estic	matio	nal Pla	n for	the	Clin	ical	st	udv	of S	ilico	ne
(-)	11010.				Lenses									
(5)	Start	Date:				(6)	Est	Com	pl Da	ate	:			
/=>			_											
	Dringi	aal T	nuoci	tigat	071	(9)	Fa	cili	+ 17 +	FA	MC			
(/)	Princi Floyd I					(8)	Fa	cili	ty:	FA	MC			
(7)						(8)	Fa	cili	ty:	FA	MC			
	Floyd i	м. Со	rnel	1, CO	DL, MC				_			igat	ors:	
(9)	Floyd Dept/Sv	M. Co c: SU	rnel	1, CO	DL, MC		0) A R	ssoc	iate t W.	In En	vest zena	uer,	LTC,	
(9)	Floyd Dept/Svo Key Wo	M. Co c: SU rds:	rnel	1, CO	DL, MC		0) A R T	ssoc ober	iate t W. s A.	In En Ga	vest zena rdne	uer, r, N	LTC, IAJ, N	
(9)	Floyd Dept/Sv	M. Co c: SU rds:	rnel	1, CO	DL, MC		0) A R T J	ssoc ober homa onat	iate t W. s A. han s	In En Ga Sto	vest zena rdne ck,	uer, r, N MAJ,	LTC, IAJ, N MC	
(9)	Floyd Dept/Svo Key Wo	M. Co c: SU rds:	rnel	1, CO	DL, MC		O) A R T J W	ssoc ober homa onat	iate t W. s A. han s am W	In En Ga Sto	vest zena rdne ck, on,	uer, r, M MAJ, CPT,	LTC, IAJ, N MC	1C
(9) (11)	Floyd I Dept/Svo Key Wo silico	M. Co c: SU rds: ne IO	rnel RG/O	1, CO	L, MC	/(1	0) A R T J W R	ssoc ober homa onat	iate t W. s A. han W do J	In En Ga Sto alt . R	vest zena rdne ck, on, amir	uer, r, N MAJ, CPT, ez,	LTC, IAJ, M MC MC MAJ,	1C
	Floyd Dept/Svo Key Wo silicon	M. Co c: SU rds: ne IO ulati	RG/O L Ve M	1, CO phtha EDCAS	L, MC	· (1	0) A R T J W R 3) E	ssoc ober homa onat illi icar	iate t W. s A. han W do J ccum	In En Ga Sto alt . R	vest zena rdne ck, on, amir	uer, r, N MAJ, CPT, ez,	LTC, IAJ, M MC MC MAJ,	1C
(9) (11) (12)	Floyd Dept/Svo Key Wo silicon	M. Co c: SU rds: ne IO ulati to U	RG/O L ve M	1, CO phtha EDCAS Summa	E:*	(1 (1 et of t	0) A R J W R 3) E his	ssoc ober homa onat illi icar	iate t W. s A. han S am Wa do J ccum rt	In En Sto alt . R OM	vest zena rdne ck, on, amir A Co	uer, r, M MAJ, CPT, ez, st:	LTC, IAJ, MC MC MC MAJ,	1C

e. Note any adverse drug reactions reported to the FDA or sponsor for studies conducted under an FDA-awarded IND. May be continued on a separate sheet, and designated as "(14)e"

(15) Study Objective: The objective of this study is to establish the safety and efficacy of the silicone intraocular lens according to FDA regulations.

(16) Technical Approach: The technical approach is the standard surgical method of cataract extraction and lens implantation to treat visually disabling cataracts.

(17) Progress: Although no patients have been enrolled to date, we anticipate beginning patient enrollment during the period November 1989 through October 1989.

Publications and Presentations: None

(1)	Date: 30 Sep 90 (2) Protocol #: 88/214 (3) Status: Ongoing
(4)	Title: Clinical Investigation of Intraocular Lenses in Minors Sponsored by COBURN Optical IND, Inc/Storz Ophthalmics Inc.
(5)	Start Date: 1988 (6) Est Compl Date: Indefinite
(7)	Principal Investigator: (8) Facility: FAMC Floyd Cornell, COL, MC
(9)	Dept/Svc: SURG/Ophthalmology (10) Associate Investigators: Robert W. Enzenauer, LTC, MC
(11)	Key Words:
	minors
	IOL cataract extraction
	Calaract extraction
(12)	Accumulative MEDCASE:* (13) Est Accum OMA Cost:*
. ,	*Refer to Unit Summary Sheet of this Report
	a. Date, Latest IRC Review:b. Review Results:
c. N d. 7	Iumber of Subjects Enrolled During Reporting Period:      4         Fotal Number of Subjects Enrolled to Date:       4
	Note any adverse drug reactions reported to the FDA or sponsor for
stud	ies conducted under an FDA-awarded IND. May be continued on a rate sheet, and designated as "(14)e"
Jepa.	Late Direct, and debrynated ab (14/e
(15)	Study Objective, The pyrace of this study is to evaluate the

(15) Study Objective: The purpose of this study is to evaluate the safety and efficacy of intraocular lenses in children.

(16) Technical Approach: Patients are selected based on inability to utilize spectacles, contact lenses, or the use of epikeratoplasty. Only posterior chamber lenses are utilized. The lenses are placed in the capsular bag when available, into the ciliary sulcus when appropriate, or sutured into place when sulcus fixation is otherwise not achievable.

(17) Progress: There have been two patients enrolled because of traumatic cataracts, two patients enrolled because of irregular astigmatism and/or lack of iris support. All patients were enrolled because of cataract formation to one degree or another as a result of trauma. All patients are achieving their preoperative best corrected visual acuity and having no adverse reactions to the lens implant.

(1) Date: 30 Sep 90 (2) Protocol WU#: 88/215 (3) Status: Ongoing

(4) Title: Continuous Environmental Recording of Activity, Headache, and Muscle Contraction Level AmongSubjects with Tension, Migraine or No Headache

- (5) Start Date: 1988 (6) Est Compl Date: 1992
- (7) Principal Investigator: Richard A. Sherman, MAJ, MS
- (9) Dept/Svc: Orthopedics
- (11) Key Words: headache muscle tension environmental recording

(1C) Associate Investigators Richard Calkins, COL, MC David Hahn, LTC, MC Crystal Sherman,

(8) Facility: FAMC

(12) Accumulative MEDCASE:\* (13) Est Accum OMA Cost:\* \*Refer to Unit Summary Sheet of this Report.

(14) a. Date, Latest IRC Review: \_\_\_\_\_\_ b. Review Results: \_\_\_\_\_\_ c. Number of Subjects Enrolled During Reporting Period: \_\_\_\_\_\_ d. Total Number of Subjects Enrolled to Date: \_\_\_\_\_\_\_ 10\_\_\_\_\_ e. Note any adverse drug reactions reported to the FDA or sponsor for studies conducted under an FDA-awarded IND. May be continued on a separate sheet, and designated as "(14)e". None

(15) Study Objective: To determine relationships between motion, muscle tension in the frontal and trapezius muscles, and onset and intensity of headaches among subjects recorded in their normal environments.

(16) Technical Approach: Subjects wear a small EMG and motion recorder during all working hours for one week. They keep an hourly log of types and activity and pain intensity while wearing the recorder.

(17) Progress: The patterns of muscle tension and movement were virtually identical for all back pain subjects during pain free periods and for the pain free control. The subjects with back pain almost always showed increases in muscle tension preceding increases in pain and decreases preceding decreases in pain. All six headache subjects showed relationships in which both stress and upper back muscle tension increased prior to increases in headache intensity and decreased prior to decreases in pain. Trial results indicate that changes in muscle tenison precede changes in pain so are causative rather than reactive.

Minimal progress this fiscal year due to lack of manpower. Protocol will be restarted after the end of the hiring freeze.

CONTINUATION SHEET, FY 90, ANNUAL PROGRESS REPORT Proto No\_88/215

Publications: None

Presentations: Presented at the Annual Meeting of the Association for Applied Psychophysiology in San Diego, CA 1989.

(1) Date: 30 Sep 90 (2) Protocol #: 89/20x-001 (3) Status: Ongoing

(4) Title: Microsurgical Training in Free Flap Transfer, and Vessel and Nerve Repair Utilizing the Rat

(5) Start Date:

(6) Est Compl Date:

(7) Principal Investigator: Glen Y. Yoshida, MAJ, MC (8) Facility: FAMC

(9) Dept/Svc: Surgery/Otolary. (10) Associate Investigators:

(11) Key Words:

(12) Accumulative MEDCASE:\* (13) Est Accum OMA Cost:\* \*Refer to Unit Summary Sheet of this Report

(14) a. Date, Latest IRC Review: \_\_\_\_\_b. Review Results:\_\_\_\_\_ c. Number of Subjects Enrolled During Reporting Period:\_\_\_\_\_ d. Total Number of Subjects Enrolled to Date:

e. Note any adverse drug reactions reported to the FDA or sponsor for studies conducted under an FDA-awarded IND. May be continued on a separate sheet, and designated as "(14)e"

(15) Study Objective: This training protocol is to attain and maintain proficiency in microvascular surgical repair of small nerves and blood vessels. The femoral artery and nerve of the rat is well suited for this type of study.

(16) Technical Approach: See protocol.

(17) Progress: The maintenance of microvascular proficiency has been accomplished. Each year new residents are provided basic skills in their training. Twenty hours of training was received for two personnel.

(1)	Date:	30 Sep 90	(2) Prot	ocol #:	89/202	(3)	Status:	Ongoing
(4)	Title:	The Effect the Patella and Lateral Mechanics i	r Tendon Edges of	and Rea Patell	pproxima	ting	the Media	
(5)	Start	Date: 1989		(6)	Est Comp	l Dat	e: 1990	······
(7)		pal Investig 1 A. Schaefe			Facilit	<b>y:</b> F	AMC	
(9)	Dept/s	Svc: SURG/O	thopedic	5			ate Inve llogly,	stigators: MAJ, MC
(11)	Key Wo arthro anteri		ligament				Pruitt, M	
(12)		ulative MEDC to Unit Sum					MA Cost:	*
c. N d. 7 e. 1 stud:	lumber o Fotal Nu Note any ies con	e, Latest IR f Subjects E Imber of Sub- y adverse dr ducted unde eet, and des	nrolled D jects Enro ug reacti r an FDA	uring Re olled to ons rep -awarded	eporting Date: orted to l IND.	Perio	FDA or s	ponsor for
conta	act area esting	Objective: 5 a and pressu the centra ion (suturin	re result al third	ing fro of t	m two st he pate	andār 211ar	d treatm tendon	ents after
conta	act area	ical Approa a and pressu one-third o	re change	s in ca	davers p	re- a	nd post	harvesting

(17) Progress: No progress.

(1) Date: 30 Sep 90 (2) Protocol #: 89/203 (3) Status: Ongoing

(4) Title: Rates of Occurrence of Simultaneous and Independent Low Back Pain and Headache Among Patients with and without Chronic Pain

(5) Start Date: 1989 (6) Est Compl Date: 1991

- (7) Principal Investigator: (8) Facility: FAMC Richard A. Sherman, MAJ, MC
- (9) Dept/Svc: SURG/Orthopedics
   (11) Key Words: low back pain tension headache incidence
   (10) Associate Investigators: John G. Arena, Ph.D. Jeffrey R. Ginther, MAJ, MC Melissa Damiano, M.S.
- (12) Accumulative MEDCASE:\* (13) Est Accum OMA Cost:\* \*Refer to Unit Summary Sheet of this Report

(14) a. Date, Latest IRC Review: \_\_\_\_\_\_b. Review Results:\_\_\_\_\_ c. Number of Subjects Enrolled During Reporting Period: \_\_\_\_\_\_ d. Total Number of Subjects Enrolled to Date: \_\_\_\_\_44 e. Note any adverse drug reactions reported to the FDA or sponsor for studies conducted under an FDA-awarded IND. May be continued on a separate sheet, and designated as "(14)e"

(15) Study Objective: To determine the temporal relationships between the above pain problems among subjects with and without chronic pain.

(16) Technical Approach: Survey deers eligible people with and without pain while they are waiting for appointment at FAMC.

(17) Progress: No results yet as surveys are still being distributed. Study has been stopped by the hiring freeze.

Publications and Presentations: None.

		• • •
(1)	Date: 30 Sep 90 (2) Protocol	#: 89/204 (3) Status: Completed
(4)	Title: Incidence of Multiresis Gram-Negative Isolates	
(5)	Start Date: 1989	(6) Est Compl Date: 1989
(7)	Principal Investigator: Phillip Mallory, MAJ, MC	(8) Facility: FAMC
(9)	Dept/Svc: SURG/SICU	(10) Associate Investigators: Jeffrey R. Clark, COL, MC
(11)	Key Words:	Harris W. Hollis, Jr., LTC, MC Leo A. Andron, LTC, MS William H. Marx, MAJ, MC

(12) Accumulative MEDCASE:\* (13) Est Accum OMA Cost:\*
 \*Refer to Unit Summary Sheet of this Report

(14) a. Date, Latest IRC Review: \_\_\_\_\_b. Review Results:\_\_\_\_b. c. Number of Subjects Enrolled During Reporting Period:

d. Total Number of Subjects Enrolled to Date: e. Note any adverse drug reactions reported to the FDA or sponsor for studies conducted under an FDA-awarded IND. May be continued on a separate sheet, and designated as "(14)e"

(15) Study Objective: The objective is to develop an antibiotogram for the SICU.

(16) Technical Approach: Specimens will be analyzed using Merck, Sharp & Dohme protocol.

(17) Progress: No specimens were studied.

Publications and Presentations: None

(1) Date: 30 Sep 90 (2) Protocol #: 89/205A (3) Status: Ongoing

(4) Title: Correlation of the Vocal Fold Vibratory Pattern to the Post Operative Surgical Wound in the Porcine Model

(5) Start Date:

(6) Est Compl Date:

- (7) Principal Investigator: (8) Facility: FAMC Vincent D. Eusterman, MAJ, MC
- (12) Accumulative MEDCASE:\* (13) Est Accum OMA Cost:\*
   \*Refer to Unit Summary Sheet of this Report

(14) a. Date, Latest IRC Review: b. Review Results:
c. Number of Subjects Enrolled During Reporting Period:
d. Total Number of Subjects Enrolled to Date:
e. Note any adverse drug reactions reported to the FDA or sponsor for studies conducted under an FDA-awarded IND. May be continued on a separate sheet, and designated as "(14)e"

(15) Study Objective:

(16) Technical Approach:

(17) Progress: Study was delayed due to equipment purchase. Awaiting equipment which as been ordered by contracting.

Publications and Presentations:

FAMC A.P.R. (RCS MED 300) Detail Summary Sheet (HSCR 40-23 ac amended) 30 Sep 90 (2) Protocol #: 89/206A (3) Status: Completed (1)Date: Title: The Effect of Liposuciicn on Myocutaneous Flaps in the (4) Yucatan Micro Pig (6) Est Compl Date: (5) Start Date: (7)Principal Investigator: (8) Facility: FAMC Terence R. Woods, MAJ, MC (9) Dept/Svc: SURG/Otolaryngology (10) Associate Investigators: Michael L. Lepore, COL, MC (11) Key Words: swine liposuction myocutaneous flaps (13) Est Accum OMA Cost:\* Accumulative MEDCASE:\* (12)\*Refer to Unit Summary Sheet of this Report (14) a. Date, Latest IRC Review: b. Review Results: c. Number of Subjects Enrolled During Reporting Period: Total Number of Subjects Enrolled to Date: d. Note any adverse drug reactions reported to the FDA or sponsor for e. studies conducted under an FDA-awarded IND. May be continued on a

(15) Study Objective: To determine the effect of the timing of liposuction on the viability of the cutaneous portion of trapezius myocutaneous axial flaps created on the Yucatan Micro Pig.

(16) Technical Approach: See protocol

separate sheet, and designated as "(14)e"

(17) Progress: This project is completed. We are awaiting Pathology's review of the biopsies before any formal evaluation of our results. The project was completed in May 1990.

Publications and Presentations: None

FAMC A.P.R. (RCS MI	ED 300)	Detail	Summary	Sheet	(HSCR	40-23	as	amended)
---------------------	---------	--------	---------	-------	-------	-------	----	----------

(1) Date: 30 Sep 90 (2) Protocol #: 89/207 (3) Status: Ongoing

(4) Title: Etiology and Progression of Acute Muscle Tension Related Low Back Pain Occurring During Sustained Activity Including Combat Training Exercises

(5) Start Date: Jt 1989 (6) Est Compl Date: Sep 1992

- (7) Principal Investigator:(8) Facility: FAMCRichard A. Sherman, MAJ, MS& Reynolds ACH, Ft. Sill, OK
- (9) Dept/Svc: SURG/Orthopedics
  (10) Associate Investigators:
  David Hahn, LTC, MC
  Jeffrey R. Ginther, MAJ, MC
  John G. Arena, Ph.D.
  (VA, Augusta, GA)
- 12) Accumulative MEDCASE:\* (13) Est Accum OMA Cost:\* \*Refer to Unit Summary Sheet of this Report

(14) a. Date, Latest IRC Review: 4/59 b. Review Results:Ongoing
c. Number of Subjects Enrolled During Reporting Period: 8
d. Total Number of Subjects Enrolled to Date: 8
e. Note any adverse drug reactions reported to the FDA or sponsor for studies conducted under an FDA-awarded IND. May be continued on a separate sheet, and designated as "(14)e"

(15) Study Objective: Determine the etiology and progression of acute muscle tension related low back pain occurring during sustained activity including combat training exercises.

(16) Technical Approach: Use ambulatory recorders to make second by second records of bilateral surface paraspinal EMG and back movement as well as hourly back pain and fatigue rating entries for 20 hours per day while subjects function in their normal environment.

(17) Progress: All equipment has been purchased and tested. Staff has been hired and trained. The study is underway.

Publications and Presentations: None.

(1) Date: 30 Sep 90 (2) Protocol #: 89/209 (3) Status: Terminated

(4) Title: Clinical Investigation of the Synthes Spinal Internal Fixator

(5) Start Date: 1989 (6) Est Compl Date: 1992

- (7) Principal Investigator: (8) Facility: FAMCDavid B. Hahn, LTC, MC
- (9) Dept/Svc: SURG/Orthopedics

(11) Key Words: spinal fixator (10) Associate Investigators: Michael Getter, MAJ, MC Anthony P. Dwyer, MD (UCHSC)

(12) Accumulative MEDCASE:\* (13) Est Accum OMA Cost:\* \*Refer to Unit Summary Sheet of this Report

(14) a. Date, Latest IRC Review: \_\_\_6/90\_\_b. Review Results: \_\_\_\_\_ c. Number of Subjects Enrolled During Reporting Period: \_\_\_\_\_\_ d. Total Number of Subjects Enrolled to Date: \_\_\_\_\_

e. Note any adverse drug reactions reported to the FDA or sponsor for studies conducted under an FDA-awarded IND. May be continued on a separate sheet, and designated as "(14)e"

(15) Study Objective: To verify the improved results of the surgical management of spinal fractures, that has been reported in Europe, with the use of the Synthes spinal internal fixator.

(16) Technical Approach: Phase II clinical trial to meet FDA requirements for release of this investigational new medical device.

(17) Progress: Terminated.



(1) Date: 30 Sep 90 (2) Protocol #: 89/210 (3) Status: Ongoing

(4) Title: Use of Body Surface Heat Patterns for Predicting and Evaluating Acute Lower Extremity Pain Among Soldiers

(5) Start Date: Oct 89 (6) Est Compl Date: Sep 92

(7) Principal Investigator: (8) Facility: FAMC Richard Sherman, MAJ, MS

(9) Dept/Svc: Orthopedic Svc

(11) Key Words: thermography lower extremity pain surface temperature (10) Associate Investigators: Allyn Woerman, LTC, PT Ft. Sill, OK Kent Karstetter, CPT, MC FAMC

(12) Accumulative MEDCASE:\* (13) Est Accum OMA Cost:\* \*Refer to Unit Summary Sheet of this Report

(14) a. Date, Latest IRC Review: \_\_\_\_\_6/90\_\_b. Review Results:\_Ongoing\_
c. Number of Subjects Enrolled During Reporting Period: \_\_\_\_11\_\_\_\_
d. Total Number of Subjects Enrolled to Date: \_\_\_\_\_11\_\_\_\_
e. Note any adverse drug reactions reported to the FDA or sponsor for
studies conducted under an FDA-awarded IND. May be continued on a
separate sheet, and designated as "(14)e"

(15) Study Objective: To provide immediate, on-site diagnosis of stress fractures in the lower extremities of active duty soldiers using a comparison of high technology videothermography and bone scan with filed viable contact thermography and surface temperature probes.

(16) Technical Approach: Phase I) Use videothermography and standard physical evaluations to establish baselines for trainees initially entering service at Ft. Sill, OK. Repeat thermograms will be performed on all trainees reporting to the troop medical clinic for treatment of pain in their knees, lower legs, and feet. Thermography will be performed on a matched group of trainees who come in to the clinic for other problems. This will permit differentiation of changes which occur among most trainees from pathological changes.

Phase II) Compare videothermograms, contact thermograms, bone scand and other recordings of 100 trainees and 100 relatively senior soldiers suspected of having stress fractures with similar evaluations of matched controls to establish the efficacy of low technology contact thermography for evaluation of stress fractures.

(17) Progress: All equipment has been purchased. Staff has been hired and trained and the study is underway.

(1) Date: 30 Sep 90 (2) Protocol #: 89/211 (3) Status: Ongoing

(4) Title: Randomization Study of Transurethral Resection of the Prostate vs Balloon Dilitation of the Prostate for Symptomatic Benign Prostatic Hyperplasia in Men

(5) Start Date: Sep 89 (6) Est Compl Date: Sep 90

- (7) Principal Investigator: (8) Facility: FAMC Craig Donatucci, MAJ, MC Karl Kreder, MAJ, MC
- (9) Dept/Svc: Urology Svc

(10) Associate Investigators: Michael Raife, COL, MC

- (11) Key Words: transurethral resection of prostate (TURP) balloon dilitation of prostate (BDP)
- (12) Accumulative MEDCASE:\* (13) Est Accum OMA Cost:\*
   \*Refer to Unit Summary Sheet of this Report

(14) a. Date, Latest IRC Review: 6/90 b. Review Results:
c. Number of Subjects Enrolled During Reporting Period:
d. Total Number of Subjects Enrolled to Date: 39
e. Note any adverse drug reactions reported to the FDA or sponsor for

e. Note any adverse drug reactions reported to the FDA or sponsor for studies conducted under an FDA-awarded IND. May be continued on a separate sheet, and designated as "(14)e"

(15) Study Objective: To determine the effectiveness of balloon dilitation of the prostate (BDP) to TURP in moderately symptomatic men over 45 who suffer from benign prostatic hyperplasia (BPH).

(16) Technical Approach: This is a multi-center, two-arm, randomized study to examine the efficacy of BDP in improving symptoms of urinary outlet obstruction and urinary flow in men with symptomatic BPH, and compare and contrast the results with those of men undergoing TURP. Men with urinary outlet obstruction who need TURP and meet the protocol entrance criteria will be randomly assigned to TURP or BDP. After operation the patients will be followed for 1 year to determine improvement in symptoms, urinary flow parameters and post void residual urines. Groups will be compared to determine whether any beneficial effects from BDP have occurred.

(17) Progress: First patient underwent TUP 11/89 - to complete 1-yr. follow-up in 11/90.



FAMC A.P.R. (RCS MED 300) Detail Summary Sheet (HSCR 40-23 as amended) 30 Sep 90 (2) Protocol #: 90/20x-001 (3) Status: Ongoing (1) Date: Title: Evaluation of the Goat as a Model for ACL Reconstruction (4) Fixation Studies (5) Start Date: (6) Est Compl Date: (8) Facility: FAMC (7) Principal Investigator: R. Todd Hockenbury, CPT, MC Scott D. Gillogly, MAJ, MC (9) Dept/Svc: Surgery/Ortho (10) Associate Investigators: Steven Pals, CPT, MC (11) Key Words: (12) Accumulative MEDCASE:\* (13) Est Accum OMA Cost:\* \*Refer to Unit Summary Sheet of this Report (14) a. Date, Latest IRC Review: b. Review Results: c. Number of Subjects Enrolled During Reporting Period: Total Number of Subjects Enrolled to Date: d. Note any adverse drug reactions reported to the FDA or sponsor for e. studies conducted under an FDA-awarded IND. May be continued on a separate sheet, and designated as "(14)e"

(15) Study Objective: The overall objective is to determine the suitability of the goat as a model for ACL reconstruction.

(16) Technical Approach: Three goats will be anesthetized and open ACL reconstruction will be performed on one of the hindlegs, using a different graft fixation technique on each goat. Following surgery the goats will be housed in Bldg 610 in large animal enclosures, which permit the animals full freedom of movement. No postoperative immobilization will be used. They will be euthanatized at one week postop and the knee will be harvested and subjected to biomechanical and histologic testing.

(17) Progress: Progress report is due October 90.

Publications and Presentations: None.

FAMC	C A.P.R. (RCS MED 300) Detail Summary Sheet (HSCR 40-23 as amen	ded)
(1)	Date: 30 Sep 90 (2) Protocol #: 90/200A (3) Status: On	going
(4)	Title: Comparison of ACL Graft Fixation Techniques in a Goat Model	
(5)	Start Date: 1990 (6) Est Compl Date:	
(7)	Principal Investigator: (8) Facility: FAMC Scott D. Gillogly, MAJ, MC	
(9)	Dept/Svc: Orthopedic Svc (10) Associate Investigators: Todd Hockenbury, CPT, MC	
(11)	) Key Words:	

(12) Accumulative MEDCASE:\* (13) Est Accum OMA Cost:\* \*Refer to Unit Summary Sheet of this Report

(14) a. Date, Latest IRC Review: b. Review Results: \_\_\_\_\_\_
c. Number of Subjects Enrolled During Reporting Period: \_\_\_\_\_\_\_
d. Total Number of Subjects Enrolled to Date: \_\_\_\_\_\_\_
e. Note any adverse drug reactions reported to the FDA or sponsor for studies conducted under an FDA-awarded IND. May be continued on a separate sheet, and designated as "(14)e"

(15) Study Objective: To determine which of three standard ACL graft fixation techniques provides the best graft fixation in reconstruction of the anterior cruciate ligament utilizing the central one-third of the patellar tendon.

(16) Technical Approach: See protocol.

(17) Progress: Data from the testing of Groups I and II under this protocol has been completed. Requested purchase of sufficient goats to support completion of protocol. The requested goats would allow completion of the testing of Group III.

Publications and Presentations: Accepted for presentation for FY 91.



FAMC	A.P.R. (RCS MED 300) Detail Summary Sheet (HSCR 40-23 as amended)
(1)	Date: 30 Sep 90 (2) Protocol #: 90/201A (3) Status: Ongoing
(4)	Title: Use of Tetrograde Cardioplegia in the Pig Model
(5)	Start Date: 1990 (6) Est Compl Date:
(7)	Principal Investigator: (8) Facility: FAMC Thomas Gaines, MAJ, MC
(9)	Dept/Svc: Cardiothor. Surg. (10) Associate Investigators:
(11)	Key Words:
(12)	Accumulative MEDCASE:* (13) Est Accum OMA Cost:* *Refer to Unit Summary Sheet of this Report
c. 1 d. 4 e. 1 stud	a. Date, Latest IRC Review:b. Review Results: Number of Subjects Enrolled During Reporting Period: Fotal Number of Subjects Enrolled to Date: Note any adverse drug reactions reported to the FDA or sponsor for ies conducted under an FDA-awarded IND. May be continued on a rate sheet, and designated as "(14)e"

(15) Study Objective:

(16) Technical Approach:

(17) Progress: New study and will be reported on in Nov 90.

Publications and Presentations:

FAMC	C A.P.R. (RCS MED 300) Detail Sum	mary Sheet (HSCR 40-23 as amended)
(1)	Date: 30 Sep 90 (2) Protoco	ol #: 90/202 (3) Status: Ongoing
(4)		of Morton's Neuroma with Injection ne/Solumedral Combination
(5)	Start Date: 1990 (	6) Est Compl Date: 1992
(7)	Principal Investigator: ( Paul Spezia, CPT, MC	8) Facility: FAMC
(9)	Dept/Svc: Orthopedic (	10) Associate Investigators:
(11)	Key Words:	

(12) Accumulative MEDCASE:\* (13) Est Accum OMA Cost:\*
 \*Refer to Unit Summary Sheet of this Report

(14) a. Date, Latest IRC Review: \_\_\_\_\_b. Review Results: \_\_\_\_\_b.
c. Number of Subjects Enrolled During Reporting Period: \_\_\_\_\_\_d.
d. Total Number of Subjects Enrolled to Date: \_\_\_\_\_\_e. Note any adverse drug reactions reported to the FDA or sponsor for

separate sheet, and designated as "(14)e"

(15) Study Objective: The aim of the first phase is to determine whether the injection produces good enough results with a sufficient percent of the patients to be worth giving as a simple first try prior to offering surgery.

(16) Technical Approach: Our plan is to inject a combination of 0.5cc of lidocaine, 0.5cc solumedrol, and 0.5cc of vitamin B-12 into the interdigital neuroma of all patients in a series of two injections.

(17) Progress: The study injection works as a temporary measure at the 90-day followup. Long-term effects cannot yet be determined as the onyear followup data is pending.

Publications and Presentations: Presentation in 1989 at the Barnard Residents's competition.



(1)	Date: 30 Sep 90 (2) Protocol #: 90/203 (3) Status: Ongoing
(4)	Title: Synovial and Serum Keratan Sulfate Levels and Their Correlation with Arthoscopically Determined Articular Damaged Chronically Deficient Cruciate Ligament Knees
(5)	Start Date: 1990 (6) Est Compl Date: 1993
(7)	Principal Investigator: (8) Facility: FAMC Paul Spezia, CPT, MC
(9) (11)	Dept/Svc: Orthopedic (10) Associate Investigators: Scott Gillogly Key Words: keratan sulfate arthroscopic cruciate deficient
(12)	Accumulative MEDCASE:* (13) Est Accum OMA Cost:* *Refer to Unit Summary Sheet of this Report
c. 1 d. 2 e. 1 stud	a. Date, Latest IRC Review: b. Review Results: Number of Subjects Enrolled During Reporting Period: 18 Total Number of Subjects Enrolled to Date: 18 Note any adverse drug reactions reported to the FDA or sponsor for ies conducted under an FDA-awarded IND. May be continued on a rate sheet, and designated as "(14)e" Study Objective: To determine if there is a correlation between

(15) Study Objective: To determine if there is a correlation between keratan sulfate and cruciate deficient knees as determined by arthroscopy and bone scan.

Technical Approach: No significant data. (16)

(17) Progress: Currently 36 samples, ongoing harvesting.

Publications and Presentations: None

- (1) Date: 30 Sep 90 (2) Protocol #: 90/204 (3) Status: Ongoing
- (4) Title: A Clinical Comparison of a Hydroxylapatite Coated Versus Porous Coated Total Hip Implant for Use in Arthritic Human Hips
- (5) Start Date: 1990 (6) Est Compl Date: Sep 91
- (7) Principal Investigator: (8) Facility: FAMC Edward Lisecki, MAJ, MC
- (9) Dept/Svc: Orthopedics (10) Associate Investigators: James Wolfe, CPT, MC (11) Key Words: Frederick Coville, COL (RET) hydroxyapatite
- (12) Accumulative MEDCASE:\* (13) Est Accum OMA Cost:\*
   \*Refer to Unit Summary Sheet of this Report

(14) a. Date, Latest IRC Review: \_\_\_\_\_b. Review Results:\_\_\_\_\_ c. Number of Subjects Enrolled During Reporting Period: \_\_29\_\_\_\_ d. Total Number of Subjects Enrolled to Date: \_\_\_\_\_29\_\_\_\_ e. Note any adverse drug reactions reported to the FDA or sponsor for studies conducted under an FDA-awarded IND. May be continued on a separate sheet, and designated as "(14)e"

(15) Study Objective: Compare results of two porous ingrowth hip components to improve amount of ingrowth, thereby, reduce the need for revisions.

(16) Technical Approach: Posterior approach to the hip routine implantation of a porous femoral/acet. component.

(17) Progress: Hip socres on hydroxy apatite hips is consistently higher than the non HA coated hip.



FAMC A.P.R. (RCS MED 300) Detail Summary Sheet (HSCR 40-23 as amended) (1) Date: 30 Sep 90 (2) Protocol #: 90/205A (3) Status: Completed

(4) Title: Investigation of the Radiology and Anatomy of the Origin of the Anterior Cruciate Ligament

(5) Start Date: 1990

(6) Est Compl Date:

(7) Principal Investigator: (8) Facility: FAMC Brent McIntosh, MAJ, MC

(9) Dept/Svc: Orthopedics (10) Associate Investigators:

(11) Key Words:

(12) Accumulative MEDCASE:\* (13) Est Accum OMA Cost:\*
 \*Refer to Unit Summary Sheet of this Report

(14) a. Date, Latest IRC Review: \_\_\_\_\_b. Review Results: \_\_\_\_\_
c. Number of Subjects Enrolled During Reporting Period: \_\_\_\_\_
d. Total Number of Subjects Enrolled to Date: \_\_\_\_\_
e. Note any adverse drug reactions reported to the FDA or sponsor for

studies conducted under an FDA-awarded IND. May be continued on a separate sheet, and designated as "(14)e"

(15) Study Objective: To establish accurate anatomic and radiologic correlation of the origin of the anterior cruciate ligament.

(16) Technical Approach: See protocol.

(17) Progress: The study has been completed, awaiting report from Ft. Leavenworth.

(1)	Date: 30 Sep 90 (2) Protocol #: 90/206 (3) Status: Ongoing
(4)	Title: Pilot Trial of Potentiating Normal Healing of Stress Fractures Using Pulsing Electomagnetic Fields
(5)	Start Date: 1990 (6) Est Compl Date:
(7)	Principal Investigator: (8) Facility: FAMC Kent Karstetter, CPT, MC Reynolds ACH, Ft. Sill, OK
(9) (11)	Dept/Svc: Orthopedics (10) Associate Investigators: Allyn Woerman, LTC, MC Richard Sherman, MAJ, MS
(14)	Accumulative MEDCASE:* (13) Est Accum OMA Cost:* *Refer to Unit Summary Sheet of this Report a. Date, Latest IRC Review:b. Review Results: Number of Subjects Enrolled During Reporting Period:
d. e. stud	Total Number of Subjects Enrolled buring Reporting Period: Total Number of Subjects Enrolled to Date: Note any adverse drug reactions reported to the FDA or sponsor for ies conducted under an FDA-awarded IND. May be continued on a rate sheet, and designated as "(14)e"
(15) magn	Study Objective: To demonstrate that a full study of pulsing etic fields is warranted for treatment of stress fractures.
(16) Elec	Technical Approach: Doulbe-blind, placebo controlled study. trical stimulators will be used in half of the subjects.
(17)	Progress: No progress, funding pending.
Publ	ications and Presentations: None

FAMC A.P.R. (RCS MED 300) Detail Summary Sheet (HSCR 40-23 as amended) 30 Sep 90 (2) Protocol #: 90/207A (3) Status: Ongoing (1)Date: Title: Patellar Tendon Healing and Strength Following Patellar (4) Tendon Autograft Harvest in Goats (6) Est Compl Date: Start Date: 1990 (5) Facility: FAMC (7) Principal Investigator: (8) David Bizousky, CPT, MC (9) Dept/Svc: Orthopedics (10) Associate Investigators: (11) Key Words: Accumulative MEDCASE:\* (13) Est Accum OMA Cost:\* (12) \*Refer to Unit Summary Sheet of this Report (14) a. Date, Latest IRC Review: b. Review Results: c. Number of Subjects Enrolled During Reporting Period:\_\_\_\_ d. Total Number of Subjects Enrolled to Date:

e. Note any adverse drug reactions reported to the FDA or sponsor for studies conducted under an FDA-awarded IND. May be continued on a separate sheet, and designated as "(14)e"

(15) Study Objective: See protocol.

(16) Technical Approach: See protocol.

(17) Progress: Initial surgeries just done in early October 1990.

Publications and Presentations: None

(1)	Date: 30 Sep 90 (2) Pro	otocol #: 90/208A (3) Status: Ongoing
(4)		nplanted, Hydroxyapatite Coated, hetic Through Tests in Tissue Culture, Finally in Humans
(5)	Start Date: 1990	(6) Est Compl Date: 1992
(7)	Principal Investigator: Richard Sherman, MAJ, MS	(8) Facility: FAMC
(9)	Dept/Svc: Orthopedics	(10) Associate Investigators: Philip Deffer, CPT, MC
(11)	Key Words: percutaneous implant prosthetic amputees goats	Ronald L. Jackson, CPT, MS Edward J. Lisecki, MAJ, MC William Hall, MD Stephen Cook, PhD Paul Glick MAJ, DC Donald Mercill, DAC
(12)	Accumulative MEDCASE:*	(13) Est Accum OMA Cost:*

\*Refer to Unit Summary Sheet of this Report

(14) a. Date, Latest IRC Review: \_\_\_\_\_b. Review Results:\_\_\_\_\_b.
c. Number of Subjects Enrolled During Reporting Period: \_\_\_\_\_

d. Total Number of Subjects Enrolled to Date:

e. Note any adverse drug reactions reported to the FDA or sponsor for studies conducted under an FDA-awarded IND. May be continued on a separate sheet, and designated as "(14)e"

(15) Study Objective: To test a percutaneous implant in a goat model to evaluate long term (a) infection through the skin - implant interface, (b) strength of the interface, and (c) ability of the goat to walk on the implanted prosthesis.

(16) Technical Approach: Tissue culture will be used to refine methods for evaluating tissue growth into the prosthesis. A goat model will be used to test which combination of coatings and materials give the best skin adhesion with the least infection and formation of fistulas. The optimal combination will be used to produce a percutaneously implanted prosthetic which will be implanted into several goats to test the above objective.

(17) Progress: None.

1) Date: 20 Sep 90 (2) Prot	ocol #	: 90/209	(3) Status: Ongoine
4) Title: Reliability of Psychop Pain	hysiol	ogical Me	sures Used to Evaluat
5) Start Date:	(6)	Est Compl	Date:
7) Principal Investigator: Richard Sherman, MAJ, MS	(8)	Facility	FAMC
<ul> <li>Dept/Svc: SURG/Ortho</li> <li>Key Words: chronic pain psychophysiological responses comprehensive assessment</li> </ul>	5	John Are Carson He Richard ( Kimford H	e Investigators: na, Ph.D. enderson, Psy.D. Calkins, COL, MC Meador, MD Sinther, MD
			um OMA Cost:*
*Refer to Unit Summary Sheet 14) a. Date, Latest IRC Review: . Number of Subjects Enrolled Du . Total Number of Subjects Enro . Note any adverse drug reaction tudies conducted under an FDA-a	of th ring R lled t ns rep	is Report b. Revie eporting o Date: orted to f I IND. M	ew Results: Period: the FDA or sponsor fo
*Refer to Unit Summary Sheet 14) a. Date, Latest IRC Review: . Number of Subjects Enrolled Du . Total Number of Subjects Enro	of th ring R lled t ns rep warded "(14) uate t	is Report b. Revie eporting o Date: orted to f I IND. M e" the test/1	w Results: Period: the FDA or sponsor fo ay be continued on retest reliability o
*Refer to Unit Summary Sheet 14) a. Date, Latest IRC Review: . Number of Subjects Enrolled Du . Total Number of Subjects Enro . Note any adverse drug reaction tudies conducted under an FDA-a eparate sheet, and designated as 15) Study Objective: to evalu- everal commonly used psychophy	of th ring R lled t ns rep warded "(14) nate t siolog e grou headac pain o twice standa	is Report b. Revie eporting o Date: orted to to l IND. M e" the test/n ical meas ups of ch he and 75 groups will e when at ard six p	w Results: Period: the FDA or sponsor fo ay be continued on retest reliability o sures when used with nronic low back pain age-matched control l be seen three time high pain levels. The osition measurment o
*Refer to Unit Summary Sheet 14) a. Date, Latest IRC Review: . Number of Subjects Enrolled Du . Total Number of Subjects Enrol . Note any adverse drug reaction tudies conducted under an FDA-a eparate sheet, and designated as 15) Study Objective: to evalu- everal commonly used psychophy atients and controls. 16) Technical Approach: Three ubjects, two groups of tension ill be assessed five times. The hen at no or low pain levels and ssessments will consist of the urface EMG patterns, standard psy resser test. 17) Progress: To date no progre	of th ring R lled t ns rep warded "(14) late t siolog e grou headac pain o twice standa chophy	is Report b. Revie o Date: o Date: orted to f l IND. M e" the test/n ical meas ups of ch he and 75 groups will when at ard six p vsiologica	w Results: Period: The FDA or sponsor fo ay be continued on retest reliability of sures when used with age-matched control 1 be seen three times high pain levels. The osition measurment of 1 evaluations and col-
<ul> <li>*Refer to Unit Summary Sheet</li> <li>14) a. Date, Latest IRC Review:</li> <li>Number of Subjects Enrolled Du</li> <li>Total Number of Subjects Enrolled Du</li> <li>Total Number of Subjects Enrolled Du</li> <li>tudies conducted under an FDA-a</li> <li>eparate sheet, and designated as</li> <li>15) Study Objective: to evalue</li> <li>everal commonly used psychophy atients and controls.</li> <li>16) Technical Approach: Three ubjects, two groups of tension ill be assessed five times. The hen at no or low pain levels and ssessments will consist of the urface EMG patterns, standard psy</li> </ul>	of th ring R lled t ns rep warded "(14) nate t siolog e grou headac pain o twice standa chophy ess per perfo	is Report b. Revie o Date: o Date: orted to f l IND. M e" the test/n ical meas ups of ch he and 75 groups will when at ard six p vsiologica	w Results: Period: The FDA or sponsor fo ay be continued on retest reliability of sures when used with age-matched control 1 be seen three times high pain levels. The osition measurment of 1 evaluations and col-

FAMC	A.P.R. (RCS MED 300) Detail Su	mmary Sheet (HSCR 40-23 as amended)
(1)	Date: 30 Sep 90 (2) Proto	col #: 90/210 (3) Status: Ongoing
(4)	Title: Effectiveness of Treat Dystrophy	ments for Reflex Sympathetic
(5)	Start Date:	(6) Est Compl Date:
(7)	Principal Investigator: Richard Sherman, MAJ, MS	(8) Facility: FAMC
(9)	Dept/Svc: SURG/Ortho	(10) Associate Investigators: Douglas Hemler, MAJ, MC
(11)	Key Words:	Kent Karstetter, MAJ, MC
(11)	reflex sympathetic dystrophy	Muhammad Shaukat, LTC, MC
	nerve block	Mary Brinkman, MAJ, RPT
	corticosteroids	Darlene Mullon, MAJ, MC
	physical therapy	Robert Ketchum, COL, MC
(12)	Accumulative MEDCASE:* *Refer to Unit Summary Sheet	
(14)	a. Date, Latest IRC Review:	b. Review Results:
<b>c.</b> 1	Number of Subjects Enrolled Dur	ing Reporting Period:
d.	Total Number of Subjects Enrol	led to Date:
stud	lies conducted under an FDA-aw rate sheet, and designated as	s reported to the FDA or sponsor for arded IND. May be continued on a "(14)e"
(15) trea	Study Objective: To determin tments for reflex sympathetic	e the most effective of the standard dystrophy.
subj cort Pati no i	ects will be randomized to one icosteroids, multiple nerve bi ents will be followed at 3-mo	andard workup and videothermography, of the three standard treatments locks or vigorous physical therapy. intervals for one year. If there is randomized to one of the remaining

(17) Progress: Patients are currently being enrolled on this study which was approved in Aug 90.

(1) Date: 30 Sep 90 (2) Protocol #: 90/211A (3) Status: Ongoing

(4) Title: Effects of Coumadin and Methotrexate on Bone Ingrowth and Fixation in Hydroxyl Apatite Coated Forous Implants in a Goat

- (5) Start Date: (6) Est Compl Date:
- (7) Principal Investigator: (8) Facility: FAMC James Wolff, CPT, MC
- (9) Dept/Svc: SURG/Ortho

(1C) Associate Investigators: Edward Lisecki, MAJ, MC Stephen Cook, Ph.D.

- (11) Key Words: coumadin methotrexate bone ingrowth hydroxyl apatite implants
- (12) Accumulative MEDCASE:\* (13) Est Accum OMA Cost:\* \*Refer to Unit Summary Sheet of this Report

(14) a. Date, Latest IRC Review: \_\_\_\_\_b. Review Results: \_\_\_\_\_ c. Number of Subjects Enrolled During Reporting Period: \_\_\_\_\_ d. Total Number of Subjects Enrolled to Date:

e. Note any adverse drug reactions reported to the FDA or sponsor for studies conducted under an FDA-awarded IND. May be continued on a separate sheet, and designated as "(14)e"

(15) Study Objective: To quantify the biomechanical histological effects of coumadin and methotrexate on bone ingrowth and fixation strength of porous coated implants.

(16) Technical Approach: Thirty-six adult goats will be randomized to treatment groups 1-6. Of the coumadin and methotrexate animals, one will be given the medication beginning one month prior to surgery and the other will not receive the medication until the day of surgery. Five transcortical rods will be placed in thefemur. Each rod is coated for half its length so each acts as its own comparison control. Specimens will be collected, radiographed and prepared for biomechanical and histological evaluation from 3 to 104 weeks postoperatively.

(17) Progress: No progress, LACUC approved in Sep 90.

Publications and Presentations: None

FAMC	A.P.R. (RCS ME	D 300) Detail	ummary Shee	t (HSCR 40	)-23 as a	mended)
(1)	Date: 30 Sep	90 (2) Prot	ocol #: 90/	212A (3)	Status:	Ongoing
(4)	Title: The Eva in Non-	luation of Bor Hydroxylapatit				e and
(5)	Start Date:		(6) Est Co	ompl Date:	<u> </u>	
(7)	Principal Inve Richard Schaef		(8) Faci	lity: FAM	ic	
(9)	Dept/Svc: SURG	/Ortho		ciate Inve		
(11)	Key Words: bone ingrowth implants		Stepl	rd Liseck: nen Cook, ne Weidel,	PhD	1C
(12)	Accumulative *Refer to Unit			Accum OMA	Cost:*	
(14)	a. Date, Late	st IRC Review:		Review Res		

c. Number of Subjects Enrolled During Reporting Period:
d. Total Number of Subjects Enrolled to Date:
e. Note any adverse drug reactions reported to the FDA or sponsor for studies conducted under an FDA-awarded IND. May be continued on a separate sheet, and designated as "(14)e"

(15) Study Objective: To quantify the biomechanical and histological effects of hydroxyl apatite on bone growth into porous-coated implants.

(16) Technical Approach: The following parameters will be evaluated in a weight loaded goat hip: (a) the interface attachment sher strength and stiffness; (b) rate of development of interfaciary strength and stiffness; (c) the amount, rate and organization of bone ingrowth.

(17) Progress: No progress, LACUC approved Sep 90.

Publications and Presentations: None

293

¢

FAMC	A.P.R. (RCS MED 300) Detail	Summary Sheet (HSCR 40-23 as amended)
(1)	Date: 30 Sep 90 (2) Pro	<pre>btocol #: 90/213 (3) Status: Ongoing</pre>
(4)	Title: Eaton Trapezial Imrl	ant Long-Term Follow-up
(5)	Start Date:	(6) Est Compl Date:
(7)	Principal Investigator: Phillip Deffer, CPT, MC	(8) Facility: FAMC
(9)	Dept/Svc: SURG/Ortho	(10) Associate Investigators: James Johns, MAJ, MC
(11)	Key Words: eaton trapezialimplant	Frank Scott, MD

(12) Accumulative MEDCASE:\* (13) Est Accum OMA Cost:\* \*Refer to Unit Summary Sheet of this Report

(14) a. Date, Latest IRC Review: b. Review Results:
c. Number of Subjects Enrolled During Reporting Period:
d. Total Number of Subjects Enrolled to Date:
e. Note any adverse drug reactions reported to the FDA or sponsor for studies conducted under an FDA-awarded IND. May be continued on a separate sheet, and designated as "(14)e"

(15) Study Objective: To demonstrate through long-term followup that the Eaton trapezial implant provides a strong, stable, mobile and useful thumb without significant complications.

(16) Technical Approach: Retrospective analysis of postoperative records; subjective questionnaire; clinical exam; radiographic evaluation to look for evidence of implant failure, osseous changes or arthritic progression.

(17) Progress: No progress, newly approved study.

Publications and Presentations: None

DEPARTMENT OF CLINICAL INVESTIGATION

(1) Date: 30 Sep 90 (2) Protocol #: 77/300 (3) Status: Ongoing

(4) Title: Immunologic Disorders in Children and Adults. I. Correlation of Immune Function in the Immunodeficiency State. II. Correlation of Immune Function of Leukemia and other Childhood Malignancies

(5) Start Date: 1977 (6) Est Compl Date: Open-Ended

- (7) Principal Investigator: (8) Facility: FAMC Robert S. Stewart, MAJ, MS
- (9) Dept of Clin Investigation (10) Associate Investigators Shannon M. Harrison, LTC, MC
- (11) Key Words: immunologic diseases

(12) Accumulative MEDCASE:\* (13) Est Accum OMA Cost:\*
 \*Refer to Unit Summary Sheet of this Report.

(14) a. Date, Latest IRC Review:\_Oct 87\_\_\_\_b. Review Results: Ongoing\_\_\_ c. Number of Subjects Enrolled During Reporting Period:\_\_199\_\_\_\_\_ d. Total Number of Subjects Enrolled to Date:\_\_\_\_\_\_1328\_\_\_\_\_ e. Note any adverse drug reactions reported to the FDA or sponsor for studying under an FDA-awarded IND. May be continued on a separate sheet, and designated as "(14)e".

(15) Study Objective: Existing specialized immunochemical procedures will be consolidated into a registered protocol for use on a consultative basis by the FAMC hospital staff.

(16) Technical Approach: Serum gammapathics evaluated by SPEP, IEP, and rate nephelometry. Lymphocyte phenotyping, DNA analysis, and neutrophil activation potential by flow cytometry. Lymphocyte activation determined by quantitative mitogenesis.

(17) **Progress:** We continue to provide specialized immunological evaluations and testing with this protocol.

CONTINUATION SHEET, FY 90, ANNUAL PROGRESS REPORT Protocol #:77/300

Presentations:

(1) Brown, G.L., and Heggers, J.: Medical Mycology: Assessment of Bacteriologic and Serologic Parameters of Clinically-important Mycoses Normal and Immunologic Comprised Host. Presented: American Medical Technologist Educational Seminars, Denver, CO, July 1979.

(2) Dolan, W., Hill, S., Hasbargen, J., Rickman, W., and Weber, R.: Acquired Hypogammaglobulinemia with Absence of Leu-12 Antigen Following Bilateral Nephrectomy and Renal Transplantation for Goodpasture's Syndrome. Presented: 14th Annual Allergy--Immunology Symposium, Aurora, CO, 21-23 January 1986.

(3) Rickman, W.J., Lima, J.E., and Muehlbauer, S.L.: U.S. Army HTLV-III Testing Program Flow Cytometry Workshop. Presented: 11th Annual Meeting of the Society of Armed Forces Medical Laboratory Scientists, San Antonio, TX, 18-20 March 1986.

(4) Rickman, W.J.: Epidemiology, Pathogenesis and Military Implications of HTLV-III Infection. Presented: Health Service Command Annual Pharmacy Conference. Aurora, CO, 5-9 May 1986.

(5) Rickman, W.J., Harrison, S.M., Lima, J.E., Muehlbauer, S.M., and Schaff, R.: Lymphocyte Subsets in Human Immunodeficiency Virus Infection: A Prospective Study. Presented: 2nd Annual Symposium of the Rocky Mountain Flow Cytometry Users Group, Albuquerque, New Mexico, 10-11 September 1986.

(6) Rickman, W.J., Harrison, S.M., Lima, J.E., Muehlbauer, S.M., and Schaff, R.: Human Immunodeficiency Virus (HIV) Natural History Study: Abnormal Proliferation of Leu-7 Positive Suppressor T Cells in Asymptomatic Seropositive Patients. Presented: United States Army AIDS Conference, Arlington, VA, 16-18 September 1986.

Publications:

Smolin, M.R., Hasbargen, J., and Rickman, W.J.: Profound Panhypogammaglobulinemia in a Renal Transplant Recipient. Ann. Int. Med.



(1) Date: 30 Sep 90 (2) Protocol #: 82/302 (3) Status: Ongoing

(4) Title: The Evaluation of Recently Introduced, Commercially Available Clinical Microbiology Products for Possible Use in the FAMC Diagnostic Microbiology Laboratory

(5) Start Date: FY 84

(6) Est Compl Date: Ongoing

(7) Principal Investigator: (8) Facility: FAMC Pari L. Morse

(9) Dept of Clin Investigation (10) Associate Investigators

- (11) Key Words: microbiology microbiological techniques
- (12) Accumulative MEDCASE:\* (13) Est Accum OMA Cost:\*
   \*Refer to Unit Summary Sheet of this Report.

(14) a. Date, Latest IRC Review: \_\_\_5/90\_\_\_ b. Review Results: \_\_\_ c. Number of Subjects Enrolled During Reporting Period: \_\_\_\_ d. Total Number of Subjects Enrolled to Date:

e. Note any adverse drug reactions reported to the FDA or sponsor for studying under an FDA-awarded IND. May be continued on a separate sheet, and designated as "(14)e".

(15) Study Objective: To evaluate introduced products which are of interest to the Microbiology Service, Department of Pathology, FAMC, but which cannot adequately be evaluated within the laboratory due to time, personnel, and monetary constraints. This evaluation will include cost effectiveness, ease of use, reproducibility and speed.

(16) Technical Approach: A separate protocol will be designed for each product evaluated.

(17) Progress: FY 90 - Evaluation of a kit for the measurement of Beta 2 Microglobulin in sera. This has been useful in the evaluation of HIV patients. Evaluation of a ELISA kit (ortho) for the measurement of antibody to hepatitis C (formerly non-A, non-B). Testing of this kit is still underway, but it appears useful in current hepatitis and HIV patients. Evaluation of a western blot kit (CHIRON-RIBA) for the measurement of antibody to Hepatitis C in sera. This kit appears to be more specific than the ELISA. Further testing is required. CONTINUATION SHEET, FY 90, ANNUAL PROGRESS REPORT Protocol #:82/302

## Presentations:

Nelson, S.N., Merenstein, G.B., Pierce, J.R., Arthur, J.D., Engelkirk, P., Morse, P.L.: Rapid Identification of Group B Beta-Hemolytic Streptococci by Direct Swab Micronitrus Acid Extraction Technique. Presented: a) Uniformed Services Pediatric Seminar, Norfolk, VA, March 1985; b) 5th Annual Conference on Military Pediatrics Research, Aspen, CO, July 1985; ) 14th Aspen Conference on Pediatric Research, Aspen, CO, July 1985.

### Publications:

Nelson, S.N., Merenstein, G.B., Pierce, J.R., Arthur, J.D., Engelkirk, P., Morse, P.L.: Rapid Identification of Group B Beta-Hemolytic Streptococcus by Direct Swab Micronitrus Acid Extraction Technique. J. Clin. Microbiol.

(1) Date: 30 Sep 90 (2) Protocol #: 86/300 (3) Status: Ongoing

(4) Title: Early Identification of Borrelia burgdorferi Antibody in Human Sera

(5) Start Date: 1986

(7) Principal Investigator: (8) Facility: Leo A. Andron, LTC, MS

(9) Dept of Clin Investigation

(10) Associate Investigators Sandy L. Tessier

FAMC

(6) Est Compl Date:

- (11) Key Words: borrelia lyme disease spirochete
- (12) Accumulative MEDCASE:\* (13) Est Accum OMA Cost:\* \*Refer to Unit Summary Sheet of this Report.

(14) a. Date, Latest IRC Review:\_\_\_\_\_ b. Review Results:\_\_\_\_\_ c. Number of Subjects Enrolled During Reporting Period:\_\_\_\_\_

d. Total Number of Subjects Enrolled to Date:

e. Note any adverse drug reactions reported to the FDA or sponsor for studying under an FDA-awarded IND. May be continued on a separate sheet, and designated as "(14)e".

(15) Study Objective: To develop a sensitive and specific screening assay to detect human IgM directed against B. burgdorferi. The procedure proposed here will determine if the avidinbiotin system can detect IgM antibody bound to B. burgdorferi on nitrocellulose paper (NCP).

(16) Technical Approach: Preliminary studies confirmed that the probes currently available against IgG are more sensitive and much more specific than the anti IgM probes. A new IFA kit using the FIAX fluorometer system that detects IgG/IgM antibodies to <u>B. burgdorferi</u> was found to have the best sensitivity and specificity of currently available commercial kits.

(17) Progress: Tests for Ab to tick antigens and direct tests for B. burgdorferi antigens are in planning stages.

Publications and Presentations: None

FAMC A.P.R. (RCS MED 300) Detail Summary Sheet (HSCR 40-23 as amended)				
(1) Date: 30 Sep 90 (2) Protocol #: 88/30X (3) Status: Ongoing				
(4) Title: Veterinarian and Veterinary Support Personnel Training in Emergency Care Procedures for Laboratory Animals				
(5) Start Date: Jul 88 (6) Est Compl Date: Ongoing				
<pre>(7) Principal Investigator: (8) Facility: FAMC Ron E. Banks, MAJ, VC</pre>				
(9) Dept/Svc: DCI (10) Associate Investigators: Terrie R. Clark				
<pre>(11) Key Words: laboratory animals emergency procedures veterinary personnel training</pre>				
<pre>(12) Accumulative MEDCASE:* (13) Est Accum OMA Cost:*  *Refer to Unit Summary Sheet of this Report</pre>				
<pre>(14) a. Date, Latest IRC Review: N/Ab. Review Results: c. Number of Subjects Enrolled During Reporting Period: d. Total Number of Subjects Enrolled to Date: e. Note any adverse drug reactions reported to the FDA or sponsor for studies conducted under an FDA-awarded IND. May be continued on a separate sheet, and designated as "(14)e"</pre>				
(15) Study Objective: To provide veterinary resources personnel training in routine and emergency medical procedures in government owned animals.				
(16) Technical Approach: See Protocol.				
(17) Progress: No animals used under this protocol, to date. Fortunately, we have been able to conduct training on animals being terminated for other research protocols.				



FAMC	A.P.R. (RCS MED 300) Detail Sum	mary Sheet (HSCR 40-23 as amended)
(1)	Date: 30 Sep 90 (2) Protoco	1 #: 89/300A (3) Status: Completed
(4)	Title: The Effect of the Topica Growth in the "Nude" Mon	al Application of Minoxidil on Hair use
(5)	Start Date: 1989	(6) Est Compl Date: Dec. 1989
(7)	Principal Investigator: Charles F. Ferris, MAJ, MS	(8) Facility: FAMC
(9)	Dept/Svc:Dept Clin Invstgn	(10) Associate Investigators: T.P. O'Barr, Ph.D., DAC
(11)	Key Words:	James E. Fitzpatrick, LTC, MC

(12) Accumulative MEDCASE:\* (13) Est Accum OMA Cost:\* \*Refer to Unit Summary Sheet of this Report

(14) a. Date, Latest IRC Review: \_\_\_\_\_b. Review Results:\_\_\_\_\_ c. Number of Subjects Enrolled During Reporting Period:\_\_\_\_\_\_ d. Total Number of Subjects Enrolled to Date: \_\_\_\_\_10\_\_\_\_ e. Note any adverse drug reactions reported to the FDA or sponsor for studies conducted under an FDA-awarded IND. May be continued on a separate sheet, and designated as "(14)e"

(15) Study Objective: To use athymic mice as a model to determine the possible method of action of minoxidil in the promotion of hair growth.

(16) Technical Approach: Minoxidil applied 2X daily on the 5 treatment mice, carrier on the 5 control animals. Biopsies taken baseline and at 3 week intervals for 12 weeks. Comparisons of hair growth will be made histologically.

(17) Progress: Histologic evaluations have been made and all technical work has been completed.

Publications and Presentations: None

FAMC A.P.R. (RCS MED 300) Detail Summary Sheet (HSCR 40-23 as amended) (1)
Date: 30 Sep 90 (2) Protocol #: 89/301 (3) Status: Ongoing
(4) Title: Biology of Cutaneous Lupus: I Skin Lesion Examination
(5) Start Date: 1989 (6) Est Compl Date: 1991
<pre>(7) Principal Investigator: (8) Facility: FAMC Scott Bennion, LTC, MC</pre>
(9) Dept/Svc: Dept Clin Invstgn (10) Associate Investigators:
(11) Key Words: lupus erythamatosus immunofluorescence icam
(12) Accumulative MEDCASE:* (13) Est Accum OMA Cost:* *Refer to Unit Summary Sheet of this Report
(14) a. Date, Latest IRC Review:h. Review Results: c. Number of Subjects Enrolled During Reporting Period:
d. Total Number of Subjects Enrolled to Date: 20
e. Note any adverse drug reactions reported to the FDA or sponsor for studies conducted under an FDA-awarded IND. May be continued on a separate sheet, and designated as "(14)e"
(15) Study Objective: To determine whether systemic lupus erythematosus, discoid lupus erythematosus, and subacute lupus erythematosus can be differentiated by specific auto-antibody binding patterns in the skin using immunofluorescent staining techniques.
(16) Technical Approach: Direct immunofluoresence, immunoperoxidase staining, H&E histology.
(17) Progress: In addition to the original IF studies we have been performing on the specimens, we are studying the tissue for the presence of intracellular adhesion molecule. This molecule is thought by many to be important in the trafficking of inflammatory cells through the epidermis.

CONTINUATION SHEET, ANNUAL PROGRESS REPORT FY 90 Proto. No. 89/301

Publications: 2 papers in progress - 3 abstracts given.

Presentations: Western Regional Meeting of the American Federation of Clinical Research. National Meeting of the Society of Investigative Dermatology. National Meeting of the American College of Rheumatology. Poster presentation at the annual meeting of the American Society of Dermatopathology.

FAMC A.P.R. (RC: MED 300) Detail Summary Sheet (HSCR 40-23 as amended)
(1) Date: 30 Sep 90 (2) Protocol #: 89/302 (3) Status: Ongoing
(4) Title: Biology of Cutaneous Lupus: II Characterization of Autoantigens and Aucoantibodies in Lupus
(5) Start Date: 1989 (6) Est Compl Date: 1992
<pre>(7) Principal Investigator: (8) Facility: FAMC Scott Bennion, LTC, MC</pre>
<ul> <li>(9) Dept/Svc: Dept Clin Invstgn         <ul> <li>(11) Key Words:                 neonatal lupus erythematosus                 autoantigens                 autoantibodies                 Ro</li> <li>(11) Let a Lee, MD, UCHSC</li> </ul> <ul> <li>(11) Key Words:</li> <li>(12) Charles F. Ferris, MAJ, MS</li> <li>(13) Leta Lee, MD, UCHSC</li> </ul> </li> </ul>
*Refer to Unit Summary Sheet of this Report (14) a. Date, Latest IRC Review:b. Review Results: c. Number of Subjects Enrolled During Reporting Period: d. Total Number of Subjects Enrolled to Date: e. Note any adverse drug reactions reported to the FDA or sponsor for studies conducted under an FDA-awarded IND. May be continued on a separate sheet, and designated as "(14)e"
(15) Study Objective: The major objectives of this project are to characterize the autoantigens and autoantibodies involved in neonatal lupus erythematosus (NLE) and subacute cutaneous lupus erythematosus (SCLE) and to determine if certain characteristics of the autoantigens or autoantibodies can be related to the major clinical findings in these diseases.
(16) Technical Approach: Immunoblotting technique, cloning of Ro, rabbit immunization with Ro to attempt to produce animal model.
(17) Progress: It has been found that the La RNA-binding antigen is present in greater quantities in neonatal than in adult tissues. (These studies were done using antisera from patients who were from the Univ. of Colorado Medical Center.) There have been no direct benefits to the human subjects.
Publications and Presentations: None
305

(1) Date: 30 Sep 90 (2) Protocol #: 89/303 (3) Status: Ongoing

(8)

(4) Title: Biology of Cutaneous Lupus: III The Study of the Effects of Ultraviolet Light on the Skin of Lupus Erythematosus Patients

(5) Start Date: 1989

(6) Est Compl Date: 1992

FAMC

(7) Principal Investigator: Scott Bennion, LTC, MC Lela Lee, MD

UCHSC

Facility:

- (9) Dept/Svc: Dept Clin Invstgn (10) Associate Investigators:
- (11) Key Words: ultraviolet light cutaneous lupus
- (12) Accumulative MEDCASE:\* (13) Est Accum OMA Cost:\*
   \*Refer to Unit Summary Sheet of this Report

(14) a. Date, Latest IRC Review: \_\_\_\_\_b. Review Results: \_\_\_\_\_ c. Number of Subjects Enrolled During Reporting Period: \_\_\_\_\_

d. Total Number of Subjects Enrolled to Date:

e. Note any adverse drug reactions reported to the FDA or sponsor for studies conducted under an FDA-awarded IND. May be continued on a separate sheet, and designated as "(14)e"

(15) Study Objective: To investigate and better correlate the cutaneous lupus subsets with their respective responses to ultraviolet light to be performed by phototesting patients with systemic lupus erythematosus (SLE), discoid lupus erythematouss (DLE) and subacute cutaneous lupus erythematosus (SCLE) then analyzing tissue and serologic specimens.

(16) Technical Approach: UV exposure followed by immunfluoresenct.

(17) Progress: No progress. Currently we are having difficulty in determining the appropriate dosage of UV light. We are utilitzing one patient who is at the UCHSC to adjust the area and time of UV light exposure. Until we feel comfortable with the UV dosage we are not going to begin a large study.

Publications and Presentations: None

FAMC A.P.R. (RCS MED 300) Detail Summary Sheet (HSCR 40-23 as amended)
(1) Date: 30 Sep 90 (2) Protocol #: 89/304 (3) Status: Ongoing
(4) Title: Evaluation of the Protofluor-Z as a Screening Tool for Lead Intoxication in Children
(5) Start Date: 30 Aug 89 (6) Est Compl Date: 30 Aug 91
<pre>(7) Principal Investigator: (8) Facility: FAMC Joseph C. White, MAJ, MS</pre>
<ul> <li>(9) Dept/Svc: Dept Clin Invstgn</li> <li>(10) Associate Investigators: COL Askold Mosijczuk David B. Burgess, MD</li> <li>blood lead heated graphite atomiztaion atomic absorption</li> </ul>
<ul> <li>(12) Accumulative MEDCASE:* (13) Est Accum OMA Cost:* *Refer to Unit Summary Sheet of this Report</li> <li>(14) a. Date, Latest IRC Review:b. Review Results:</li> <li>(14) a. Date, Latest IRC Review:</li></ul>
(15) Study Objective: The objective is to reduce the cost of blood lead screening by placing hematofluorometers in a clinic setting. Only samples that fail the screening criteria need be analyzed further for anemia or lead intoxication.
(16) Technical Approach: Blood lead assayed by the gold standard method: atomic absorption, then reuslts compared with hematofluorometers measuring ZPP.
(17) Progress: 1000 samples assayed by aa; 800 samples assayed by hematofluorometer; methods developed for both instruments; survey certification complete in March, 1990. CDH portion complete. Army participation open.
Publications: Abstract Mar, 1990, Society of Armed Forced Medical Laboratory Scientists. Baltimore, MD.
Presentations: "Aqueous vs. Whole Bllod Calibration for Blood Lead by Electrothermal Zeeman Background Corrected Atomic Absorption", presented at the above cited meeting.

FAMC	A.P.R. (RCS MED 300) Detail Su	mmary Sheet (HSCR 40-23 as amended)		
(1)	Date: 30 Sep 90 (2) Proto	col #: 90/300 (3) Status: Status		
(4)	Title: Videx (2', 3'dideoxyin No. 454-999-001 (Brist	osine, ddI) Treatment IND Protocol ol-Myers Co)		
(5)	Start Date: 1990	(6) Est Compl Date: 1991		
(7)	Principal Investigator: Robert H. Gates, LTC, MC	(8) Facility: FAMC		
(9)	Dept/Svc: DCI/MDI	(10) Associate Investigators: Shannon M. Harrison, LTC, MC		
(11)	Key Words: HIV therapy anti-retroviral therapy reverse transcriptase inhibit	William R. Byrne, LTC, MC Rowland N. Hannon, PA-C/IDS		
(12)	Accumulative MEDCASE:* *Refer to Unit Summary Sheet			
<pre>(14) a. Date, Latest IRC Review:b. Review Results: c. Number of Subjects Enrolled During Reporting Period:1 d. Total Number of Subjects Enrolled to Date:1 e. Note any adverse drug reactions reported to the FDA or sponsor for studies conducted under an FDA-awarded IND. May be continued on a separate sheet, and designated as "(14)e"</pre>				
	(15) Study Objective: Treatment with ddi in patients with severe ARC or AIDS who clinially deteriorate on Zidovudine therapy and cannot			

(16) Technical Approach: Study design is an open label salvage treatment using 2', 3' dideoxyinosine (ddi), in patients with advanced HIV disease. These patients are followed in the Infectious Disease Clinic at Fitzsimons Army Medical Center, and treated according to protocol, and in coordination with the sponsor.

(17) Progress: To date, one patient has been treated with ddi on this protocol. This patient has noted improved energy, appetite, and sense of well-being. A laboratory improvement in the CD4 helper cell count has been noted. This patient remains clinically stable, without obvious adverse side effects. This patient has returned to work full-time.

Publications and Presentations: None

participate in NIAID phase II study.

FAMC A.P.R. (RCS MED 300) Detail Sum	mary Sheet (HSCR 40-23 as amended)
(1) Date: 30 Sep 90 (2) Protoco	ol #: 90/301 (3) Status: Ongoing
(4) Title: Videx (2', 3'dideoxyinos Protocol No. 454-999-003	sine, ddI) Open Label Study 2 (Bristol-Myers Co)
(5) Start Date: 1990	(6) Est Compl Date: 1991
(7) Principal Investigator: Robert H. Gates, LTC, MC	(8) Facility: FAMC
<pre>(9) Dept/Svc: DCI (11) Key Words: HIV therapy anti-retroviral therapy reverse transcriptase inhibitor</pre>	(10) Associate Investigators: Shannon M. Harrison, LTC, MC William R. Byrne, LTC, MC Rowland N. Hannon, PA-C
<ul> <li>(12) Accumulative MEDCASE:*</li> <li>*Refer to Unit Summary Sheet of</li> <li>(14) a. Date, Latest IRC Review:</li> <li>c. Number of Subjects Enrolled Duri</li> <li>d. Total Number of Subjects Enrolled</li> <li>e. Note any adverse drug reactions</li> <li>studies conducted under an FDA-awa</li> <li>separate sheet, and designated as "</li> <li>developed in one subject, was report</li> </ul>	b. Review Results: 
(15) Study Objective: Treatment with or AIDS who clinically deteriorate participate in NIAID phase II study.	
(16) Technical Approach: Study treatment using 2', 3' dideoxyinosi HIV disease. These patients are f Clinic at Fitzsimons Army Medical protocol, and in coordination with t	ne (ddi), in patient with advanced followed in the Infectious Disease Center, and treated according to
(17) Progress: To date, one patien patient as noted above, had the peripheral neuropathy. this periphe off drug.	drug discontinued secondary to
Publications and Presentations: Nor	ne
309	

## DEPARTMENT OF CLINICAL INVESTIGATION

# ANIMAL RESOURCES SERVICE

## Training Support Summary

Two Advanced Trauma Life Support (ATLS) exercises were conducted during the year, using eight goats in the training of 40 staff physicians in the emergency management of casualties. 80-plus hours of training were provided, requiring 100 hours of support by Animal Resources Service personnel for planning, preparation, pre-op anesthesia induction, surgical preps, anesthesia monitoring, circulating, and cleanup.

Two pigs were used by the Urology Service in the training of two staff physicians and three residents in the management of renal trauma. Forty-five hours of training were received, requiring thirty hours of support by Animal Resources Service personnel.

Two kittens were used by the Neonatology Service for the training of 18 members of their staff in methods of resuscitation, which included endotracheal intubation and chest tube placement. Forty-five hours of training were received, requiring 12 hours of support by Animal Resources Service personnel.

Fifty-six rats were utilized in support of microsurgery training in the re-anastomosis of small vessels, providing 180-plus hours of training to 19 staff surgeons and residents. Orthopedic Surgery Service conducted 26 sessions; Plastic Surgery Service, 19; Urologic Surgery Service, nine; and Otolaryngology Service, two. Support of this training by Animal Resources Service personnel totalled nearly 270 hours, administering and monitoring anesthesia, surgical preps, cleanup, and instrument cleaning and resterilization.

Ten enlisted members of Emergency Medicine Service, in MOS 91A, 91B, or 91C, were trained in suturing techniques. Training consisted of an overview of operating room procedure, including aseptic technique, operating room rules of etiquette, instruction in the surgical hand scrub, and gowning and gloving, and hands-on experience in dry and wet labs. Training was conducted on two days and utilized ten rats. Thirty-plus hours of training were received, requiring fifty-plus hours of support by Animal Resources Service personnel.

One exercise was conducted in "Resuscitation of Newborn" for the American College of Obstetricians and Gynecologists/Indian Health Service Postgraduate Course in Obstetrics, Gynecology and Neonatology. Ninety physicians and nurses received 135 hours of training in methods of resuscitation and endotracheal intubation, using 16 kittens and requiring sixty hours of support by Animal Resources Service personnel. One goat was utilized under the Animal Resources Service training protocol for the training and evaluation of skills of personnel of this service. Four people participated in the exercise, including the staff veterinarian, two 91T animal specialists, and the 91D operating room specialist, receiving 36 hours of training. Preparation and cleanup contributed an additional 12 hours.

# Cost of Training

ATLS Exercises	\$375/animal	x	8	animals	=	\$ 3,000
In-service Training	375/animal					
Renal Trauma Exercises	290/animal	х	2	animals	=	580
Kitten Intubation, FAMC	270/animal	х	2	animals	=	540
Kitten Intubation, IHS	51/animal	х	16	animals	=	816
Rat Microsurgery	117/animal					6,552
Suture Labs (Rats)	15/animal	х	10	animals	=	150
						\$12,013

There were no high school students trained during the year under the memorandum of agreement with Aurora Public Schools T.H. Pickens Technical Center. DEPARTMENT OF OB-GYN

(1) Date: 30 Sep 90 (2) Protocol #: 80/351 (3) Status: Ongoing

- (4) Title: Section A: Master Protocol for Phase II Drug Studies in the Treatment of Advanced Recurrent Pelvic Malignancies GOG 26 A
- (5) Start Date: 4/14/86

(6) Est Compl Date: Unknown

(7) Principal Investigator: (8) Facility: FAMC Mark E. Potter, MAJ, MC

(9) Dept of OB-GYN

(10) Associate Investigators

- (11) Key Words: pelvic neoplasms
- (12) Accumulative MEDCASE:\* (13) Est Accum OMA Cost:\* \*Refer to Unit Summary Sheet of this Report.

(15) Study Objective: To participate in the GOG protocol in the study of cancer.

(16) Technical Approach: See protocol

(17) Progress: Ongoing

Publications and Presentations: Multiple by GOG, none by FAMC.

(1) Date: 30 Sep 90 (2) Protocol #: 80/352 (3) Status: Ongoing
(4) Title: Section C: A Phase II Trial of CIS-Platinum GOG 26 C
(5) Start Date: 4/27/77 (6) Est Compl Date: Unknown
(7) Principal Investigator: (8) Facility: FAMC Mark E. Potter, MAJ, MC

(9) Dept of OB-GYN

(10) Associate Investigators

- (11) Key Words: pelvic neoplasms
- (12) Accumulative MEDCASE:\* (13) Est Accum OMA Cost:\* \*Refer to Unit Summary Sheet of this Report.

(14) a. Date, Latest IRC Review: \_4/90\_\_\_\_ b. Review Results: Approved c. Number of Subjects Enrolled During Reporting Period: \_\_\_\_0\_\_\_\_ d. Total Number of Subjects Enrolled to Date: \_\_\_\_3\_\_\_\_ e. Note any adverse drug reactions reported to the FDA or sponsor for studying under an FDA-awarded IND. May be continued on a separate sheet, and designated as "(14)e".

(15) Study Objective: To participate in the GOG protocol in the study of cancer.

(16) Technical Approach: See protocol

(17) Progress: Three patients; one partial remission. No serious adverse reactions.

Publications and Presentations: Multiple by GOG, none by FAMC.

- (1) Date: 30 Sep 90 (2) Protocol #: 80/359 (3) Status: Ongoing
- (4) Title: Section S: A Phase II Trial of VM26 GOG 26

(5) Start Date: 7/9/84

(7) Principal Investigator: Mark E. Potter, MAJ, MC (8) Facility: FAMC

(6) Est Compl Date: Unknown

(9) Dept of OB-GYN

(10) Associate Investigators

- (11) Key Words: pelvic neoplasms
- (12) Accumulative MEDCASE:\* (13) Est Accum OMA Cost:\* \*Refer to Unit Summary Sheet of this Report.

(14) a. Date, Latest IRC Review: 4/90 b. Review Results: Approved c. Number of Subjects Enrolled During Reporting Period: 0 d. Total Number of Subjects Enrolled to Date: 4 e. Note any adverse drug reactions reported to the FDA or sponsor for studying under an FDA-awarded IND. May be continued on a separate sheet, and designated as "(14)e".

(15) Study Objective: To participate in the GOG protocol in the study of cancer.

(16) Technical Approach: See protocol

(17) Progress: Four patients, three progressive disease, 1 stable. No adverse reactions.

Publications and Presentations: Multiple by GOG.

(1) Date: 30 Sep 90 (2) Protocol #: 80/378 (3) Status: Ongoing

(4) Title: Ovarian Tumors of Low Malignant Potential: A Study of the Natural History and a Phase II Trial of Melphalan and Secondary Treatment with Cisplatin in Patients with Progressive Disease GOG 72

- (5) Start Date: 12/20/83 (6) Est Compl Date: Unknown
- (7) Principal Investigator: (8) Facility: FAMC Mark E. Potter, MAJ, MC
- (9) Dept of OB-GYN (10) Associate Investigators
- (11) Key Words: pelvic neoplasms

(12) Accumulative MEDCASE:\* (13) Est Accum OMA Cost:\*
 \*Refer to Unit Summary Sheet of this Report.

(14) a. Date, Latest IRC Review: 4/90 b. Review Results: Approved c. Number of Subjects Enrolled During Reporting Period: d. Total Number of Subjects Enrolled to Date: 3 e. Note any adverse drug reactions reported to the FDA or sponsor for

studying under an FDA-awarded IND. May be continued on a separate sheet, and designated as "(14)e".

(15) Study Objective: To participate in the GOG protocol in the study of cancer.

(16) Technical Approach: See protocol

(17) Progress: Three patients, surgical-pathological study only, no adverse effects.

(1) Date: 30 Sep 90 (2) Protocol #: 80/379 (3) Status: Completed

(4) Title: Early Stage I Vulvar Cancer Treated with Ipsilateral Superficial Inguinal Lymphadenectomy and Modified Radical Hemivulvectomy (Phase III) GOG 74

(5) Start Date: 10/17/83 (6) Est

(6) Est Compl Date: Unknown

(7) Principal Investigator: (8) Facility: FAMC Mark E. Potter, MAJ, MC

(9) Dept of OB-GYN

(10) Associate Investigators

- (11) Key Words: pelvic neoplasms
- (12) Accumulative MEDCASE:\* (13) Est Accum OMA Cost:\* \*Refer to Unit Summary Sheet of this Report.

(14) a. Date, Latest IRC Review: \_\_\_\_4/90\_\_\_ b. Review Results <u>Completed</u>
c. Number of Subjects Enrolled During Reporting Period: \_\_\_\_\_\_
d. Total Number of Subjects Enrolled to Date: \_\_\_\_\_\_
e. Note any adverse drug reactions reported to the FDA or sponsor for studying under an FDA-awarded IND. May be continued on a separate sheet, and designated as "(14)e".

(15) Study Objective: To participate in the GOG protocol in the study of cancer.

(16) Technical Approach: See protocol

(17) Progress: Closed, no patients.

- (1) Date: 30 Sep 90 (2) Protocol #: 80/380 (3) Status: Ongoing
- (4) Title: A Clinical Pathologic Study of Primary Malignant Melanoma of the Vulva Treated by Modified Radical Hemivulvectomy GOG 73
- (5) Start Date: 11/1/83 (6) Est Compl Date: 1990
- (7) Principal Investigator: (8) Facility: FAMC Mark E. Potter, MAJ, MC

(9) Dept of OB-GYN

(10) Associate Investigators

- (11) Key Words: pelvic neoplasms
- (12) Accumulative MEDCASE:\* (13) Est Accum OMA Cost:\* \*Refer to Unit Summary Sheet of this Report.

(14) a. Date, Latest IRC Review: <u>4/90</u> b. Review Results: <u>Approved</u>
c. Number of Subjects Enrolled During Reporting Period: <u>4/90</u>
d. Total Number of Subjects Enrolled to Date: <u>4/90</u>
e. Note any adverse drug reactions reported to the FDA or sponsor for studying under an FDA-awarded IND. May be continued on a separate sheet, and designated as "(14)e".

(15) Study Objective: To participate in the GOG protocol in the study of cancer.

- (16) Technical Approach: See protocol
- (17) Progress: No patients entered.

(1) Date: 30 Sep 90 (2) Protocol #: 82/35X-001 Status: Terminated

(4) Title: Repair of Femoral Artery and Fallopian Tube of Rabbit and Rat

(5) Start Date:

(6) Est Compl Date:

(7) Principal Investigator: (8) Facility: FAMC Edward G. Lundblad, COL, MC

(9) Dept of OB-GYN (10) Associate Investigators

(11) Key Words:

(12) Accumulative MEDCASE:\* (13) Est Accum OMA Cost:\* \*Refer to Unit Summary Sheet of this Report.

(14) a. Date, Latest IRC Review: b. Review Results: c. Number of Subjects Enrolled During Reporting Period: d. Total Number of Subjects Enrolled to Date: e. Note any adverse drug reactions reported to the FDA or sponsor for studying under an FDA-awarded IND. May be continued on a separate sheet, and designated as "(14)e".

(15) Study Objective:

(16) Technical Approach:

(17) Progress: No response for request of progress.

(1) Date: 30 Sep 90 (2) Protocol #: 83/351 (3) Status: Terminated

(4) Title: Danazol in the Treatment of Premenstrual Syndrome

(5) Start Date: 1985 (6) Est Compl Date: 1989

(7) Principal Investigator: (8) Facility: FAMC Diane C. Garrow, CPT, MS

(9) Dept of OB-GYN (10) Associate Investigators Edward Lundblad, COL, MC (11) Key Words: pms

(12) Accumulative MEDCASE:\* (13) Est Accum OMA Cost:\*
 \*Refer to Unit Summary Sheet of this Report.

(14) a. Date, Latest IRC Review: \_\_\_\_\_\_b Review Results: \_\_\_\_\_ c. Number of Subjects Enrolled During Reporting Period: \_\_\_\_\_\_ d. Total Number of Subjects Enrolled to Date: \_\_\_\_5 e. Note any adverse drug reactions reported to the FDA or sponsor for studying under an FDA-awarded IND. May be continued on a separate sheet, and designated as "(14)e".

(15) Study Objective: To determine if Danazol is effective in treating symptoms of pre-menstrual syndrome.

(16) Technical Approach: A double-blind, cross-over, placebo study in which patients who have documented PMS are treated for 2 months with Danazol and 2 months with placebo. While being treated, patients keep a diary of thier symptoms.

(17) Progress: No progress.

therapy

Publications and Presentations: Obstetrics and Gynecology, July 1987.

- (1) Date: 30 Sep 90 (2) Protocol #: 87/351 (3) Status: Completed
- (4) Title: A Randomized Comparison of Hydroxyurea Versus 5-FU Infusion and Bolus Cisplatin as an Adjunct to Radiation Therapy in Patients with Stages II-B, III and IV-A Carcinoma of the Cervix and Negative Para-Aprtic Nodes GOG 85

(5) Start Date:

(6) Est Compl Date:

(7) Principal Investigator: (8) Facility: FAMC Mark E. Potter, MAJ, MC

(9) Dept/Svc: OB-GYN (10) Associate Investigators:

(11) Key Words:

(12) Accumulative MEDCASE:\* (13) Est Accum OMA Cost:\*
 \*Refer to Unit Summary Sheet of this Report

(14) a. Date, Latest IRC Review:\_\_\_\_\_b. Review Results:\_\_\_\_\_ c. Number of Subjects Enrolled During Reporting Period:\_\_\_\_\_ d. Total Number of Subjects Enrolled to Date:\_\_\_\_\_ e. Note any adverse drug reactions reported to the FDA or sponsor for studies conducted under an FDA-awarded IND. May be continued on a separate sheet, and designated as "(14)e"

(15) Study Objective: To participate in the GOG group in the study of malignancies.

(16) Technical Approach: See protocol.

(17) Progress: Completed.

Publications and Presentations: None

(1) Date: 30 Sep 90 (2) Protocol #: 87/353 (3) Status: Ongoing

(4) Title: Evaluation of Cisplatin, Etopuside, and Bleomycin Induction Followed by Vincristine, Dactinomycin and Cyclophosphamide Consolidation in Advanced Ovarian Germ Cell Tumors GOG 90

- (5) Start Date: 9/18/86 (6) Est Compl Date: 1991
- (7) Principal Investigator: (8) Facility: FAMC Mark E. Potter, MAJ, MC
- (9) Dept/Svc: MED/Hema/Oncol (10) Associate Investigators
- (11) Key Words: pelvic neoplasms

(12) Accumulative MEDCASE:\* (13) Est Accum OMA Cost:\* \*Refer to Unit Summary Sheet of this Report.

(14) a. Date, Latest IRC Review: 4/90 b. Review Results: Approved c. Number of Subjects Enrolled During Reporting Period: d. Total Number of Subjects Enrolled to Date: e. Note any adverse drug reactions reported to the FDA or sponsor for studies conducted under an FDA-awarded IND. May be continued on a separate sheet, and designated as "(14)e".

(15) Study Objective: The objective is to participate in the GOG group in the study of malignancies.

(16) Technical Approach: See Protocol

(17) Progress: Ongoing, no patients.

(1) Date: 30 Sep 90 (2) Protocol #: 87/354 (3) Status: Ongoing

(4) Title: Randomized Clinical Trial for the Treatment of Women with Selected Stage IAi & IAii & IBii Ovarian Cancer (Phase III) GOG 95

(5) Start Date: 9/22/86

(6) Est Compl Date: 1994

- (7) Principal Investigator: (8) Facility: FAMC Mark E. Potter, MAJ, MC
- (9) Dept/Svc: MED/Hema/Oncol (10) Associate Investigators

(11) Key Words: pelvic neoplasms

(12) Accumulative MEDCASE:\* (13) Est Accum OMA Cost:\* \*Refer to Unit Summary Sheet of this Report.

(14) a. Date, Latest IRC Review: 4/90 b. Review Results: Approved c. Number of Subjects Enrolled During Reporting Period: d. Total Number of Subjects Enrolled to Date: e. Note any adverse drug reactions reported to the FDA or sponsor for studies conducted under an FDA-awarded IND. May be continued on a separate sheet, and designated as "(14)e".

(15) Study Objective: The objective is to participate in the GOG group in the study of malignancies.

(16) Technical Approach: See Protocol

(17) Progress: Ongoing, no patients.

(1) Date: 30 Sep 90 (2) Protocol #: 87/356 (3) Status: Completed

(4) Title: A Phase III Randomized Study of Cyclophosphamide and Cisplatin in Patients with Suboptimal Stage III and State IV Epithelial Ovarian Carcinoma Comparing Intensive and Non-Intensive Schedules

- GOG 97
- (5) Start Date: 12/1/86 (6) Est Compl Date: 1990
- (7) Principal Investigator: (8) Facility: FAMC Mark E. Potter, MAJ, MC

(9) Dept/Svc: OB-GYN

(10) Associate Investigators

(11) Key Words: pelvic neoplasms

(12) Accumulative MEDCASE:\* (13) Est Accum OMA Cost:\* \*Refer to Unit Summary Sheet of this Report.

(14) a. Date, Latest IRC Review: 4/90 b. Review Results: Completed c. Number of Subjects Enrolled During Reporting Period: 4 d. Total Number of Subjects Enrolled to Date: 7 e. Note any adverse drug reactions reported to the FDA or sponsor for studies conducted under an FDA-awarded IND. May be continued on a separate sheet, and designated as "(14)e".

(15) Study Objective: The objective is to participate in the GOG group in the study of malignancies.

(16) Technical Approach: See Protocol

(17) Progress: Seven patients; 1 complete response, 3 alive with no evidence of disease; 5 dead of disease. No adverse reactions.

FAMC A.P.R. (RCS MED 300) Detail Summary Sheet (HSCR 40-23 as amended) 1) Date: 30 Sep 90 (2) Protocol #: 87/358 (3) Status: Ongoing

(4) Title: Evaluation of Intraperitoneal Chromic Phosphate After Negative Second-Look Laparotomy in Ovarian Carcinoma

GOG 93

(5) Start Date: 6/1/87 (6) Est Compl Date: 1992

(7) Principal Investigator: (8) Facility: FAMC Mark E. Potter, MAJ, MC

(9) Dept/Svc: OB-GYN (10) Associate Investigators

(11) Key Words: pelvic neoplasms

(12) Accumulative MEDCASE:\* (13) Est Accum OMA Cost:\* \*Refer to Unit Summary Sheet of this Report.

(14) a. Date, Latest IRC Review: \_\_4/90 \_\_\_\_ b. Review Results: Approved c. Number of Subjects Enrolled During Reporting Period: \_\_\_\_\_0 d. Total Number of Subjects Enrolled to Date: \_\_\_\_\_0 e. Note any adverse drug reactions reported to the FDA or sponsor for studies conducted under an FDA-awarded IND. May be continued on a separate sheet, and designated as "(14)e". None other than expected.

(15) Study Objective: The objective is to participate in the GOG group in the study of malignancies.

(16) Technical Approach: See Protocol

(17) Progress: Ongoing, no patients.

Publications and Presentations: None

."AMC	A.P.R.	(RCS MED 3	800) D€	etail	Summar	y Sheet	(HS	CR 40	)-23 a:	s amende	d)
(1)	Date:	30 Sep 90	(2)	Prot	ocol #:	87/359	9	(3) S	tatus	: Ongoin	g
(4)	Title:	Adjunctiv Endometr:				apy in 1	Inte	rmedi	ate R:	isk	
		GOG 99									
5) \$	Start Da	ate: 6/1/8	7		(6)	Est Con	npl	Date:	1991		
		al Investig Potter, Mi			(8)	Facili	Ey:	FAMC			
9) I	Dept/Svo	: OB-GYN	<u></u>		(10)	Assoc	iate	Inve	stigat	tors	
11)	Key Wor pelvic	rds: neoplasms									
12)		ative MEDO to Unit Su			(13) t of th	Est Ac nis Repo	ccum ort.	OMA	Cost:	k	
		, Latest I Subjects					Revi	ew Re	sults	: Approve	ed

c. Number of Subjects Enrolled During Reporting Period: \_\_\_\_0 d. Total Number of Subjects Enrolled to Date: \_\_\_\_0 e. Note any adverse drug reactions reported to the FDA or sponsor for studies conducted under an FDA-awarded IND. May be continued on a separate sheet, and designated as "(14)e". None other than expected.

(15) Study Objective: The objective is to participate in the GOG group in the study of malignancies.

(16) Technical Approach: See Protocol

{

(17) Progress: Ongoing, no patients.

Publications and Presentations: None

- (1) Date: 30 Sep 90 (2) Protocol #: 88/350 (3) Status: Ongoing
- (4) Title: Radiation Therapy vs No Further Therapy in Selected Patients with Stage IB Invasive Carcinoma of the Cervix

GOG 92

(5) Start Date: 3/9/88

(6) Est Compl Date: 1992

(7) Principal Investigator: (8) Facility: FAMC Mark E. Potter, MAJ, MC

(9) Dept/Svc: OB-GYN

(10) Associate Investigators

(11) Key Words: pelvic neoplasms

(12) Accumulative MEDCASE:\* (13) Est Accum OMA Cost:\*
 \*Refer to Unit Summary Sheet of this Report.

(14) a. Date, Latest IRC Review: \_\_\_\_4/90 b. Review Results: Approved\_ c. Number of Subjects Enrolled During Reporting Period: \_\_\_\_0\_\_\_\_ d. Total Number of Subjects Enrolled to Date: \_\_\_\_0\_\_\_\_ e. Note any adverse drug reactions reported to the FDA or sponsor for studies conducted under an FDA-awarded IND. May be continued on a separate sheet, and designated as "(14)e". None other than expected.

(15) Study Objective: The objective is to participate in the GOG group in the study of malignancies.

(16) Technical Approach: See Protocol

(17) Progress: Ongoing, no patients.

FAMC	A.P.R.	(RCS MED 300) Detail	Summary Sheet (HSCR 40-23 as amended)
(1)	Date:	30 Sep 90 (2) Proto	<pre>ocol #: 88/351 (3) Status: Ongoing</pre>
4)	Title:	Disease of Advanced H of Papillary Serious	the Treatment of Stage III and IV Endometrial Carcinoma and All Stages Carcinoma and Clear Cell Carcinoma ith Total Abdominal Radiation Therapy
	GOG 94		
(5)	Start Da	ate: 12/22/86	(6) Est Compl Date: 1990
• •	-	al Investigator: Potter, MAJ, MC	(8) Facility: FAMC
(9)	Dept/Sv	C: OB-GYN	(10) Associate Investigators

(11) Key Words: pelvic neoplasms

(12) Accumulative MEDCASE:\* (13) Est Accum OMA Cost:\*
 \*Refer to Unit Summary Sheet of this Report.

(14) a. Date, Latest IRC Review: 4/90 b. Review Results: Approved c. Number of Subjects Enrolled During Reporting Period: 0 d. Total Number of Subjects Enrolled to Date: 0 e. Note any adverse drug reactions reported to the FDA or sponsor for

studies conducted under an FDA-awarded IND. May be continued on a separate sheet, and designated as "(14)e". None other than expected.

(15) Study Objective: The objective is to participate in the GOG group in the study of malignancies.

- (16) Technical Approach: See Protocol
- (17) Progress: Ongoing, no patients.

(1) Date: 30 Sep 90 (2) Protocol #: 88/355 (3) Status: Ongoing

- (4) Title: Intraperitoneal (SWOG8501) Intraperitoneal Cis-Platinum and Cyclophosphamide IV vs Intravenous Cis-Platinum and Cyclophosphamide IV in Patients with Optimal Stage III Ovarian Cancer GOG 104
- (5) Start Date: 6/15/88 (6) Est Compl Date: Unknown
- (7) Principal Investigator: (8) Facility: FAMC Mark E. Potter, MAJ, MC
- (9) Dept/Svc: OB-GYN (10) Associate Investigators
- (11) Key Words: pelvic neoplasms
- (12) Accumulative MEDCASE:\* (13) Est Accum OMA Cost:\* \*Refer to Unit Summary Sheet of this Report.

(14) a. Date, Latest IRC Review: 4/90 b. Review Results: Approved c. Number of Subjects Enrolled During Reporting Period: 0 d. Total Number of Subjects Enrolled to Date: 0 e. Note any adverse drug reactions reported to the FDA or sponsor for studies conducted under an FDA-awarded IND. May be continued on a separate sheet, and designated as "(14)e". None other than expected.

(15) Study Objective: The objective is to participate in the GOG group in the study of malignancies.

(16) Technical Approach: See Protocol

(17) Progress: Ongoing, no patients.

(1) Date: 30 Sep 90 (2) Protocol #: 88/358 (3) Status: Ongoing

(4) Title: Monoclonal Antibody Against Free Beta HCG to Predict Development of PGTD in patients with Hydaditoform Mole

GOG #100

(5) Start Date: 1/88 (6) Est Compl Date: 1/92

(7) Principal Investigator: (8) Facility: FAMC Mark E. Potter, MAJ, MC

(9) Dept/Svc: GYN-ONC Svc (10) Associate Investigators:

(11) Key Words:

(12) Accumulative MEDCASE:\* (13) Est Accum OMA Cost:\* \*Refer to Unit Summary Sheet of this Report

(14) a. Date, Latest IRC Review: \_\_\_\_\_b. Review Results: \_\_\_\_\_ c. Number of Subjects Enrolled During Reporting Period: \_\_\_\_0 d. Total Number of Subjects Enrolled to Date: \_\_\_\_\_0 e. Note any adverse drug reactions reported to the FDA or s ponsor for studies conducted under an FDA-awarded IND. May be continued on a separate sheet, and designated as "(14)e"

(15) Study Objective: To participate in the GOG protocol in the study of cancer.

(16) Technical Approach: See protocol.

(17) Progress: Ongoing, no patients.

Publications and Presentations: None

) Date: 30 Sep 90 (2) Prot	<b>ocol #: 88/359 (3) Status: Ongoing</b>
	Master Protocol for Intraperitoneal idual Ovarian Malignancies after
) Start Date: 1/4/88	(6) Est Compl Date: Unknown
) Principal Investigator: Mar <sup>y</sup> E. Potter, MAJ, MC	(8) Facility: FAMC
) Dept/Svc: OB-GYN 1) Key Words:	(10) Associate Investigators Francis J. Major, COL, MC

c. Number of Subjects Enrolled During Reporting Period: 0 d. Total Number of Subjects Enrolled to Date: 0 e. Note any adverse drug reactions reported to the FDA or sponsor for studies conducted under an FDA-awarded IND. May be continued on a separate sheet, and designated as "(14)e".

(15) Study Objective: The objective is to participate in the GOG group in the study of malignancies.

(16) Technical Approach: See Protocol

(17) Progress: Ongoing, no patients.

Publications and Presentations: None

FAMC	A.P.R.	(RCS	MED 30	0) De	tail S	ummar	y Sheet	(HSCR	40-23 as	amended)
(1)	Date:	30 S	ep 90	(2)	Protoc	col #:	88/360	(3)	Status:	Ongoing
(4)	Title:						urea, D Uterine		nd VP-16 omas	
	87C									
(5)	Start I	Date:	3/7/88	3		(6)	Est Com	pl Dat	e: Unkno	own
(7)	Princip Mark E		-			(8)	Facili	ty: I	AMC	

(9) Dept/Svc: OB/GYN (10) Associate Investigators:

(11) Key Words:

(12) Accumulative MEDCASE:\* (13) Est Accum OMA Cost:\* \*Refer to Unit Summary Sheet of this Report

(14) a. Date, Latest IRC Review: 4/90 b. Review Results: Approved c. Number of Subjects Enrolled During Reporting Period: 0 d. Total Number of Subjects Enrolled to Date: 0 e. Note any adverse drug reactions reported to the FDA or sponsor for studies conducted under an FDA-awarded IND. May be continued on a separate sheet, and designated as "(14)e"

(15) Study Objective: The objective is to participate in the GOG group in the study of malignancies.

(16) Technical Approach: See protocol

(17) Progress: Ongoing, no patients.

FAMC A.P.R. (RCS MED 300) Detail Summary Sheet (HSCR 40-23 as amended) (1) Date: 30 Sep 90 (2) Protocol #: 89/350 (3) Status: Completed

(4) Title: A Phase II Trial of Echinomycin (NSC#E526417) in Patients with Advanced Squamous Cell Carcinoma of the Cervix

GOG 76H

(5) Start Date: Aug 89 (6) Est Compl Date:

(7) Principal Investigator: (8) Facility: FAMC Mark E. Potter, MAJ, MC

(9) Dept/Svc: OB/GYN

(10) Associate Investigators:

(11) Key Words: echinoycin

## (12) Accumulative MEDCASE:\* (13) Est Accum OMA Cost:\* \*Refer to Unit Summary Sheet of this Report

(14) a. Date, Latest IRC Review: 4/90 b. Review Results: Completed c. Number of Subjects Enrolled During Reporting Period: d. Total Number of Subjects Enrolled to Date:

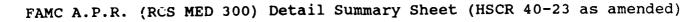
e. Note any adverse drug reactions reported to the FDA or sponsor for studies conducted under an FDA-awarded IND. May be continued on a separate sheet, and designated as "(14)e"

(15) Study Objective: Evaluation of the efficacy and safety of echinomycin in the treatment of patients with advanced squamous cell carcinoma of the cervix.

(16) Technical Approach: This is a non-randomized study; all patients will be treated identically.

(17) Progress: Closed, no patients.

Publications and Presentations: None.



(1) Date: 30 Sep 90 (2) Protocol #: 89/351 (3) Status: Ongoing

(4) Title: A Phase II Trial of VP-16 in Patients with Advanced or Recurrent Uterine Sarcoma

GOG 87D

(5) Start Date: Aug 89 (6) Est Compl Date: 1994

(7) Principal Investigator: (8) Facility: FAMC Mark Potter, MAJ, MC

(9) Dept/Svc: OB/GYN

(10) Associate Investigators:

(11) Key Words: VP-16 uterine sarcoma

(12) Accumulative MEDCASE:\* (13) Est Accum OMA Cost:\* \*Refer to Unit Summary Sheet of this Report

(14) a. Date, Latest IRC Review: 4/90 b. Review Results: Approved c. Number of Subjects Enrolled During Reporting Period: 0 d. Total Number of Subjects Enrolled to Date: 0 e. Note any adverse drug reactions reported to the FDA or sponsor for studies conducted under an FDA-awarded IND. May be continued on a separate sheet, and designated as "(14)e"

(15) Study Objective: To identify active drugs against each of the two major types of sarcomas which have a high recurrence rate and against which combination chemotherapy has not been effective. VP-16 has been included because it has been shown to have elicited some response in a very small sample and the data suggest the need for study in previously untreated patients.

(16) Technical Approach: This is a non-randomized study which will involve treating an average sample size of 30 evaluable patients per drug. This method allows for rapid replacement of ineffective agents.

(17) Progress: No patients have been enrolled at FAMC to date.

(1) Date: 30 Sep 90 (2) Protocol #: 89/352 (3) Status: Ongoing

(4) Title: A Phase II Evaluation of Preoperative Chemoradiation for Patients with Advanced Vulvar Cancer GOG 101

(5) Start Date: Aug 89 (6) Est Compl Date: Unknown

(7) Principal Investigator: (8) Facility: FAMC Mark E. Potter, MAJ, MC

(9) Dept/Svc: OB/GYN

(10) Associate Investigators:

(11) Key Words: preoperative chemoradiation vulvar cancer

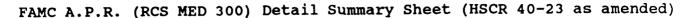
(12) Accumulative MEDCASE:\* (13) Est Accum OMA Cost:\*
 \*Refer to Unit Summary Sheet of this Report

(14) a. Date, Latest IRC Review: \_\_\_\_4/90\_\_\_b. Review Results: Approved c. Number of Subjects Enrolled During Reporting Period: \_\_\_\_\_0\_\_\_\_ d. Total Number of Subjects Enrolled to Date: \_\_\_\_\_0\_\_\_\_ e. Note any adverse drug reactions reported to the FDA or sponsor for studies conducted under an FDA-awarded IND. May be continued on a separate sheet, and designated as "(14)e"

(15) Study Objective: To determine if using preoperative chemoradiotherapy will obviate the need for pelvic exenteration in patients with advanced vulvar cancer; will its use allow less extensive surgical resection without compromising survival or cure.

(16) Technical Approach: All patients will be treated with split-course radiotherapy to the primary lesion as well as chemotherapy. Only patients with positive groin nodes will receive additional radiotherapy to the groin and pelvic nodes. Four to eight weeks after radiotherapy is completed, all patients will have surgical resection of the primary tumor plus bilateral groin node dissection.

(17) Progress: No FAMC patients enrolled to date on this recently approved protocol.



(1) Date: 30 Sep 90 (2) Protocol #: 89/353 (3) Status: Completed

(4) Title: A Phase II Study of Intraperitoneal Administration of Cisplatin (NSC#119875) and Recombinant Alpha 2 Interferon in Residual Ovarian Carcinoma

GOG 102C

(5) Start Date: Aug 89 (6) Est Compl Date:

(7) Principal Investigator: (8) Facility: FAMC Mark Potter, MAJ, MC

(9) Dept/Svc: OB/GYN

(10) Associate Investigators:

(11) Key Words: cisplatin interferon ovarian carcinoma

(12) Accumulative MEDCASE:\* (13) Est Accum OMA Cost:\* \*Refer to Unit Summary Sheet of this Report

e. Note any adverse drug reactions reported to the FDA or sponsor for studies conducted under an FDA-awarded IND. May be continued on a separate sheet, and designated as "(14)e"

(15) Study Objective: To test the effectiveness of these two drugs used in combination when there has been a partial response to Cisplatin as determined by second-look surgery.

(16) Technical Approach: All patients accepted for inclusion in this study will receive the above-named drugs. Any dosage modifications will be based on the type and degree of toxicity, if any, and is carefully defined in the body of the protocol.

(17) Progress: Closed, no patients.

 (1) Date: 30 Sep 90 (2) Protocol #: 89/354 (3) Status: Ongoing
 (4) Title: A Randomized Study of Doxorubicin vs Doxorubicin Plus Cisplatin in Recurrent Endometrial Adenocarcinoma Previously Diagnosed as Primary Stage III or IV (Phase III)
 GOG 107

FAMC A.P.R. (RCS MED 300) Detail Summary Sheet (HSCR 40-23 as amended)

(5) Start Date: Aug 89 (6) Est Compl Date: 6/92

(7) Principal Investigator: (8) Facility: FAMC Mark Potter, MAJ, MC

(9) Dept/Svc: OB/GYN

(10) Associate Investigators:

(11) Key Words: doxorubicin cisplatin endometrial adenocarcinoma

(12) Accumulative MEDCASE:\* (13) Est Accum OMA Cost:\* \*Refer to Unit Summary Sheet of this Report

(14) a. Date, Latest IRC Review: 4/90 b. Review Results:Ongoing c. Number of Subjects Enrolled During Reporting Period: 0\_\_\_\_\_\_ d. Total Number of Subjects Enrolled to Date: 0\_\_\_\_\_\_ e. Note any adverse drug reactions reported to the FDA or sponsor for studies conducted under an FDA-awarded IND. May be continued on a separate sheet, and designated as "(14)e"

(15) Study Objective: To determine whether the addition of cisplatin to doxorubicin offers significant improvement in the frequency of objective response, in the duration of progression-free interval and the length of survival as compared with the administration of doxorubicin alone.

(16) Technical Approach: Patients will be randomized to one of the two regimens and will be treated until the maximum tolerated dose of doxorubicin is reached or until there is progression of disease.

(17) Progress: No FAMC patients enrolled.

(1) Date: 30 Sep 90 (2) Protocol #: 89/355 (3) Status: Ongoing

- (4) Title: Intrperitoneal Administration of Cisplatin (NSC#119875) and Etoposide (VP-16) (NSC #141540) in Patients with Residual Ovarian Carcinoma (Phase II) GOG 102E
- (5) Start Date: 1989 (6) Est Compl Date: 2/91
- (7) Principal Investigator: (8) Facility: FAMC Mark Potter, MAJ, MC

(9) Dept/Svc: OB-GYN

(10) Associate Investigators:

- (11) Key Words: cisplatin etoposide carcinoma
- (12) Accumulative MEDCASE:\* (13) Est Accum OMA Cost:\* \*Refer to Unit Summary Sheet of this Report

(14) a. Date, Latest IRC Review: 4/90 b. Review Results: Ongoing c. Number of Subjects Enrolled During Reporting Period: 0 d. Total Number of Subjects Enrolled to Date: 0

e. Note any adverse drug reactions reported to the FDA or sponsor for studies conducted under an FDA-awarded IND. May be continued on a separate sheet, and designated as "(14)e"

(15) Study Objective: To test the effectiveness of these two drugs used in combination when there has been a partial response to Cisplatin as determined by second-look surgery.

(16) Technical Approach: 200 mgm/M2 of Etoposide and 100 mgm/M2 of Cisplatin every 4 weeks for six doses.

(17) Progress: No patients enrolled at FAMC.



(1) Date: 30 Sep 90 (2) Protocol #: 89/356 (3) Status: Ongoing

(4) Title: Intraperitoneal Administration of Alpha Recombinant Interferon (aIFN) in Residual Ovarian Carcinoma (Phase II) GOG 102F

(5) Start Date: 1989

(6) Est Compl Date: 2/91

(7) Principal Investigator: (8) Facility: FAMC Mark Potter, MAJ, MC

(9) Dept/Svc: OB-GYN

(10) Associate Investigators:

(11) Key Words: Interferon carcinoma

(12) Accumulative MEDCASE:\* (13) Est Accum OMA Cost:\*
 \*Refer to Unit Summary Sheet of this Report

(14) a. Date, Latest IRC Review: 4/90 b. Review Results: Ongoing c. Number of Subjects Enrolled During Reporting Period: 0

d. Total Number of Subjects Enrolled to Date: \_\_\_\_\_0 e. Note any adverse drug reactions reported to the FDA or sponsor for studies conducted under an FDA-awarded IND. May be continued on a separate sheet, and designated as "(14)e"

(15) Study Objective: To test the effectiveness of this agent when it is administered directly into the area where the tumor is localized when there has been a partial response to Cisplatin.

(16) Technical Approach: 50x106 units of Interferon administered IP in 250ml NS after 1750 ml dialysate solution is given IP via the IP catheter. Therapy is given weekly for 12 weeks.

(17) Progress: No patients enrolled at FAMC.

Publications and Presentations: None



(1) Date: 30 Sep 90 (2) Protocol #: 90/350 (3) Status: Ongoing

(4) Title: Ifosfamide and the Uroprotector Mesna, with or without Cisplatin, in Patients with Advanced or Recurrent Mixed Mesodermal Tumors of the Uterus

GOG 108

(5) Start Date: 1990 (6) Est Compl Date: 10/93

(7) Principal Investigator: (8) Facility: FAMC Mark Potter, MAJ, MC

(9) Dept/Svc: OB/GYN (10) Associate Investigators:

(11) Key Words:

(12) Accumulative MEDCASE:\* (13) Est Accum OMA Cost:\* \*Refer to Unit Summary Sheet of this Report

(14) a. Date, Latest IRC Review: \_\_\_\_\_b. Review Results: \_\_\_\_\_ c. Number of Subjects Enrolled During Reporting Period: \_\_\_\_0 d. Total Number of Subjects Enrolled to Date: \_\_\_\_\_0 e. Note any adverse drug reactions reported to the FDA or sponsor for studies conducted under an FDA-awarded IND. May be continued on a separate sheet, and designated as "(14)e"

(15) Study Objective: To participate in the GOG protocol in the study of cancer.

(16) Technical Approach: See protocol.

(17) Progress: New study, not yet open.

(1) Date: 30 Sep 90 (2) Protocol #: 90/351 (3) Status: Ongoing

(4) Title: A Comparison of 5-FU Infusion and Bolus Cisplatin as an Adjunct to Radiation Therapy vs Radiation Therapy Alone in Selected Patients with Stage 1A-2, 1B or 2A Carcinoma of the Cervix Following Radical Hysterctomy and Node Dissection

GOG 109

(5) Start Date: 1990 (6) Est Compl Date: Unknown

(7) Principal Investigator: (8) Facility: FAMC Mark E. Potter, MAJ, MC

(9) Dept/Svc: GYN-ONC Svc (10) Associate Investigators:

(11) Key Words:

(12) Accumulative MEDCASE:\* (13) Est Accum OMA Cost:\*
 \*Refer to Unit Summary Sheet of this Report

(14) a. Date, Latest IRC Review: \_\_\_\_\_b. Review Results:\_\_\_\_\_c. Number of Subjects Enrolled During Reporting Period: \_\_\_\_\_0\_\_\_\_d. Total Number of Subjects Enrolled to Date: \_\_\_\_\_\_0\_\_\_\_e. Note any adverse drug reactions reported to the FDA or sponsor for studies conducted under an FDA-awarded IND. May be continued on a separate sheet, and designated as "(14)e"

(15) Study Objective: To participate in teh GOG protocol in the study of Cancer.

(16) Technical Approach: See protocol.

(17) Progress: New study, not yet open.

Publications and Presentations: None.

FAMC A.P.R. (RCS MED 300) Detail Summary Sheet (HSCR 40-23 as amended) (2) Protocol #: 90/352 (3) Status: Ongoing 30 Sep 90 Date: (1)Title: A Phase II Trial of Didemnin B in Patients with Advanced (4)Pelvic Malignancies GOG #26EE (6) Est Compl Date: (5) Start Date: 1990 Unknown (8) Facility: FAMC (7) Principal Investigator: Mark E. Potter, MAJ, MC (10) Associate Investigators: Dept/Svc: GYN-ONC SVC (9) (11) Key Words: Accumulative MEDCASE:\* (12) (13) Est Accum OMA Cost:\* \*Refer to Unit Summary Sheet of this Report \_\_\_\_\_ a. Date, Latest IRC Review: b. Review Results: (14) c. Number of Subjects Enrolled During Reporting Period: \_\_\_\_0 d. Total Number of Subjects Enrolled to Date: 0 Note any adverse drug reactions reported to the FDA or sponsor for e. studies conducted under an FDA-awarde IND. May be continued on a separate sneet, and designated as "(14)." Study Objective: To participate in the GOG protocol in the study (15) of cancer. Technical Approach: See protocol. (16) (17) Progress: Ongoing, no patients.

- (1) Date: 30 Sep 90 (2) Protocol #: 90/353 (3) Status: Ongoing
- (4) Title: A Phase II Trial of Fazarabine in Patients with Advanced/Recurrent Pelvic Malignancies GOG 26GG

(5) Start Date: 1990 (6) Est Compl Date: Undetermined

- (7) Principal Investigator: (8) Facility: FAMC Mark E. Potter, MAJ, MC
- (9) Dept/Svc: GYN-ONC Svc (10) Associate Investigators:

(11) Key Words:

(12) Accumulative MEDCASE:\* (13) Est Accum OMA Cost:\*
 \*Refer to Unit Summary Sheet of this Report

(14) a. Date, Latest IRC Review: \_\_\_\_\_b. Review Results: \_\_\_\_\_ c. Number of Subjects Enrolled During Reporting Period: \_\_\_\_\_0 d. Total Number of Subjects Enrolled to Date: \_\_\_\_\_0 e. Note any adverse drug reactions reported to the FDA or sponsor for studies conducted under an FDA-awarded IND. May be continued on a separate sheet, and designated as "(14)e"

(15) Study Objective: To participate in the GOG protocol in the study of carcer.

(16) Technical Approach: See protocol.

(17) Progress: Ongoing, no patients.

Publications and Presentations: None.

FAMC	A.P.R. (RCS MED 300) Detail Summary Sheet (HSCR 40-23 as amended)
(1)	Date: 30 Sep 90 (2) Protocol #: 90/354 (3) Status: Ongoing
(4)	Title: A Phase II Trial of 5-Fluorouracil and Leucovorin in Advanced Metastatic or Recurrent Pelvic Malignancies
	GOG #26HH
(5)	Start Date: 1990 (6) Est Compl Date: Undetermined
(7)	Principal Investigator: (8) Facility: FAMC Mark E. Potter, MAJ, MC
	Dept/Svc: GYN-ONC Svc (10) Associate stigators: Key Words:
(12)	Accumulative MEDCASE:* (13) Est Accum OMA Cost:*
	*Refer to Unit Summary Sheet of this Report
d. 7 e. 1 stud:	a. Date, Latest IRC Review:b. Review Results: Number of Subjects Enrolled During Reporting Period:0 Total Number of Subjects Enrolled to Date:0 Note any adverse drug reactions reported to the FDA or sponsor for ies conducted under an FDA-awarded IND. May be continued on a rate sheet, and designated as "(14)e"
	Study Objective: To participate in the GOG protocol in the study ancer.
(16)	Technical Approach: See protocol.
(17)	Progress: New study, no patients.

Publications and Presentations: None.

FAMC A.P.R. (RCS MED 300) Detail Summary Sheet (HSCR 40-23 as amended) (2) Protocol #: 90/355 (3) Status: Ongoing (1)Date: 30 Sep 90 Intraperitoneal Administration of Cisplatin (NSC#119875) (4) Title: and Thiotepa in Residual Ovarian Carcinoma GOG 102G (6) Est Compl Date: Unknown Start Date: 1990 (5) (7) Principal Investigator: (8) Facility: FAMC Mark E. Potter, MAJ, MC

(9) Dept/Svc: GYN-ONC Svc (10) Associate Investigators:

(11) Key Words:

(12) Accumulative MEDCASE:\* (13) Est Accum OMA Cost:\* \*Refer to Unit Summary Sheet of this Report

(14) a. Date, Latest IRC Review: \_\_\_\_\_b. Review Results: \_\_\_\_\_ c. Number of Subjects Enrolled During Reporting Period: \_\_\_\_0 d. Total Number of Subjects Enrolled to Date: \_\_\_\_\_0 e. Note any adverse drug reactions reported to the FDA or sponsor for studies conducted under an FDA-awarded IND. May be continued on a separate sheet, and designated as "(14)e"

(15) Study Objective: To participate in the GOG protocol in the study of cancer.

(16) Technical Approach: See protocol.

(17) Progress: New study not yet started.

Publications and Presentations: None.

(1) Date: 30 Sep 90 (2) Protocol #: 90/356 (3) Status: Ongoing

(4) Title: A Phase III Randomized Study of Cyclophosphamide (NSC#26271) and Cisplatin (NSC#19875) Versus Taxol (NSC#125973) and Cisplatin (NSC#119875) in patients with Suboptimal Stage III and Stage IV Epithelial Ovarian Carcinoma

GOG 111

(5) Start Date: 1990 (6) st Compl Date: Unknown

Facilit, FAMC

(7) Principal Investigator: (8) Mark E. Potter, MAJ, MC

(9) Dept/Svc: GYN-ONC Svc (10) Associate Investigators:

(11) Key Words:

(12) Accumulative MEDCASE:\* (13) Est Accum OMA Cost:\*
 \*Refer to Unit Summary Sheet of this Report

(14) a. Date, Latest IRC Review: \_\_\_\_\_b. Review Results: \_\_\_\_\_ c. Number of Subjects Enrolled During Reporting Period: \_\_\_\_\_0\_\_\_ d. Total Number of Subjects Enrolled to Date: \_\_\_\_\_0\_\_\_ e. Note any adverse drug reactions reported to the FDA or sponsor for studies conducted Under an FDA-awarded IND. May be continued on a separate sheet, and designated as "(14)e"

(15) Study Objective: To participate in the GOG protocol in the study of cancer.

(16) Technical Approach: See protocol.

(17) Progress: New study, no patients.

## DEPARTMENT OF PEDIATRICS

(1) Date: 30 Sep 90 (2) Protocol #: 78/40X-001 (3) Status: Ongoing

(4) Title: Use of Laboratory Animals (Cats) to Teach Medical Skills

(5) Start Date:

(6) Est Compl Date:

John P. Kinsella, MAJ, MC

(7) Principal Investigator: (8) Facility: FAMC Beverly A. Anderson, MAJ, MC

(9) Dept of Pediatrics (10) Associate Investigators

(11) Key Words:

(12) Accumulative MEDCASE:\* (13) Est Accum OMA Cost:\* \*Refer to Unit Summary Sheet of this Report.

(14) a. Date, Latest IRC Review: \_\_\_\_\_\_ b. Review Results: \_\_\_\_\_\_ c. Number of Subjects Enrolled During Reporting Period: \_\_\_\_\_\_2 d. Total Number of Subjects Enrolled to Date: \_\_\_\_\_\_10 e. Note any adverse drug reactions reported to the FDA or sponsor for studying under an FDA-awarded IND. May be continued on a separate sheet, and designated as "(14)e".

(15) Study Objective: Teaching protocol.

(16) Technical Approach: See protocol.

(17) Progress: Annual laboratory exercise continues to be successful in teaching intubation/chest tube placement skills to Pediatric House Officers. This remains an excellent model for teaching skills.

Publications and Presentations: None

(1) Date: 30 Sep 90 (2) Protocol #: 82/403 (3) Status: Ongoing

(4) Title: Rare Tumor Protocol for Childhood Solid Tumor Malignancies, Ancillary POG 7799

(5) Start Date: (6) Est Compl Date:

(7) Principal Investigator: (8) Facility: FAMCAskold D. Mosijczuk, COL, MC

(9) Dept of Pediatrics(10) Associate Investigators(11) Key Words:<br/>drug therapyThomas Carter, COL, MC<br/>Jeffrey Clark, COL, MC<br/>Randal Henderson, MAJ, MC

(12) Accumulative MEDCASE:\* (13) Est Accum OMA Cost:\* \*Refer to Unit Summary Sheet of this Report.

(14) a. Date, Latest IRC Review: \_\_\_\_\_\_ b. Review Results: \_\_\_\_\_\_ c. Number of Subjects Enrolled During Reporting Period: \_\_\_\_\_\_0\_\_\_\_ d. Total Number of Subjects Enrolled to Date: \_\_\_\_\_2 e. Note any adverse drug reactions reported to the FDA or sponsor for studying under an FDA-awarded IND. May be continued on a separate sheet, and designated as "(14)e".

(15) Study Objective: To participate in the POG protocol in the study of pediatric malignancies.

(16) Technical Approach: See protocol

(17) Progress: Two patients have been registered at FAMC, one pt. with superficial melanoma of the eye is continuing to do well, in complete remission. The other patient, a newborn with metastatic undifferentiated sarcoma of the face has died. The study remains open for new patient entry.

 $\overline{(1)}$ Date: 30 Sep 90 (2) Protocol #: 82/414 (3) Status: Ongoing Title: NWTS Long Term Follow-Up Study: A Non-therapeutic Study (4) POG 8158 (5) Start Date: (6) Est Compl Date: (8) Facility: FAMC (7) Principal Investigator: Askold Mosijczuk, COL, MC (9) Dept/Svc: Pediatrics (10) Associate Investigators (11) Key Words: drug therapy (12) Accumulative MEDCASE:\* (13) Est Accum OMA Cost:\* \*Refer to Unit Summary Sheet of this Report. (14) a. Date, Latest IRC Review: b. Review Results: c. Number of Subjects Enrolled During Reporting Period: 0 d. Total Number of Subjects Enrolled to Date: 0 e. Note any adverse drug reactions reported to the FDA or sponsor for studies conducted under an FDA-awarded IND. May be continued on a separate sheet, and designated as "(14)e".

FAMC A.P.R. (RCS MED 300) Detail Summary Sheet (HSCR 40-23 as amended)

(15) Study Objective: The objective is to participate in the P group in the study of pediatric malignancies.

(16) Technical Approach: See Protocol

(17) Progress: No patients have been entered at Fitzsimons, the study remains open to new patient registrations.

Publications and Presentations: None

FAMC A.P.R. (RCS MED 300) Detail Summary Sheet (HSCR 40-23 as amended) (2) Protocol #: 82/420 (3) Status: Ongoing 30 Sep 90 (1)Date: Title: Intergroup Rhabdomyosarcoma Study III (4) POG 8451 (5) Start Date: (6) Est Compl Date: (8) Facility: (7) Principal Investigator: FAMC Askold Mosijczuk, COL, MC (10) Associate Investigators (9) Dept/Svc: Fediatrics Dr. Clark (11) Key Words: Dr. Reddy Dr. Henderson drug therapy Dr. Bodlien (12) Accumulative MEDCASE:\* (13) Est Accum OMA Cost:\* \*Refer to Unit Summary Sheet of this Report. (14) a. Date, Latest IRC Review: b. Review Results: c. Number of Subjects Enrolled During Reporting Period: \_\_\_0 d. Total Number of Subjects Enrolled to Date: 4 e. Note any adverse drug reactions reported to the FDA or sponsor for studies conducted under an FDA-awarded IND. May be continued on a separate sheet, and designated as "(14)e". (15) Study Objective: The objective is to participate in the POG group in the study of pediatric malignancies. (16) Technical Approach: See Protocol (17) Progress: Four patients have been entered at FAMC. The first patient has relapsed with metatastic disease after having completed the prescribed two years of chemotherapy and has died. Another patient, who entered in 1987 achieved complete remission status of his undifferentiated sarcoma of the pelvis region, but has subsequently died

differentiated sarcoma of the pelvis region, but has subsequently died of overwhelming sepsis as a result of severe myelosuppression from chemotherapy; another patient entered in October 1986 had pulmonary metastases of chest and died on 10 July 1990. The other patient who was entered in 1988 with nasopharyngeal rhabdomyosarcoma is currently in complete remission status having completed chemotherapy. The study remains open to new patient entry.

(1) Date: 30 Sep 90 (2) Protocol #: 83/401 (3) Status: Terminated

(4) Title: Prevalence of Endometriosis Externa in Adolescent Women Complaining of Severe Dysmenorrhea

(5) Start Date: 1983

(6) Est Compl Date:

(7) Principal Investigator: (8) Facility: FAMC David W. Wells, COL, MC

(9) Dept of Pediatrics

(10) Associate Investigators

- (11) Key Words: endometriosis dysmenorrhea
- (12) Accumulative MEDCASE:\* (13) Est Accum OMA Cost:\* \*Refer to Unit Summary Sheet of this Report.

(14) a. Date, Latest IRC Review: \_\_\_\_\_\_ b. Review Results: \_\_\_\_\_\_ c. Number of Subjects Enrolled During Reporting Period: \_\_\_\_\_\_ d. Total Number of Subjects Enrolled to Date: 622

e. Note any adverse drug reactions reported to the FDA or sponsor for studying under an FDA-awarded IND. May be continued on a separate sheet, and designated as "(14)e". None

(15) Study Objective: An epidemiologic survey of young women will document the prevalence of symptomatic endometriosis externa in a middle class primary care population of adolescent women complaining of dysmenorrhea. This prevalent figure will tell the health care provider how alert he has to be to this condition.

(16) Technical Approach: This retrospective stage of epidemiologic survey is designed to isolate by questionnaire those young women who might have endometriosis and subject them to laparoscopy.

(17) Progress: No progress has been made on this protocol since the departure of the original principal investigator.

FAMC A.P.R. (RCS MED 300) Detail Summary Sheet (HSCR 40-23 as amended)
(1) Date: 30 Sep 90 (2) Protocol #: 86/403 (3) Status: Completed
(4) Title: Prophylactic Intravenous Immunoglobulin for Infections in High Risk Neonates
(5) Start Date: March 86 (6) Est Compl Date: 1989
<pre>(7) Principal Investigator: (8) Facility: FAMC C. Gilbert Frank, LTC, MC</pre>
(9) Dept of Pediatrics (10) Associate Investigators Beverly A. Anderson, MAJ, MC
(11) Key Words: high risk neonates prophylactic IVIG
<pre>(12) Accumulative MEDCASE:* (13) Est Accum OMA Cost:*  *Refer to Unit Summary Sheet of this Report.</pre>
<pre>(14) a. Date, Latest IRC Review:b. Review Results: c. Number of Subjects Enrolled During Reporting Period:1 d. Total Number of Subjects Enrolled to Date:4423 e. Note any adverse drug reactions reported to the FDA or sponsor for studying under an FDA-awarded IND. May be continued on a separate sheet, and designated as "(14)e".</pre>
(15) Study Objective: To evaluate in a double blind manner the effectiveness compared to an albumin placebo of IVIG preventing infectious disease and/or reducing morbidity and mortality in the high risk neonate.
(16) Technical Approach: <_2,000g,<_34 wks gestation are eligible for the study. Routine evaluations and therapy will be given as necessary to all infants. IgG antibody titers will be drawn pre and post infusion as well as at 1,2, and 8 weeks. The incidence of infection as well as mortality and morbidity will be evaluated.
(17) Progress: An FDA advisory panel reviewed study data and recommeded conclusion of the study and analysis and publication of results. Data collection was completed in July 1989 and additionnal study material returned to Sandoz per protocol. Study presently in evaluation stage.
Publications and Presentations: Prophylactic Intravenous Immunoglobulin

Publications and Presentations: Prophylactic Intravenous Immunoglobulin (IVIG) in High Risk Neonates. Presented. 16th Aspen Conferece on Perinatal Research (ACPR) Aspen, CO July, 1987.





CONTINUATION SHEET, FY 90, ANNUAL PROGRESS REPORT Proto. No. 86/403

Abstracts and presentations "Intravenous Immunoglobulin Therapy of Neonatal Sepsis" and "Intravenous Immunoglobulin Prophylaxis of Late-Onset Septicemia in Neonates", Society for Pediatric Research meeting, Anaheim, CA, May 90.

(1)	Date: 30 Sep 90 (2) Protoc	ol #: 86/408 (3) Status: Ongoing
(4)	Title: Laboratory Classific Childhood (ALinC 14C POG 8600	ation in Acute Lymphoid Leukemia of ) Phase III
(5)	Start Date:	(6) Est Compl Date:
(7)	Principal Investigator: Askold Mosijczuk, COL, MC	(8) Facility: FAMC
(9)	Dept of Pediatrics	(10) Associate Investigators Dr. Reddy
(11)	Key Words:	Dr. Bodlien

drug therapy

Dr. Henderson

(12) Accumulative MEDCASE:\* (13) Est Accum OMA Cost:\*
 \*Refer to Unit Summary Sheet of this Report.

(14) a. Date, Latest IRC Review: \_\_\_\_\_\_b. Review Results: \_\_\_\_\_\_ c. Number of Subjects Enrolled During Reporting Period: \_\_\_\_\_\_ d. Total Number of Subjects Enrolled to Date: \_\_\_\_\_\_\_8 e. Note any adverse drug reactions reported to the FDA or sponsor for studying under an FDA-awarded IND. May be continued on a separate sheet, and designated as "(14)e".

(15) Study Objective: To participate in the POG protocol in the study of pediatric malignancies.

(16) Technical Approach: See Protocol

(17) Progress: During the past fiscal year, two new patients have been entered on study. Eight patients at FAMC are on this study. One of those patients was entered at Walter Reed and transferred here. Another patient was entered at Keesler AFB, transferred here and subsequently transferred to Prince Charles Hospital in Salt Lake City, Ut. Since this is a laboratory classification study, there is no toxicity. The study is onging and is open to new pt. entry. One of the patients (MP) entered on study one year ago has a unique ALL phenotype. The patient has markers of T-cell ALL as well as being Philadelphia chromosome positive. This is a new finding in the protocol and in the Pediatric Oncology Group. The study is ongoing and is open to new patient entry.

(1) Date: 30 Sep 90 (2) Protocol #: 86/410 (3) Status: Ongoing

(4) Title: ALinC #14: Evaluation of Treatment Regimens in Acute Lymphoid Leukemia of Childhood (ALinC#14) - A Pediatric Oncology Group Phase III Study POG 8602

(5) Start Date: (6) Est Compl Date:

(7) Principal Investigator: Askold Mosijczuk, COL, MC (8) Facility: FAMC

(9) Dept of Pediatrics	(10) Associate Investigators
	Dr. Reddy
(11) Key Words:	Dr. Boulien
drug therapy	Dr. Henderson

(12) Accumulative MEDCASE:\* (13) Est Accum OMA Cost:\*
 \*Refer to Unit Summary Sheet of this Report.

(14) a. Date, Latest IRC Review: \_\_\_\_\_\_ b. Review Results: \_\_\_\_\_\_ c. Number of Subjects Enrolled During Reporting Period: \_\_\_\_3\_\_\_\_ d. Total Number of Subjects Enrolled to Date: \_\_\_\_\_\_8 e. Note any adverse drug reactions reported to the FDA or sponsor for studying under an FDA-awarded IND. May be continued on a separate sheet, and designated as "(14)e".

(15) Study Objective: To participate in the POG protocol in the study of pediatric malignancies.

(16) Technical Approach: See Protocol

(17) Progress: There are currently eight patients on this study. One of the 8 patients on study was entered at Walter Reed and transferred to FAMC. This patient has subsequently transferred to Roswell Park Memorial Institute in Buffalo, New York. Another patient was entered at Keesler AFB, transferred here and recently transferred to Prince Responsibility for POG data will remain with Dr. Charles Hospital. Mosijczuk. A previous patient diagnosed at FAMC has subsequently been transferred to Travis Air Force Base and continues on protocol with information being related periodically to principal investigator at Fitzsimons. Significant toxicity in two of the 8 patients has included severe myelosuppression, septicemia in one patient, secondary to high-dose Methotrexate and high-dose Ara-C chemotherapy as per protocol. Otherwise, patients are tolerating therapy well and all remain in complete remission status, some having completed treatment. The study remains open for new patient entry.

FAMC	A.P.R.	(RCS	MED 3	00) De	tail	Summa	ry Sł	neet	(HS	CR	40-23	3 as	amended)
(1)	Date:	30 S	ep 90	(2)	Prot	ocol #	: 87	/401		(3)	Stat	us:	Ongoing
(4)	Title:	I,		nd II	TA Ho	dgkins	Dis	ease	in	Pec	liatr		of Stages Patients,
	POG 862				JUTOG	y GIU	ip rii	ase	111	500	luy		
(5)	Start Da	ate:				(6)	Est	Com	ipl I	Date	2:		
(7)	Principa Askold I					• •	Fac	ilit	у:	FAN	1C		
(9)	Dept/Svo	c: PE	D/Hema	/Onco		(10	•	soci . Re		Inv	vesti	gato	ors
(11)	Key Wor drug th		У				Dr	Bo He	dlie		ı		

(12) Accumulative MEDCASE:\* (13) Est Accum OMA Cost:\*
 \*Refer to Unit Summary Sheet of this Report.

(14) a. Date, Latest IRC Review: \_\_\_\_\_\_ b. Review Results: \_\_\_\_\_\_ c. Number of Subjects Enrolled During Reporting Period: \_\_\_\_\_\_ d. Total Number of Subjects Enrolled to Date: \_\_\_\_\_\_1 e. Note any adverse drug reactions reported to the FDA or sponsor for studies conducted under an FDA-awarded IND. May be continued on a separate sheet, and designated as "(14)e".

(15) Study Objective: The objective is to participate in the POG group in the study of pediatric malignancies.

(16) Technical Approach: See Protocol

(17) Progress: One patient has been entered at FAMC. The patient achieved complete remission status and is currently doing well, having completed all therapy as per protocol. No unusual toxicities have been encountered. The study remains open to new patient entry.

FAMC A.P.R. (RCS MED 300) Detail Summary Sheet (HSCR 40-23 as amended) 30 Sep 90 (2) Protocol #: 87/403 (3) Status: Completed (1)Date: Randomized Phase II Study of Carboplatin (CBCDA) vs. (4)Title: CHIP in Treatment of Children with Progressive or Recurrent Brain Tumor POG 8638 (5) Start Date: (6) Est Compl Date: (7) Principal Investigator: (8) Facility: FAMC Askold D. Mosijczuk, COL, MC (9) Dept/Svc: PED/Hema/Oncol (10) Associate Investigators Dr. Carter (11) Key Words: Dr. REddy drug therapy Dr. Bodlien

(12) Accumulative MEDCASE:\* (13) Est Accum OMA Cost:\*
 \*Refer to Unit Summary Sheet of this Report.

(14) a. Date, Latest IRC Review: \_\_\_\_\_\_ b. Review Results: \_\_\_\_\_\_ c. Number of Subjects Enrolled During Reporting Period: \_\_\_\_\_\_ d. Total Number of Subjects Enrolled to Date: \_\_\_\_\_\_ e. Note any adverse drug reactions reported to the FDA or sponsor for studies conducted under an FDA-awarded IND. May be continued on a separate sheet, and designated as "(14)e".

(15) Study Objective: The objective is to participate in the POG group in the study of pediatric malignancies.

(16) Technical Approach: See Protocol

(17) Progress: One patient, a 14-year-old girl with recurrent pon-tine glioma was entered on this study in November of 1986. The patient is currently off chemotherapy, doing well with stable disease. Toxicity has been limited to moderate myelosuppression. The study is closed to new patient entry.

Publications and Presentations: None

(1)	Date:	30 Sep 90 (2) Pr	rotocol #: 87/404 (3) Status: Ongoing
(4)	Title:	-	nood Soft Tissue Sarcomas (STS) Other rcoma and Its Variants, A Pediatric nase III Study
	POG 865	<b>3 -</b>	<b>_</b>
(5)	Start Da	ate:	(6) Est Compl Date:
(7)		al Investigator: D. Mosijczuk, COL,	(8) Facility: FAMC MC
(9)	Dept/Svo	c: PED/Hema/Oncol	(10) Associate Investigators Dr. Clark
(11)	) Key Wor drug th		Dr. Reddy Dr. Bodlien

(12) Accumulative MEDCASE:\* (13) Est Accum OMA Cost:\*
 \*Refer to Unit Summary Sheet of this Report.

(14) a. Date, Latest IRC Review: \_\_\_\_\_\_b. Review Results: \_\_\_\_\_\_ c. Number of Subjects Enrolled During Reporting Period: \_\_\_\_\_\_ d. Total Number of Subjects Enrolled to Date: \_\_\_\_\_\_ e. Note any adverse drug reactions reported to the FDA or sponsor for studies conducted under an FDA-awarded IND. May be continued on a separate sheet, and designated as "(14)e".

(15) Study Objective: The objective is to participate in the POG group in the study of pediatric malignancies.

(16) Technical Approach: See Protocol

(17) Progress: No patients have been entered at Fitzsimons. The study remains open to new patient entry.

(1) Date: 30 Sep 90 (2) Protocol #: 87/405 (3) Status: Completed

(4) Title: Front Loading Chemotherapy in Children with Increased Risk Medulloblastoma POG 8695

(8) Facility:

FAMC

(5) Start Date: (6) Est Compl Date:

(7) Principal Investigator: Askold D. Mosijczuk, COL, MC

(9) Dept/Svc: PED/Hema/Oncol (10) Associate Investigators
 Dr. Carter
 Dr. Reddy
 drug therapy
 Dr. Bodlien
 Dr. Henderson

(12) Accumulative MEDCASE:\* (13) Est Accum OMA Cost:\*
 \*Refer to Unit Summary Sheet of this Report.

(14) a. Date, Latest IRC Review: \_\_\_\_\_\_ b. Review Results: \_\_\_\_\_\_ c. Number of Subjects Enrolled During Reporting Period: \_\_\_\_\_\_ d. Total Number of Subjects Enrolled to Date: \_\_\_\_\_\_1 e. Note any adverse drug reactions reported to the FDA or sponsor for studies conducted under an FDA-awarded IND. M / be continued on a separate sheet, and designated as "(14)e".

(15) Study Objective: The objective is to participate in the POG group in the study of pediatric malignancies.

(16) Technical Approach: See Protocol

(17) Progress: One patient was entered at FAMC in April of 1987. The patient suffered severe grade IV myelosuppression secondary to the highdose Cyclophosphamide as per protocol but recovered. However, during subsequent radiation therapy, the patient developed severe bone marrow hypoplasia lasting for two months but eventually recovered and refused further radiation therapy. He is currently off study, and is alive with recurrent tumor. Nationally, 39 patients have been entered on protocol. 30 patients are evaluable for response. Of these, the following post chemotherapy responses have been documented prior to radiation therapy: CR 10 patients, PR 5 patients, SD (stable disease) 17 patients, progressive disease 4 patients. Most important toxicity has been severe myelosuppression due to the high dose Cyclophosphamide which is expected. Although there have been 2-3 week delays in radiation therapy because of the myelosuppression, most patients have been able to complete chemotherapy and radiation as intended. The study is closed to new patient entry.

CONTINUATION SHEET, FY 90, ANNUAL PROGRESS REPORT Protocol #87/405

Publications and Presentations:

Dr. Mosijczuk presented an update on the status of the study at the Annual UCHSC Pediatric Hematolgoy Seminar in Aspen, Colorado on March 31, 1989.

Dr. Mosijczuk presented an update on the status of the study at the Semi-annual Pediatric Cncology Group Meeting in Clearwater, Florida, April 1989.

Dr. Mosijczuk presented a poster abstract of the protocol results at the Internatinal Pediatric Neuro-Oncology meeting in Seattle, Washington on 2 June 1989.

Dr. Mosijczuk presented an update on the study at the semi-annual Pediatric Oncology Meeting, Orland, FL, April 1990.



(1) Date: 30 Sep 90 (2) Protocol #: 87/406 (3) Status: Completed

(4) Title: Effects of Oral Contraceptive Agents on Coagulation Parameters in the Adolescent Patient

(5) Start Date:

(6) Est Compl Date:

(8) Facility: FAMC

 (7) Principal Investigator: Patrice T. Gaspard, MAJ, MC
 Vishnu Reddy, LTC, MC
 Judy Barber, DAC
 Patricia Rush, DAC

(9) Dept/Svc: PED/Adolescent Med. (10) Associate Investigators

- (11) Key Words: oral contraceptive agents thromboembolic disorders clotting factors
- (12) Accumulative MEDCASE:\* (13) Est Accum OMA Cost:\*
   \*Refer to Unit Summary Sheet of this Report.

(15) Study Objective: To assess if the newer oral contraceptive agents used today have effects on the levels of clotting factors in adolescent patients (specifically Factor VIII, PT, PTT, fibrinogen, Antithromb III, and protein C).

(16) Technical Approach: Patients have the above studies measured at baseline, then 3 months, 6 months and one year after being on oral contraceptives.

(17) Progress: Currently in process of analyzing data on computer patients to assess any trends. Following patients already enrolled but not entering any new patients until stats on current patients are analyzed. Statistics revealed difference between smokers and nonsmokers in SATT III and fibrinogen. Completed study.

Publications and Presentations: Presented but not published.

FAMC A.P.R. (RCS MED 300) Detail Summary Sheet (HSCR 40-23 as amended) (2) Protocol #: 87/408 30 Sep 90 (3) Status: Terminated (1)Date: Efficacy of Prophylactic Anti-Migraine Therapy in the (4) Title: Adolescent Therapy Patient - A Double Blinded Study (5) Start Date: (6) Est Compl Date: (8) Facility: (7) Principal Investigator: FAMC Sharon Freeman, LTC, MC (9) Dept/Svc: PED/Adolescent Med. (10) Associate Investigators MAJ Miller, MD (11) Key Words: LTC Dorsett, MD migraine headaches Michael G. Schaffrinna, CPT, MC verapamil (12) Accumulative MEDCASE:\* (13) Est Accum OMA Cost:\* \*Refer to Unit Summary Sheet of this Report. (14) a. Date, Latest IRC Review: 6/90 b. Review Results: Terminated c. Number of Subjects Enrolled During Reporting Period: d. Total Number of Subjects Enrolled to Date: e. Note any adverse drug reactions reported to the FDA or sponsor for studies conducted under an FDA-awarded IND. May be continued on a separate sheet, and designated as "(14)e". (15) Study Objective: Determine efficacy of prophylactic verapamil in a double blinded study in adolescent migraine sufferers. At the same time this study would establish a per kilogram dose for younger adolescents. (16) Technical Approach: Patients will be evaluated at entry for the diagnosis of migraine headaches with a frequency per history of at least two events per month. Presence of organic disease will be evaluated via physical and laboratory evaluation. If no contraindications to verapamil exist then enrollment will occur. Over the next two months no medications will be given. The patient will see two different neurologists who will again evaluate them and fill out an interval history sheet. If both concur with the diagnosis, the patient will be randomly assigned by the pediatric pharmacy to receive either verapamil or placebo for two months. The patient will be seen every month for evaluation of therapy. At the end of two months, they will have a 7 day washout period. Then they will take the counterpart placebo or verapamil depending on which they were initially assigned. They will again take the drug for two months at which time the study will be completed.

(17) Progress: No progress was made due to inability to obtain the placebo. No publications or presentations.



FAMC	A.P.R.	(RCS	MED 3	00) De	tail	Summar	y Shee	t (H	SCR 4	0-23	as a	mende	∋d)
(1)	Date:	30 S	ep 90	(2)	Proto	col #:	88/40	00	(3) S <sup>.</sup>	tatus	: On	going	1
(4)	Title:		ell#3 Study		- 10	A Pedi	atric	Onco	ology	Grou	p Ph	ase	
	POG 870	04											
(5) \$	Start Da	ate:	Dec 19	87		(6)	Est Co	ompl	Date	: 199	0		
	Principa Askold I					(8)	Facil	ity:	FAM	c			<b></b>
(9) I	Dept/Svo	c: Pe	diatri	cs		(10)	Assoc: B. Vis						
(11)	Key Won T cell						Randa John 1	l Her	nders	on, M	ΙΑĴ,	MC	
	Accumu: Refer								n OMA	Cost	:*		·
c. Nu d. To e. No studi	a. Date umber o otal Nun ote any ies cond cate she	of Sub mber adve ducte	ojects of Sub erse di d unde	Enrol jects rug re r an 1	led D Enrol actio FDA-av	ouring lled to ns rep warded	Report D Date orted IND.	ting : to t	Peri	od: 1 DA or	spo	nsor	for

(15) Study Objective: To participate in the POG protocol in the study of pediatric malignancies.

(16) Technical Approach: See protocol

(17) Progress: The one patient entered at FAMC (MP) is an eight-yearold girl who presented with an extremely high white count at diagnosis (852,000) and was found to have T-cell ALL. The patient responded well to initial leukophoresis and chemotherapy according to protocol. She relapsed 8 months from diagnosis and died. Toxicity has been the expected severe myelosuppression. The study remains open for new patient entry.

Publications and Presentations: None

·	Summary Sheet (HSCR 40-23 as amended)
(1) Date: 30 Sep 90 (2) Proto	col #: 88/401 (3) Status: Completed
(4) Title: Stage D NBL #3: Trea in Children > 365 Day	atment of Stage D Neuroblastoma ys at Diagnosis
POG 8741/42	
5) Start Date: Dec 1987	(6) Est Compl Date: 1990
<ul><li>(7) Principal Investigator: Askold D. Mosijczuk, COL, MC</li></ul>	(8) Facility: FAMC
9) Dept/Svc: Pediatrics	(10) Associate Investigators B. Vishnu Reddy, LTC, MC
11) Key Words: treatment of stage D neuroblastoma	Randal Henderson, MAJ, MC John M. Bodlien, CPT, MS Jeffrey R. Clark, COL, MC
(12) Accumulative MEDCASE:* *Refer to Unit Summary Sheet	
(14) a. Date, Latest IRC Review: c. Number of Subjects Enrolled Dur d. Total Number of Subjects Enroll	b. Review Results: ing Reporting Period:

(15) Study Objective: To participate in the POG protocol in the study of pediatric malignancies.

(16) Technical Approach: See protocol

separate sheet, and designated as "(14)e".

(17) Progress: No patients have been entered at FAMC on this study. The study is closed to new patient entry.



(1) Date: 30 Sep 90 (2) Protocol #: 88/402 (3) Status: Ongoing

(4) Title: The Effectiveness of Phase II Agents in Untreated Metastatic Osteosarcoma (MOS) or Unresectable Primary Osteosarcoma vs Previously Treated Recurrent Osteosarcoma POG 8759

(5) Start Date: Dec 1987 (6) Est Compl Date: 1990

(7) Principal Investigator: (8) Facility: FAMC Askold D. Mosijczuk, COL, MC

(9) Dept/Svc: Pediatrics	(10) Associate Investigators
	B. Vishnu Reddy, LTC, MC
(11) Key Words:	David Hahn, LTC, MC
phase II agents in untreated	John M. Bodlien, CPT, MS
or recurrent osteosarcoma	Jeffrey R. Clark, COL, MC

(12) Accumulative MEDCASE:\* (13) Est Accum OMA Cost:\* \*Refer to Unit Summary Sheet of this Report.

(14) a. Date, Latest IRC Review: \_\_\_\_\_\_ b. Review Results: \_\_\_\_\_\_ c. Number of Subjects Enrolled During Reporting Period: \_\_\_\_\_\_ d. Total Number of Subjects Enrolled to Date: \_\_\_\_\_\_ e. Note any adverse drug reactions reported to the FDA or sponsor for studies conducted under an FDA-awarded IND. May be continued on a separate sheet, and designated as "(14)e".

(15) Study Objective: To participate in the POG protocol in the study of pediatric malignancies.

(16) Technical Approach: See protocol

(17) Progress: No patients have been entered at FAMC on this study. The study remains open for patient entry.

FAMC A.P.R. (RCS MED 300) Detail Summary Sheet (HSCR 40-23 as amended) (2) Protocol #: 88/403 (3) Status: Completed Date: 30 Sep 90 (1)(4) Title: Evaluation of Response and Toxicity of Ifosfamide and VP-16-213 in Children with Resistant Malignant Tumors POG 8763 (6) Est Compl Date: 1990 (5) Start Date: Dec 1987 (7) Principal Investigator: (8) Facility: FAMC Askold D. Mosijczuk, COL, MC (9) Dept/Svc: Pediatrics (10) Associate Investigators John M. Bodlien, CPT, MS (11) Key Words: ifosfamide **VP-16** (12) Accumulative MEDCASE:\* (13) Est Accum OMA Cost:\* \*Refer to Unit Summary Sheet of this Report. (14) a. Date, Latest IRC Review: b. Review Results: c. Number of Subjects Enrolled During Reporting Period:\_ d. Total Number of Subjects Enrolled to Date: 1 3

e. Note any adverse drug reactions reported to the FDA or sponsor for studies conducted under an FDA-awarded IND. May be continued on a separate sheet, and designated as "(14)e". ONE PATIENT WAS STARTED ON TREATMENT ACCORDING TO PROTOCOL ON A COMPASSIONATE BASIS FROM THE NCI. HE IS NOT OFFICIALLY ENTERED ON PROTOCOL.

(15) Study Objective: To participate in the POG protocol in the study of pediatric malignancies.

(16) Technical Approach: See protocol

(17) Progress: Three patients have been entered at FAMC on this study. Patient (PA) has had progressive tumors and died. Patient (DS) had recurrent osteosarcoma and showed no response on this study and died. Patient (NO) with recurrent metastatic hepatoblastoma, developed sudden coma after only one dose of Ifosfamide. This was due to a silent cerebral metastasis. Patient recovered and was taken off study. Study recently closed to new patient entry.



(1)	Date:	30 Sep 90	(2) Prot	ocol #	: 88/404	(3) 8	Status:	Ongoing
(4)	Title:		ne vs Amox Therapy o					
(5)	Start Da	ate: 1989		(6)	Est Comp	ol Date	e: 199	91
		al Investig c W. Bruhn,		(8)	Facility	: FAI	1C	
(9)	Dept/Svo	c: Pediatri	cs	(10)	Associat	e Inve	estigat	cors
11)	Key Wor bactere Ceftria Clavula	emia axone						
(12)		lative MEDC to Unit Su			) Est Acc his Repor		A Cost:	: *
(14)		, Latest II Subjects I		ring R	eporting			

(15) Study Objective: To determine if one of the antibiotic regimens used for the emperic therapy of occult bacteremia will be more effective in preventing serious complications.

(16) Technical Approach: See protocol.

(17) Progress: Patient enrollment ongoing, 180 nationwide/2 at FAMC; preliminary data shows both therapies effective.

FAMC	A.P.R.	(RCS	MED 30	00) De	etail S	ummar	y Sheet	(HSC	CR 40	-23 as	amende	ed)
(1)	Date:	30 Se	ep 90	(2)	Protoc	col #	88/405	5A	(3)	Status:	Ongoi	ing
(4)	Title:						in the ilt Rat	Post	-Asp	hyxiate	d	
(5)	Start Da	ate:				(6)	Est Con	npl [	Date:		- <u></u>	
	Principa Kevin J					(8)	Facilit	:y:	FAMC			-
(9)	Dept/Svo	c: Peo	liatri	cs		(10)	Associa	ite I	Inves	tigator	 S	
(11)	Key Wo macromo asphyx:	olecul		sorpt	ion							
(12)	Accumu *Refer						) Est Ac nis Repo		OMA	Cost:*		
c. N d. T e. N stud	a. Date umber of otal Num ote any ies cond rate sho	f Subj nber o adve ducted eet, a	ects H f Subj rse dr l unde and de	Enroll jects rug re r an signa	ed Dur Enrolle action FDA-awa ted as	ing R ed to s rep arded "(14	eporting Date: orted t IND. M )e".	g Per 48 o th May b	riod: 3 e FD be co	A or sp ntinued	onsor on a	
(15)	Study (	Object	ive:	This	protoco	ol wi	ll atter	npt t	o de	monstra	te the	э

(15) Study Objective: This protocol will attempt to demonstrate the mechanism of movement of whole protein macromolecules through small intestinal absorptive cells which have been subjected to an asphyxial injury, as compared to controls.

(16) Technical Approach: No new experimental techniques have been introduced. The animals are still anesthetized and subjected to laparotomy, as previously approved. The intestinal sacs constructed post-removal are now subjected to a new experimental variable. They are being incubated in the same nutrient media as previously described with the addition of a metabolic inhibitor 2.4 dinitrophenol. This will attempt to determine active vs. passive transport.



## CONTINUATION SHEET, FY 90, ANNUAL PROGRESS REPORT Protocol #: 88/405

(17) Progress: To date, 48 animals have been used to expand the N values of both the control and experimental groups. To date, we have data on 16 gut sacs per group. It is very apparent that the experimental groups transport whole protein at a rate three times greater than the control groups. In addition, the metabolic inhibitor experiments preliminarily demonstrate total cessation of transport in both the experimental and control groups suggesting an active transport These findings need to be confirmed in a larger mechanism in both. sample of control and experimental animals as well as by light and electron microscopic evaluation. Once these experiments are completed, the gut sacs need to be then incubated from rats that have been pretreated with therapeutic doses of theophylline. The sacs will then be exposed to the non-absorbable carbohydrate lactulose. No new data for FY 90.

FAMC A.P.R. (RCS MED 300) Detail Summary Sheet (HSCR 40-23 as amended)
(1) Date: 30 Sep 90 (2) Protocol #: 88/408A (3) Status: Ongoing
(4) Title: The Effect of Human/Animal Interaction on Stress Levels During Outpatient Pediatric Oncology Visits
(5) Start Date: (6) Est Compl Date: 1992
<pre>(7) Principal Investigator: (8) Facility: FAMC Mary Woolverton, MSW Terri R. Clark, CPT, VC</pre>
(9) Dept/Svc: Pediatrics (10) Associate Investigators Askold Mosijczuk, COL, MC
(11) Key Words: animal interaction stress reduction
<pre>(12) Accumulative MEDCASE:* (13) Est Accum OMA Cost:*  *Refer to Unit Summary Sheet of this Report.</pre>
<ul> <li>(14) a. Date, Latest IRC Review: 5/90 b. Review Results: Ongoing c. Number of Subjects Enrolled During Reporting Period:</li> <li>d. Total Number of Subjects Enrolled to Date: 12</li> <li>e. Note any adverse drug reactions reported to the FDA or sponsor for studies conducted under an FDA-awarded IND. May be continued on a separate sheet, and designated as "(14)e".</li> </ul>
(15) Study Objective: a. Does the presence and interaction with animals during outpatient treatment visits have any measurable effect on the patient's stress level as measured by blood pressure and fingertip temperature; b. Does the presence and interaction with animals during outpatient treatment visits have any measurable effect on the patient's anxiety level (as measured by behavioral questionnaires) or discomfort as measured by the visual analog pain scale).
(16) Technical Approach: Blood pressure, temperature and questionnaire will be used to evaluate stress levels in study subject.
(17) Progress: A total of 12 patients have been entered into the study. Due to investigators' time constraints we have not been able to gather data as projected. Hope is to start enrolling patients in fall of 1990.
Publications and Presentations: None

(1) Date: 30 Sep 90 (2) Protocol #: 88/409 (3) Status: Terminated

(4) Title: The Correlation of Perinatal Events with Neonatal Morbidity: A Scoring System

(5) Start Date: Oct 88 (6) Est Compl Date: Oct 90

(7) Principal Investigator: (8) Facility: FAMC Brian S. Carter, MAJ, MC

(9) Dept/Svc: PED/Neonatal (10) As

(10) Associate Investigators: C. Gilbert Frank, LTC, MC

- (11) Key Words: neonatal morbidity scoring system
- (12) Accumulative MEDCASE:\* (13) Est Accum OMA Cost:\* \*Refer to Unit Summary Sheet of this Report

(14) a. Date, Latest IRC Review: \_\_\_\_\_\_b. Review Results: \_\_\_\_\_\_ c. Number of Subjects Enrolled During Reporting Period: \_\_\_\_\_00\_\_\_\_\_ d. Total Number of Subjects Enrolled to Date: \_\_\_\_\_3000\_\_\_\_\_\_ e. Note any adverse drug reactions reported to the FDA or sponsor for studies conducted under an FDA-awarded IND. May be continued on a separate sheet, and designated as "(14)e"

(15) Study Objective: To test the hypothesis that the combination of 3 commonly used means of fetal and neonatal assessment (fetal heart-rate tracings, umbilical arterial base deficit, and the 5 min. Apgar score) when combined in a scoring system can allow for the prediction of neonatal morbidity in the first 28 days of life.

(16) Technical Approach: A prospective, observational study. Enrollment is by chart review on all near-term (> 36 weeks gest.) newborns that had umbilical cord blood drawn in the delivery room, and were monitored in utero. Scores are assigned and the clinical courses observed for outcome.

(17) Progress: Due to lack of interest the protocol became inactive in December 1989. As the Labor & Delivery service at FAMC experienced a decline in the number of births of prospective eligible study patients since the initiation of the protocol an alternate Labor & Delivery service was identified and is currently being studied.

Publications and Presentations: None

(1)	Date: 30 Sep 90 (2) Pro	<pre>btocol #: 89/400 (3) Status: Ongoing</pre>
(4)		I Induction and Maintenance in mphoblastic Leukemia (SIMAL #5)
	POG 8710	
(5)	Start Date:	(6) Est Compl Date:
(7)	Principal Investigator: Askold Mosijczuk, COL, MC	(8) Facility: FAMC
(9)	Dept/Svc: PEDS/Hemo/Onco	l (10) Associate Investigators Dr. Reddy
	Key Words:	Dr. Bodlien

(12) Accumulative MEDCASE:\* (13) Est Accum OMA Cost:\*
 \*Refer to Unit Summary Sheet of this Report

(14) a. Date, Latest IRC Review: \_\_\_\_\_b. Review Results: \_\_\_\_\_ c. Number of Subjects Enrolled During Reporting Period: \_\_\_\_\_ d. Total Number of Subjects Enrolled to Date: \_\_\_\_\_ e. Note any adverse drug reactions reported to the FDA or sponsor for studies conducted under an FDA-awarded IND. May be continued on a separate sheet, and designated as "(14)e"

(15) Study Objective: To participate in the POG protocol in the study of pediatric malignancies.

(16) Technical Approach: See protocol

(17) Progress: No patients have been entered at FAMC.

Publications and Presentations: None

- (1) Date: 30 Sep 90 (2) Protocol #: 89/401A (3) Status: Ongoing
- (4) Title: An Observational Study on the Response of Children to the Presence of a Stuffed Animal VS a Live Animal During a Neuromuscular Exam

(5) Start Date: 1988

(6) Est Compl Date: 1990

(7) Principal Investigator: Mary Woolverton, MSW Terri R. Clark, CPT, VC (8) Facility: FAMC

(9) Dept/Svc:PEDS/EFMP

(10) Associate Investigators: David Hahn, LTC, MC

- (11) Key Words: animal interaction stress reduction
- (12) Accumulative MEDCASE:\* (13) Est Accum OMA Cost:\* \*Refer to Unit Summary Sheet of this Report

(14) a. Date, Latest IRC Review: \_\_\_\_\_\_b. Review Results: \_\_\_\_\_ c. Number of Subjects Enrolled During Reporting Period: \_\_\_\_10\_\_\_\_ d. Total Number of Subjects Enrolled to Date: \_\_\_\_36\_\_\_\_ e. Note any adverse drug reactions reported to the FDA or sponsor for studies conducted under an FDA-awarded IND. May be continued on a separate sheet, and designated as "(14)e"

(15) Study Objective: By introducing an interaction with an animal we may be able to decrease anxiety and lessen the apprehension associated with potentially uncomfortable hospital visits.

(16) Technical Approach: See protocol

(17) Progress: Children seen in neuromuscular clinic are introduced first to a large white stuffed rabbit and later a dog/or cat to see how it effects their stress level during their physical exam in the clinic. This is documented on films and by independent observation. A total of 26 patients have been observed. This study is being actively pursued with more patients enrolled each month as they qualify by age and mental capacity. Children who have been to the clinic and around the animals now ask for them as soon as they come in.

Publications and Presentations: 3 presentations.

FAMC A.P.R. (RCS MED 300) Detail Sur	mmary Sheet (HSCR 40-23 as amended)
(1) Date: 30 Sep 90 (2) Protoco:	1 #: 89/402 (3) Status: Completed
(4) Title: Newborn Informed Consen	it Study
(5) Start Date: 1989	(6) Est Compl Date: 1991
<pre>(7) Principal Investigator: C. Gilbert Frank, LTC, MC</pre>	(8) Facility: FAMC
(9) Dept/Svc:PEDS/Newborn Svc	(10) Associate Investigators: Brian Carter, CPT, MC
(11) Key Words:	Patti Paige, MAJ, AN

(12) Accumulative MEDCASE:\* (13) Est Accum OMA Cost:\* \*Refer to Unit Summary Sheet of this Report

(14) a. Date, Latest IRC Review: b. Review Results:
c. Number of Subjects Enrolled During Reporting Period:
d. Total Number of Subjects Enrolled to Date:
e. Note any adverse drug reactions reported to the FDA or sponsor for studies conducted under an FDA-awarded IND. May be continued on a

separate sheet, and designated as "(14)e" (15) Study Objective: Evaluation of parental understanding of procedures and counseling performed following admission of their infant

(16) Technical Approach: Interview technique by single investigator with correlation of interview information with the medical record.

(17) Progress: Patient enrollment and parent interviews are complete. Data accumulation phase complete. Anticipate interpretation to begin in the summer of 1990.

Publications and Presentations: None

to the Newborn Intensive Care Unit.



- (1) Date: 30 Sep 90 (2) Protocol #: 89/403A (3) Status: Ongoing
- (4) Title: Effect of Inflammation in Chronic Pneumonia in Rats Due to Pseudomonas Aeruginosa----Medication by Bacterial Exoproducts
- (5) Start Date:

(6) Est Compl Date:

- (7) Principal Investigator: (8) Facility: FAMC LeRoy M. Graham, MAJ, MC
- (9) Dept/Svc: PEDS/Pulmonary
- (11) Key Words: pneumonia pseudomonas aeruginosa rats

- (10) Associate Investigators: Michael L. Vasil, PhD Norbert F. Voelkel, MD Kurt R. Stenmark, MD
- (12) Accumulative MEDCASE:\* (13) Est Accum OMA Cost:\* \*Refer to Unit Summary Sheet of this Report

(14) a. Date, Latest IRC Review: \_\_\_\_\_\_b. Review Results: \_\_\_\_\_\_
c. Number of Subjects Enrolled During Reporting Period: \_\_\_\_\_\_\_
d. Total Number of Subjects Enrolled to Date: \_\_\_\_\_\_\_
e. Note any adverse drug reactions reported to the FDA or sponsor for studies conducted under an FDA-awarded IND. May be continued on a separate sheet, and designated as "(14)e"

(15) Study Objective: To establish an animal model for cystic fibrosis using rats.

(16) Technical Approach: See protocol

(17) Progress: Equipment being manufactured/purchased. Clinical duties have precluded work on this project to date. It is anticipated work may begin in the next 6 months.

FAMC	A.P.R.	(RCS	MED 300	)) Deta	ail Sum	mary	y Sheet	(HSCI	R 40-2	23 as	amended)
(1)	Date:	30 Se	ep 90	(2) P	rotocol	#:	89/404	(3)	Sta	atus:	Ongoing
(4)	Title: POG 87	+ or Treat Dise	- Low	Dose <sup>-</sup> T fStage	otal No s IIB,	dal III	Radiat A-2, II	ion I	herar	by in	the
(5)	Start I	Date:			(	6)	Est Com	pl Da	ite:		
(7)	Princig Askold					8)	Facili	ty:	FAMC		
(9) (11)	Dept/S Key Wor		EDS/Hem	o/Onco	1		(10) Dr. Re Dr. Cl Dr. He Dr. Bc	ddy ark nders	son	Inve	stigators:
(12)	Accumu *Refer						) Est A is Repo		OMA C	Cost:	k
c. N d. T e. 1 studi	lumber o Potal Nu Note any	f Subj mber y adve ducte	jects En of Subj erse dru d unden	nrolle ects E ug rea : an F	d Durin nrolled ctions 'DA-awa:	g Re 1 to rep rdec	porting Date:_ orted t I IND.	g Per:	iod:	or s	ponsor for nued on a
(15) of pe	Study ediatric				ticipat	e i	n the P	OG pr	rotoco	ol in	the study
(16)	Techni	ical A	Approac	n: Se	e proto	col					

(17) Progress: No patients have been entered at FAMC.

(1) Date: 30 Sep 90 (2) Protocol #: 89/405 (3) Status: Ongoing

(4) Title: Clonidine Treatment of Constitutional Delay of Growth and Puberty--A Prospective Double Blind Study

(5) Start Date: Sep 89 (6) Est Compl Date: Mar 92

- (7) Principal Investigator: (8) Facility: Robert Slover, COL, MC
- (9) Dept/Svc: PEDS/Adol Med

(10) Associate Investigators: Linda Brantner, CPT, MC Linda Ikle, PhD

FAMC

- (11) Key Words: growth delay clonidine
- (12) Accumulative MEDCASE:\* (13) Est Accum OMA Cost:\* \*Refer to Unit Summary Sheet of this Report

(14) a. Date, Latest IRC Review: 5/90 b. Review Results: Ongoing c. Number of Subjects Enrolled During Reporting Period:

d. Total Number of Subjects Enrolled to Date:

e. Note any adverse drug reactions reported to the FDA or sponsor for studies conducted under an FDA-awarded IND. May be continued on a separate sheet, and designated as "(14)e"

(15) Study Objective: To determine whether chronic oral clonidine therapy is effective when compared to placebo in accelerating linear growth in constitutionally delayed pre-pubertal pediatric and adolescent patients.

(16) Technical Approach: Double-blind crossover study of 20 subjects.

(17) Progress: Dr. Brantner who originally submitted the protocol has moved to Tyler AMC. I plan to start enrolling patients.

Publications and Presentations: None

FAMC	A.P.R. (RCS MED 300) Detail Summary Sheet (HSCR 40-23 as amended)
(1)	Date: 30 Sep 90 (2) Protocol #: 89/406 (3) Status: Completed
(4)	Title: A Phase I Study of Hyperfractionation Radiation in Brain Stem Glioma in Children
	POG 8495
(5)	Start Date: (6) Est Compl Date:
(7)	Principal Investigator: (8) Facility: FAMC Askold Mosijczuk, COL, MC
(9)	Dept/Svc: PEDS\Hema/Oncol (10) Associate Investigators: Dr. Carter
(11)	Key Words: Dr. Henderson

(12) Accumulative MEDCASE:\* (13) Est Accum OMA Cost:\* \*Refer to Unit Summary Sheet of this Report

(14) a. Date, Latest IRC Review: \_\_\_\_\_b. Review Results: \_\_\_\_\_ c. Number of Subjects Enrolled During Reporting Period: \_\_\_\_\_ d. Total Number of Subjects Enrolled to Date: \_\_\_\_\_3 e. Note any adverse drug reactions reported to the FDA or sponsor for studies conducted under an FDA-awarded IND. May be continued on a separate sheet, and designated as "(14)e"

(15) Study Objective: To participate in the POG protocol in the study of pediatric malignancies.

(16) Technical Approach: See protocol

(17) Progress: Three patients have been entered at FAMC. 2 patients with classic signs of high grade pontine glioma responded initially but subsequently relapsed. Another patient with symptoms consistent with low grade pontine glima continues to do well two years after completing radiation treatment. Study is closed for new patient entry.

<ul> <li>(4) Title: Baby Development Follow-up Network Project</li> <li>(5) Start Date: <ul> <li>(6) Est Compl Date: Dec 90</li> </ul> </li> <li>(7) Principal Investigatcr: <ul> <li>(8) Facility: FAMC</li> <li>Beverly A. Anderson, MAJ, MC</li> </ul> </li> <li>(9) Dept/Svc:PEDS/Newborn <ul> <li>(10) Associate Investigators</li> <li>Majorie Feinberg EFMP</li> <li>C. Gilbert Frank, MD</li> <li>developmental evaluation</li> <li>high risk infants</li> </ul> </li> <li>(12) Accumulative MEDCASE:* <ul> <li>(13) Est Accum OMA Cost:*</li> <li>*Refer to Unit Summary Sheet of this Report</li> </ul> </li> <li>(14) a. Date, Latest IRC Review: b. Review Results:</li></ul>		A.P.R. (RCS MED 300) Detail Summary Sheet (HSCR 40-23 as amended) Date: 30 Sep 90 (2) Protocol #: 89/407 (3) Status: Ongoing
<ul> <li>(5) Start Date: (6) Est Compl Date: Dec 90</li> <li>(7) Principal Investigator: (8) Facility: FAMC Beverly A. Anderson, MAJ, MC</li> <li>(9) Dept/Svc:PEDS/Newborn (10) Associate Investigators Majorie Feinberg EFMP C. Gilbert Frank, MD developmental evaluation high risk infants</li> <li>(11) Key Words: (13) Est Accum OMA Cost:* *Refer to Unit Summary Sheet of this Report</li> <li>(12) Accumulative MEDCASE:* (13) Est Accum OMA Cost:* *Refer to Unit Summary Sheet of this Report</li> <li>(14) a. Date, Latest IRC Review:b. Review Results:</li> <li>(14) a. Date, Latest IRC Review:b. Review Results:</li> <li>(15) Study objects Enrolled During Reporting Period:</li> <li>(16) Technical Approach: The examinations will be done at 36-40 weeks osc-conceptual age and eight months corrected age by physical of occupational therapists with at least one year experience in the Newbort Sursery who have been given special training sessions for this project</li> <li>(17) Progress: The infants enrolled in the followup study have continued to receive both medical and developmental evaluation for this project</li> <li>(17) Progress: The infants enrolled in the followup study have continued to receive both medical and developmental evaluation for this project</li> <li>(17) Progress: The infants enrolled in the followup study have been allowed to utilize current testing materials in a controlled manner and the communication between health care givers and the families of this high risk population has been optimized.</li> </ul>	(-/	
<ul> <li>(7) Principal Investigator: (8) Facility: FAMC Beverly A. Anderson, MAJ, MC</li> <li>(9) Dept/Svc:PEDS/Newborn (10) Associate Investigators Majorie Feinberg EFMP C. Gilbert Frank, MD developmental evaluation high risk infants</li> <li>(12) Accumulative MEDCASE:* (13) Est Accum OMA Cost:* *Refer to Unit Summary Sheet of this Report</li> <li>(14) a. Date, Latest IRC Review: b. Review Results: C. Number of Subjects Enrolled During Reporting Period: 1. Total Number of Subjects Enrolled to Date: 7 2. Note any adverse drug reactions reported to the FDA or sponsor for studies conducted under an FDA-awarded IND. May be continued on a separate sheet, and designated as "(14)e"</li> <li>(15) Study Objective: Developmental evaluation of all infants with Dirth weight of 1,000 to 1,500 grams who are Colorado residents.</li> <li>(16) Technical Approach: The examinations will be done at 36-40 weeks post-conceptual age and eight months corrected age by physical or cocupational therapists with at least one year experience in the Newborn Nursery who have been given special training sessions for this project</li> <li>(17) Progress: The infants enrolled in the followup study have continued to receive both medical and developmental evaluation foutinely and per protocol. The occupational/physical therapists have continued to utilize current testing materials in a controlled manner and the communication between health care givers and the families of this high risk population has been optimized.</li> </ul>	(4)	Title: Baby Development Follow-up Network Project
Beverly A. Anderson, MAJ, MC (9) Dept/Svc:PEDS/Newborn (11) Key Words:	(5)	Start Date: (6) Est Compl Date: Dec 90
(11) Key Words:       Majorie Feinberg EFMP         (11) Key Words:       C. Gilbert Frank, MD         developmental evaluation       high risk infants         (12) Accumulative MEDCASE:*       (13) Est Accum OMA Cost:*         *Refer to Unit Summary Sheet of this Report         (14) a. Date, Latest IRC Review:       b. Review Results:         C. Number of Subjects Enrolled During Reporting Period:         1. Total Number of Subjects Enrolled to Date:       7         e. Note any adverse drug reactions reported to the FDA or sponsor for studies conducted under an FDA-awarded IND. May be continued on a separate sheet, and designated as "(14)e"         (15) Study Objective: Developmental evaluation of all infants with oirth weight of 1,000 to 1,500 grams who are Colorado residents.         (16) Technical Approach: The examinations will be done at 36-40 weeks obscupational therapists with at least one year experience in the Newborn Surgery who have been given special training sessions for this project         (17) Progress: The infants enrolled in the followup study have continued to receive both medical and developmental evaluation fourinely and per protocol. The occupational/physical therapists have been allowed to utilize current testing materials in a controlled manner and the communication between health care givers and the families of this high risk population has been optimized.		
<pre>developmental evaluation high risk infants (12) Accumulative MEDCASE:* (13) Est Accum OMA Cost:*  *Refer to Unit Summary Sheet of this Report (14) a. Date, Latest IRC Review:b. Review Results:d. Total Number of Subjects Enrolled During Reporting Period:d. Total Number of Subjects Enrolled to Date: 7d. Total Number of Subjects Enrolled to Date: 7d. Note any adverse drug reactions reported to the FDA or sponsor for studies conducted under an FDA-awarded IND. May be continued on a separate sheet, and designated as "(14)e" (15) Study Objective: Developmental evaluation of all infants with birth weight of 1,000 to 1,500 grams who are Colorado residents. (16) Technical Approach: The examinations will be done at 36-40 weeks post-conceptual age and eight months corrected age by physical of occupational therapists with at least one year experience in the Newborn Nursery who have been given special training sessions for this project (17) Progress: The infants enrolled in the followup study have been allowed to utilize current testing materials in a controlled manner and the communication between health care givers and the families of this high risk population has been optimized.</pre>	_	Majorie Feinberg EFMP
*Refer to Unit Summary Sheet of this Report (14) a. Date, Latest IRC Review:b. Review Results: C. Number of Subjects Enrolled During Reporting Period: d. Total Number of Subjects Enrolled to Date:7 e. Note any adverse drug reactions reported to the FDA or sponsor for studies conducted under an FDA-awarded IND. May be continued on a separate sheet, and designated as "(14)e" (15) Study Objective: Developmental evaluation of all infants with birth weight of 1,000 to 1,500 grams who are Colorado residents. (16) Technical Approach: The examinations will be done at 36-40 weeks post-conceptual age and eight months corrected age by physical or boccupational therapists with at least one year experience in the Newborn Nursery who have been given special training sessions for this project (17) Progress: The infants enrolled in the followup study have continued to receive both medical and developmental evaluations routinely and per protocol. The occupational/physical therapists have been allowed to utilize current testing materials in a controlled manner and the communication between health care givers and the families of this high risk population has been optimized.	•••	developmental evaluation
c. Number of Subjects Enrolled During Reporting Period:	(12)	
c. Number of Subjects Enrolled During Reporting Period:	(14)	a. Date, Latest IRC Review: b. Review Results:
<ul> <li>e. Note any adverse drug reactions reported to the FDA or sponsor for studies conducted under an FDA-awarded IND. May be continued on a separate sheet, and designated as "(14)e"</li> <li>(15) Study Objective: Developmental evaluation of all infants with birth weight of 1,000 to 1,500 grams who are Colorado residents.</li> <li>(16) Technical Approach: The examinations will be done at 36-40 weeks post-conceptual age and eight months corrected age by physical or bocupational therapists with at least one year experience in the Newborn Nursery who have been given special training sessions for this project</li> <li>(17) Progress: The infants enrolled in the followup study have continued to receive both medical and developmental evaluations routinely and per protocol. The occupational/physical therapists have been allowed to utilize current testing materials in a controlled manner and the communication between health care givers and the families of this high risk population has been optimized.</li> </ul>	c. Nu	umber of Subjects Enrolled During Reporting Period:
<ul> <li>studies conducted under an FDA-awarded IND. May be continued on a separate sheet, and designated as "(14)e"</li> <li>(15) Study Objective: Developmental evaluation of all infants with birth weight of 1,000 to 1,500 grams who are Colorado residents.</li> <li>(16) Technical Approach: The examinations will be done at 36-40 weeks post-conceptual age and eight months corrected age by physical or occupational therapists with at least one year experience in the Newborn Nursery who have been given special training sessions for this project</li> <li>(17) Progress: The infants enrolled in the followup study have continued to receive both medical and developmental evaluations routinely and per protocol. The occupational/physical therapists have been allowed to utilize current testing materials in a controlled manner and the communication between health care givers and the families of this high risk population has been optimized.</li> </ul>		
birth weight of 1,000 to 1,500 grams who are Colorado residents. (16) Technical Approach: The examinations will be done at 36-40 weeks post-conceptual age and eight months corrected age by physical of occupational therapists with at least one year experience in the Newborn Nursery who have been given special training sessions for this project (17) Progress: The infants enrolled in the followup study have continued to receive both medical and developmental evaluations routinely and per protocol. The occupational/physical therapists have been allowed to utilize current testing materials in a controlled manner and the communication between health care givers and the families of this high risk population has been optimized.	studi	es conducted under an FDA-awarded IND. May be continued on a
post-conceptual age and eight months corrected age by physical or occupational therapists with at least one year experience in the Newborn Nursery who have been given special training sessions for this project (17) Progress: The infants enrolled in the followup study have continued to receive both medical and developmental evaluations routinely and per protocol. The occupational/physical therapists have been allowed to utilize current testing materials in a controlled manner and the communication between health care givers and the families of this high risk population has been optimized.	(15) birth	Study Objective: Developmental evaluation of all infants with weight of 1,000 to 1,500 grams who are Colorado residents.
continued to receive both medical and developmental evaluations routinely and per protocol. The occupational/physical therapists have been allowed to utilize current testing materials in a controlled manney and the communication between health care givers and the families of this high risk population has been optimized.	post- occup	conceptual age and eight months corrected age by physical or ational therapists with at least one year experience in the Newborn
Publications and Presentations: None.	conti routi been and t	nued to receive both medical and developmental evaluations nely and per protocol. The occupational/physical therapists have allowed to utilize current testing materials in a controlled manner the communication between health care givers and the families of
	Publi	cations and Presentations: None.

FAMC A.P.R. (RCS MED 300) Detail Summary Sheet (HSCR 40-23 as amended) 30 Sep 90 (2) Protocol #: 89/408 (3) Status: Ongoing (1) Date: Title: Comparison of Cotinine Hair and Saliva Analysis in (4) the Determination of Passive and Active Cigarette Smoking Exposure in Adolescents Start Date: Oct 89 (6) Est Compl Date: (5) 6/91 Principal Investigator: (7) (8) Facility: FAMC Neil Goodman, CPT, MC (9) Dept/Svc: Pediatrics (10) Associate Investigators: Joseph White, MAJ, MS (11) Key Words: Ian Stewart, M.S. cigarette smoke exposure passive smoking (12)Accumulative MEDCASE:\* (13) Est Accum OMA Cost:\* \*Refer to Unit Summary Sheet of this Report (14) a. Date, Latest IRC Review: b. Review Results: c. Number of Subjects Enrolled During Reporting Period: Total Number of Subjects Enrolled to Date: d. Note any adverse drug reactions reported to the FDA or sponsor for e. studies conducted under an FDA-awarded IND. May be continued on a separate sheet, and designated as "(14)e" Study Objective: To determine if commercially available EIA (15) techniques for detecting cotinine correlate with historical survey to determine if the values accurately reflect the smoking history. Technical Approach: Small amounts of hair and saliva will (16) obtained for EIA assay of cotinine from an adolescent population. Α self-administered questionnaire detailing history of passive and active smoking over the preceeding 3 months will also be given. Progress: Assay method for cotinine in hair has been developed (17) and is extremely sensitive and reliable. This is the first such assay that will allow cotinine measurement from hair via a monoclonal antibody technique. Subject sampling will begin in Aug 90. Initial publication of assay technique is being sought at this time. Publications and Presentations: None at present time.



(1) Date: 30 Sep 90 (2) Protocol #: 90/400 (3) Status: Terminated

(4) Title: A Treatment IND for Retrovir Brand Zidovudine (AZT) Therapy of Pediatric Patients with HIV Disease (TX 304-IND-33,760)

(5) Start Date: 1990 (6) Est Compl Date:

(7) Principal Investigator: (8) Facility: FAMC Shannon M. Harrison, LTC, MC

(9) Dept/Svc: DCI/PEDS (10) Associate Investigators:

(11) Key Words:

(12) Accumulative MEDCASE:\* (13) Est Accum OMA Cost:\*
 \*Refer to Unit Summary Sheet of this Report

(14) a. Date, Latest IRC Review: \_\_\_\_b. Review Results:\_\_\_\_\_b.
c. Number of Subjects Enrolled During Reporting Period: \_\_\_\_\_
d. Total Number of Subjects Enrolled to Date:

e. Note any adverse drug reactions reported to the FDA or sponsor for studies conducted under an FDA-awarded IND. May be continued on a separate sheet, and designated as "(14)e"

(15) Study Objective:

(16) Technical Approach:

(17) Progress: This protocol was cancelled.

Publications and Presentations:

FAMC	A.P.R. (RCS MED 300) Detail Su	mmary Sheet (HSCR 40-23 as amended)
(1)	Date: 30 Sep 90 (2) Proto	col #: 90/401 (3) Status: Ongoing
(4)	Title: Experience with Multip Infants	le Doses of Survanta in Premature
(5)	Start Date: 1990	(6) Est Compl Date: Indefinite
(7)	Principal Investigator: John Kinsella, MAJ, MC	(8) Facility: FAMC
(9)	Dept/Svc: Neonatal/PEDS	(10) Associate Investigators:
(11)	Key Words:	_

(12) Accumulative MEDCASE:\* (13) Est Accum OMA Cost:\*
 \*Refer to Unit Summary Sheet of this Report

(14) a. Date, Latest IRC Review: \_\_\_\_\_b. Review Results: \_\_\_\_\_ c. Number of Subjects Enrolled During Reporting Period: \_\_\_\_\_\_ d. Total Number of Subjects Enrolled to Date: \_\_\_\_\_\_ e. Note any adverse drug reactions reported to the FDA or sponsor for studies conducted under an FDA-awarded IND. May be continued on a separate sheet, and designated as "(14)e"

(15) Study Objective: Treatment IND; surfactant therapy for premature infants with hyaline membrane disease.

(16) Technical Approach: Surfactant is instilled through the endotracheal tube; up to four doses may be given as indicated by respiratory status.

(17) Progress: No progress.

Publications and Presentations: None

FAMC A.P.R. (RCS MED 300) Detail Summary Sheet (HCCR 40-23 as amended) 30 Sep 90 (2) Protocol #: 90/402A (3) Status: Ongoing Date: (1) Title: Training for Pediatricians in Emergency Procedures (4) (6) Est Compl Date: Indefinite Start Date: 1990 (5)Principal Investigator: (8) Facility: FAMC (7) John Kinsella, MAJ, MC Dept/Svc: Neonatal/PEDS (10) Associate Investigators: (9) (11) Key Words: Accumulative MEDCASE:\* (13) Est Accum OMA Cost:\* (12)\*Refer to Unit Summary Sheet of this Report a. Date, Latest IRC Review: b. Review Results: (14) c. Number of Subjects Enrolled During Reporting Period: Total Number of Subjects Enrolled to Date: d. Note any adverse drug reactions reported to the FDA or sponsor for e. studies conducted under an FDA-awarded IND. May be continued on a separate sheet, and designated as "(14)e"

(15) Study Objective: To train pediatricians in invasive emergency procedures.

(16) Technical Approach: Goat, swine, and rabbits are to be used for training in intubation, femoral venous and arterial cutdown procedures, thoracostomy tube placement, and percutaneous jugular venous catheter placement.

(17) Progress: First training course is to be scheduled for Fall 1990.

Publications and Presentations: None

FAMC	C A.P.R. (RCS MED 300) Detail Summa	ry Sheet (HSCR 40-23 as amended)
(1)	Date: 30 Sep 90 (2) Protocol	#: 90/403A (3) Status: Ongoing
(4)	Title: Studies of the Hemodynamic Cardiopulmonary Bypass in	
(5)	Start Date: 1990 (6)	Est Compl Date:
(7)	Principal Investigator: (8) John Kinsella, MAJ, MC	Facility: FAMC
(9)	Dept/Svc: Neonatal/PEDS (10	) Associate Investigators: Adam A Rosenberg, MD
(11)	Key Words:	

(12) Accumulative MEDCASE:\* (13) Est Accum OMA Cost:\*
 \*Refer to Unit Summary Sheet of this Report

(14) a. Date, Latest IRC Review: \_\_\_\_\_b. Review Results: \_\_\_\_\_ c. Number of Subjects Enrolled During Reporting Period: \_\_\_\_\_ d. Total Number of Subjects Enrolled to Date:

e. Note any adverse drug reactions reported to the FDA or sponsor for studies conducted under an FDA-awarded IND. May be continued on a separate sheet, and designated as "(14)e"

(15) Study Objective: To study the distribution of blood flow during partial cardiopulmonary bypass in lambs.

(16) Technical Approach: Blood flow will be measured using microspheres during control period and at two levels of cardiopulmonary bypass (50 and 100 ml/kg/min).

(17) Progress: This protocol is scheduled for funding in FY 91.

Publications and Presentations: None

(1) Date: 30 Sep 90 (2) Protocol #: 90/404 (3) Status: Completed

FAMC

(4) Title: Revision of Bayley Scales of Infant Development

(5) Start Date: 1990 (6) Est Compl Date:

(7) Principal Investigator: (8) Facility: Linda Ikle, Ph.D.

(9) Dept/Svc: Excep. Fam. Mbr/PEDS(10) Associate Investigators:

- (11) Key Words: bayley scales human infants
- (12) Accumulative MEDCASE:\* (13) Est Accum OMA Cost:\*
   \*Refer to Unit Summary Sheet of this Report

(14) a. Date, Latest IRC Review: b. Review Results: c. Number of Subjects Enrolled During Reporting Period: 60 d. Total Number of Subjects Enrolled to Date: 60 e. Note any adverse drug reactions reported to the FDA or sponsor for studies conducted under an FDA-awarded IND. May be continued on a separate sheet, and designated as "(14)e"

(15) Study Objective: The primary objective of this study is to assist the psychological corporation in the restandardization of the bayley scales of infant development by providing critical feedback of the tryout version of the revised instrument and by providing approximately 50 subjects whose data will contribute to the development of the revised version of the scale.

(16) Technical Approach: See protocol.

(17) Progress: We have completed the protocol on the subjects whom we arranged to do for the psychological corporation. All data has been mailed in. Payments for subjects will probably all be disbursed by the end of September by T.P.C. Our portion of this nationwide study is complete. We are considering being involved in the standardization trials next year.

Publications and Presentations: None

FAMC	A.P.R. (RCS MED 300) Detail S	ummary Sheet (HSCR 40-23 as amended)
(1)	Date: 30 Sep 90 (2) Proto	<pre>pcol #: 90/405 (3) Status: Ongoing</pre>
(4)	Title: Followup of the NICU ( Facilities	Graduate in Military Medical
(5)	Start Date: 1990	(6) Est Compl Date: 1991
(7)	Principal Investigator: Beverly Anderson, MAJ, MC	(8) Facility: FAMC
(9)	Dept/Svc: Newborn/PEDS	(10) Associate Investigators:
(11)	Key Words:	
(12)	Accumulative MEDCASE:*	(13) Est Accum OMA Cost:*

\*Refer to Unit Summary Sheet of this Report

(14) a. Date, Latest IRC Review: \_\_\_\_\_b. Review Results: \_\_\_\_\_c. Number of Subjects Enrolled During Reporting Period: \_\_\_\_123\_\_\_\_d. Total Number of Subjects Enrolled to Date: \_\_\_\_\_123\_\_\_\_e. Note any adverse drug reactions reported to the FDA or sponsor for studies conducted under an FDA-awarded IND. May be continued on a separate sheet, and designated as "(14)e"

(15) Study Objective: Surveillance of NICU graduates in military medical facilities.

(16) Technical Approach: Information retrieved through questionnaire sent to every military facility serving a pediatric population.

(17) Progress: Information from questionnaire is currently being assessed.

Publications and Presentations: None

FAMC A.P.R. (RCS MED 300) Detail Summary Sheet (HSCR 40-23 as amended) 30 Sep 90 (2) Protocol #: 90/406 (3) Status: Ongoing Date: (1)(4) Title: POG 8788 Intergroup Rhabdomyosarcoma Study IV: A Pilot Study for Clinical Group III Disease (5) Start Date: (6) Est Compl Date: Facility: FAMC Principal Investigator: (8) (7) Askold Mosijczuk, COL, MC (9) Dept/Svc: PEDS (10) Associate Investigators: (11) Key Words: Accumulative MEDCASE:\* (13) Est Accum OMA Cost:\* (12)\*Refer to Unit Summary Sheet of this Report (14) a. Date, Latest IRC Review: b. Review Results: Number of Subjects Enrolled During Reporting Period: c. Total Number of Subjects Enrolled to Date: d. Note any adverse drug reactions reported to the FDA or sponsor for e. studies conducted under an FDA-awarded IND. May be continued on a separate sheet, and designated as "(14)e" (15) Study Objective: To participate in POG. Technical Approach: To determine the most effective cancer (16)treatment.

(17) Progress: Open to patient accrual, no patients enrolled at FAMC.

Publications and Presentations: None

(1)	Date: 30 Sep 90 (2) Pro	tocol #: 90/407 (3) Status: Ongoing
(4)		ensive Multiagent Therapy vs Autologous nt Early in 1st CR for Children with kemia
(5)	Start Date:	(6) Est Compl Date:
(7)	Principal Investigator: Askold Mosijczuk, COL, MC	(8) Facility: FAMC
(9)	Dept/Svc: Pediatrics	(10) Associate Investigators:
(11)	Key Words:	

(12) Accumulative MEDCASE:\* (13) Est Accum OMA Cost:\*
 \*Refer to Unit Summary Sheet of this Report

(14) a. Date, Latest IRC Review: \_\_\_\_\_b. Review Results: \_\_\_\_\_c. Number of Subjects Enrolled During Reporting Period: \_\_\_\_\_\_d. Total Number of Subjects Enrolled to Date: \_\_\_\_\_\_e. Note any adverse drug reactions reported to the FDA or sponsor for studies conducted under an FDA-awarded IND. May be continued on a separate sheet, and designated as "(14)e"

(15) Study Objective: To participate in POG.

(16) Technical Approach: To determine the most effective cancer treatment.

(17) Progress: Open to patient accrual, no patients enrolled at FAMC.

Publications and Presentations: None

(1) Date: 30 Sep 90 (2) Protocol #: 90/408 (3) Status: Ongoing

(4) Title: POG 8823/24 Recombinant Alpha Interferon in Childhood Chronic Myelogenous Leukemia

(5) Start Date:

(6) Est Compl Date:

- (7) Principal Investigator: (8) Facility: FAMC Askold Mosijczuk, COL, MC
- (9) Dept/Svc: Pediatrics (10) Associate Investigators:

(11) Key Words:

(12) Accumulative MEDCASE:\* (13) Est Accum OMA Cost:\*
 \*Refer to Unit Summary Sheet of this Report

(14) a. Date, Latest IRC Review: \_\_\_\_\_b. Review Results:\_\_\_\_\_ c. Number of Subjects Enrolled During Reporting Period: \_\_\_\_\_

d. Total Number of Subjects Enrolled to Date: e. Note any adverse drug reactions reported to the FDA or sponsor for studies conducted under an FDA-awarded IND. May be continued on a separate sheet, and designated as "(14)e"

(15) Study Objective: To participate in POG.

(16) Technical Approach: To determine the most effective cancer treatment.

(17) **Progress:** Open to patient accrual, no patients enrolled at FAMC.

Publications and Presentations: None

FAMC	A.P.R. (RCS MED 300) Detail Summary Sheet (HSCR 40-23 as amended)
(1)	Date: 30 Sep 90 (2) Protocol #: 90/409 (3) Status: Ongoing
(4)	Title: POG 8827 Treatment of Children with Hodgkin's Disease in Relapse - Phase I:
(5)	Start Date: (6) Est Compl Date:
(7)	Principal Investigator: (8) Facility: FAMC Askold Mosijczuk, COL, MC
(9)	Dept/Svc: Pediatrics (10) Associate Investigators:
(11)	Key Words:
(12)	Accumulative MEDCASE:* (13) Est Accum OMA Cost:* *Refer to Unit Summary Sheet of this Report
c. N d. 7 e. N studi	a. Date, Latest IRC Review:b. Review Results: Number of Subjects Enrolled During Reporting Period: Fotal Number of Subjects Enrolled to Date: Note any adverse drug reactions reported to the FDA or sponsor for les conducted under an FDA-awarded IND. May be continued on a rate sheet, and designated as "(14)e"

(15) Study Objective: To participate in POG.

(16) Technical Approach: To determine the most effective cancer treatment.

(17) Progress: Open to patient accrual, no patients entered at FAMC.



FAMC A.P.R. (RCS MED 300) Detail Summary Sheet (HSCR 40-23 as amended) 30 Sep 90 (2) Protocol #: 90/410 (3) (1)Date: Status: Ongoing Title: POG 8829 A Protocol for a Case-Control Study of Hodgkin's (4) Disease in Childhood: A Non-Therapeutic Study (5) Start Date: (6) Est Compl Date: Principal Investigator: (8) Facility: (7) FAMC Askold Mosijczuk, COL, MC (9) Dept/Svc: Pediatrics (10) Associate Investigators: (11) Key Words: (12) Accumulative MEDCASE:\* (13) Est Accum OMA Cost:\* \*Refer to Unit Summary Sheet of this Report (14) a. Date, Latest IRC Review: b. Review Results: c. Number of Subjects Enrolled During Reporting Period: d. Total Number of Subjects Enrolled to Date: e. Note any adverse drug reactions reported to the FDA or sponsor for

(15) Study Objective: To participate in POG.

separate sheet, and designated as "(14)e"

(16) Technical Approach: To determine the most effective cancer treatment.

studies conducted under an FDA-awarded IND. May be continued on a

(17) Progress: Open to patient accrual, no patients enrolled at FAMC.

(1)	Date: 30 Sep 90 (2) Prot	cocol #: 90/411 (3) Status: Ongoing
(4)		olatin and Ara-C for Children with I Supratentorial Malignant Brain
(5)	Start Date:	(6) Est Compl Date:
(7)	Principal Investigator: Askold Mosijczuk, COL, MC	(8) Facility: FAMC
(9)	Dept/Svc: Pediatrics	(10) Associate Investigators:
(11)	Key Words:	

(12) Accumulative MEDCASE:\* (13) Est Accum OMA Cost:\*
 \*Refer to Unit Summary Sheet of this Report

(14) a. Date, Latest IRC Review: b. Review Results:\_\_\_\_\_\_ c. Number of Subjects Enrolled During Reporting Period:\_\_\_\_\_\_ d. Total Number of Subjects Enrolled to Date: e. Note any adverse drug reactions reported to the FDA or sponsor for studies conducted under an FDA-awarded IND. May be continued on a separate sheet, and designated as "(14)e"

(15) Study Objective: To participate in POG.

(16) Technical Approach: To determine the most effective cancer treatment.

(17) Progress: Open to patient accrual, no patients enrolled at FAMC.

Publications and Presentations: None

(1) Date: 30 Sep 90 (2) Protocol #: 90/412 (3) Status: Ongoing

(4) Title: POG 8850 Evaluation of Vincristine, Adriamycin, Cyclophosphamide, and Dactinomycin with or without the Addition of Ifosfamide and Etoposide in the Treatment of of Patients with Newly Diagnosed Ewing's Sarcoma or Primative Neuroectodermal Tumor of Bone

(5) Start Date: (6) Est Compl Date:

(7) Principal Investigator: (8) Facility: FAMC Askold Mosijczuk, COL, MC

(9) Dept/Svc: Pediatrics (10) Associate Investigators:

(11) Key Words:

(12) Accumulative MEDCASE:\* (13) Est Accum OMA Cost:\* \*Refer to Unit Summary Sheet of this Report

(14) a. Date, Latest IRC Review: \_\_\_\_\_b. Review Results: \_\_\_\_\_ c. Number of Subjects Enrolled During Reporting Period: \_\_\_\_\_\_ d. Total Number of Subjects Enrolled to Date:

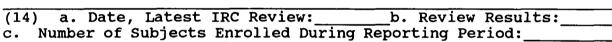
e. Note any adverse drug reactions reported to the FDA or sponsor for studies conducted under an FDA-awarded IND. May be continued on a separate sheet, and designated as "(14)e"

(15) Study Objective: To participate in POG.

(16) Technical Approach: To determine the most effective cancer treatment.

(17) Progress: Open to patient accrual, no patients enrolled at FAMC.

FAMC	A.P.R. (RCS MED 300) Detail Sum	mary Sheet (HSCR 40-23 as amended)
(1)	Date: 30 Sep 90 (2) Protoco	ol #: 90/413 (3) Status: Ongoing
(4)	Title: POG 8889 Intergroup Rha Study for Clinical Grou	bdomyosarcoma Study-IV Pilot np IV Disease
(5)	Start Date: (	6) Est Compl Date:
(7)	Principal Investigator: ( Askold Mosijczuk, COL, MC	8) Facility: FAMC
(9)	Dept/Svc: Pediatrics (	10) Associate Investigators:
(11)	Key Words:	
(12)	Accumulative MEDCASE:* *Refer to Unit Summary Sheet of	(13) Est Accum OMA Cost:* this Report



d. Total Number of Subjects Enrolled to Date:
e. Note any adverse drug reactions reported to the FDA or sponsor for studies conducted under an FDA-awarded IND. May be continued on a separate sheet, and designated as "(14)e"

(15) Study Objective: To participate in POG.

(16) Technical Approach: To determine the most effective cancer treatment.

(17) Progress: Open to patient accrual, no patients enrolled at FAMC.

Publications and Presentations: None



(1) Date: 30 Sep 90 (2) Protocol #: 90/414 (3) Status: Ongoing

(4) Title: POG 8828 Late Effects of Treatment of Hodgkin's Disease: A Pediatric Oncology Group Non-Therapeutic Study

(5) Start Date:

(6) Est Compl Date:

(7) Principal Investigator: (8) Facility: FAMC Askold Mosijczuk, COL, MC

(9) Dept/Svc: Pediatrics (10) Associate Investigators:

(11) Key Words:

(12) Accumulative MEDCASE:\* (13) Est Accum OMA Cost:\*
 \*Refer to Unit Summary Sheet of this Report

(14) a. Date, Latest IRC Review: b. Review Results:\_\_\_\_\_\_ c. Number of Subjects Enrolled During Reporting Period:\_\_\_\_\_\_ d. Total Number of Subjects Enrolled to Date:

e. Note any adverse drug reactions reported to the FDA or sponsor for studies conducted under an FDA-awarded IND. May be continued on a separate sheet, and designated as "(14)e"

(15) Study Objective: To participate in POG.

(16) Technical Approach: To determine the most effective cancer treatment.

(17) Progress: Open to patient accrual, no patients enrolled at FAMC.

Publications and Presentations: None

r amc		Summary Sneet (HSCR 40-23 as amended)
(1)	Date: 30 Sep 90 (2) Pro	otocol #: 90/415 (3) Status: Ongoing
(4)		Wilms' Tumor Study - 4 (NWTS-4), A gy-Oncology Group Phase III Study
(5)	Start Date:	(6) Est Compl Date:
(7)	Principal Investigator: Askold Mosijczuk, COL, MC	(8) Facility: FAMC
(9)	Dept/Svc: Pediatrics	(10) Associate Investigators:
(1 1 )	Key Words:	

(12) Accumulative MEDCASE:\* (13) Est Accum OMA Cost:\* \*Refer to Unit Summary Sheet of this Report

(14) a. Date, Latest IRC Review: \_\_\_\_\_b. Review Results: \_\_\_\_\_c. Number of Subjects Enrolled During Reporting Period: \_\_\_\_\_\_d. Total Number of Subjects Enrolled to Date: \_\_\_\_\_\_e. Note any adverse drug reactions reported to the FDA or sponsor for studies conducted under an FDA-awarded IND. May be continued on a separate sheet, and designated as "(14)e"

(15) Study Objective: To participate in POG.

(16) Technical Approach: To determine the most effective cancer treatment.

(17) Progress: Open to patient accrual, one patient enrolled at FAMC.

Publications and Presentations: None

## DEPARTMENT OF PATHOLOGY

(1) Date: 30 Sep 90 (2) Protocol #: 89/450 (3) Status: Completed

(4) Title: Evaluation of the Available Plasma Separator Tubes for Storage of Patient Specimens

(5) Start Date: 1989

- (7) Principal Investigator: (8) Facility: FAMC Alan F. Weir, CPT, MS
- (9) Dept/Svc: Pathology (10) Associate Investigators: (11) Key Words: Margaret Zakroff, MT

(6) Est Compl Date:

(12) Accumulative MEDCASE:\* (13) Est Accum OMA Cost:\*
 \*Refer to Unit Summary Sheet of this Report

(14) a. Date, Latest IRC Review: \_\_\_\_\_b. Review Results: \_\_\_\_\_\_ c. Number of Subjects Enrolled During Reporting Period: \_\_\_\_\_\_

d. Total Number of Subjects Enrolled to Date:\_\_\_\_

e. Note any adverse drug reactions reported to the FDA or sponsor for studies conducted under an FDA-awarded IND. May be continued on a separate sheet, and designated as "(14)e"

(15) Study Objective: To determine the difference between the current method and the newer serum separator tubes and the length of time serum canbe storedusing the new serum separator tubes.

(16) Technical Approach: See protocol.

(17) Progress: Data has been collected and is being evaluated. Manuscript will be submitted upon completion of evaluation of data.

Publications and Presentations: None.

### DEPARTMENT OF RADIOLOGY

j.

FAMC A.P.R.	(RCS MED 300)	Detail	Summary	Sheet	(HSCR	40-23	as	amended)
-------------	---------------	--------	---------	-------	-------	-------	----	----------

(1) Date: 30 Sep 90 (2) Protocol #: 80/602 (3) Status: Ongoing

(4) Title: I.V. Administration of 131-I-6-B Iodomethylnorcholesterol (NP-59) for Adrenal Evaluation and Imaging

(5) Start Date: 1980

(6) Est Compl Date: Indefinite

(7) Principal Investigator: (8) Facility: FAMC Peter W. Blue, COL, MC

(9) Dept of Radiology/Nuc.Med. (10) Associate Investigators

(11) Key Words: adosterone adrenal glands

(12) Accumulative MEDCASE:\* (13) Est Accum OMA Cost:\*
 \*Refer to Unit Summary Sheet of this Report.

(14) a. Date, Latest IRC Review: Sep 89\_\_\_\_b. Review Results: Ongoing\_\_\_\_ c. Number of Subjects Enrolled During Reporting Period: \_\_\_\_\_1\_\_\_\_ d. Total Number of Subjects Enrolled to Date: \_\_\_\_\_\_31\_\_\_\_\_ e. Note any adverse drug reactions reported to the FDA or sponsor for studying under an FDA-awarded IND. May be continued on a separate sheet, and designated as "(14)e".

(15) Study Objective: Clinical evaluation of NP-59 as a diagnostic agent for the detection of adrenal cortical disorders and as a potential scanning agent for detecting structural abnormalities of the adrenal medulla.

(16) Technical Approach: Each patient will be studied while taking Lugol's or SSKI to protect thyroid. Some patients will have adrenal function suppressed with Dexamethasone. Following a 2 millicurie dose of NP-59, each patient will be scanned at day 3 and possibly day 5 and 7.

(17) Progress: No studies were performed this period. One negative study performed.

Publications and Presentations: None

FAMC A.P.R. (RCS MED 300) Detail Su	ummary Sheet (HSCR 40-23 as amended)
(1) Date: 30 Sep 90 (2) Protocol	#: 88/600 (3) Status: Terminated
the Staging of Prostat Gland Mounts. b. Ar	MRI and Transrectal Ultrasound in tic Cancer: Comparison to 1mm Whole tifacts and Variants of the Normal and Transrectal Ultrasound: le Gland Mounts
(5) Start Date: 1988	(6) Est Compl Date: 1989
<pre>(7) Principal Investigator: Kenneth D. Hopper, MAJ, MC Daniel Horne, LTC,MC</pre>	(8) Facility: FAMC
David Thickman, MD	UCHSC
Gary Miller, MD	UCHSC
Gail Weingast, MD	UCHSC
Michael Manco-Johnson, MD	UCHSC
(9) Dept of Radiology	(10) Associate Investigators Michael Raife, LTC, MC
(11) Key Words:	Edward Pienkos, LTC, MC
	Steve Parker, MAJ, MC
	Merlyn Gibson, MAJ, MC
	Jerry Sims, LTC, MC
(12) Accumulative MEDCASE:*	
*Refer to Unit Summary Sheet	of this Report.
(14) a. Date, Latest IRC Review:	b. Review Results:
c. Number of Subjects Enrolled Duri	.ng Reporting Period:
d. Total Number of Subjects Enrolled	d to Date:42
e. Note any adverse drug reactions	s reported to the FDA or sponsor for
studying under an FDA-awarded INI sheet, and designated as "(14)e".	May be continued on a separate
cancer has been well demonstrated. variants within the prostate as see which are poorly understood. In efficacy of transrectal ultrasour compared the radiographic finding entire gland. We intend to cor transrectal ultrasound to 1mm who	ast two years, the usefulness of he diagnosis and staging of prostatic There are numerous artifacts and n with these two modalities, however, addition, no study evaluating the nd and MRI in prostate cancer has gs with histological mounts of the relate the results of the MRI and ble gland mounts in order to better tifacts/variants as well as tumor
(16) Technical Approach: See origi	nal protocol.



CONTINUATION SHEET, FY 90, ANNUAL PROGRESS REPORT Protocol #:88/600

(17) Progress: Terminated due to PCS of principal investigators and budget exhaustion.

Publications and Presentations: None

as amended)
Ongoing
ometry
efinite
ators
*
s:Ongoing sponsor for a separate
sorptiometry
our methods
ole.

(1) Date: 30 Sep 90 (2) Protocol #: 88/602 (3) Status: Ongoing

(4) Title: The Comparative Renal Clearances of Disofenin and Mebrofenin

(5) Start Date:

(6) Est Compl Date: July 1991

- (7) Principal Investigator: (8) Facility: FAMC Jay Cook MAJ, MC
- (9) Dept/Svc: Radiology

(10) Associate Investigators: Peter Blue, COL, MC

- (11) Key Words: renal clearance disofenin mebrofenin
- (12) Accumulative MEDCASE:\* (13) Est Accum OMA Cost:\*
   \*Refer to Unit Summary Sheet of this Report

(14) a. Date, Latest IRC Review: \_\_\_\_\_b. Review Results: \_\_\_\_\_ c. Number of Subjects Enrolled During Reporting Period: \_\_\_\_\_ d. Total Number of Subjects Enrolled to Date: \_\_\_\_\_ e. Note any adverse drug reactions reported to the FDA or sponsor for studies conducted under an FDA-awarded IND. May be continued on a separate sheet, and designated as "(14)e"

(15) Study Objective: The intent of the study is to objectively compare the renal serum clearance of each of the agents in the most optimally controlled environment possible, the individual patient. In this manner, the claims of the manufacturer can be established or refuted and the best agent determined.

(16) Technical Approach: The subjects will be categorized into normal (total serum bilirubin of less than 2.0), and four groups of abnormal (greater than 2.0, 5.0, 10.0 and 20.0). Each patient will then be given the minimal suggested dose (4 millicures to 10 millicuries) and renal and hepatic clearances will be calculated. Hepatobiliary scans will also be performed on the patients with each agent. The abnormal group with bilirubins greater than 20 will receive the mebrofenin first followed by the disofenin to asses for competitive binding interference.

(17) Progress: Projects has not started yet, no patients have been tested.

Publications and Presentations: None

FAMC A.P.R. (RCS MED 300) Detail Summary Sheet (HSCR 40-23 as amended) (2) Protocol #: 89/602 (3) Status: Ongoing 30 Sep 90 (1)Date: Title: The Utility of the Bard "Biopty" Gun in the Breast: (4) Correlation with Surgical Excisional Specimens (6) Est Compl Date: 1990 (5) Start Date: 1988 Facility: (7)Principal Investigator: (8) FAMC James Leuthke, CPT, MC (9) Dept/Svc: Radiology (10) Associate Investigators: Steve H. Parker, MAJ, MC (11) Key Words: Jeffrey Lovin, CPT, MC Bard "biopty" gun Wayne Yakes, MAJ, MC breast biopsy

(12) Accumulative MEDCASE:\* (13) Est Accum OMA Cost:\*
 \*Refer to Unit Summary Sheet of this Report

(14) a. Date, Latest IRC Review: \_\_\_\_\_b. Review Results:\_\_\_\_\_ c. Number of Subjects Enrolled During Reporting Period:\_\_\_\_\_\_ d. Total Number of Subjects Enrolled to Date: \_\_\_\_\_105 e. Note any adverse drug reactions reported to the FDA or sponsor for

e. Note any adverse drug reactions reported to the FDA or sponsor for studies conducted under an FDA-awarded IND. May be continued on a separate sheet, and designated as "(14)e"

(15) Study Objective: To ascertain the accuracy of breast biopsies performed with the Bard "Biopty" biopsy gun utilizing stereotaxic mammagraphic and ultrasonographic guidance.

(16) Technical Approach: As outlined in objective.

(17) Progress: Results indicate that Bard "biopty" gun produces specimens as good as surgical biopsy.

Publications and Presentations: Abstract to be presented at the Radiological Society of North America 75th Annual Meeting, 26 Nov-1 Dec 89, Chicago, IL, and to be published in <u>Radiology</u>.





# DEPARTMENT OF PRIMARY CARE & COMMUNITY MEDICINE

,

FAMC A.P.R. (RCS MED 300) Detail Summary Sheet (HSCR 40-23 as amended)
(1) Date: 30 Sep 90 (2) Protocol #: 80/650 (3) Status: Ongoing
(4) Title: A Study of Hemoglobin and of Red Cell Metabolism in the American Opossum (Didelphis virginiana)
(5) Start Date: 1980 (6) Est Compl Date: Indefinite
<pre>(7) Principal Investigator: (8) Facility: FAMC Nicholas C. Bethlenfalvay, MD</pre>
<pre>(9) Dept/Svc: Primary Care (10) Associate Investigators: J.E. Lima</pre>
marsupial erythrocytes purine metabolism (12) Accumulative MEDCASE:* (13) Est Accum OMA Cost:*
*Refer to Unit Summary Sheet of this Report
<pre>(14) a. Date, Latest IRC Review:b. Review Results: c. Number of Subjects Enrolled During Reporting Period: d. Total Number of Subjects Enrolled to Date:</pre>
e. Note any adverse drug reactions reported to the FDA or sponsor for studies conducted under an FDA-awarded IND. May be continued on a separate sheet, and designated as "(14)e"
(15) Study Objective: An inquiry into the energy metabolism of opossum erythrocytes (glucose, purines and pyrimidines) and factors involved which maintain cell viability and function.
(16) Technical Approach: Radiolabelled purine and pyrimidinenucleosides, bases and glucose are provided to red cells <u>in-</u> <u>vitro</u> and synthetic/catabolic pathways are determined with the aid of HPLC/radiochromttography.
(17) Progress: Study results to date: In contrast to human red cells, opossum RBC effectively salvage hypoxanthine for the production of ATP and GTP (J. Cell Physiol. 1990). Formate and AICA are also incorporated into ATP and GTP indicating that the last steps of <u>de-novo</u> nucleotide synthesis is active in these cells (Comp. Biochem. Physiol., 1990).
408

CONTINUATION SHEET, FY 90, ANNUAL PROGRESS REPORT Protocol #:80/650

Progress - continued

The amounts of NAD are directly proportional to intra cellular ATP concentrations in opossum red cells. In the presence of glutamine, both nicotinic acid and nicotinamide are substrates for the synthesis of NAD, indicating the presence of nicotinamide deamidase in these cells. This enzyme is not active in human red cells under physiologic conditions.

### Collaborative Efforts:

1. Division of Clinical Pharmacology, Department of Medicine, Brown University, Providence, RI - Isoenzymes of adenosine deaminase (40.000 and 100.000 Dalton species) were isolated from red cells, plasma, spleen and liver of D. virginiana. Their activities in these tissues, and their kinetic constants (Km and Vmax) to adenosine and deoxyadenosine were determined. A paper is in preparation for publication.

2. Department of Biology, Federal University of Santa Catarina, Florianopolis, Brasil - Purine nucleotide patterns of red cells of D. marsupialis and of D. albiventris have been determined. D. marsupialis, from which D. virginiana has evolved, does not have detectable deoxy ATP in its erythrocytes suggesting interesting genetic and evolutionary possibilities. A paper is in preparation for publication.

3. Department of Pharmacology, University of Columbia-Missouri, Columbia, MO - Cation transport in red cells of D. virginiana containing ATP/dATP, or dATP alone is being investigated. Membrane Na, K, Mg and Ca ATPase(s) are also being investigated using ATP and dATP as substrates.

4. Department of Physiology, University of New England, Armidale, Australia - A study of red cell nucleotide patterns and cation ATPase(s) of small Australian marsupialia is intended to commence in the Spring of 1991.

Abstracts of two papers will be submitted for consideration for presentation at the 7th International Symposium on Purine and Pyrimidine Metabolism in Man, Bournemouth, England, July 1991.

Publications:

1. Petty C, Bethlenfalvay NC, and Bageant T: Spectrophotometric measurement of hemoglobin oxygen saturation in the opossum, Didelphis virginiana. Comp. biochem. Physiol. 50:273, 1975.

2. Bethlenfalvay NC, Block M, and Brown GB: Hemoglobins of the opossum (Didelphis Virginiana Kerr) I. Developmental changers from yolk sac to definitive erythropoiesis. Lab. Animal Sci. 26:106-165, 1976.

CONTINUATION SHEET, FY 90, ANNUAL PROGRESS REPORT Protocol #:80/650

3. Bethlenfalvay NC, Brown GL, and Waterman M: I. Hemoglobins of the opossum (Didelphis marsupialis) II. Electrophoretic and chromatographic observations. Lab Animal Sci. 26:908-912, 1976.

4. John ME, Bethlenfalvay NC, and Waterman MR: Oxidation - reduction properties of the hemoglobin of the opossum <u>Didelphis Virginiana</u>. Comp. Biochem. Physio. 73B:585-591, 1982.

5. Bethlenfalvay NC, Waterman MR, Lima JE, and Waldrup T: Cystolic and membrane bround methmoglobin reductases in erythrocytes of the opossum <u>Didelphis virginiana</u>. Comp. biochem. Physiol. 738:594, 1982.

6. Bethlenfalvay NC, Waterman MR, Lima JE, and Waldrup T: Comparative aspects of methemoglobin foration and reduction in opossum <u>Didelphis</u> <u>Virginiana</u> and heman erythrocytes. Comp. Biochem. Physiol. 75A:635-639, 1983.

7. Bethlenfalvay NC, Lima JE, and Waldrup T: Studies on the energy metabolism of opossum (Didelphis Virginiana) erythrocytes. I. Utilization of carbohydrates and purine nucleosides. J. Cellular Physiol. 120:69-74, 1984.

8. Bethlenfalvay NC, Lima J, Waldrup T, and Chadwick E: Studies of the energy metabolism of opossum Didelphis virginiana erythrocytes. II. Comparative aspects of 2-deoxy-D-glucose catabolism in opossum and human red cells in-vitro. Comp. biochem. Physiol. 89A:113, 1988.

9. Bethlenfalvay NC, Lima J, Stewart I, and Chadwick E: Studies on the energy metabolism of opossum Dedelphis virginiana erythrocytes. III. Metabolic depletion with 2-deoxyglucose markedly accelerates methmeglobin reduction in opossum, but not in human erythrocytes. Comp. Biochem. Physiol. 89A:119, 1988.

10. Bethlenfalvay NC, Lima JE, Chadwick E: Studies on the energy metabolism of opossum Didelphis virginiana erythrocytes -IV. Halfmillimolar levels of deoxy adenosine triphophate in red cells are found associated with low adenosine deaminase activity. Life Sciences 44: 963-970, 1989.

11. Bethlenfalvay NC, White JC, Chadwick E, Lima JE: Studies on the Energy Metabolism of Opossum (Didelphis virginiana) Erythrocytes: V. Utilizatin of Hypoxanthine for the Synthesis of Adenine and Guanine Nucleotides in-vitro. J. Cell Physiol. 143:563-568, 1990.

12. Bethlenfalvay NC, White JC, Chadwick E, Lima JE: Studies on the Energy Metabolism of Opossum (Didelphis virginiana) Erythrocytes: VI. De-Novo Purine Nucleotide Biosynthesis is Limited to the Final steps of the Pathway In-vitro. Comp. Biochem. Physiol. 97B: 193-196, 1990.

Presentations: None

(1) Date: 30 Sep 90 (2) Protocol #: 87/650 (3) Status: Terminated

(4) Title: Clonal Fidelity of Erythroid Lineage in Dyserythropoiesis: An Inquiry Into Ultrastructure

(5) Start Date: 1987 (6) Est Compl Date: Indefinite

(8)

Facility: FAMC

D.B. Mercill

(10) Associate Investigators: C.F. Ferris, MAJ, MS

(7) Principal Investigator: N.C. Bethlenfalvay, MD V.V. Reddy, LTC, MC

(9) Dept/Svc: Primary Care

(11) Key Words: dyserythropoiesis ultrastructure x-ray microanalysis

(12) Accumulative MEDCASE:\* (13) Est Accum OMA Cost:\*

\*Refer to Unit Summary Sheet of this Report

(14) a. Date, Latest IRC Review: \_6/90\_\_b. Review Results:Terminated c. Number of Subjects Enrolled During Reporting Period:\_\_\_\_\_\_ d. Total Number of Subjects Enrolled to Date:

e. Note any adverse drug reactions reported to the FDA or sponsor for studies conducted under an FDA-awarded IND. May be continued on a separate sheet, and designated as "(14)e"

(15) Study Objective: To investigate the aspects of ultrastructural components of erythroid precursors to include elemental composition of these components for determination of their role on erythroid maturation, morphology, the process of erythroid denucleation, and functional differentiation in various dyserythropoietic states.

(16) Technical Approach: Burst forming erythroid colonies will be grown in semi-solid tissue-culture media. Bursts will be isolated, fixed, embedded and evaluated by electron microscopy and concurrent x-ray microanalysis of metallic cellular inclusions.

(17) Progress: Growth of erythroid colonies and of bursts was never achieved, project was therefore terminated.

Publications and Presentations: None

DEPARTMENT OF NURSING

(1) Date: 30 Sep 90 (2) Protocol #: 86/700A (3) Status: Ongoing

(4) Title: Introduction of Suturing Techniques Using Outbred Adult Rats

(5) Start Date: (6) Est Compl Date: Indefinite

(7) Principal Investigator: (8) Facility: FAMC LTC Debra J. Walker

(9) Dept/Svc: Nursing

(10) Associate Investigators:

(11) Key Words: suture techniques training

(12) Accumulative MEDCASE:\* (13) Est Accum OMA Cost:\* \*Refer to Unit Summary Sheet of this Report

(14) a. Date, Latest IRC Raview: 11/89 b. Review Results: Ongong c. Number of Subjects Enrolled During Reporting Period: d. Total Number cf Subjects Enrolled to Date: 17 e. Note any adverse drug reactions reported to the FDA or sponsor for studies conducted under an FDA-awarded IND. May be continued on a separate sheet, and designated as "(14)e"

(15) Study Objective: To instruct selected department of nursing personnel to properly suture traumatic lacerations, to establish and maintain a sterile field during the suturing procedure, to cleanse traumatic lacerations, to instruct the patient to manage the wound and facilitate healing, and to correctly remove suture when healing is complete.

(16) Technical Approach: Students are detailed to perform at least 1 successful suturing episode under direct supervision of an Emergency Medical Service staff physician to validate learning and clinical competence. Once certified, suturing activities become a part of the staff members' scopes of nursing practice. Skills are revalidated annually to ensure continued competence.

(17) Progress: Seventeen department of nursing personnel have completed the protocol during reporting period. All have been subsequently certified to perform basic suturing techniques in the FAMC Emergency Medical Service. No clinical practice deficiencies have been observed/reported which would indicate a problem with the revised protocol.

Publications and Presentations: None

(1) Date: 30 Sep 90 (2) Proto	col #: 88/700 (3) Status: Completed
(4) Title: A Study of the Clin	ial Nurse Specialist in the AMEDD
5) Start Date: 1988	(6) Est Compl Date: 1989
(7) Principal Investigator: A.J. Frelin, COL, AN	(8) Facility: FAMC
(9) Dept/Svc: Nursing	(10) Associate Investigators Nancy Staggers, MAJ, AN
(11) Key Words: role development	Ass. Prof., School of Nursing Univ. of California
(12) Accumulative MEDCASE:* *Refer to Unit Summary Sheet	(13) Est Accum OMA Cost:* of this Report.

(14) a. Date, Latest IRC Review: b. Review Results: c. Number of Subjects Enrolled During Reporting Period: d. Total Number of Subjects Enrolled to Date:

\*

e. Note any adverse drug reactions reported to the FDA or sponsor for studies conducted under an FDA-awarded IND. May be continued on a separate sheet, and designated as "(14)e".

(15) Study Objective: The purpose of this descriptive study is to explore the role of the clinical nurse specialist (CNS) as implemented by the ANC from the perspective of the CNSs now in practice as well as the Nurse Managers where the roles are or could be implemented. (a) to describe the role of the CNS in HSC from the perspective of the practicing CNSs; (b) to describe the role of the CNS in HSC as perceived by ANC officers who rate/senior rate them and by Chiefs of Nursing Departments; (c) to compare the perceptions of these groups regarding role implementation; (d) to describe a normative profile of the ANC officer practicing in the CNS role and (e) to assess potential for the future implementation of this specialty in the ANC.

(16) Technical Approach: Each group will be surveyed using a written mailed survey instrument constructed for this purpose. Data analysis will be directed to describing the role and the normative characteristics of those practicing in the role.

(17) Progress: Principal data collection and analysis has been completed.

Presentations: Presented: 6th Annual Research Conference sponsored by the VA Medical Center and University of Utah, 17 Feb 89.

Publications: Accepted for publication in CNS, Fall 1990.

(1)	Date: 30 Sep 90 (2) Pro	otocol	<b>#:</b> 90,	/700	(3)	Status	s: Ongoi
(4)	Title: A Pilot Study: A Co Anesthesia with Tet Lidocaine and the Ef Base Results and Fiv	racaine ffects ve Minu	and on the te Apo	Epidur 9 Umbi Jar Sc	al A lical ores	nesthes Artery	ia with 7 Acid-
	Following Uncomplica	ated Ce	sarear	I Sect	1011		
(5)	Start Date: 1990	(6)		Compl			

(9)	Dept/Svc: Anesthesia/Nursing	(10)	Associate Investigators: Arthur Brehn, CPT, An
(11)	Key Words: subarachnoid block epidural anesthesia apgar scores cesarean section umbilical artery acid-base	_	Arthur Bryson, CPT, An Jenifer Crawford, CPT, An John Wong, CPT, AN

(12) Accumulative MEDCASE:\* (13) Est Accum OMA Cost:\*
 \*Refer to Unit Summary Sheet of this Report

(14) a. Date, Latest IRC Review: \_\_\_\_\_b. Review Results: \_\_\_\_\_ c. Number of Subjects Enrolled During Reporting Period: \_\_\_20\_\_\_\_ d. 'rotal Number of Subjects Enrolled to Date: \_\_\_\_\_20\_\_\_\_ e. Note any adverse drug reactions reported to the FDA or sponsor for studies conducted under an FDA-awarded IND. May be continued on a separate sheet, and designated as "(14)e" None

(15) Study Objective: Via a process of random selection compare 2 groups of 10 patients, 1 group to receive subarachnoid block anesthetic the other an epidural anesthetic for cesarean section, and compare the 5 min. apgar scores and umbilical artery acid-base results from the infants of the two groups.

(16) Technical Approach: Refer to "6.c. Evaluations" of the protocol.

(17) Progress: We have recently completed our subject data gathering and are compiling the data in preparation for statistical analysis.

Publications and Presentations: None

(1) Date: 30 Sep 90 (2) Protocol #: 90/701 (3) Status: Ongoing

(4) Title: Assessment of Post Myocardial Infarction Patients Learning Needs During Hospitalization and Post Discharge

(5) Start Date:

(6) Est Compl Date:

- (7) Principal Investigator: (8) Facility: FAMC Greg Cannon, 1LT, AN
- (9) Dept/Svc: NURSING (10) Associate Investigators:

(11) Key Words:

(12) Accumulative MEDCASE:\* (13) Est Accum OMA Cost:\*
 \*Refer to Unit Summary Sheet of this Report

e. Note any adverse drug reactions reported to the FDA or sponsor for studies conducted under an FDA-awarded IND. May be continued on a separate sheet, and designated as "(14)e"

(15) Study Objective: To determine the priority of learning needs of the cardiac patient.

(16) Technical Approach: Utilize questionnaire developed by Peggs S. Gerard, RN, MS.

(17) Progress: Performed study to satisfy requirements for graduation from coronary care nursing course.

Publications and Presentations: None

FAMC A.P.R. (RCS MED 300) Detail Summary Sheet (HSCR 40-23 as amended) (2) Protocol #: 90/702 (3) Status: Ongoing 30 Sep 90  $\overline{(1)}$ Date: The Impact of Practice at Fitzsimons Army Medical Center Title: (4) Upon Registered Nurses Professional Role Conception (6) Est Compl Date: 1992 (5) Start Date: Principal Investigator: (8) Facility: FAMC (7) A.J. Frelin, COL, AN (9) Dept/Svc: Nursing (10) Associate Investigators: (11) Key Words: registered nurses role conception Accumulative MEDCASE:\* (13) Est Accum OMA Cost:\* (12)\*Refer to Unit Summary Sheet of this Report a. Date, Latest IRC Review: b. Review Results: (14)c. Number of Subjects Enrolled During Reporting Period: Total Number of Subjects Enrolled to Date:\_\_ d. Note any adverse drug reactions reported to the FDA or sponsor for e. studies conducted under an FDA-awarded IND. May be continued on a separate sheet, and designated as "(14)e" Study Objective: a) Compare the role conception of neophyte RNs (15)upon their assignment to FAMC and one year after assignment. b) Compare the role conception of experienced RNs upon their assignment to FAMC and one year after assignment. c) Assess similarities and dissimilarities between the two groups. d) Evaluate especially items of role discrepancy among all groups with the intent of making decisions regarding possible system changes which could decrease role conflict and impact positively on retention.

(16) Technical Approach: Comparative study using questionnaires distributed over an 18-month period.

(17) Progress: Recently approved study, no progress to date.

Publications and Presentations: None

### PHYSICAL MEDICINE SERVICE

(1) Date: 30 Sep 90 (2) Protocol #: 90/750 (3) Status: Ongoing

(4) Title: Onset-to-Onset Difference Between the Median Motor Nerve and the Anterior Interosseous Nerve Using a Common Stimulation at the Antebubital Fossae

(5) Start Date: 1990 (6) Est Compl Date:

(7) Principal Investigator: (8) Facility: FAMC Douglas Hemler, MAJ, MC

(9) Dept/Svc: Phy. Med. (10) Associate Investigators:

(11) Key Words:

(12) Accumulative MEDCASE:\* (13) Est Accum OMA Cost:\*
 \*Refer to Unit Summary Sheet of this Report

(14) a. Date, Latest IRC Review: \_\_\_\_\_b. Review Results:\_\_\_\_\_ c. Number of Subjects Enrolled During Reporting Period: \_\_\_\_\_ d. Total Number of Subjects Enrolled to Date:

e. Note any adverse drug reactions reported to the FDA or sponsor for studies conducted under an FDA-awarded IND. May be continued on a separate sheet, and designated as "(14)e"

(15) Study Objective: To mathematically define the tempojral relationship between the anterior interosseous nerve and the median nerve.

(16) Technical Approach: Volunteers with no known neurologic pathology will be used. Stimulation by standard surface electrodes with cathode placement medial to the biceps tendon at the flexion crease of the antebubital fossae. Standard adjustment of the stimulas to achieve maximal responses from the Abductor Pollicis Brevis and Pronator Quadratus is performed.

(17) Progress: Fifteen subjects have been studied. Current data is insufficient for analysis.

Publications and Presentations: None.

FAMC A.P.R. (RCS MED 300) Detail Summary Sheet (HSCR 40-23 as amended) (2) Protocol #: 90/751 (3) Status: Completed 30 Sep 90 (1)Date: The Frequency that Physicians Recommend Aerobic Exercise (4) Title: for Patients with Rheumatoid Arthritis (6) Est Compl Date: (5) Start Date: (7) Principal Investigator: (8) Facility: FAMC C.L. Lewis, CPT, SP (9) Dept/Svc: Occupational Therapy (10) Associate Investigators: (11) Key Words: aerobic exercise rheumatoid arthritis Accumulative MEDCASE:\* (12)(13) Est Accum OMA Cost:\* \*Refer to Unit Summary Sheet of this Report (14) a. Date, Latest IRC Review: \_\_\_\_\_b. Review Result
c. Number of Subjects Enrolled During Reporting Period: \_\_\_\_\_ b. Review Results: d. Total Number of Subjects Enrolled to Date: e. Note any adverse drug reactions reported to the FDA or sponsor for studies conducted under an FDA-awarded IND. May be continued on a separate sheet, and designated as "(14)e" (15) Study Objective: The purpose of this study is to determine if aerobic exercise is recommended by physicians for patients with rheumatoid arthritis. Technical Approach: One hundred and sixty-five military (16)physicians were surveyed using a written mailed questionnaire developed for this purpose. The study looked at the frequency and percentages that physicians recommended aerobic exercise for patients with RA, the exercise modes recommended, the benefits and contraindications of aerobic exercise for RA patients, the tests recommended prior to starting an exercise program, and the method of explaining the exercise

(17) Progress: Principal data collection has been completed. Analysis of the data is ongoing.

Publications and Presentations: None.

program to the patient.

MEDDAC

FAMC A.I	P.R. (RCS MED 300) Detail Summary Sheet (HSCR 40-23 as amended)
(1) Dat	ce: 30 Sep 90 (2) Protocol #: 83/902 A (3) Status: Ongoing
(4) Tit	cle: Training Study, Emergency Medical Procedures
(5) Sta	art Date: 1982 (6) Est Compl Date: Ongoing
	Incipal Investigator: (8) Facility: FAMC rk A. Larsen, COL, MC Ft. Carson Vet. Activity & Ft. Carson MEDDAC Emergency Medical Service A-691-7226/7111
	pt of Emerg Med & Vet Svc (10) Associate Investigators: MAJ Irwin Rubin
(11) Key eme	y Words: ergency medical services
*Re	ccumulative MEDCASE:* (13) Est Accum OMA Cost:* efer to Unit Summary Sheet of this Report
c. Numb d. Tota e. Note studies	Date, Latest IRC Review: b. Review Results: er of Subjects Enrolled During Reporting Period: 78 Number of Subjects Enrolled to Date: 85 any adverse drug reactions reported to the FDA or sponsor for conducted under an FDA-awarded IND. May be continued on a sheet, and designated as "(14)e"

(15) Study Objective: This project is a refresher/teaching course in emergency medicine operative procedures. It is conducted on a monthly basis for EMS physicians and PAs'.

(16) Technical Approach: Under general anesthesia animals are subjected to common emergency medicine operative procedures including venous cutdown, peritoneal lavage, chest tube insertion, and thorocotomy with aortic cross clamp with cardiac laceration repair. At the end of the exercise, the animals are disposed of by lethal injection.

(17) Progress: Training program, good utilization and training continues.

Publications and Presentations: None

FAMC A.P.R. (RCS MED 300) Detail Summary Sheet (HSCR 40-23 as amended)
(1) Date: 30 Sep 90 (2) Protocol #: 88/900 (3) Status: Ongoing
(4) Title: IOLAB Investigational Plan for the Clinical Study of Intraocular Lenses
(5) Start Date: 8/87 (6) Est Compl Date: Indefinite
<pre>(7) Principal Investigator: (8) Facility: FAMC David Pernelli, MAJ, MC Fort Leonard Wood, MO 65473-5700</pre>
(9) Dept/Svc: Ophthalmology Svc (10) Associate Investigators
(11) Key Words: IOL (posterior chamber)
<pre>(12) Accumulative MEDCASE:* (13) Est Accum OMA Cost:*  *Refer to Unit Summary Sheet of this Report.</pre>
<pre>(14) a. Date, Latest IRC Review:b. Review Results: c. Number of Subjects Enrolled During Reporting Period:1 d. Total Number of Subjects Enrolled to Date:46 e. Note any adverse drug reactions reported to the FDA or sponsor for studies conducted under an FDA-awarded IND. May be continued on a separate sheet, and designated as "(14)e". N/A</pre>
(15) Study Objective: To establish the safety and effectiveness of intraocular lens implantation of the cataract patient.
(16) Technical Approach: Extracapsular cataract extraction with PC IOL secondary intraocular lens (IOL) implants.
(17) Progress: No adverse effects noted to date.

Publications and Presentations: None

FAMC A.P.R. (RCS MED 300) Detail Summary Sheet (HSCR 40-23 as amended)
(1) Date: 30 Sep 90 (2) Protocol #: 88/901 (3) Status: Ongoing
(4) Title: Coburn Intraocular Lens Study AT GLWACH
(5) Start Date: 8/87 (6) Est Compl Date: Indefinite
(7) Principal Investigator: (8) Facility: FAMC
David Perenelli, MAJ, MC Fort Leonard Wood, MO
65473-5700
(9) Dept/Svc: Ophthalmology Svc (10) Associate Investigators
(11) Key Words:

\_\_\_\_\_

(12) Accumulative MEDCASE:\* (13) Est Accum OMA Cost:\* \*Refer to Unit Summary Sheet of this Report.

(14) a. Date, Latest IRC Review: \_\_\_\_\_\_ b. Review Results: \_\_\_\_\_\_ c. Number of Subjects Enrolled During Reporting Period: \_\_\_\_\_\_ d. Total Number of Subjects Enrolled to Date: \_\_\_\_\_\_ e. Note any adverse drug reactions reported to the FDA or sponsor for studies conducted under an FDA-awarded IND. May be continued on a separate sheet, and designated as "(14)e". N/A

(15) Study Objective: To establish the safety and effectiveness of intraocular lens implantation of the cataract patient.

(16) Technical Approach: Secondary intraocular lens implant.

(17) Progress: No adverse effects noted to date.

Publications and Presentations: None

IOL (anterior chamber)

		(	.,			1						
(1)	Date:	30 Sep 90	(2)	Proto	col #	: 89/9	00	(3)	Status	5:	Ongoin	a
(4)	Title:	Evaluation of for Immuniz						netii	Vaccin	ne	(IND 6	10)
(5)	Start 1	Date:			(6)	Est C	Comp	l Dat	e;	<u>.</u> .		
(7)	-	pal Investig White, LTC,		:	(8)	US A Dugw	army vay 1	Heal Provi	AMC th Clir ng Grou 84022	ind		
(9)	Dept/S	vc:				(10	) As	soci	ate Inv	/es	tigato	rs:
(11)	Key Wo	rds:			<u> </u>							

(12) Accumulative MEDCASE:\* (13) Est Accum OMA Cost:\*
 \*Refer to Unit Summary Sheet of this Report

(14) a. Date, Latest IRC Review: \_\_\_\_\_b. Review Results: \_\_\_\_\_c. Number of Subjects Enrolled During Reporting Period: \_\_\_\_21\_\_\_\_d. Total Number of Subjects Enrolled to Date: \_\_\_\_\_21\_\_\_\_e. Note any adverse drug reactions reported to the FDA or sponsor for studies conducted under an FDA-awarded IND. May be continued on a separate sheet, and designated as "(14)e"

(15) Study Objective: Surveillance program to protect high risk workers.

(16) Technical Approach: Administered by U.S. Army Research Institute for Infectious Disease.

(17) Progress: Endpoint of this study has not been reached.

Publications and Presentations: None

(1) Date: 30 Sep 90 (2) Protocol #: 89/901 (3) Status: Ongoing

(4) Title: Continued Evaluation of the Safety and Effectiveness of Venezuelan Equine Encephalomyelitis Vaccine, TC-83 Live, Attenuated, NDBR-102, Lot 4 in At-Risk Personnel IND 142

(8)

(5) Start Date:

(6) Est Compl Date:

(7) Principal Investigator: Steven White, LTC, MC Facility: FAMC Director of Health Services US Army Health Clinic, DPG

(9) Dept/Svc:

(10) Associate Investigators:

(11) Key Words:

(12) Accumulative MEDCASE:\* (13) Est Accum OMA Cost:\*
 \*Refer to Unit Summary Sheet of this Report

(14) a. Date, Latest IRC Review: \_\_\_\_\_b. Review Results:\_\_\_\_\_ c. Number of Subjects Enrolled During Reporting Period: \_\_\_20\_\_\_\_\_ d. Total Number of Subjects Enrolled to Date: \_\_\_\_\_

e. Note any adverse drug reactions reported to the FDA or sponsor for studies conducted under an FDA-awarded IND. May be continued on a separate sheet, and designated as "(14)e"

(15) Study Objective: Surveillance program to protect high risk workers.

(16) Technical Approach: Administered by U.S. Army Research Institute for Infectious Disease.

(17) Progress: Endpoint of this study has not been reached. No new enrollments authorized.

Publications and Presentations: None

FAMC A.P.R. (RCS MED 300) Detail Summary Sheet (HSCR 40-23 as amended) Status: Ongoing (2) Protocol #: 89/902 (3) 30 Sep 90 (1)Date: Title: Evaluation of New Lots of Tularemia Vaccine, Protocol B: (4) Comparative Assessment of Francisella tularensis Vaccine, Live, NDBR 101, IND 157 (6) Est Compl Date: (5) Start Date: Facility: FAMC Principal Investigator: (8) (7) Steven White, LTC, MC Dugway Proving Grounds US Army Health Clinic (9) Dept/Svc: (10) Associate Investigators: (11) Key Words:

(12) Accumulative MEDCASE:\* (13) Est Accum OMA Cost:\*
 \*Refer to Unit Summary Sheet of this Report

(14) a. Date, Latest IRC Review: b. Review Results:\_\_\_\_\_ c. Number of Subjects Enrolled During Reporting Period: 20\_\_\_\_\_ d. Total Number of Subjects Enrolled to Date:

e. Note any adverse drug reactions reported to the FDA or sponsor for studies conducted under an FDA-awarded IND. May be continued on a separate sheet, and designated as "(14)e"

(15) Study Objective: Surveillance program to protect high risk workers.

(16) Technical Approach: Administered by U.S. Army Reserach Institute for Infectious Disease.

(17) Progress: Endpoint of this study has not been reached. No new enrollments authorized.

Publications and Presentations: None



(1) Date: 30 Sep 90 (2) Protocol #: 89/903 (3) Status: Ongoing

(4) Title: Evaluation of Venezuelan Equine Encephalomyelitis Vaccine, Inactivated. Protocol B: Continued Assessment of the Safety and Effectiveness of Venezuelan Equine Encephalomyelitis Vaccine, Inactivated, Lot C-84-6, TSI-GSD 205 as a Booster in At-Risk Personnel, IND 914

(8)

(5) Start Date: (6) Est Compl Date:

(7) Principal Investigator: Steven White, LTC,MC Facility: FAMC Director of Health Services DPG

(9) Dept/Svc:

(10) Associate Investigators:

(11) Key Words:

(12) Accumulative MEDCASE:\* (13) Est Accum OMA Cost:\* \*Refer to Unit Summary Sheet of this Report

(14) a. Date, Latest IRC Review: b. Review Results:
c. Number of Subjects Enrolled During Reporting Period: 20
d. Total Number of Subjects Enrolled to Date:
e. Note any adverse drug reactions reported to the FDA or sponsor for studies conducted under an FDA-awarded IND. May be continued on a separate sheet, and designated as "(14)e"

(15) Study Objective: Surveillance program to protect high risk workers.

(16) Technical Approach: Administered by U.S. Army Research Institute for Infectious Disease.

(17) Progress: Endpoint of this study has not been reached. No new enrollments for this reporting period.

Publications and Presentations: None

(1) Date:	30 Sep 90 (2) Pr	rotocol #: 89/904 (3) Status: Ongoing
		n Personality Factor Questionnaire tibility to Occupational Stress ruicers
(5) Start D	ate: Aug 89	(6) Est Compl Date: Aug 90
	al Investigator: icher, CPT, MC	<pre>(8) Facility: FAMC     US Army Health Clinic     Ft. Sheridan, IL</pre>
(9) Dept/Sw (11) Key Word occupational Army recruit personality	ds: stress ers	<pre>(10) Associate Investigators: Peter Orris, MD, MPH and Robert Moretti, PhD, Northwestern University Medical School Walter Teachout, CPT, MS, FAMO</pre>
c. Number of d. Total Num e. Note any	, Latest IRC Revie Subjects Enrolled mber of Subjects En adverse drug read	ctions reported to the FDA or sponsor for
c. Number of d. Total Num e. Note any studies cond separate she (15) Study soldiers who	e, Latest IRC Revie Subjects Enrolled adverse drug read lucted under an F et, and designated Objective: To d are predisposed t	w:b. Review Results: d During Reporting Period: nrolled to Date: ctions reported to the FDA or sponsor for DA-awarded IND. May be continued on a d as "(14)e" etermine a mechanism to identify those o disabling occupational stress problems
c. Number of d. Total Num e. Note any studies cond separate she (15) Study soldiers who considerable (16) Techn predict Army	e, Latest IRC Revie Subjects Enrolled mber of Subjects En adverse drug reac lucted under an F et, and designated Objective: To d are predisposed t psychopathologica ical Approach:To	heet of this Report w:b. Review Results: d During Reporting Period: nrolled to Date: ctions reported to the FDA or sponsor for DA-awarded IND. May be continued on a d as "(14)e" etermine a mechanism to identify those o disabling occupational stress problems, al morbidity and its attendant costs. determine the validity of the 16PF to hisposed to occupational stress related
<ul> <li>c. Number of</li> <li>d. Total Num</li> <li>e. Note any</li> <li>studies cond</li> <li>separate she</li> <li>(15) Study</li> <li>soldiers who</li> <li>considerable</li> <li>(16) Techn</li> <li>predict Army</li> <li>psychologica</li> <li>(17) Progre</li> </ul>	e, Latest IRC Revie Subjects Enrolled adverse drug reac lucted under an F et, and designated Objective: To d are predisposed t psychopathologica ical Approach:To Recruiters pred l and behavioral p	heet of this Report w:b. Review Results: d During Reporting Period: nrolled to Date: ctions reported to the FDA or sponsor for DA-awarded IND. May be continued on a d as "(14)e" etermine a mechanism to identify those o disabling occupational stress problems, al morbidity and its attendant costs. determine the validity of the 16PF to hisposed to occupational stress related problems. subjects were tested. Enrollment will
c. Number of d. Total Num e. Note any studies cond separate she (15) Study soldiers who considerable (16) Techn predict Army psychologica (17) Progre continue three	e, Latest IRC Revie Subjects Enrolled adverse drug reac lucted under an F et, and designated Objective: To d are predisposed t psychopathologica ical Approach:To Recruiters pred l and behavioral p	heet of this Report w:b. Review Results: d During Reporting Period: nrolled to Date: ctions reported to the FDA or sponsor for DA-awarded IND. May be continued on a d as "(14)e" etermine a mechanism to identify those o disabling occupational stress problems al morbidity and its attendant costs. determine the validity of the 16PF to lisposed to occupational stress related problems. subjects were tested. Enrollment will eptember 1990.
c. Number of d. Total Num e. Note any studies cond separate she (15) Study soldiers who considerable (16) Techn predict Army psychologica (17) Progre continue three	e, Latest IRC Revie Subjects Enrolled mber of Subjects En- adverse drug reac lucted under an F et, and designated Objective: To d are predisposed t psychopathologica ical Approach:To Recruiters pred and behavioral p ess: To date 180 ough the end of Se	heet of this Report w:b. Review Results: d During Reporting Period: nrolled to Date: ctions reported to the FDA or sponsor for DA-awarded IND. May be continued on a d as "(14)e" etermine a mechanism to identify those o disabling occupational stress problems al morbidity and its attendant costs. determine the validity of the 16PF to lisposed to occupational stress related problems. subjects were tested. Enrollment will eptember 1990.
c. Number of d. Total Num e. Note any studies cond separate she (15) Study soldiers who considerable (16) Techn predict Army psychologica (17) Progre continue three	e, Latest IRC Revie Subjects Enrolled mber of Subjects En- adverse drug reac lucted under an F et, and designated Objective: To d are predisposed t psychopathologica ical Approach:To Recruiters pred and behavioral p ess: To date 180 ough the end of Se	heet of this Report w:b. Review Results: d During Reporting Period: nrolled to Date: ctions reported to the FDA or sponsor for DA-awarded IND. May be continued on a d as "(14)e" etermine a mechanism to identify those o disabling occupational stress problems al morbidity and its attendant costs. determine the validity of the 16PF to lisposed to occupational stress related problems. subjects were tested. Enrollment will eptember 1990.

(1) Date: 30 Sep 90 (2) Protocol #: 89/905 (3) Status: Completed

(4) Title: Comparative Evaluation of Jet Injected PPD Based on the Mantoux Response in Initial Entry Training Soldiers

(5) Start Date: Oct 89 (6) Est Compl Date: Jul 90

- (7) Principal Investigator:
   (8) Facility: FAMC
   Linda J. Andersen MAJ, AN
   Ft. Leonard Wood, MO
- (9) Dept/Svc: Immunization Clinic (10) Associate Investigators:

(11) Key Words: TB testing

(12) Accumulative MEDCASE:\* (13) Est Accum OMA Cost:\*
 \*Refer to Unit Summary Sheet of this Report

(14) a. Date, Latest IRC Review: \_\_\_\_\_b. Review Results: \_\_\_\_\_b.
c. Number of Subjects Enrolled During Reporting Period: \_\_\_\_\_
d. Total Number of Subjects Enrolled to Date:

e. Note any adverse drug reactions reported to the FDA or sponsor for studies conducted under an FDA-awarded IND. May be continued on a separate sheet, and designated as "(14)e"

(15) Study Objective: To directly compare the jet-injected intradermal PPD to the stanedard Mantoux method for detection of TB exposure among IET soldiers at Fort Leonard Wood, MO.

(16) Technical Approach: Phase I) Jet injected response is compared to the Mantoux response in a convenience sample of known positive Mono-Vaccs assessing for the sensitivity and specificity against the gold standard. Phase II) Jet injected PPD is administered simultaneously with the Mono-Vacc to soldiers of unknown Mono-Vacc response and is evaluated as the single process of determining TB exposure among the IET soldiers at FLW.

(17) Progress: I completed the study as principal investigator after CPT Luther PCS'd. All data has been mailed to her at her new duty station.

Publications and Presentations: None.

FAMC	A.P.R. (RCS MED 300) Detail St	ummary Sheet (HSCR 40-23 as amended)
(1)	Date: 30 Sep 90 (2) Proto	<pre>Decol #: 90/900 (3) Status: Ongoing</pre>
(4)		in 11-14 Month Old Infants at 6,000 A Study to Evaluate the Response of Iron
(5)	Start Date:	(6) Est Compl Date:
(7)	Principal Investigator: Steve Lang, MAJ, MC	<pre>(8) Facility: FAMC Ft. Carson, CO Family Practice</pre>
(9)	Dept/Svc: Ft. Carson	(10) Associate Investigators:
(11)	Key Words:	

(12) Accumulative MEDCASE:\* (13) Est Accum OMA Cost:\* \*Refer to Unit Summary Sheet of this Report

(14) a. Date, Latest IRC Review: \_\_\_\_\_b. Review Results:\_\_\_\_\_ c. Number of Subjects Enrolled During Reporting Period:\_\_\_\_\_\_ d. Total Number of Subjects Enrolled to Date: \_\_\_\_\_\_ e. Note any adverse drug reactions reported to the FDA or sponsor for studies conducted under an FDA-awarded IND. May be continued on a separate sheet, and designated as "(14)e"

(15) Study Objective: To determine whether one year old infants at higher altitudes are more likely than children at sea level to be iron deficient.

(16) Technical Approach: Hemoglobin response in healthy 11-14 month old infants living at altitude to 3-month oral iron treatment will be assessed using A HemoCue hemoglobin measuring instrument.

(17) Progress: None to date, due to recent assignment of principal investigator to long-term TDY.

Publications and Presentations: None.

FAMC A.P.R. (RCS MED 300) Detail Summary Sheet (HSCR 40-23 as amended)

(1) Date: 30 Sep 90 (2) Protocol #: 90/950A (3) Status: Ongoing

(4) Title: Postgraduate Course on Obstetric, Neonatal, and Gynecologic Care. Resuscitation of the Newborn Utilizing Young Cats

(5) Start Date:

(6) Est Compl Date:

(7) Principal Investigator: (8) Facility: FAMC To be announced.

(9) Dept/Svc: (10) Associate Investigators:

(11) Key Words:

(12) Accumulative MEDCASE:\* (13) Est Accum OMA Cost:\*
 \*Refer to Unit Summary Sheet of this Report

(14) a. Date, Latest IRC Review: \_\_\_\_\_b. Review Results: \_\_\_\_\_ c. Number of Subjects Enrolled During Reporting Period: \_\_\_\_\_ d. Total Number of Subjects Enrolled to Date: \_\_\_\_\_ e. Note any adverse drug reactions reported to the FDA or sponsor for studies conducted under an FDA-awarded IND. May be continued on a separate sheet, and designated as "(14)e"

(15) Study Objective: To provide a live, realistic animal model for teaching the life-saving skill of neonatal endotracheal intubation to Indian Health Service (IHS) personnel newly assigned to remote Service Units where successful resuscitation of asphyxiated infants may depend on their ability to intubate.

(16) Technical Approach: Animal models will be used to teach the skills of neonatal endotrachealintubation and bag and mask ventilation.

(17) Progress: This is a recurring post graduate course, the yearly outline will determine the principal and associate investigator and the number of course attendees.

Publications and Presentations: None.

EMERGENCY USE PROTOCOLS

FAMC A.P.R. (RCS MED 300) Detail Summary Sheet (HSCR 40-23 as amended)

(1) Date: 30 Sep 90 (2) Protocol #: EU-89-1 (3) Status: Completed

(4) Title: POG 8633/34 Treatment of Children Less than Three Years of Age with Malignant Brain Tumors Using Postoperative Chemotherapy and Delayed Irradiation.

(5)	Start Date:	1989	(6) Est	Compl	Date:

- (7) Principal Investigator: (8) Facility: FAMC Askold Mosijczuk, COL, MC
- (9) Dept/Svc: Ped Hem-Onc (10) Associate Investigators:

(11) Key Words:

(12) Accumulative MEDCASE:\* (13) Est Accum OMA Cost:\*
 \*Refer to Unit Summary Sheet of this Report

(14) a. Date, Latest IRC Review: b. Review Results:
c. Number of Subjects Enrolled During Reporting Period:
d. Total Number of Subjects Enrolled to Date: 1
e. Note any adverse drug reactions reported to the FDA or sponsor for studies conducted under an FDA-awarded IND. May be continued on a

separate sheet, and designated as "(14)e"

(15) Study Objective: Patient treatment with NCI approved protocol.

(16) Technical Approach: See protocol.

(17) Progress: Closed to patient accrual.

Publications and Presentations: None.

FAMC A.P.R. (RCS MED 300) Detail Summary Sheet (HSCR 40-23 as amended) (2) Protocol #: EU-89-2 (3) Status: Ongoing  $\overline{(1)}$ Date: 30 Sep 90 (4)Title: POG 8743 (6) Est Compl Date: 1989 (5) Start Date: Principal Investigator: (8) Facility: FAMC (7)Askold Mosijczuk, COL, MC (10) Associate Investigators: (9) Dept/Svc: Ped Hem-Onc (11) Key Words: (13) Est Accum OMA Cost:\* (12)Accumulative MEDCASE:\* \*Refer to Unit Summary Sheet of this Report (14) a. Date, Latest IRC Review: b. Review Results: c. Number of Subjects Enrolled During Reporting Period: d. Total Number of Subjects Enrolled to Date: 1 e. Note any adverse drug reactions reported to the FDA or sponsor for studies conducted under an FDA-awarded IND. May be continued on a separate sheet, and designated as "(14)e" (15)Study Objective: Treatment study for stage IV neuroblastoma sponsored by NCI.

(16) Technical Approach: See protocol.

(17) Progress: Open to patient accrual. One patient enrolled at FAMC. Clinically doing well, stable disease.

Publications and Presentations: NA

FAMC A.P.R. (RCS MED 300) Detail Summary Sheet (HSCR 40-23 as amended)

(1) Date: 30 Sep 90 (2) Protocol #: (3) Status: Completed

(4) Title: Compassionate Enrollment in POG 8696/97

(5) Start Date: 1989 (6) Est Compl Date:

(7) Principal Investigator: (8) Facility: FAMC COL Askold Mosijczuk

(9) Dept/Svc:

(10) Associate Investigators:

(11) Key Words:

(12) Accumulative MEDCASE:\* (13) Est Accum OMA Cost:\* \*Refer to Unit Summary Sheet of this Report

(14) a. Date, Latest IRC Review: \_\_\_\_\_b. Review Results: \_\_\_\_\_ c. Number of Subjects Enrolled During Reporting Period: \_\_\_\_\_

d. Total Number of Subjects Enrolled to Date:

e. Note any adverse drug reactions reported to the FDA or sponsor for studies conducted under an FDA-awarded IND. May be continued on a separate sheet, and designated as "(14)e"

(15) Study Objective:

(16) Technical Approach:

(17) Progress: Closed to patient accrual. One patient entered. Achieved a complete response after chemo but relapsed 6 months later and was taken off the study.

Publications and Presentations:

FAMC	A.P.R. (RCS MED 300) Detail Sum	mary Sheet (HSCR 40-23 as amended)
(1)	Date: 30 Sep 90 (2) Protoco	1 #: One (3) Status: Completed
(4)	Title: Compassionate/One Time Use Pro	tocol - Ribovirin (2-wk course)
(5)	Start Date:	(6) Est Compl Date:
(7)	Principal Investigator: Dr. Byrne	(8) Facility: FAMC
(9)	Dept/Svc:	(10) Associate Investigators:
(11)	Key Words:	
(12)	Accumulative MEDCASE:* *Refer to Unit Summary Sheet o	(13) Est Accum OMA Cost:* f this Report

(14) a. Date, Latest IRC Review: \_\_\_\_\_b. Review Results: \_\_\_\_\_ c. Number of Subjects Enrolled During Reporting Period: \_\_\_\_\_\_ d. Total Number of Subjects Enrolled to Date: \_\_\_\_\_\_ e. Note any adverse drug reactions reported to the FDA or sponsor for studies conducted under an FDA-awarded IND. May be continued on a separate sheet, and designated as "(14)e"

(15) Study Objective:

(16) Technical Approach:

(17) Progress: Compassionate/one time use protocol (2-wk course).

Publications and Presentations:

(1)	Date: 30 Sep 90 (2) Pro	otocol #: Two (3) Status: Completed
	Title: Tc99m Antimony - Trisulfic	le Colloid
(5)	Start Date:	(6) Est Compl Date:
	Principal Investigator: Fortenbury	(8) Facility: FAMC
	Dept/Svc: Key Words:	(10) Associate Investigators:
	Accumulative MEDCASE:* *Refer to Unit Summary She	(13) Est Accum OMA Cost:*
(14)	a. Date, Latest IRC Revie	w: b. Review Results:
d. T	otal Number of Subjects Er	
studi		ions reported to the FDA or sponsor for A-awarded IND. May be continued on a as "(14)e"
(15)	Study Objective:	
<b>\ /</b>		

(17) Progress: Completed.

5

-----

Publications and Presentations:

1) Date: 30 Sep 90 (2) Pro	otocol #: Three (3) Status: Terminated
4) Title: Itraconazole	
5) Start Date:	(6) Est Compl Date:
7) Principal Investigator: Jerry Pluss, MAJ, MC	(8) Facility: FAMC
9) Dept/Svc: 11) Key Words:	(10) Associate Investigators:
12) Accumulative MEDCASE:* *Refer to Unit Summary Sh	(13) Est Accum OMA Cost:* neet of this Report
<ol> <li>Number of Subjects Enrolled</li> <li>Total Number of Subjects E</li> </ol>	tions reported to the FDA or sponsor for

(16) Technical Approach:

ł

1

(17) Progress: Drug discontinued in patient.

Publications and Presentations:

(1)	Date: 30 Sep 90 (2) Protoc	ol #: Four (3) Status: Terminated
(4)	Title: POG 8751	
(5)	Start Date:	(6) Est Compl Date:
(7)	Principal Investigator: Askold Mosijczuk, COL, MC	(8) Facility: FAMC
(9) (11)	Dept/Svc: Key Words:	(10) Associate Investigators:
(12)	Accumulative MEDCASE:* *Refer to Unit Summary Sheet	(13) Est Accum OMA Cost:* of this Report
d. e. stud	*Refer to Unit Summary Sheet a. Date, Latest IRC Review: Number of Subjects Enrolled Du Total Number of Subjects Enro Note any adverse drug reaction	of this Report b. Review Results: ring Reporting Period: lled to Date: ns reported to the FDA or sponsor for warded IND. May be continued on a
(14) c. l d. e. stud sepa	*Refer to Unit Summary Sheet a. Date, Latest IRC Review: Number of Subjects Enrolled Du Total Number of Subjects Enro Note any adverse drug reaction ies conducted under an FDA-a	of this Report b. Review Results: ring Reporting Period: lled to Date: ns reported to the FDA or sponsor for warded IND. May be continued on a

(17) Progress:

Publications and Presentations:

(1)	Date: 30 Sep 90 (2) Proto	col #: Five (3) Status: Completed
(4)	Title: Intravenous Ciprofloxacin	
(5)	Start Date:	(6) Est Compl Date:
(7)	Principal Investigator: Byrne	(8) Facility: FAMC
(9)	Dept/Svc:	(10) Associate Investigators:
(11)	Key Words:	
(12)	Accumulative MEDCASE:* *Refer to Unit Summary Sheet	(13) Est Accum OMA Cost:* of this Report

(14) a. Date, Latest IRC Review: b. Review Results: \_\_\_\_\_\_ c. Number of Subjects Enrolled During Reporting Period: \_\_\_\_\_\_ d. Total Number of Subjects Enrolled to Date: \_\_\_\_\_\_ e. Note any adverse drug reactions reported to the FDA or sponsor for studies conducted under an FDA-awarded IND. May be continued on a separate sheet, and designated as "(14)e"

(15) Study Objective:

,

(16) Technical Approach:

(17) Progress: Course completed.

Publications and Presentations:

(1)	Date: 30 Sep 90 (2) Prot	tocol #: Six (3) Status: Completed
(4)	Title: Strontium Chloride Sr-89	
(5)	Start Date:	(6) Est Compl Date:
(7)	Principal Investigator: Fortenbury	(8) Facility: FAMC
(9)	Dept/Svc:	(10) Associate Investigators:
(11)	Key Words:	
(12)	Accumulative MEDCASE:* *Refer to Unit Summary Shee	
d. 7 e. 1 stud:	lumber of Subjects Enrolled I Fotal Number of Subjects Enr Note any adverse drug reacti	ons reported to the FDA or sponsor for -awarded IND. May be continued on a
(15)	Study Objective:	
(16)	Technical Approach:	
(17)	Progress: One time only.	
Publ:	cations and Presentations:	

Ĵ

÷

## INVESTIGATORS INDEX

## INVESTIGATORS INDEX

## PAGE NAME Abrams, L.F. ----- 147,165 Andersen, L. ----- 430 Andersen, P.A. ----- 69,88 Anderson, B. ----- 348,353,380,387 Andron, L.A. ----- 78,94,169,273,300 Anman, W. ----- 168 Arena, J. ----- 246,248,272,276,290 Aronson, C.E. ----- 237 Ashley, D.D. ----- 159,169 Asp, A. ----- 93 Atchley, S.H. ----- 112 Banks, R.E. ----- 301 Barber, J. ----- 362 Barrett, J.R. ----- 100 Barrs, D.M. ----- 262 Bennion, S. ----- 40,42,111,225,303,305,306 Bergstrom, ----- 162 Bethlenfalvay, N.C. ----- 408,411 Bezier, J.L. ----- 236 Bianchi, A.M. ----- 127 Bizousky, D. ----- 256,288 Blakeslee, D.B. ----- 274 Blue, P. ----- 71,77,103,122,128,135, 136,199,401,404 Brantner, L. ----- 378 Bray, V. ----- 108,163 Brehn, A. ----- 415 Bright, K. ----- 214 Brinkman, M. ----- 291 Brown, J.S. ----- 131, 137, 143, 179 Brugman, J.L. \_\_\_\_\_ 260 Bruhn, F.W. ----- 368 Bryson, A. ----- 415 Bunker, D. ----- 159 Burgess, D.B. ----- 307 Byrne, W.R. ----- 78,178,226,308,309 Calkins, R. ----- 268,290 Campbell, R.L. ----- 105 Cannon, G. ----- 416 Caras, W.E. ----- 133 Carter, B. ----- 372,375 Carter, T. ----- 229 Casserly, J. ----- 78 Clark, J.R. ----- 93,241,273 Clark, T. ----- 301,371,374 Cobb, P.W. ----- 114

Coe, R.A. ----- 264 Colpini, A.W. ----- 259 Cook, S. ----- 289,292,293,405 Copeland, T. ----- 44 Cornell, F.M. ----- 232,254,266,267 Corpe, R.S. ----- 283 Cosgriff, T. ----- 53,54,56,58,59,60,61,63,64, 72,74,79,80,81,82,83,84,85, 92,95,96,103,114,119,125,139, 172-177, 178, 181, 183-197, 201,212,217-223 Coulter, S. ----- 111 Coville, F. ----- 285 Cravero, J. ----- 431 Crawford, J. ----- 415 Cremins, J.E. ----- 135 Crcsby, B.L. 67 Cruz-Saez, J.A. ----- 42 Culclosure, T.F. ----- 152 Damiano, M. ----- 272 David, K. ----- 40,215,225 Davis, R.C. ----- 120 Deffer, P. ----- 289,294 Dengenhardt, E. ----- 163 Dirks, M. ----- 233 Dolton, H. ----- 168 Donatucci, C. ----- 180,238,239,279 Dorogy, M. ----- 112,181 Dorsett ----- 363 Dothager, D. ----- 122,146,198 Dunkelberg, J. ----- 129,135,182 Dwyer, A.P. ----- 216 Dwyer, K. ----- 263,265,277 Enzenauer, R.J. ----- 140,141 Enzenauer, R.W. ----- 232,254,266,267 Eusterman, V.D. ----- 274 Fall, S. ----- 255 Feinberg, M. ----- 380 Ferris, C.F. ------ 39,50,73,302,305,411 Fisher, M. ----- 154,171,182 Fitzpatrick, J.E. ----- 111,225,302 Fortenberry, E.J. ----- 86 Frank, C.G. ----- 353,372,375,380 Freeman, S. ----- 129,135,140,150,154,169, 171,182,363 Frelin, A.J. ----- 414,417

Gaines, T 282
Gardner, T.A 232,254,266
Garrow, D.C 320
Gaspard, P.T 362 Gates, R.H 78,94,99,105,119,145,178,
Gates, K.n
226,308,309
Gates, R 145
Gentry, R 40
George, R.K 254
Georgitis, W.J 71,93,100,123,134,160,164,179
Getter, M.D 250,261,277
Gibson, M 402
GIDSON, M402
Gillis, W 415
Gillogly, S.D 271,280,281,284,286
Ginter, J 250,272,276,290
Glassheim, J 213
Glick, P 289
Goodman, N 381
Graham, L.M 376
Green, E.W 104,143
Hahn, D.B 246,248,252,261,268,276,277,
374
Hall W
Hall, W 289 Hallgren, S.E 129,135,171
ndligren, S.E
Hannon, R.N 78,94,308,309
Hannon, R.N 78,94,308,309 Harrison, S.M 78,94,99,105,133,169,178,226,
Hannon, R.N 78,94,308,309 Harrison, S.M 78,94,99,105,133,169,178,226, 296,308,309,382 Hasbargen, B 199 Hasbargen, J.A 108,152,157,162,170,199,
Hannon, R.N 78,94,308,309 Harrison, S.M 78,94,99,105,133,169,178,226, 296,308,309,382 Hasbargen, B 199 Hasbargen, J.A 108,152,157,162,170,199, 200,224
Hannon, R.N 78,94,308,309 Harrison, S.M 78,94,99,105,133,169,178,226, 296,308,309,382 Hasbargen, B 199 Hasbargen, J.A 108,152,157,162,170,199, 200,224 Hemler, D 256,264,291,419
Hannon, R.N 78,94,308,309 Harrison, S.M 78,94,99,105,133,169,178,226, 296,308,309,382 Hasbargen, B 199 Hasbargen, J.A 108,152,157,162,170,199, 200,224 Hemler, D 256,264,291,419 Henderson, C 290
Hannon, R.N 78,94,308,309 Harrison, S.M 78,94,99,105,133,169,178,226, 296,308,309,382 Hasbargen, B 199 Hasbargen, J.A 108,152,157,162,170,199, 200,224 Hemler, D 256,264,291,419 Henderson, C 290 Henry, A.R 75,213
Hannon, R.N 78,94,308,309 Harrison, S.M 78,94,99,105,133,169,178,226, 296,308,309,382 Hasbargen, B 199 Hasbargen, J.A 108,152,157,162,170,199, 200,224 Hemler, D 256,264,291,419 Henderson, C 290 Henry, A.R 75,213
Hannon, R.N 78,94,308,309 Harrison, S.M 78,94,99,105,133,169,178,226, 296,308,309,382 Hasbargen, B 199 Hasbargen, J.A 108,152,157,162,170,199, 200,224 Hemler, D 256,264,291,419 Henderson, C 290 Henry, A.R 75,213 Hockenbury, R.T 240,261,280,281
Hannon, R.N 78,94,308,309 Harrison, S.M 78,94,99,105,133,169,178,226, 296,308,309,382 Hasbargen, B 199 Hasbargen, J.A 108,152,157,162,170,199, 200,224 Hemler, D 256,264,291,419 Henderson, C 290 Henry, A.R 75,213 Hockenbury, R.T 75,213 Hockenbury, R.T 32
Hannon, R.N 78,94,308,309 Harrison, S.M 78,94,99,105,133,169,178,226, 296,308,309,382 Hasbargen, B 199 Hasbargen, J.A 108,152,157,162,170,199, 200,224 Hemler, D 256,264,291,419 Henderson, C 290 Henry, A.R 75,213 Hockenbury, R.T 75,213 Hockenbury, R.T 32 Hollis, H.W 32
Hannon, R.N 78,94,308,309 Harrison, S.M 78,94,99,105,133,169,178,226, 296,308,309,382 Hasbargen, B 199 Hasbargen, J.A 108,152,157,162,170,199, 200,224 Hemler, D 256,264,291,419 Henderson, C 290 Henry, A.R 75,213 Hockenbury, R.T 75,213 Hockenbury, R.T 32 Hollis, H.W 32 Hollis, H.W 32 Hollis, H.W 402
Hannon, R.N 78,94,308,309 Harrison, S.M 78,94,99,105,133,169,178,226, 296,308,309,382 Hasbargen, B 199 Hasbargen, J.A 108,152,157,162,170,199, 200,224 Hemler, D 256,264,291,419 Henderson, C 290 Henry, A.R 75,213 Hockenbury, R.T 240,261,280,281 Hofeldt, F.D 32 Hollis, H.W 32 Hollis, H.W 402
Hannon, R.N 78,94,308,309 Harrison, S.M 78,94,99,105,133,169,178,226, 296,308,309,382 Hasbargen, B 199 Hasbargen, J.A 108,152,157,162,170,199, 200,224 Hemler, D 256,264,291,419 Henderson, C 290 Henry, A.R 75,213 Hockenbury, R.T 75,213 Hockenbury, R.T 32 Hollis, H.W 32 Hollis, H.W 32 Hollis, H.W 402
Hannon, R.N 78,94,308,309 Harrison, S.M 78,94,99,105,133,169,178,226, 296,308,309,382 Hasbargen, B 199 Hasbargen, J.A 108,152,157,162,170,199, 200,224 Hemler, D 256,264,291,419 Henderson, C 290 Henry, A.R 75,213 Hockenbury, R.T 240,261,280,281 Hofeldt, F.D 32 Hollis, H.W 32 Hollis, H.W 402
Hannon, R.N 78,94,308,309 Harrison, S.M 78,94,99,105,133,169,178,226, 296,308,309,382 Hasbargen, B 199 Hasbargen, J.A 108,152,157,162,170,199, 200,224 Hemler, D 256,264,291,419 Henderson, C 290 Henry, A.R 75,213 Hockenbury, R.T 240,261,280,281 Hofeldt, F.D 32 Hollis, H.W 32 Hollis, H.W 402 Hurne, D 402 Hull, R.W 112
Hannon, R.N 78,94,308,309 Harrison, S.M 78,94,99,105,133,169,178,226, 296,308,309,382 Hasbargen, B 199 Hasbargen, J.A 108,152,157,162,170,199, 200,224 Hemler, D 256,264,291,419 Henderson, C 290 Henry, A.R 75,213 Hockenbury, R.T 240,261,280,281 Hofeldt, F.D 32 Hollis, H.W 32 Hollis, H.W 402
Hannon, R.N 78,94,308,309 Harrison, S.M 78,94,99,105,133,169,178,226, 296,308,309,382 Hasbargen, B 199 Hasbargen, J.A 108,152,157,162,170,199, 200,224 Hemler, D 256,264,291,419 Henderson, C 290 Henry, A.R 75,213 Hockenbury, R.T 75,213 Hockenbury, R.T 32 Hollis, H.W 32 Hollis, H.W 402 Horne, D 402 Hull, R.W 112 Ikle, L.O 378,386
Hannon, R.N 78,94,308,309 Harrison, S.M 78,94,99,105,133,169,178,226, 296,308,309,382 Hasbargen, B 199 Hasbargen, J.A 108,152,157,162,170,199, 200,224 Hemler, D 256,264,291,419 Henderson, C 290 Henry, A.R 75,213 Hockenbury, R.T 75,213 Hockenbury, R.T 240,261,280,281 Hofeldt, F.D 32 Hollis, H.W 402 Horne, D 402 Hull, R.W 402 Hull, R.W 378,386 Jackson, R.L 42,289
Hannon, R.N 78,94,308,309 Harrison, S.M 78,94,99,105,133,169,178,226, 296,308,309,382 Hasbargen, B 199 Hasbargen, J.A 108,152,157,162,170,199, 200,224 Hemler, D 256,264,291,419 Henderson, C 290 Henry, A.R 75,213 Hockenbury, R.T 75,213 Hockenbury, R.T 240,261,280,281 Hofeldt, F.D 32 Hollis, H.W 402 Horne, D 402 Horne, D
Hannon, R.N 78,94,308,309 Harrison, S.M 78,94,99,105,133,169,178,226, 296,308,309,382 Hasbargen, B 199 Hasbargen, J.A 108,152,157,162,170,199, 200,224 Hemler, D 256,264,291,419 Henderson, C 290 Henry, A.R 75,213 Hockenbury, R.T 75,213 Hockenbury, R.T 32 Hollis, H.W 32 Hollis, H.W 402 Horne, D 402 Horne, D 402 Hull, R.W 112 Ikle, L.O 378,386 Jackson, R.L 42,289 Jarek, M.J 158 Johns, J 228,256,261,294
Hannon, R.N 78,94,308,309 Harrison, S.M 78,94,99,105,133,169,178,226, 296,308,309,382 Hasbargen, B 199 Hasbargen, J.A 108,152,157,162,170,199, 200,224 Hemler, D 256,264,291,419 Henderson, C 290 Henry, A.R 75,213 Hockenbury, R.T 240,261,280,281 Hofeldt, F.D 32 Hollis, H.W 402 Horne, D 402 Hull, R.W 402 Hull, R.W 112 Ikle, L.O 158 Johns, J 158 Johns, J 228,256,261,294 Johnson, R.C 133,136,158
Hannon, R.N 78,94,308,309 Harrison, S.M 78,94,99,105,133,169,178,226, 296,308,309,382 Hasbargen, B 199 Hasbargen, J.A 108,152,157,162,170,199, 200,224 Hemler, D 256,264,291,419 Henderson, C 290 Henry, A.R 75,213 Hockenbury, R.T 240,261,280,281 Hofeldt, F.D 32 Hollis, H.W 402 Horne, D 402 Hull, R.W 402 Hull, R.W 112 Ikle, L.O 158 Johns, J 158 Johns, J 228,256,261,294 Johnson, R.C 133,136,158
Hannon, R.N
Hannon, R.N 78,94,308,309 Harrison, S.M 78,94,99,105,133,169,178,226, 296,308,309,382 Hasbargen, B 199 Hasbargen, J.A 108,152,157,162,170,199, 200,224 Hemler, D 256,264,291,419 Henderson, C 290 Henry, A.R 75,213 Hockenbury, R.T 240,261,280,281 Hofeldt, F.D 32 Hollis, H.W 402 Horne, D 402 Hull, R.W 402 Hull, R.W 112 Ikle, L.O 158 Johns, J 158 Johns, J 228,256,261,294 Johnson, R.C 133,136,158

Kaicher, J	429
Karstitter, K	278.283.287.291
Kellv. K.J.	369
Ketchum, R	291
Kidd, G.S	32,34,36,37,46,71,77,86,90,
	93,100,103,128,131,134,147,
	164.168
Kinsella, J.P Kollef, M.H	348, 383, 384, 385
Kollef. M.H.	133,138,144,146,155,158,178
Norrery man	198,214
Kreder, K	238 239 279
Kozlowski, C	181
Kristo, D	155
Kruger, M	141
Kuck, P	
Kudryk, B	234
Kuaryk, B.	181
T	4.5.7
Lang, S	431
Lanier, D	114
Larsen, M.A.	164
Larsen, L.V	117
Lawrence, S.P	129
Ledoux, R.A	67,137,213
Lee, L	215,305,306
Lemar, H.J	160,164
Lepore, M.L	214,257,275
LeSueur, C	62
Leuthke, J	155,406
Lewis, C.L	429
Lima, J	408
Lin, E	134,419
Lisecki, M.B	254,285,289,292,293
Lovin, J	406
Lundblad, E	319.320
,	
Maco-Johnson, M	402
Madonna, J	142
Mallory, P.L.	198 263 265 273
Manier, S.M	71
Marx, W.H	263 265 273
McCormack, M	203,203,273
McDermott, M.T 34	214 1 26 27 40 52 65 71 77 06 00
	<b>93,100,103,128,147,149,159</b> ,
	L64,179
McIntosh, B.R 2	
McNalley, P.J 1	123,1/1
Meador, K.	
Meiklejohn, G 1	148
Mercill, D.B 7	73,111,289,411
Merenich, J Meyers, J.I 1	77,93,100,134,14/,159,164,179
Meyers, J.I 1	138,144,156





Miles, F.W. ----- 105 Miller, G. ----- 402 Moretti, R. ----- 429 Morse, P.L. ----- 298 Morton, B.E. ----- 230 Moses, T.A. ----- 238,239 Mosijczuk, A.D. ----- 307,349-351,355-361,364-367, 371, 373, 377, 379, 388-397 Mullon, D. ----- 291 Myers, C. ----- 259 Negron, F. ----- 77 Nelson, H.S. ----- 48 Nordstrom, D. ----- 69 O'Barr, T.P. ----- 73,302 O'Connell, M.A. ----- 75 O'Connor, J. ----- 168 Odom, J.A. ----- 260 Orris, P. ----- 429 Ow, C.L. ----- 97,161 Ozaki, J.K. ----- 259 Paige, P. ----- 375 Pals, S.D. ----- 253,280 Parker, S. ----- 402,406 Pernelli, D.P. ----- 231,423,424 Perry, M.E. ----- 77,122,136,138,156,168,214 Pfander, N. ----- 127,134 Potter, M.E. ------ 313-318,321-326,327-332,333-346 Pruitt, A. ----- 259,260,264,271 Raife, M.J. ----- 238,239,279,402 Ramirez, R.J. ----- 232,254,266 Reddy, V. ----- 101,144,159,362,411 Rodinelli, R. ----- 243,246,250 Rosenberg, A.A. ----- 385 Rothschild, B. ----- 246 Roy, C.R. - ---- 134 Rush, P. ----- 362 Santoro, T. ----- 215 Schaefer, R.A. ----- 271,293 Schaffrinna, M.G. ----- 363 Schleve, M.M. ----- 40,225 Scott, F. ----- 294 Shanefield, C. ----- 62 Shaukat, M. ----- 291 Sherman, K. ----- 140,150,169 Sherman, R.A. ----- 143, 242, 243, 248, 250, 252, 264, 268, 272,276,278,287,289,290,291

Simcic, K	100
Sims. J.	402
Singleton. J.D	88,115,140,179
Sioberg, R.J	32,100
Skavlen, P	215
Sklarew, P.R.	104,153,180
Slover, R	378
Spaulding, H.S	166.167.180
Spezia, P	283,284
Staggers, N	414
Stenmark, K.R	376
Stewart, I.B	381
Stewart, R.S	122 206
Stock, J	132,290 254 266
Stock, J	204,200
Sutherland, R.	238,239
Szefler, S. J	48
Tell, D.T	55,56,241
Tessier, S	300
Teuton, C	215
Thickman, D.	402
Thrasher, J.B	180,238,239,263,265
Travis, P.S	157
Truxal, A.R	52
Tyler, H.N	128,404
Urry, L	
Urry, L.	TTT
VanDoron I N	120 120 142
VanDeren, J.M.	120,129,142
Vasil, M.L	376
Vasil, M.L Voelmeck, W	376 416
Vasil, M.L Voelmeck, W Vollkel, N.F	376 416 376
Vasil, M.L Voelmeck, W	376 416 376 44,48,75,104,109,117,126,
Vasil, M.L Voelmeck, W Vollkel, N.F	376 416 376
Vasil, M.L Voelmeck, W Vollkel, N.F Vaughan, R	376 416 376 44,48,75,104,109,117,126, 130,213
Vasil, M.L Voelmeck, W Vollkel, N.F Vaughan, R Walden, T	376 416 376 44,48,75,104,109,117,126, 130,213 71
Vasil, M.L Voelmeck, W Vollkel, N.F Vaughan, R Walden, T	376 416 376 44,48,75,104,109,117,126, 130,213 71 413
Vasil, M.L Voelmeck, W Vollkel, N.F Vaughan, R Walden, T	376 416 376 44,48,75,104,109,117,126, 130,213 71 413 254,266
Vasil, M.L	376 416 376 44,48,75,104,109,117,126, 130,213 71 413 254,266 112
Vasil, M.L	376 416 376 44,48,75,104,109,117,126, 130,213 71 413 254,266 112 52
Vasil, M.L. Voelmeck, W. Vollkel, N.F. Vaughan, R. Walden, T. Walker, D.J. Walton, W. Ward, F. Wartofsky, L. Weaver, M. J.	376 416 376 44,48,75,104,109,117,126, 130,213 71 413 254,266 112 52 97,116,145,163
Vasil, M.L. Voelmeck, W. Vollkel, N.F. Vaughan, R. Walden, T. Walker, D.J. Walton, W. Ward, F. Wartofsky, L. Weaver, M. J. Weber, R.W.	376 416 376 44,48,75,104,109,117,126, 130,213 71 413 254,266 112 52 97,116,145,163 132,143
Vasil, M.L. Voelmeck, W. Vollkel, N.F. Vaughan, R. Walden, T. Walker, D.J. Walker, D.J. Walton, W. Ward, F. Wartofsky, L. Weaver, M. J. Weber, R.W. Weidel, J.	376 416 376 44,48,75,104,109,117,126, 130,213 71 413 254,266 112 52 97,116,145,163 132,143 293
Vasil, M.L	376 416 376 44,48,75,104,109,117,126, 130,213 71 413 254,266 112 52 97,116,145,163 132,143 293 402
Vasil, M.L. Voelmeck, W. Vollkel, N.F. Vaughan, R. Walden, T. Walker, D.J. Walker, D.J. Walton, W. Ward, F. Wartofsky, L. Weaver, M. J. Weber, R.W. Weidel, J. Weingast, G. Weir, A.	376 416 376 44,48,75,104,109,117,126, 130,213 71 413 254,266 112 52 97,116,145,163 132,143 293 402 399
<pre>Vasil, M.L</pre>	376 416 376 44,48,75,104,109,117,126, 130,213 71 413 254,266 112 52 97,116,145,163 132,143 293 402 399 254
<pre>Vasil, M.L</pre>	376 416 376 44,48,75,104,109,117,126, 130,213 71 413 254,266 112 52 97,116,145,163 132,143 293 402 399 254 352
<pre>Vasil, M.L</pre>	376 416 376 44,48,75,104,109,117,126, 130,213 71 413 254,266 112 52 97,116,145,163 132,143 293 402 399 254 352 62,69,88,115,140,179,264
<pre>Vasil, M.L</pre>	376 416 376 44,48,75,104,109,117,126, 130,213 71 413 254,266 112 52 97,116,145,163 132,143 293 402 399 254 352 62,69,88,115,140,179,264
<pre>Vasil, M.L</pre>	376 416 376 44,48,75,104,109,117,126, 130,213 71 413 254,266 112 52 97,116,145,163 132,143 293 402 399 254 352 62,69,88,115,140,179,264

White, S	425,428
Wilkerson, P.	261
Wilkins, R.M	252
Williams, K	148
Williams, R.F	42
Winn, R	99,133,148
Woerman, A	278,287
Wolfe, J	285
Wolff, J	292
Wong, J	415
Woods, T.R	275
Woolverton, M	371,374
Yakes, W	406
Yoshidja, G	270
Young, T	243,246,248,250
Zakroff, M	399

Ť.

KEY WORD INDEX

T.

KEY WORDS	Page
absorpotiometry	404
access	162
acclimatization	168
achilles tendon rupture	261
adosterone	
adrenal glands	401
aerobic exercise	
age	
alcohol	160

age	163
alcohol	160
allergens	67
allergenicity	213
altitude	156
effects	168,431
amputees	289
angina pectoris	120
animal interaction	371,374
anterior cruciate ligament	271
anthroscopy	271
anticoagulation	152
antigenicity	213
antihistamine	104,180
antiinflammatory	216
agent	240
antiretroviral therapy	308,309
antitussive	160
aphakia	232
apgar scores	415
army recruiters	429
arthroscopic cruciate deficient	28
articular cartilage regeneration	259
asphyxial injury	369
asthma	109,130
asymptomatic HIV	94
atrial natriuretic pepetide	142
atomic absorption	307
autoantibodies	305
autoantigens	305
-	
bacteremia	368
baird biopty gun	406
balloon dilitation of prostate	279
basal cell CA	
bayley scales	
bladder augmentation and substitution .	239
blood lead	307
hody fat	404

<pre>bone density ingrowth borrelia breast biopsy</pre>	292,293 300
<pre>calcium calcitonin deficiency carbohydrate cardiopulmonary resuscitation cataract extraction ceftriaxone cesarean section cesarean section chemotherapy chronic pain cigarette smoking exposure clavulanate clouting factors clotting factors comprehensive assessment congestive heart failure congestive heart failure congnitive, moral &amp; faith development . continuous passive motion contract vs noncontract corticosteroids coumadin cutaneous lupus cyclic oxygen therapy cyclic oxygen therapy</pre>	77,86,200 34 32 145 232 233,267 368 415 63,79 290 381 368 226 378 362 290 141 105 259 127 126 181 126,130,291 103,292 213 396 136
<pre>d-dimer d-penicillamine development evaluations diabetes mellitus dialysis disofen do not resuscitate order drug induced lupus drug sensitivity drug therapy</pre>	115 380 131,134 160 157,162,199 405 145 88 75
dyserythropoiesisdysmenorrhea	411



eaton trapezial implant	294
emergency medical services	422
emergency procedures	301
management	130
emq	276
endometriosis	352
endoscopy	129
environmental recording	246,268
eosinophilia	167
nyalgia syndrome	166
epidural anesthesia	415
erythrocytes sedimentation rate	141
erythropoietin	224
estrogen	73
exercise	156
eye disease	52
fibrin monomer	112
fibrinopeptide analysis	181
fibrositis	264
flexeril	264
food hypersensitivity	44
gastric emptying	135
gastroduodenal ulcer	263,265
gastrostomy tube	135
glucose	200
goats	289
gonadal dysgenesis	36,37
gonadotropins	36
gram-negative shock	99
gram-negative sepsis	99
growth delay	378
ha-ia, monoclonal antibody	99
headaches	268
heated graphite atomization	307
hematuria	152
hepatitis	169
b vaccine	167
hepatotoxicity	182
herpes zoster	225
high risk neonates	353
infants	380
hip fracture	90
histones	88
HIV virus	78
infection	226
therapy	308,309
HLA antigens	•

human infants	386
humanistic qualities	97
hydroxyapatite	285
implants	202
hypercalciemia	157
hypersensitivity	67
hypertension	108,157,200
hyperthyroidism	32,48
hypothyroidism	36,37,46,48
hypoxia	129
	1 L J
·	202
icam	303
ige	167
immunofluorescence	303
immunologic diseases	296
	132
implants	293
impotence	134
incidence	272
infants	431
intraocular lens	231,234,236,237,254
implanting	233
intravenous fat emulsion therapy	144
iodine	100
iol	
	• •
iron deficiency	
IVIG	178
keratin	42
sulfate	284
laboratory animals	301
limulus	150
liposuction	275
locus of control	
low back pain	246,248,272,276
lower extremity pain	278
1-tryptophan	
lung	163
volume	198
lupus erythematosus	
lyme disease	300
macromolecular absorption	369
malignant melanoma	73
marsupial	408
•	
mebrofenin	405
mechanisms	250
mediators	44
medical residents	97
MMPI	248



methotrexate	109,115,182,292
methylprednisolonc	
microbiological techniques	
microbiology	
microsurgery	
microvascular education & training	
migraine	
headaches	
minor	
minor determinants	137
monoclonal antibody	99
morton's neuroma	
muscle tension	
myocutaneous flaps	
	215
nasal obstruction	257
nasal surgery	
neonatal lupus erythematosus	
neonatal morbidity	
nephropathy	
nerve block	
graft	262
nifedipine	65,108
nifedipine GITS	120
non-insulin dependent diabetes	127
non-steroidal	240.259
noscomial pneumonia	263, 265
nude mice	50
	50
obstructive lung disease	126
occupational stress	
octreotide	
opossum	408
oral contraceptives agents	362
orem's self-care model	
osteocalcium	
osteoporosis	34,90,179
oxygen kinetics	156
pacemaker syndrome	142
pain	
pancreatitis	171
passive smoking	
peak bone mass	
nelvic neonlagme	112-210 300 00C 000 000
pelvic neoplasms	
nonicillin	333-346
penicillin	
pentoxifylline	134
percutaneous implant	289
tendon ruptures	
personality factors	429

phantom limb pain	243,250
treatments	243
phenindamine	104
physical therapy	291
pituitary	36
pms	320
pneumonia	376
pollen	67
positive end expiratory pressure	214
prednisone	52
procainamide	88
progesterone	73
prophylactic IVIG	353
prostaglanding synthetics	461
	289
prostheticpseudomonas aerugenosa	
	376
psychophysiological responses	290
psycho-social-spiritual	105
pulmonary abnormalities	144
purine metabolism	408
pulsing magnetic fields	287
pyrimethamine	226
	276
rats	376
reactive arthritis	69
receptors	73
recirculation	162
reflex sympathetic dystrophy	291
registered nurses	417
reiter's disease	69
renal clearance	405
failure	157,170,224
function	199
trauma	239
renovascular surgery	239
retinoids	40
reverse transcriptase inhibitor	308,309
ro	305
role conception	417
development	414
rheumatoid arthritis	115,420
rhinomanometry	257
SBP	150
scoring system	372
serum creatinine	170
silent ischemia	120
silicone iol	266
skin test	143
smoking cessation	163
spinal fixator	





spirochetesteroid	300 179,216
dependent	109
stress fractures	
subarachnoid block	415
sucrose	
surface EMG	
temperature	270 412
suture techniques training	413
swine	275
tamponade	146
tb testing	430
tendon healing	240
	272
theophylline	48,65,86
therapy	320
thermography	143,242,248,264,278
thromboembolic disorders	362
thoracostomy	146
thyroid function tests	
qland	71
	34
hormones	
	71
tonsillectomy	
toxoplasmic encephalitis	
transplantation	
transurethral resection of prostate	
traumatic facial palsy	262
ultrastructure	411
ultraviolet light	306
umbilical artery acid-base	
unstable coronary aretery disease	
urodynamics	
-	
variceal hemorrhage	154
vasopressin	154
verapamil	363
veterinary personnel training	
vitamin b-12	
d	
vitamin d rifampin	
deficiency	
deficiency	<i>, ,</i>
water electrolyte balance	46
imbalance	46
water purification tablets	100
acci putiticación capieco	20V
x-ray microanalysis	411
ZDV	94

DISTRIBUTION LIST

2 Copies	Commander US Army Medical Research Command Fort Detrick, ATTN: SGRD-AJ Frederick, MD 21701
2 Copies	Commander US Army Medical Research Command Fort Detrick, ATTN: SGRD-HR Frederick, MD 21701
12 Copies	Defense Documentation Center ATTN: DDC-TCA, Cameron Station Alexandria, Va 22314
2 Copies	Commander HQ, US Army Health Services Command ATTN: HSHN-I Fort Sam Houston, TX 78234-6060
1 Сору	Superintendent Academy of Health Sciences, US Army ATTN: AHS-COM Fort Sam Houston, TX 78234-6000
1 Copy	Each US Army Medical Center

459

I.

ı.