IMP. FILE COPY

AD-A200 616

CAPACITY OF FREQUENCY-HOP SPREAD-SPECTRUM MULTIPLE-ACCESS COMMUNICATION SYSTEMS

M. V. Hegde and W. E. Stark

COMMUNICATIONS & SIGNAL PROCESSING LABORATORY Department of Electrical Engineering and Computer Science The University of Michigan Ann Arbor, Michigan 48109

October 1988

.....

Technical Report No. 262 Approved for public release; distribution unlimited

Prepared for OFFICE OF NAVAL RESEARCH Department of the Navy Arlington, Virginia 22217



88 11 14 085

	REPORT DOCU	MENTATION	PAGE		
. REPORT SECURITY CLASSIFICATION Unclassified	16. RESTRICTIVE MARKINGS				
UTIC LASSIFIED	None 3. DISTRIBUTION/AVAILABILITY OF REPORT				
	Approved for public release; distribution unlimited				
b. DECLASSIFICATION / DOWNGRADING SCHEI					
PERFORMING ORGANIZATION REPORT NUM	5. MONITORING	ORGANIZATIO	N REPORT NUME	JER(S)	
Technical Report No. 262					
Sa. NAME OF PERFORMING ORGANIZATION	66. OFFICE SYMBOL	7a. NAME OF M			
Communications & Signal Processing Laboratory	(If applicable)	Uttice o	of Naval Re	esearch	
Sc. ADDRESS (City, State, and ZIP Code)	<u> </u>	7b. ADDRESS IN	by State and	ZIP Contel	
The University of Michigan	1100	76. ADDRESS (CI 800 N			
Ann Arbor, Michigan 48109-2	C122	Arlingt	on, VA 22	CT1	
a. NAME OF FUNDING / SPONSORING	85. OFFICE SYMBOL	9. PROCLIPEAREN			I NUMBER
ORGANIZATION	(if applicable)			N00014-85-	
c. ADDRESS (City, State, and ZIP Code)	<u></u>				
		10. SOURCE OF	PROJECT	TASK	WORK UNIT
		ELEMENT NO.	NO.	NO.	ACCESSION NO
M. V. Hegde and V. E. Starl 3a. TYPE OF REPORT Tech. Report FROM	k : COVERED TO	14. DATE OF REP October	ORT (Year, Mon 1988	rth, Day) 15. P/ 3	AGE COUNT
3a. TYPE OF REPORT 13b. TIME	COVERED	14. DATE OF REP October	ORT (Year, Mon 1988	nth, Day) 15. P/ 3	AGE COUNT
M. V. Hegde and W. E. Starl 13a. TYPE OF REPORT Tech. Report FROM	COVERED			······································	
M. V. Hegde and V. E. Stark 3a. TYPE OF REPORT Tech. Report 13b. TIME FROM 16. SUPPLEMENTARY NOTATION				······································	
M. V. Hegde and V. E. Starl 3a. TYPE OF REPORT Tech. Report 13b. TIME FROM 6. SUPPLEMENTARY NOTATION 7. COSATI CODES				······································	
M. V. Hegde and V. E. Stark 3a. TYPE OF REPORT Tech. Report 13b. TIME FROM 16. SUPPLEMENTARY NOTATION 17. COSATI CODES FIELD GROUP SUB-GROUP 19. ABSTRACT (Continue on reverse if necessar	18. SUBJECT TERMS ((Continue on reven	se if necessary	and identify by	block number)
M. V. Hegde and V. E. Starl 3a. TYPE OF REPORT Tech. Report 6. SUPPLEMENTARY NOTATION 7. COSATI CODES FIELD GROUP 9. ABSTRACT (Continue on reverse if necessar 7. The information theorem	TO TO 18. SUBJECT TERMS (In and identify by block tic capacity of f	(Continue on rever number) requency-hop	se if necessary	and identify by	block number) tiple-access
M. V. Hegde and W. E. Starl 3a. TYPE OF REPORT Tech. Report 6. SUPPLEMENTARY NOTATION 7. COSATI CODES FIELD GROUP 9. ABSTRACT (Continue on reverse if necessar The information theoret communication is considered.	18. SUBJECT TERMS (In and identify by block tic capacity of f In order to ac	(Continue on rever number) Trequency-hop count for in	se if necessary	and identify by pectrum mul encoding a	block number) tiple-access and decoding
M. V. Hegde and V. E. Starl 3a. TYPE OF REPORT Tech. Report 6. SUPPLEMENTARY NOTATION 7. COSATI CODES FIELD GROUP 9. ABSTRACT (Continue on reverse if necessar The information theoret communication is considered and private (to the sender at is adopted with K sender-red	18. SUBJECT TERMS (In subject terms) In order to ac and receiver) hop ceiver pairs with	(Continue on rever number) requency-hop count for in pping pattern the i-th re	se if necessary spread-sp adependent as an inter acceiver onl	and identify by Dectrum mul encoding a rference ch ly interest	block number) tiple-access and decoding annel model ed in the
M. V. Hegde and V. E. Stark 3a. TYPE OF REPORT Tech. Report 13b. TIME FROM 13b. TIME FROM 14b. TIME 14b. TIME FROM 14b. TIME 14b. TIME FROM 14b. TIME 14b. TIME 14b. TIME 14b. TIME FROM 14b. TIME 14b. TIME 1	18. SUBJECT TERMS (In order to ac and receiver) hop ceiver pairs with i-th sender. Bot	(Continue on rever number) requency-hop count for in pping pattern the i-th re th synchronou	spread-sp dependent as an inter ceiver onl as and asyr	and identify by pectrum mul encoding a rference ch ly interest nchronous h	block number) tiple-access and decoding annel model ed in the apping
M. V. Hegde and V. E. Stark 3a. TYPE OF REPORT Tech. Report 13b. TIME FROM 6. SUPPLEMENTARY NOTATION 7. COSATI CODES FIELD GROUP 9. ABSTRACT (Continue on reverse if necessation The information theoret communication is considered and private (to the sender a is adopted with K sender-recomessage transmitted by the batterns are investigated.	18. SUBJECT TERMS (In order to ac and receiver) hop ceiver pairs with i-th sender. Bot Although the cha	(Continue on rever number) requency-hop count for in pping pattern the i-th re th synchronou unnel exhibit	spread-sp dependent s an inter ceiver onl s and asyr s memory f	and identify by pectrum mul encoding a rference ch ly interest nchronous h in the latt	block number) tiple-access and decoding annel model ed in the apping er case,
M. V. Hegde and V. E. Stark 3a. TYPE OF REPORT Tech. Report 13b. TIME FROM 13b. TIME FROM 14b. TIME 14b. TIME FROM 14b. TIME 14b. TIME FROM 14b. TIME 14b. TIME 14b. TIME 14b. TIME FROM 14b. TIME 14b. TIME 1	18. SUBJECT TERMS (In order to ac and receiver) hop ceiver pairs with i-th sender. Bot Although the cha	(Continue on rever number) requency-hop count for in pping pattern the i-th re th synchronou unnel exhibit	spread-sp dependent s an inter ceiver onl s and asyr s memory f	and identify by pectrum mul encoding a rference ch ly interest nchronous h in the latt	block number) tiple-access and decoding annel model ed in the apping er case,
M. V. Hegde and W. E. Starl 3a. TYPE OF REPORT Tech. Report 6. SUPPLEMENTARY NOTATION 7. COSATI CODES FIELD GROUP 9. ABSTRACT (Continue on reverse if necessation The information theoret communication is considered and private (to the sender at is adopted with K sender-recommended message transmitted by the batterns are investigated. we are able to compute the com	18. SUBJECT TERMS (In order to ac and receiver) hop ceiver pairs with i-th sender. Bot Although the cha	(Continue on rever number) requency-hop count for in pping pattern the i-th re th synchronou unnel exhibit	spread-sp dependent s an inter ceiver onl s and asyr s memory f	and identify by pectrum mul encoding a rference ch ly interest nchronous h in the latt	block number) tiple-access and decoding annel model ed in the apping er case,
M. V. Hegde and W. E. Starl 3a. TYPE OF REPORT Tech. Report 6. SUPPLEMENTARY NOTATION 7. COSATI CODES FIELD GROUP 9. ABSTRACT (Continue on reverse if necessation The information theoret communication is considered and private (to the sender at is adopted with K sender-recommended message transmitted by the batterns are investigated. we are able to compute the com	18. SUBJECT TERMS (In order to ac and receiver) hop ceiver pairs with i-th sender. Bot Although the cha	(Continue on rever number) requency-hop count for in pping pattern the i-th re th synchronou unnel exhibit	spread-sp dependent s an inter ceiver onl s and asyr s memory f	and identify by pectrum mul encoding a rference ch ly interest nchronous h in the latt	block number) tiple-access and decoding annel model ed in the apping er case,
M. V. Hegde and W. E. Stark 3a. TYPE OF REPORT Tech. Report 6. SUPPLEMENTARY NOTATION 7. COSATI CODES FIELD GROUP 9. ABSTRACT (Continue on reverse if necessation The information theoret communication is considered and private (to the sender at is adopted with K sender-recommended message transmitted by the patterns are investigated. we are able to compute the comp	18. SUBJECT TERMS (In order to ac and receiver) hop ceiver pairs with i-th sender. Bot Although the cha	(Continue on rever number) requency-hop count for in pping pattern the i-th re th synchronou unnel exhibit	spread-sp dependent s an inter ceiver onl s and asyr s memory f	and identify by pectrum mul encoding a rference ch ly interest nchronous h in the latt	block number) tiple-access and decoding annel model ed in the apping er case,
M. V. Hegde and W. E. Starl 3a. TYPE OF REPORT Tech. Report 6. SUPPLEMENTARY NOTATION 7. COSATI CODES FIELD GROUP 9. ABSTRACT (Continue on reverse if necessation The information theoret communication is considered and private (to the sender at is adopted with K sender-recommended message transmitted by the is batterns are investigated. we are able to compute the	18. SUBJECT TERMS (In order to ac and receiver) hop ceiver pairs with i-th sender. Bot Although the cha	(Continue on rever number) requency-hop count for in pping pattern the i-th re th synchronou unnel exhibit	spread-sp dependent s an inter ceiver onl s and asyr s memory f	and identify by pectrum mul encoding a rference ch ly interest nchronous h in the latt	block number) tiple-access and decoding annel model ed in the apping er case,
M. V. Hegde and W. E. Stark 3a. TYPE OF REPORT Tech. Report 6. SUPPLEMENTARY NOTATION 7. COSATI CODES FIELD GROUP SUB-GROUP 9. ABSTRACT (Continue on reverse H necessa 7. The information theoret communication is considered and private (to the sender a is adopted with K sender-rec message transmitted by the is batterns are investigated. We are able to compute the of also computed.	18. SUBJECT TERMS (In subject terms) In order to ac and receiver) hop ceiver pairs with i-th sender. Bot Although the cha capacity region.	(Continue on rever number) requency-hop count for in pping pattern the i-th re th synchronou unnel exhibit The asympto	spread-sp dependent as an inter ceiver onl as and asyr s memory i otic normal	and identify by pectrum mul encoding a rference ch ly interest nchronous h in the latt lized sum c	block number) tiple-access and decoding annel model ed in the apping er case,
M. V. Hegde and W. E. Stark 3a. TYPE OF REPORT Tech. Report 6. SUPPLEMENTARY NOTATION 7. COSATI CODES FIELD GROUP SUB-GROUP 9. ABSTRACT (Continue on reverse H necessa 7. The information theoret communication is considered and private (to the sender a is adopted with K sender-rec message transmitted by the is batterns are investigated. We are able to compute the of also computed.	18. SUBJECT TERMS (In order to ac and receiver) hop ceiver pairs with i-th sender. Bot Although the cha capacity region.	(Continue on rever number) requency-hop count for in pping pattern the i-th re th synchronou unnel exhibit The asympto	spread-sp dependent as an inter ceiver onl as and asyr s memory f otic normal	and identify by pectrum mul encoding a rference ch ly interest nchronous h in the latt lized sum c	block number) tiple-access and decoding annel model ed in the apping er case,
M. V. Hegde and W. E. Stark 3a. TYPE OF REPORT Tech. Report 6. SUPPLEMENTARY NOTATION 7. COSATI CODES FIELD GROUP SUB-GROUP 9. ABSTRACT (Continue on reverse if necessa 7. The information theoret Communication is considered. and private (to the sender a is adopted with K sender-rec message transmitted by the is batterns are investigated. We are able to compute the of also computed. 20. DISTRIBUTION/AVAILABILITY OF ABSTRAC EDUNCLASSIFIED/UNLIMITED SAME A 222. NAME OF RESPONSIBLE INDIVIDUAL	18. SUBJECT TERMS (In order to ac and receiver) hop ceiver pairs with i-th sender. Bot Although the cha capacity region.	(Continue on rever number) Trequency-hop count for in pping pattern the i-th re th synchronou unnel exhibit The asympto	spread-sp dependent as an inter ceiver onl as and asyr s memory f otic normal	and identify by pectrum mul encoding a rference ch ly interest nchronous h in the latt lized sum c	block number) tiple-access and decoding annel model ded in the apping er case, apacity is
M. V. Hegde and V. E. Stark 3a. TYPE OF REPORT Tech. Report 13b. TIME FROM 13b. TIME FROM 13c. SUPPLEMENTARY NOTATION 15. SUPPLEMENTARY NOTATION 17. COSATI CODES FIELD GROUP SUB-GROUP 19. ABSTRACT (Continue on reverse if necessa The information theoret communication is considered. and private (to the sender a is adopted with K sender-red message transmitted by the batterns are investigated. we are able to compute the d also computed. 20. DISTRIBUTION / AVAILABILITY OF ABSTRAC EDUNCLASSIFIED/UNLIMITED SAME A 22a. NAME OF RESPONSIBLE INDIVIDUAL Carol S. Van Aken	18. SUBJECT TERMS (In and identify by block tic capacity of f In order to ac and receiver) hop ceiver pairs with i-th sender. Bot Although the cha capacity region.	(Continue on reven requency-hop count for in oping pattern the i-th re th synchronou innel exhibit The asympto 21. ABSTRACT S Unclassi 22b. TELEPHONE (313) / (spread-sp dependent as an inter ceiver onl as and asyr s memory f otic normal ceiver onlass fied fied	and identify by pectrum mul encoding a rference ch ly interest nchronous h in the latt lized sum c	block number) tiple-access and decoding annel model ed in the apping er case, apacity is
M. V. Hegde and W. E. Stark 3a. TYPE OF REPORT Tech. Report 5. SUPPLEMENTARY NOTATION 5. SUPPLEMENTARY NOTATION 7. COSATI CODES FIELD GROUP SUB-GROUP 9. ABSTRACT (Continue on reverse if necessa FIELD GROUP SUB-GROUP 9. ABSTRACT (Continue on reverse if necessa The information theoret communication is considered. and private (to the sender a is adopted with K sender-red message transmitted by the patterns are investigated. we are able to compute the of also computed. 20. DISTRIBUTION / AVAILABILITY OF ABSTRACE EDUNCLASSIFIED/UNLIMITED SAME A Starker Starker S. Van Aken	18. SUBJECT TERMS (In order to ac and receiver) hop ceiver pairs with i-th sender. Bot Although the cha capacity region.	(Continue on rever requency-hop count for in poing pattern the i-th re th synchronou unnel exhibit The asympto 21. ABSTRACT S Unclassi 22b. TELEPHONE (313) /C	spread-sp dependent as an inter ceiver onl as and asyr s memory f otic normal ceiver onlass fied fied	and identify by pectrum mul encoding a rference ch ly interest nchronous h in the latt lized sum c	block number) tiple-access and decoding annel model ded in the apping er case, apacity is

۷.

6

بد الد الدين

k

.


Capacity of Frequency-Hop Spread-Spectrum Multiple-Access Communication Systems

 $\mathbf{\Sigma}$

M.V. Hegde and W.E. Stark

Abstract

The information theoretic capacity of frequency-hop spread-spectrum multiple-access communication is considered. In order to account for independent encoding and decoding and private (to the sender and receiver) hopping patterns an interference channel model is adopted with K senderreceiver pairs with the i-th receiver only interested in the message transmitted by the *i*-th sender. Both synchronous and asynchronous hopping patterns are investigated. Although the channel exhibits memory in the latter case, we are able to compute the capacity region. The asymptotic normalized sum capacity is also computed. Accession For



NTIS GRA&I DTIC TAB Unannounced

Justification

Distribution/

Availability Codes Avail and/or

Special

By_

П

M.V	. Hegde	is with	the	Electrical	and	Computer	Engineering	Department,	Louisiana State
Universi	tv. Bato	n Roug	e. L/	Ν.					

W.E. Stark is with the Department of Electrical Engineering and Computer Science, University of Michigan, Ann Arbor, MI 48109-2122.

This work was supported by the Office of Naval Research under Contract N0014 85 K0545.

I. Introduction

In this paper we consider the multiple-access capability of frequency-hop spread-spectrum communication systems from an information theoretic viewpoint. This capability is calculated by modelling the communication system from the modulator input to the demodulator output as an interference channel and determining the capacity region of this channel. We examine synchronous and asynchronous hopping patterns and consider the cases of side information at the receiver and no side information at the receiver.

There have been several recent studies of multiple-access performance of spread-spectrum communication systems [1,3]. These have concerned themselves with the probability of error of packets or codewords over such multiple-access channels using specific codes, typically Reed-Solomon codes. For the (much harder to analyze) unslotted channel they have used bounding techniques to approximate the packet or codeword error probability [4]. In this paper we address the issue of performance with the best possible codes. Here we examine only the slotted channel with both synchronous and asynchronous hopping each with and without side information and determine the capacity region.

We do not allow cooperation between users either at the encoder or at the decoder. This makes the interference channel model more appropriate to our situation rather than the multiple-access channels. Using this model we are able to calculate the capacity region in each of the cases mentioned above. We then focus our attention on the largest possible total rate that can be achieved by all

users.

II. Channel Models

The model for multiple-access frequency-hop spread-spectrum communication consists of K source-receiver pairs with the *i*-th source desiring to communicate only with its corresponding receiver over a common channel (See Fig. 1). There are K separate encoder devices: one for each source. The i-th encoder has as its input only the messages from the i-th source and produces a symbol $x^{(i)} \in \mathbf{X}$ (the common input alphabet). This symbol is transmitted by modulating and frequency-hopping the desired symbol. The i-th receiver examines its assigned hopping pattern demodulates the received waveform and produces the output symbol $y^{(i)} \in \mathbf{Y}$ (the common output alphabet). Decoding is done independently at the *i*-th receiver. The *i*-th source may transmit one of $\lfloor 2^{nR_i} \rfloor$ messages and this is then encoded by the *i*-th encoder, modulated using one of M signals, and then frequency hopped by the i-th frequency hopper to one of qfrequency slots. The hopping patterns are modelled by independent sequences equiprobable over the g slots. Thus each component of each of the K input vectors of length n is chosen from the common alphabet $\{1, 2, ..., M\}$. We assume l channel symbols are transmitted per hop and this in incorporated into the channel alphabet size M. We assume that the channel is slotted and thus the number of transmissions during a slot is constant.

The hopping patterns we consider are modelled by independent sequences,

one for each sender-receiver pair, equiprobable over the q slots. In the case of synchronous hopping this makes the channel hits (i.e. the event of more than one user transmitting over the same frequency slot) independent. However, in the case of asynchronous hopping patterns, knowledge about past hits by a particular user affects this user's knowledge about the distribution of the frequency slots used by the K-1 other users and so the sequence of hits for any particular user exhibits memory. Moreover, it turns out that this sequence is not even Markovian [5]. In this paper we demonstrate that this sequence is a function of an underlying Markov chain which enables us to treat the marginal channels in the asynchronous case as finite state channels thereby allowing us to compute the capacity regions of the K-user channel with asynchronous hopping in both the case with side information at the receiver (knowledge about whether each received symbol was hit or not) and the case with no side information at the receiver. We consider only the noise arising from interference due to other users and do not include any other background noise in our analysis (although it would not be difficult to do so).

С

Case A: Synchronous Hopping-Side Information Available

We first examine the case of synchronous hopping patterns and thus consider a memoryless channel model (since the symbol hits are independent in this case). The side information referred to is the awareness of each of the K decoders about whether or not there was a hit on the corresponding transmission. The symbols hit are erased. This model is shown in Fig. 2(a). It is easy to see that

$$\epsilon_A = P\{erasure\} = 1 - (1 - p)^{K-1} \tag{1}$$

where p = 1/q.

Case B: Synchronous Hopping-No Side Information Available

Here again synchronous hopping is considered but in this case the decoders do not receive any information about hits on each symbol. Thus the hits remain undetected and cause a symbol error with probability e_0 (see Fig. 2(b))

$$\epsilon_B/(M-1) = P\{error\} = (1 - (1-p)^{K-1})\epsilon_0/(M-1).$$
(2)

Note that in our model we do not distinguish between the case of two users colliding or more than two users colliding.

Case C: Asynchronous Hopping-Side Information Available

We now address the situation where the hopping is asynchronous and the receivers have side information which enables the demodulator and decoder to determine which symbols have been hit. It is assumed that all symbols that have been hit are erased. We need to introduce some notation which we do with the aid of Fig. 3. Each user employs a hopping pattern with frequencies chosen uniformly from the set $\{1, ..., q\}$ and independently of the frequencies chosen by the other users. We denote the random hopping pattern for user i as $\{F_{i,j}, j = 0, 1, ...\}$. (All capital letters will denote random quantities (variables or vectors), and the corresponding lower-case letters will denote particular realizations of these random quantities). Observe that 2 channel symbols of user i overlap with the

j-th channel symbol of user 1. We define the frequency possibly interfering with the transmission by user one in the *j*-th hop on the right (see Fig. 3) as $F_{i,j}$ and $(F_{2,j}, ..., F_{K,j})$ as \tilde{F}_j . Now suppose all K users are transmitting packets and receiver 1 (which desires to receive user 1's messages) locks onto user 1's hopping pattern. We assume that user 1 transmits using frequencies $F_{1,j}, F_{2,j}, ..., F_{n,j}$. We denote by $H_j, j = 1, ..., n, n$ binary random variables such that $H_j = 1$ if the *j*-th symbol transmitted by user 1 is hit (i.e. if at least one of the other K - 1 users uses the same frequency during the slot corresponding to the jth channel symbol) and $H_j = 0$ otherwise. We note that $H_j = 1$ if and only if $F_{1,j} \in \tilde{F}_{j-1} \cup \tilde{F}_j$. We also will need the binary random variables H_j^L , H_j^R , j = 1, 2, ..., n defined as follows

Ľ

$$H_j^L = egin{cases} 1 & F_{1,j} \in ilde{F}_{j-1} \ 0 & ext{otherwise}, \ \end{bmatrix}$$
 $H_j^R = egin{cases} 1 & F_{1,j} \in ilde{F}_j \ 0 & ext{otherwise}. \end{bmatrix}$

Finally, let S_i^j be the number of frequency slots out of time slots i, i + 1, ..., jof user 1 that have been hit.

Note that in the model we have just described the set $\{F_{i,j}; i = 1, 2, ..., K, j = 0, 1, ..., n\}$ is an independent identically distributed (i.i.d.) set of random variables with each $F_{i,j}$ being uniformly distributed on the set 1, 2, ..., q and consequently $\{\tilde{F}_j; j = 0, 1, ..., n\}$ is an i.i.d. sequence. Also $H_j = 1$ if and only if $H_j^L = 1$ or $H_j^R = 1$ and $S_i^j = H_i + ... + H_j$. Now we can state our key lemma.

Lemma 1: The sequence (H_j^L, H_j^R) is a Markov chain.

Proof: See Appendix A.

Note: In the sequence $(...H_{j-1}^{L}, H_{j-1}^{R}, H_{j}^{L}, H_{j}^{R}, ...), H_{j}^{L}$ depends on H_{j-1}^{R} but is independent of H_{j-1}^{L} and H_{j}^{R} . The reason why H_{j} is not a Markov chain (for K > 2) is that knowledge of $H_{j-1}, H_{j-2}, ...$ affects our posteriori distribution of $\tilde{F}_{k}, k = j - 1, j - 2, ...$ and thereby H_{j-1}^{R} thus making

$$P(H_j|H_{j-1}, H_{j-2}, ...) \neq P(H_j|H_{j-1}).$$

Since $H_j = (H_j^L \text{ or } H_j^R)$ we recognize that the sequence of symbol hits is really a function of the underlying stationary Markov chain (H_j^L, H_j^R) with four states *viz.* $(H_j^L, H_j^R) = (0,0), (0,1), (1,0), \text{ or } (1,1)$. For the sake of brevity we use $U_j^{(i)}$ to denote the state of the component channel between the *i*-th sender and the corresponding receiver during the *j*-th symbol transmission i.e. $U_j^{(i)} = (H_j^L, H_j^R)$ for the *i*-th component channel.

This Markov chain is shown in Fig. 4 and the transition probabilities are calculated in Appendix B. In the K-user situation each of the K component channels (between the *i*-th sender and the corresponding receiver) is thus a finite state channel. Corresponding to state a=(0,0) we have a noiseless channel and corresponding to states b=(0,1), c=(1,0) or d=(1,1) (i.e. a hit on the current symbol) we have a channel which puts out an erasure symbol.

Case D: Asynchronous Hopping - No Side Information Available

Finally we address the case where the hopping is asynchronous and the decoders receive no information about whether a symbol is hit or not. Hits are thus undetected and cause errors with probability e_0 . The component channel in this case may be modelled as an *M*-ary input *M*-ary output channel where the output letters Y_j associated with the input X_j are given by $Y_j = X_j \oplus H_j R_j$ where H_j is the random variable (defined earlier) which is 1 if the *j*-th symbol was hit and is 0 otherwise and R_j is a random variable independent of the input and independent of H_j with a distribution on $\{0, 1, ..., M - 1\}$ such that $P(R_j = 0) = 1 - e_0$ and $P(R_j = l) = e_0/(M - 1)$ for l = 1, 2, ..., M - 1. Finally the addition \oplus is modulo *M* addition.

III. Capacity Regions

We observe that in both the synchronous cases our models are a simple case of a K-user discrete memoryless interference channel, i.e. a channel characterized by a probability density $p(y^{(1)}, ..., y^{(K)} | x^{(1)}, ..., x^{(K)})$ with the *i*-th sender trying to communicate with the *i*-th receiver through independent encoders and decoders. The capacity region for such channel is not known in general but various inner and outer bounds have been developed for it [6]. Our channels fall into a simple class known as separated channels for which the marginal probabilities $p(y^{(i)}|x^{(1)},...,x^{(K)})$ do not depend on $x^{(j)}$ $j \neq i$, i.e.

$$p(y^{(i)}|x^{(1)},...,x^{(K)}) = p(y^{(i)}|x^{(i)}).$$

Since the capacity region depends only upon the marginal probabilities $p(y^{(i)}|x^{(1)}, ..., x^{(K)})$ we see from the converse to the coding theorem for the two user channel that the maximum rate of reliable transmission for the ith sender-receiver pair cannot be more that $\max_{Q_i} I(X_i; Y_i)$ where X_i and Y_i are related by the conditional probability distribution $p(y^{(i)}|x^{(i)})$. This rate can be actually achieved by maximizing each Q_i individually and hence we see that the capacity region is

$$0 \le R_i \le C_i \tag{3}$$

where $C_i = \max_{Q_i} I(X_i; Y_i)$.

In the asynchronous case we similarly see that

$$p(y^{(i)}|x^{(1)}, ..., x^{(i)}, ..., x^{(K)}, u^{(1)}, u^{(2)}, ..., u^{(K)}) = p(y^{(i)}|x^{(i)}, u^{(i)})$$

where the $u^{(i)}$'s are the states of the underlying Markov chain corresponding to the *i*-th sender-receiver pair. Thus again from the converse to the coding theorem for the single user channel [9] the maximum rate of reliable information transmission cannot be more than the capacity of this finite state two user channel. Since we can actually achieve this rate by suitable choice of input probabilities (in fact, by i.i.d. inputs) we see that the capacity region of this communication system is

$$0 \leq R_i \leq C_i, \quad 1 \leq i \leq K \tag{4}$$

where C_i is the capacity of the finite state channel corresponding to the ith sender-receiver pair.

We now calculate the interference capacities for the models described above. Case A: (Synchronous Hopping, Side Information Available)

$$R_i \leq C_i = (1 - \epsilon_A) \log_2 M, \quad i = 1, \dots, K \tag{5}$$

where q is fixed. The sum of the rates of the individual users, $R_{sum} = \sum_{i=1}^{K} R_i$, is maximized by

$$K^* = \frac{-1}{\ln(1-p)}$$

for which the sum rate is

$$R_{sum} \leq C_{sum} \triangleq \sum_{i=1}^{K} C_i = \frac{-1}{\ln(1-p)} \frac{e^{-1}}{1-p} \log_2 M.$$

For large q the optimum number of users approaches q, i.e.

$$\lim_{q \to \infty} \frac{T^*}{q} = 1 \tag{6}$$

and

.

$$\lim_{q\to\infty}\frac{T^*C_i}{q}=e^{-1}\log_2 M.$$
(7)

Case B: (Synchronous Hopping, No Side Information Available)

$$R_i \leq C_i = \log_2 M - h_M(\epsilon_B), \quad i = 1, \dots, K$$
(8)

and

$$R_{sum} \leq C_{sum} = K(\log_2 M - h_M(\epsilon_B)) \tag{9}$$

where

$$h_{\mathcal{M}}(x) \stackrel{\Delta}{=} -x \log_{\mathcal{M}}(x/(M-1)) - (1-x) \log_{\mathcal{M}}(1-x). \tag{10}$$

The limiting sum capacity for M = 2 and $K = \lambda q$ with λ fixed is

$$\lim_{q\to\infty}\frac{C_{sum}}{q}=\lambda(1-h_2(1-e^{-\lambda})). \tag{11}$$

Optimizing the above over λ gives $\lambda^* = 0.46$ and $\lim_{q \to \infty} q^{-1}C_{sum} = 0.143$.

Case C: (Asynchronous Hopping, Side Information Available)

The channel model for the *i*-th user is a finite state channel with four states a, b, c and d. Since the Markov chain $U_j = (H_j^L, H_j^R)$ is ergodic and its state sequence is independent of the input we see that our channel model belongs to the class of indecomposable finite-state channels with no intersymbol interference memory. We calculate the capacity C_i of the *i*th component channel as follows (see [9]).

$$C_i = \lim_{n \to \infty} \max_{Q_n(\mathbf{z}^n)} \min_{u_0} \frac{I_Q(X^n; Y^n | u_0)}{n}$$

where $Q_n(.)$ is some *n*-dimensional joint density on the input and u_0 is some initial state of the Markov chain (H_j^L, H_j^R) . Since the channel is indecomposable and therefore C_i is independent of the initial state of the Markov chain and may be written as

$$C_i = \lim_{n \to \infty} \max_{Q_n(x^n)} \frac{I_Q(X^n; Y^n | u_0)}{n}$$

for any initial state u_0 . Now

$$I_Q(X^n; Y^n | u_0) = H(Y^n | u_0) - H(Y^n | X^n, u_0)$$

and

$$H(Y^{n}|u_{0}) \leq n(h_{M}(1-p(y_{j}^{(i)}=?|x_{j}^{(i)}=k)))$$

with equality achieved by equally inputs where $h_M(x)$ is given in (10) and $p(y_j^{(i)} = ?|x_j^{(i)} = k) = 1 - (1 - \frac{1}{e})^{2(K-1)}$ and k and i are arbitrary. Denoting $p(y_j^{(i)} = ?|x_j^{(i)} = k)$ as ϵ_C , we have

$$H(Y^n|X^n, u_0) = n[-\epsilon_C \log_M \epsilon_C - (1 - \epsilon_C) \log_M (1 - \epsilon_C)].$$

Now it is easy to verify that

$$C_i = (1 - \epsilon_C) \log_M (M - 1).$$

Hence

i

$$R_i \leq C_i = \{1 - [1 - (1 - \frac{1}{q})^{2(K-1)}]\} \log_2 M, \quad i = 1, ..., K$$
(12)

is the capacity region of the K-user channel in this case. Asymptotically as the number of frequency slots, q, approaches infinity with $K = \lambda q$, (λ some constant) we get

$$(1-(1-(1-\frac{1}{q})^{2(K-1)})) \rightarrow 1-(1-e^{-2\lambda})=e^{-2\lambda}.$$
 (13)

Hence, asymptotically $C_i = e^{-2\lambda} \log_2 M$. Optimizing

$$\lim_{q\to\infty} C_{\text{sum}}/q = \lim_{q\to\infty} \sum_i C_i/q = \lambda e^{-2\lambda} \log_2 M$$

over λ gives $\lambda^* = 0.5$ and $\lim_{q\to\infty} \sum_i C_i/q = 0.5e^{-1}\log_2 M$.

11

Case D: (Asynchronous Hopping, No Side Information Available)

In this case with asynchronous hopping and no side information available we calculate the capacity C_i of the *i*th component channel using, as in Case C,

$$C_i = \lim_{n \to \infty} \max_{Q_n(\mathbf{z}^n)} \min_{u_0} \frac{I_Q(X^n; Y^n | u_0)}{n}.$$

Again since the channel is indecomposable C_i is independent of the initial state of the Markov chain and may be written as

$$C_i = \lim_{n \to \infty} \max_{Q_n(x^n)} \frac{I_Q(X^n; Y^n | u_0)}{n}$$

for any initial state u_0 . Now

$$I_Q(X^n; Y^n | u_0) = H(Y^n | u_0) - H(Y^n | X^n, u_0)$$

= $H(Y^n | u_0) - H(V^n | u_0)$

where V_n is a 1 if an error occurred on the *n*-th symbol and is 0 otherwise. Hence

$$C_i = \lim_{n \to \infty} \max_{Q_n(s^n)} \frac{I_Q(X^n; Y^n | u_0)}{n} = \log M - H_{\infty}(V)$$
(13)

since $H(Y^n|u_0) \leq n \log M$ with equality for equally likely outputs which are achieved by equally likely inputs and since $\lim_{n\to\infty} \frac{1}{n}H(V^n|u_0)$ is independent of u_0 and is equal to $H_{\infty}(V)$, i. e. the entropy of the stationary random (non-Markovian) process $\{V_j\}$ which is a function of the Markov chain, $\{(H_j^L, H_j^R, R_j)\}$.

Computing the entropy of a function of a Markov process has been considered by Blackwell [11]. While a closed form expression for the capacity is not available in our case, tight upper and lower bounds are available [12]. Let $W_j = (H_j^L, H_j^R, R_j)$ be the state of a Markov chain and V_j the function of the state given by $V_j = 1$ if $H_j^L = H_j^R = 1$ and $R_j \neq 0$ and $V_j = 0$ otherwise. Then the entropy $H_{\infty}(V)$ of V_j is bounded as follows.

$$H(V_n|V_{n-1}, V_{n-2}, ..., V_1, W_0) \leq H_{\infty}(V) \leq H(V_n|V_{n-1}, V_{n-2}, ..., V_1).$$

Furthermore these bounds converge expontially fast in n to $H_{\infty}(V)$. From [12] it can be seen that the difference between the upper and lower bounds above is less than $D\rho^{n-1}$ where

$$D = \frac{N_D \log e}{N_1 \min_{i,j} m_{i,j}},$$

 N_1 and N_D are the minimum and maximum number of states colasped repectively by the function of the Markov chain (in our case $N_1 = M - 1$, $N_D = 3M + 1$), $m_{i,j}$ is the transition probabliity of the Markov chain W and

$$0 < \rho = 1 - \min_{i,j,k,m,n} \frac{N_1 m_{i,k} m_{k,n}}{m_{i,j} m_{j,m}} < 1.$$

In our model this convergence is especially rapid since for most parameters of interest the Markovian dependence of W_j on W_{j-1} is very "weak", i.e. the transition probabilities are almost independent of the previous state. If fact our numerical results show that the upper and lower bound are essentially identical for n = 2, even for moderate values of q. (For q = 50 the upper and lower bounds agree out to more than 8 significant digits). In Appendix C we show a sample calculation of the entropy used in the upper and lower bounds.

If we let $q \to \infty$ with $K = \lambda q(\lambda \text{ constant})$ we see that the stationary distribution of the Markov chain $\{U_i\}$ tends to the the conditional distribution $P(U_i|U_{i-1})$ with $P(U_j = 00) = 1 - e^{-2\lambda}$, $P(U_j = 01) = P(U_j = 10) = e^{-\lambda}(1 - e^{-\lambda})$ and $P(U_j = 11) = (1 - e^{-\lambda})^2$. Thus for large q (and $K = \lambda q$) the U_i become independent. Thus for the case of errors occurring with probability (M - 1)/Mgiven a hit occurs, asymptotically as K and q become large with $K/q \rightarrow \lambda$

$$\frac{C_{sum}}{q} = \lambda (\log M - h_M(e^{-2\lambda})). \tag{14}$$

Now it is easy to see that the asymptotic normalized capacity of this asynchronous case is exactly half of the synchronous normalized capacity when optimized over λ .

IV. Numerical Results and Conclusions

In Fig. 5 we show the sum capacity for the case of synchronous hopping with q = 50 and M = 2 while in Fig. 6 we show the sum capacity for the case of asynchronous hopping with q = 50 and M = 2. When there is no side information the errors are assumed to occur with probability 1/2. A careful examination of the numerical results show that q need not be very large for the asymptotic results to give a very accurate approximation to the capacity of these channels. Also the asymptotic value for the optimum number of simultaneous users is a good approximation for the actual value for finite q. For the asynchronous case without side information the upper and lower bounds were virtually identical for the case of q = 50. The tightness of the bounds is due to the fact that for even reasonable values of q the sequence of errors in the channel is essentially an i.i.d. process.

In this paper we have determined the multiple-access capability of frequencyhopped spread-spectrum for four different models. The interference is either modeled as causing errors with a given probability when two users hopped to the same frequency at the same time or as causing erasures. The key result was identifying the underlying Markov chain (H_j^L, H_j^R) or (H_j^L, H_j^R, R_j) . Using the Markovian properties of the underlying process allows one to recursively compute the error probabilities of block codes for these channels (see [8]) and for channels with combinations of errors and erasures.

APPENDIX A

Lemma 1: (H_j^l, H_j^R) is a Markov chain.

Proof:

$$P(H_{j}^{L}, H_{j}^{R} \mid H_{j-1}^{L}, H_{j-1}^{R}, H_{j-2}^{L}, H_{j-2}^{R}, H_{j-3}^{L}, H_{j-3}^{R}, \ldots)$$

$$= \frac{P(H_{j}^{L}, H_{j}^{R}, H_{j-1}^{L}, H_{j-1}^{R}, H_{j-2}^{L}, H_{j-2}^{R}, H_{j-3}^{L}, H_{j-3}^{R}, \ldots)}{P(H_{j-1}^{L}, H_{j-1}^{R}, H_{j-2}^{L}, H_{j-2}^{R}, \ldots)}$$

$$= \frac{A}{B} \qquad (say).$$

We write A as follows.

$$A = P(F_{1,j} \in_{j}^{L} \tilde{F}_{j-1}, F_{1,j} \in_{j}^{R} \tilde{F}_{j}, F_{1,j-1} \in_{j-1}^{L} \tilde{F}_{j-2}, F_{1,j-1} \in_{j-1}^{R} \tilde{F}_{j-1} \dots)$$

where \in_j^L is \in if $H_j^L = 1$ and \notin if $H_j^L = 0$ and \in_j^R is \in if $H_j^R = 1$ and \notin if $H_j^R = 0$. Now

$$A = \sum_{f_{1,j-1}} P(F_{1,j} \in_{j}^{R} \tilde{F}_{j-1}, F_{1,j} \in_{j}^{R} \tilde{F}_{j}, F_{1,j-1} \in_{j}^{L} \tilde{F}_{j-2}, F_{1,j-1} \in_{j-1}^{R} \tilde{F}_{j-1}, \dots | F_{1,j-1} = f_{1,j-1})$$

$$P(F_{1,j-1} = f_{1,j-1})$$

$$= \sum_{f_{1,j-1}} P(F_{1,j} \in_{j}^{L} \tilde{F}_{1-j}, F_{1,j} \in_{j}^{R} \tilde{F}_{j}, f_{1,j-1} \in_{j-2}^{L} F_{1,j-1} \in_{j}^{R} \tilde{F}_{j-1}, \dots) \frac{1}{q}$$

$$= \sum_{f_{1,j-1}} P(F_{1,j} \in_{j}^{L} \tilde{F}_{j-1}, F_{1,j} \in_{j}^{R} \tilde{F}_{j}, f_{1,j-1} \in_{j-1}^{R} \tilde{F}_{j-1})$$

$$\cdot P(f_{1,j-1} \in_{j-1}^{L} F_{j-2}, F_{1,j-1} \in_{j-2}^{L} \tilde{F}_{1,j}, \dots) \frac{1}{q}$$

using the independence of $F_{1,j}$, $F_{1,j-1}$, $F_{1,j-2}$, \tilde{F}_j , \tilde{F}_{j-1} , \tilde{F}_{j-2} ,... in the last equality. Now from the fact the $F_{i,j}$ for each user *i* is a random variable uniformly distributed over the set $\{1, \ldots, q\}$ and $F_{i,j}$ and $F_{k,j}$ are independent and identically distributed for $i \neq k$ we see that $P(F_{1,j} \in_j^L \tilde{F}_{j-1}, F_{1,j} \in_j^R \tilde{F}_j, f_{1,j-1} \in_{j-1}^R \tilde{F}_{j-1})$ is functionally independent of $f_{1,j-1}$. Thus

$$P(F_{1,j} \in_{j}^{L} \tilde{F}_{j-1}, F_{1,j} \in_{j}^{R} \tilde{F}_{j}, f_{1,j-1} \in_{j-1}^{L} \tilde{F}_{j-1})$$

$$\sum_{f_{1,j-1}} \frac{1}{q} P(f_{1,j-1} \in_{j-1}^{L} F_{j-2}, F_{1,j-2} \in_{j-2}^{L} \tilde{F}_{j-3} \dots)$$

$$= P(F_{1,j} \in_{j}^{L} \tilde{F}_{j-1}, F_{1,j} \in_{j}^{R} \tilde{F}_{j}, f_{1,j-1} \in_{j-1}^{R} \tilde{F}_{j-1})$$

$$P(F_{1,j-1} \in_{j-1}^{L} F_{j-2}, F_{1,j-2} \in_{j-2}^{L} \tilde{F}_{j-3} \dots).$$

Similarly it can be seen that

$$B = P(f_{1,j-1} \in_{j-1}^{R} \tilde{F}_{j-1}) P(F_{1,j-1} \in_{j-1}^{L} F_{j-2}, F_{1,j-2} \in_{j-2}^{L} F_{j-3} \dots)$$

and so

2.

$$\frac{A}{B} = \frac{P(F_{1,j} \in_{j-1}^{L} \tilde{F}_{j-1}, F_{1,j} \in_{j}^{R} F_{j}, f_{1,j-1} \in_{j-1}^{R} \tilde{F}_{j-1})}{P(f_{1,j-1} \in_{j-1}^{R} \tilde{F}_{j-1})} = P(H_{j}^{L}, H_{j}^{R} \mid H_{j-1}^{R}).$$

Clearly $P(H_j^L, H_j^R \mid H_{j-1}^L, H_{j-1}^R)$ will also be equal to $P(H_j^L, H_j^R \mid H_{j-1}^R)$. Thus the Lemma follows.

APPENDIX B

In this appendix we calculate the stationary probability distribution and transition probabilities for the Markov chain shown in Fig. 5. We will show how to calculate the stationary probability for one particular state. The calculations for the other states are similar and so we just state the result.

$$P\{H_j^L = 0, H_j^R = 0\} = P\{F_{1,j} \notin \tilde{F}_{j-1}, F_{1,j} \notin \tilde{F}_j\}$$

$$= \sum_{f_{1,j}} P\{f_{1,j} \notin \tilde{F}_{j-1}, f_{1,j} \notin \tilde{F}_j | F_{1,j} = f_{1,j}\} P\{F_{1,j} = f_{1,j}\}$$

$$= \frac{1}{q} \sum_{f_{1,j}} P\{f_{1,j} \notin \tilde{F}_{j-1} | F_{1,j} = f_{1,j}\} P\{f_{1,j} \notin \tilde{F}_j | F_{1,j} = f_{1,j}\}$$

$$= \frac{1}{q} \sum_{f_{1,j}} (1 - \frac{1}{q})^{K-1} (1 - \frac{1}{q})^{K-1}$$

$$= (1 - \frac{1}{q})^{2(K-1)}.$$

Similarly

$$P\{H_j^L = 0, H_j^R = 1\} = (1 - \frac{1}{q})^{K-1} [1 - (1 - \frac{1}{q})^{K-1}],$$

$$P\{H_j^L = 1, H_j^R = 0\} = (1 - \frac{1}{q})^{K-1} [1 - (1 - \frac{1}{q})^{K-1}],$$

$$P\{H_j^L = 1, H_j^R = 1\} = [1 - (1 - \frac{1}{q})^{(K-1)}]^2.$$

The transition probabilities of the Markov chain are easily determined once $q(i,k) = P\{H_j^L = i, H_{j-1}^R = k\}$ is determined. Let $\alpha = (1 - \frac{1}{q})^{K-1}$ and

 $\beta = (1 - \frac{2}{q})^{K-1}$. Then

$$q(0,0) = P\{H_j^L = 0, H_{j-1}^R = 0\}$$

= $\frac{1}{q^2} \sum_{f_{1,j}, f_{1,j-1}} P\{f_{1,j} \notin \tilde{F}_{j-1}, f_{1,j-1} \notin \tilde{F}_{j-1}\}$
= $\frac{1}{q^2} [q\alpha + q(q-1)\beta]$
= $\frac{1}{q} \alpha + (1 - \frac{1}{q})\beta,$

a

$$\begin{aligned} q(1,1) &= P\{H_j^L = 1, H_{j-1}^R = 1\} &= \frac{1}{q^2} \sum_{f_{1,j}, f_{1,j-1}} P\{f_{1,j} \in \tilde{F}_{j-1}, f_{1,j-1} \in \tilde{F}_{j-1}\} \\ &= \frac{1}{q^2} [q(1-\alpha) + q(q-1)\{2(1-\alpha) - (1-\beta)\}] \\ &= \frac{1}{q} (1-\alpha) + (1-\frac{1}{q})[2(1-\alpha) - (1-\beta)]. \end{aligned}$$

Due to symmetry it is easy to see that q(0,1) = q(1,0) and thus

$$q(0,1) = q(1,0) = (1-q(0,0)-q(1,1))/2$$
$$= (1-\frac{1}{q})(\alpha-\beta).$$

We now turn to the calculation of the transition probabilities for the Markov chain.

$$P\{H_j^L = l, H_j^R = m | H_{j-1}^R = n\} = \frac{P\{H_j^L = l, H_j^R = m, H_{j-1}^R = n\}}{P\{H_{j-1}^R = n\}}.$$

For the case l = 0, m = 1, n = 0 the numerator in the above expression can be written as

$$P\{H_j^L = l, \ H_j^R = m, \ H_{j-1}^R = n\} = \frac{1}{q^2} \sum_{f_{1,j}, f_{1,j-1}} P\{f_{1,j} \notin \tilde{F}_{j-1}, f_{1,j-1} \notin \tilde{F}_{j-1}\} P\{f_{1,j} \in \tilde{F}_j\}.$$

Since the last term does not depend on $f_{1,j}$ this term can be taken out of the summation we have

$$P\{H_j^L = 0, H_j^R = 1, H_{j-1}^R = 0\} = P\{H_j^L = 0, H_{j-1}^R = 1\}P\{H_j^R = 0\}.$$

It is easy to see that these operations also hold for any value l, m, n so we have in general that

$$P\{H_j^L = l, H_j^R = m, H_{j-1}^R = n\} = P\{H_j^L = l, H_{j-1}^R = m\}P\{H_j^R = n\}.$$

Thus

i.

1

$$p(l,m|n) \stackrel{\Delta}{=} P\{H_{j}^{L} = l, H_{j}^{R} = m | H_{j-1}^{R} = n\}$$

$$= \frac{P\{H_{j}^{L} = l, H_{j-1}^{R} = n\}P\{H_{j}^{R} = m\}}{P\{H_{j-1}^{R} = n\}}$$

$$= \frac{q(l,n)p(m)}{p(n)}$$

where $p(k) = P\{H_j^R = k\}$. Letting a = (0,0), b = (0,1), c = (1,0) and d = (1,1)and $p_{i,l} = P(H_j^L, H_j^R) = i | (H_{j-1}^L, H_{j-1}^R) = l)$, the transition probabilities, are given as

$$p_{a,a} = p_{a,c} = p(0,0|0) = \frac{1}{q}\alpha + (1-\frac{1}{q})\beta,$$

$$p_{b,a} = p_{b,c} = p(0,1|0) = [\frac{1}{q}\alpha + (1-\frac{1}{q})\beta](\frac{1-\alpha}{\alpha}),$$

$$p_{e,a} = p_{e,e} = p(1,0|0) = (1-\frac{1}{q})(\alpha-\beta),$$

$$p_{d,a} = p_{d,c} = p(1,1|0) = (1-\frac{1}{q})(\alpha-\beta)(\frac{1-\alpha}{\alpha}),$$

$$p_{a,b} = p_{a,d} = p(0,0|1) = (1-\frac{1}{q})(\alpha-\beta)(\frac{\alpha}{1-\alpha}),$$

$$p_{b,b} = p_{b,d} = p(0,1|1) = (1-\frac{1}{q})(\alpha-\beta),$$

$$p_{c,b} = p_{c,d} = p(1,0|1) = [\frac{1}{q}(1-\alpha) + (1-\frac{1}{q})(2(1-\alpha) - (1-\beta))](\frac{\alpha}{1-\alpha}),$$

$$p_{d,b} = p_{d,d} = p(1,1|1) = \frac{1}{q}(1-\alpha) + (1-\frac{1}{q})[2(1-\alpha) - (1-\beta)].$$

APPENDIX C

In this Appendix we give a few sample calculations for the joint distributions of the random variable V_j , a function of the Markov chain $W_j = (H_j^L, H_j^R, R_j)$. That this is a Markov chain is an easy consequence of the fact that (H_j^L, H_j^R) is a Markov chain and is independent of $\{R_j\}$ which is an i.i.d. process.

First let $U_j = (H_j^L, H_j^R)$ with a = (0, 0), b = (0, 1), c = (1, 0), and d = (1, 1). The upper bound to the entropy of V_j is determined from the joint distribution of V_j . We will do a sample calculation of the joint distribution for one particluar argument for n = 2 and n = 3 and list the results for other arguments. The distributions of V_j will be calculated in terms of the distributions of the Markov chain U_j and the joint distribution of the process $\{R_j\}$. Since R_j is an i.i.d. process the joint distribution is easy to calculate. The joint distribution of U_j is easily calculated since it is a Markov chain.

The first order distribution of V_j is calculated as follows.

$$P(V_0 = 0) = P(H_0 = 0 \text{ or } R_0 = 0) = P(H_0 = 0) + P(H_0 = 1)P(R_0 = 0)$$
$$= P(U_0 = a) + P(U_0 \in B)P(R_0 = 0),$$

$$P(V_0 = 1) = P(H_0 = 1, R_0 = 1) = P(H_0 = 1)P(R_0 = 1)$$

= $P(U_0 \in B)P(R_0 \neq 1).$

The second order distribution is calculated as follows

$$P(V_1 = 0, V_0 = 0) = P(H_1 = 0 \text{ or } R_1 = 0, H_0 = 0 \text{ or } R_0 = 0)$$

$$= P(H_1 = 0, H_0 = 0 \text{ or } R_0 = 0)$$

$$+P(H_1 = 1, R_1 = 0, H_0 = 0 \text{ or } R_0 = 0)$$

$$= P(H_1 = 0, H_0 = 0) + P(H_1 = 0, H_0 = 1, R_0 = 0)$$

$$+P(H_1 = 1, R_1 = 0, H_0 = 0) + P(H_1 = 1, R_1 = 0, H_0 = 1, R_0 = 0)$$

$$= P(H_1 = 0, H_0 = 0) + P(H_1 = 0, H_0 = 1)P(R_0 = 0)$$

$$+P(H_1 = 1, H_0 = 0)P(R_1 = 0) + P(H_1 = 1, H_0 = 1)P(R_1 = 0, R_0 = 0)$$

$$= P(U_1 = a, U_0 = a) + P(U_1 = a, U_0 \in B)P(R_0 = 0)$$

$$+P(U_1 \in B, U_0 = a)P(R_1 = 0) + P(U_1 \in B, U_0 \in B)P(R_1 = 0, R_0 = 0).$$

Later we determine the joint distribution of (U_1, U_0) that will allow us to complete the calculation. The remaining components of the distribution are calculated in a similar fashion and so we just state the results.

$$P(V_1 = 0, V_0 = 1) = P(H_1 = 0 \text{ or } R_1 = 0, H_0 = 1, R_0 = 1)$$

= $P(U_1 = a, U_0 \in B) P(R_0 = 1) + P(U_1 \in B, U_0 \in B) P(R_1 = 0) P(R_0 = 1)$
 $P(V_1 = 1, V_0 = 0) = P(H_1 = 1, R_1 = 1, H_0 = 0 \text{ or } R_0 = 0)$
= $P(U_1 \in B, U_0 = a) P(R_1 = 1) + P(U_1 \in B, U_0 \in B) P(R_1 = 1) P(R_0 = 0)$

 $P(V_1 = 1, V_0 = 1) = 1 - P(V_1 = 1, V_0 = 0) - P(V_1 = 0, V_0 = 1) - P(V_1 = 0, V_0 = 0).$

For n = 3 the joint distribution is calculated using the same method as for n = 2. We obtain

····

ź

₽.

$$P(V_{2} = 0, V_{1} = 0, V_{0} = 0) = P(H_{2} = 0 \text{ or } R_{2} = 0, H_{1} = 0 \text{ or } R_{1} = 0, H_{0} = 0 \text{ or } R_{0} = 0)$$

$$= P(U_{2} = a, U_{1} = a, U_{0} = a)$$

$$+ P(U_{2} = a, U_{1} \in B, U_{0} = a)P(R_{1} = 0)$$

$$+ P(U_{2} = a, U_{1} = a, U_{0} \in B)P(R_{0} = 0)$$

$$+ P(U_{2} = a, U_{1} \in B, U_{0} \in B)P(R_{1} = 0, R_{0} = 0)$$

$$+ P(U_{2} \in B, U_{1} = a, U_{0} = a)P(R_{2} = 0)$$

$$+ P(U_{2} \in B, U_{1} \in B, U_{0} = a)P(R_{2} = 0, R_{1} = 0)$$

$$+ P(U_{2} \in B, U_{1} = a, U_{0} \in B)P(R_{2} = 0, R_{0} = 0)$$

$$+ P(U_{2} \in B, U_{1} \in B, U_{0} \in B)P(R_{2} = 0, R_{0} = 0)$$

$$P(V_2 = 1, V_1 = 0, V_0 = 0) = P(H_2 = 1, R_2 = 1, H_1 = 0 \text{ or } R_1 = 0, H_0 = 0 \text{ or } R_0 = 0)$$

$$= P(U_2 \in B, U_1 = a, U_0 = a)P(R_2 = 1)$$

$$+ P(U_2 \in B, U_1 \in B, U_0 = a)P(R_2 = 1, R_1 = 0)$$

$$+ P(U_2 \in B, U_1 = a, U_0 \in B)P(R_2 = 1, R_0 = 0)$$

$$+ P(U_2 \in B, U_1 \in B, U_0 \in B)P(R_2 = 1, R_1 = 0, R_0 = 0),$$

 $P(V_2 = 0, V_1 = 1, V_0 = 0) = P(H_2 = 0 \text{ or } R_2 = 0, H_1 = 1, R_1 = 1, H_0 = 0 \text{ or } R_0 = 0)$

i

$$= P(U_{2} = a, U_{1} \in B, U_{0} = a)P(R_{1} = 1)$$

$$+P(U_{2} = a, U_{1} \in B, U_{0} \in B)P(R_{1} = 1, R_{0} = 0)$$

$$+P(U_{2} \in B, U_{1} \in B, U_{0} = a)P(R_{2} = 0, R_{1} = 1)$$

$$+P(U_{2} \in B, U_{1} \in B, U_{0} \in B)P(R_{2} = 0, R_{1} = 1, R_{0} = 0),$$

$$P(V_2 = 1, V_1 = 1, V_0 = 0) = P(H_2 = 1, R_2 = 1, H_1 = 1, R_1 = 1, H_0 = 0 \text{ or } R_0 = 0)$$

= $P(U_2 \in B, U_1 \in B, U_0 = a) P(R_2 = 1, R_1 = 1)$
+ $P(U_2 \in B, U_1 \in B, U_0 \in B) P(R_2 = 1, R_1 = 1, R_0 = 0),$

$$P(V_{2} = 0, V_{1} = 0, V_{0} = 1) = P(H_{2} = 0 \text{ or } R_{2} = 0, H_{1} = 0 \text{ or } R_{1} = 0, H_{0} = 1, R_{0} = 1)$$

$$= P(U_{2} = a, U_{1} = a, U_{0} \in B)P(R_{0} = 1)$$

$$+ P(U_{2} = a, U_{1} \in B, U_{0} \in B)P(R_{1} = 0, R_{0} = 1)$$

$$+ P(U_{2} \in B, U_{1} = a, U_{0} \in B)P(R_{2} = 0, R_{0} = 1)$$

$$+ P(U_{2} \in B, U_{1} \in B, U_{0} \in B)P(R_{2} = 0, R_{1} = 0, R_{0} = 1),$$

$$P(V_2 = 1, V_1 = 0, V_0 = 1) = P(H_2 = 1, R_2 = 1, H_1 = 0 \text{ or } R_1 = 0, H_0 = 1, R_0 = 1)$$

= $P(U_2 \in B, U_1 = a, U_0 \in B) P(R_2 = 1, R_0 = 1)$
+ $P(U_2 \in B, U_1 \in B, U_0 \in B) P(R_2 = 1, R_1 = 0, R_0 = 1),$

$$P(V_2 = 0, V_1 = 1, V_0 = 1) = P(H_2 = 0 \text{ or } R_2 = 0, H_1 = 1, R_1 = 1, H_0 = 1, R_0 = 1)$$

= $P(U_2 = a, U_1 \in B, U_0 \in B)P(R_1 = 1, R_0 = 0)$
+ $P(U_2 \in B, U_1 \in B, U_0 \in B)P(R_2 = 0, R_1 = 1, R_0 = 1),$

$$P(V_2 = 1, V_1 = 1, V_0 = 1) = P(H_2 = 1, R_2 = 1, H_1 = 1, R_1 = 1, H_0 = 1, R_0 = 1)$$

= $P(U_2 \in B, U_1 \in B, U_0 \in B) P(R_2 = 1, R_1 = 1, R_0 = 0).$

Now since U_j is a Markov chain [10]

Ł

£.

Į

L

$$\begin{split} P(U_2 = a, U_1 = a, U_0 = a) &= P(U_2 = a | U_1 = a) P(U_1 = a | U_0 = a) P(U_0 = a) \\ P(U_2 = a, U_1 = a, U_0 \in B) &= P(U_2 = a | U_1 = a) P(U_1 = a | U_0 \in B) P(U_0 \in B) \\ P(U_2 = a, U_1 \in B, U_0 = a) &= \sum_{\gamma \in B} P(U_2 = a | U_1 = \gamma) P(U_1 = \gamma | U_0 = a) P(U_0 = a) \\ P(U_2 = a, U_1 \in B, U_0 \in B) &= \sum_{\gamma \in B} P(U_2 = a | U_1 = \gamma) P(U_1 = \gamma | U_0 \in B) P(U_0 \in B) \\ P(U_2 \in B, U_1 = a, U_0 = a) &= P(U_2 \in B | U_1 = a) P(U_1 = a | U_0 = a) P(U_0 = a) \\ P(U_2 \in B, U_1 = a, U_0 \in B) &= P(U_2 \in B | U_1 = a) P(U_1 = a | U_0 \in B) P(U_0 \in B) \\ P(U_2 \in B, U_1 = a, U_0 \in B) &= P(U_2 \in B | U_1 = a) P(U_1 = a | U_0 \in B) P(U_0 \in B) \\ P(U_2 \in B, U_1 \in B, U_0 = a) &= \sum_{\gamma \in B} P(U_2 \in B | U_1 = \gamma) P(U_1 = \gamma | U_0 = a) P(U_0 = a) \\ P(U_2 \in B, U_1 \in B, U_0 \in B) &= \sum_{\gamma \in B} P(U_2 \in B | U_1 = \gamma) P(U_1 = \gamma | U_0 = a) P(U_0 = a) \\ P(U_2 \in B, U_1 \in B, U_0 \in B) &= \sum_{\gamma \in B} P(U_2 \in B | U_1 = \gamma) P(U_1 = \gamma | U_0 \in B) P(U_0 \in B) . \end{split}$$

The transition probabilities above are calculated in terms of the transition probabilities of the Markov chain U_j which are determined in Appendix B.

 $P(U_j = a | U_{j-1} = a) = p_{a,a}$

$$P(U_{j} = a | U_{j-1} \in B) = P(U_{j} = a, U_{j-1} \in B) / P(U_{j} \in B)$$

$$= \frac{[P(U_{j} = a, U_{j-1} = b) + P(U_{j} = a, U_{j-1} = c) + P(U_{j} = a, U_{j-1} = d)]}{P(U_{j-1} = b) + P(U_{j-1} = c) + P(U_{j-1} = d)}$$

$$= \frac{p_{a,b}p_{b} + p_{a,c}p_{c} + p_{a,d}p_{d}}{p_{b} - p_{c} + p_{d}}$$

$$P(U_{j} \in B | U_{j-1} = a) = P(U_{j} = b | U_{j-1} = a) + P(U_{j} = c | U_{j-1} = a) + P(U_{j} = d | U_{j-1} = a)$$

$$= p_{b,a} + p_{c,a} + p_{d,a}$$

for any integer j.

Now consider the lower bound to the entropy, namely,

$$H(V_n|V_n-1,...,V_1,W_0).$$

Since R_0 is independent of V_j for all j it is easy to see that this entropy is the same as

$$H(V_n|V_{n-1},...,V_1,U_0).$$

To calculate this entropy we need to know the joint distribution of $(V_n, ..., V_1, U_0)$. The bound we use will be with n = 2. The second order distribution is given as follows.

$$P(V_{2} = 0, V_{1} = 0, U_{0} = i) = P(H_{2} = 0 \text{ or } R_{2} = 0, H_{1} = 0 \text{ or } R_{1} = 0, U_{0} = i)$$

$$= P(H_{2} = 0, H_{1} = 0, U_{0} = i)$$

$$+ P(H_{2} = 0, H_{1} = 1, R_{1} = 0, U_{0} = i)$$

$$+ P(H_{2} = 1, R_{2} = 0, H_{1} = 0, U_{0} = i)$$

$$+ P(H_{2} = 1, R_{2} = 0, H_{1} = 1, R_{1} = 0, U_{0} = i)$$

$$= P(H_{1} = 0, H_{1} = 0, U_{0} = i)$$

$$+P(H_{2} = 0, H_{1} = 1, U_{0} = i)P(R_{1} = 0)$$

$$+P(H_{2} = 1, H_{1} = 0, U_{0} = i)P(R_{2} = 0)$$

$$+P(H_{2} = 1, H_{1} = 1, U_{0} = i)P(R_{2} = 0, R_{1} = 0)$$

$$= P(U_{2} = a, U_{1} = a, U_{0} = i)$$

$$+P(U_{2} = a, U_{1} \in B, U_{0} = i)P(R_{1} = 0)$$

$$+P(U_{2} \in B, U_{1} = a, U_{0} = i)P(R_{2} = 0, R_{1} = 0)$$

$$+P(U_{2} \in B, U_{1} \in B, U_{0} = i)P(R_{2} = 0, R_{1} = 0)$$

$$P(V_2 = 1, V_1 = 0, U_0 = i) = P(H_2 = 1, R_2 = 1, H_1 = 0 \text{ or } R_1 = 0, U_0 = i)$$
$$= P(U_2 \in B, U_1 = a, U_0 = i)P(R_2 = 1)$$
$$+ P(U_2 \in B, U_1 \in B, U_0 = i)P(R_2 = 1, R_1 = 0),$$

<u>t</u>-4

·. .

$$P(V_2 = 0, V_1 = 1, U_0 = i) = P(H_2 = 0 \text{ or } R_2 = 0, H_1 = 1, R_i = 1, U_0 = i)$$
$$= P(U_2 = a, U_1 \in B, U_0 = i)P(R_1 = 1)$$
$$+ P(U_2 \in B, U_1 \in B, U_0 = i)P(R_2 = 0, R_1 = 1),$$

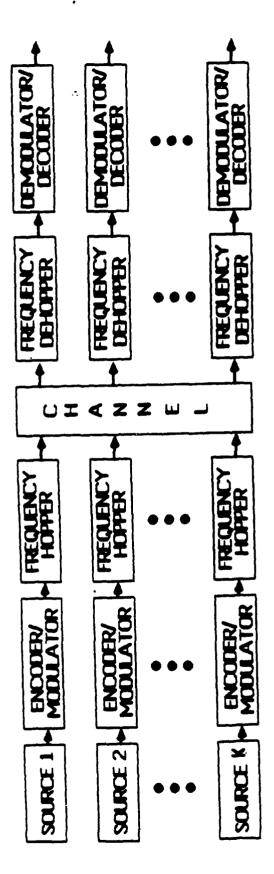
$$P(V_2 = 1, V_1 = 1, U_0 = i) = P(H_2 = 1, R_2 = 1, H_1 = 1, R_1 = 1, U_0 = i)$$
$$= P(U_2 \in B, U_1 \in B, U_0 = i)P(R_2 = 1, R_1 = 1).$$

References

بألياه ومناجعه المعادية

- [1] Sang-Wu Kim and W.E. Stark, "Optimal rate Reed-Solomon coding for frequency-hopped spread-spectrum multiple-access channels," to appear in IEEE Trans. on Communications.
- [2] M. Hegde and W.E. Stark, "Multiple-access capability of frequency-hopped spread-spectrum communication," Proceedings of the 1985 IEEE Military Communications Conference, pp. 575-579. 1985.
- [3] M.B. Pursley, "Frequency-hop transmission for satellite packet switching and terrestrial packet radio networks," *IEEE Trans. Info. Theory*, vol. 32, pp. 652-667, Sept. 1986.
- [4] U. Madhow, "Bounds and asymptotic results for the performance of asynchronous frequency-hop packet radio networks", Technical Report, U. S. Army Research Office, University of Illinois.
- [5] C. Frank and M.B. Pursley, "Comments on 'Packet error probabilities in frequency-hopped spread-spectrum packet radio networks - memoryless frequency-hopping patterns considered," to appear in *IEEE Trans. on Communications*, vol, pp. .
- [6] H. Sato, "Two-user communication channels," IEEE Trans. Info. Theory, vol. 23, pp. 295-304, May 1977.

- [7] M. Georgiopoulos, "Packet error probabilities in frequency-hopped spreadspectrum packet radio networks - memoryless frequency-hopping patterns considered," *IEEE Trans.on Communications*, vol. 36, pp. 720-723, July 1988.
- [8] M. Hegde and W.E. Stark, "On the error probability of coded frequencyhopped spread-spectrum multiple-access systems", submitted to IEEE Trans. on Communications.
- [9] R. Gallager, Information Theory and Reliable Communication. John Wiley and Sons, 1968.
- [10] E. Cinlar, Introduction to Stochastic Processes. Prentice Hall, 1975.
- [11] David Blackwell, "The entropy of functions of finite-state markov chains," First Prague Conference on Information Theory, pp. 13-20, 1957
- [12] John J. Birch, "Approximations for the entropy for functions of Markov chains," Annals of Mathematical Statistics, vol. 33, pp. 930-938, 1962.

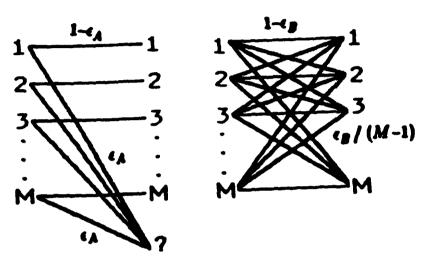


1.1

. .

Figure 1. Multi-user frequency-hop spread-spectrum communication system.

-



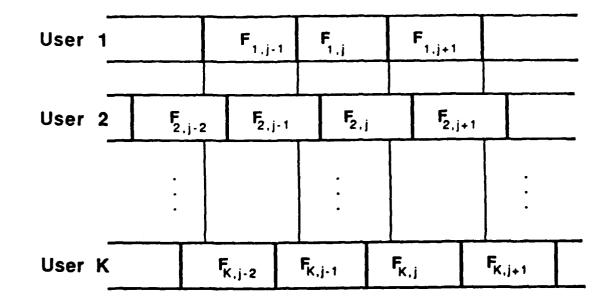
(a) Channel A

Ł.

....

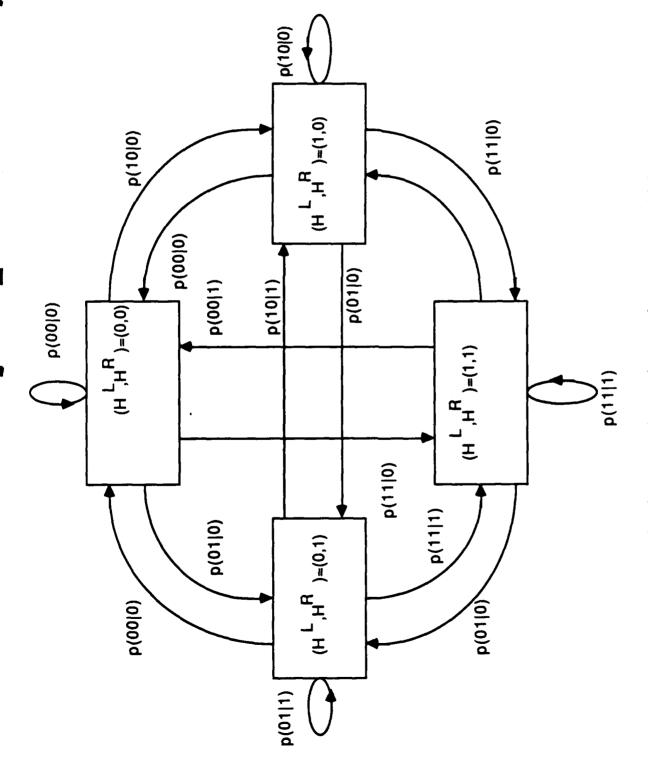
(b) Channel B

Fig. 2. Channel models for synchronous frequency hopped spread-spectrum communications system (a) with side information, (b) without side information.



۰. .

Fig. 3. Timing diagram for frequency-hopped multiple-access

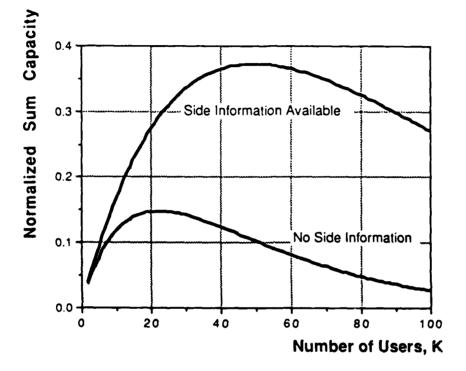


Ü

t

.

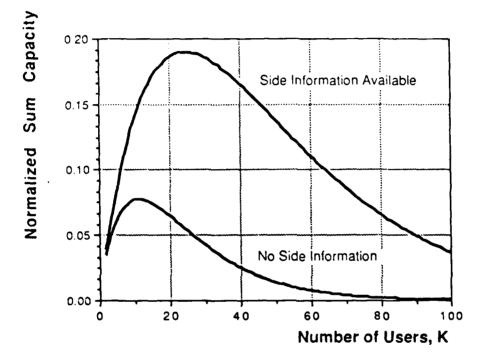




7,7

- -

Fig. 5. Normalized sum capacity for synchronous hopping with q = 50.



i

Fig. 6. Normalized sum capacity for asynchronous hopping with q = 50.

ï