OTIC FILE COP

Research Product 87-09

DIC ELECTE JUL 2 3 1987

The 1986 ARI Survey of U.S. Army Recruits: Codebook for Army Reserve/National Guard Survey Respondents

Manpower and Personnel Policy Research Group Manpower and Personnel Research Laboratory

April 1987

Approved for public release;
Distribution Unlimited

87 7 22 085



U. S. ARMY RESEARCH INSTITUTE FOR THE BEHAVIORAL AND SOCIAL SCIENCES

A Field Operating Agency under the Jurisdiction of the Deputy Chief of Staff for Personnel

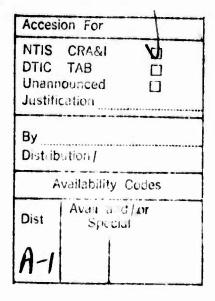
EDGAR M. JOHNSON Technical Director WM. DARRYL HENDERSON COL, IN Commanding

Research accomplished under contract for the Department of the Army

Data Recognition Corporation

Technical review by

Allyn Hertzbach Rebecca Pliske





NOTICES

FINAL QISPOSITION: This Research Product may be destroyed when it is no longer needed. Please do not return it to the U.S. Army Research Institute for the Behavioral and Social Sciences.

NOTE: This Research Product is not to be construed as an official Department of the Army document in its present form.

SECURITY CLASSIFICATION OF THIS PAGE (When Date Entered)

REPORT DOCUMENTATION	PAGE	READ INSTRUCTIONS BEFORE COMPLETING FORM
ARI Research Product 87-09		3. RECIPIENT'S CATALOG NUMBER
4. TITLE (and Subtille) THE 1986 ARI SURVEY OF U.S. ARMY RECRUITS: CODEBOOK FOR ARMY RESERVE/NATIONAL GUARD		5. TYPE OF REPORT & PERIOD COVERED Final Report June 1986-August 1986
SURVEY RESPONDENTS		6. PERFORMING ORG, REPORT NUMBER
- AUTHOR(s)		8. CONTRACT OR GRANT NUMBER(*)
Michael E. Benedict, Timothy W. Elig (ARI), and David W. Kopischke (Data Recognition Corporation)		DAAG29-81-D-0100
D. PERFORMING ORGANIZATION NAME AND ADDRESS Data Recognition Corporation	ss	10. PROGRAM ELEMENT, PROJECT, TASK AREA & WORK UNIT NUMBERS 20263731A792
7550 Market Place Drive		221H2
Eden Prairie, MN 55344		221R6
11. CONTROLLING OFFICE NAME AND ADDRESS U.S. Army Research Institute for the Behavioral		12. REPORT DATE April 1987
and Social Sciences 5001 Eisenhower Avenue, Alexandria, VA 22333-5600		13. NUMBER OF PAGES 941
14. MONITORING AGENCY NAME & ADDRESS(II different from Controlling Office)		15. SECURITY CLASS. (of this report)
		Unclassified
		15a. DECLASSIFICATION/DOWNGRADING SCHEDULE

16. DISTRIBUTION STATEMENT (of this Report)

Approved for public release; distribution unlimited.

17. DISTRIBUTION STATEMENT (of the ebetract entered in Block 20, if different from Report)

18. SUPPLEMENTARY NOTES Portions of this work were performed under a Scientific Services Agreement between the U.S. Army Research Office and Battelle Columbus Laboratories, Research Triangle Park, NC. These portions were funded by USAREC. ARI's technical monitor (Dr. Michael Benedict) and COR (Dr. Timothy Elig) were assigned by CPT Gary Pickens of USAREC.

19. KEY WORDS (Continue on reverse side if necessary and identify by block number)

Army recruiting Recruit demographics
Codebook Survey database files
Enlistment factors Army Reserve
New Recruit Survey Army National Guard

20. ABSTRACT (Continue on reverse side if necessary and identity by block number)

This is one of eight reports produced to document the 1986 Army Research Institute Survey of U.S. Army Recruits, also known as the New Recruit Survey (NRS). This volume concentrates on the data file documentation and the use of survey data obtained from Army Reserve and National Guard Respondents. A separate volume that documents the survey data files for Active Army respondents is available. A brief project overview is provided, as well as an instructional narrative pertaining to the codebook-based interpretations and use of the 1986 (Continued)

SECURITY CL SIFICATION OF THIS PAGE(When Data Entered)

ARI Research Product 87-09

20. (Continued)

data. Documentation is provided for the development of special variables from Army personnel records and recoding of survey items.

Other reports in this series provide more extensive background documentation of the 1986 New Recruit Survey. Tabular descriptions that present the preliminary results of the 1986 survey separately for each Army component are available.

The 1986 ARI Survey of U.S. Army Recruits: Codebook for Army Reserve/National Guard Survey Respondents

Michael E. Benedict and Timothy W. Elig U.S. Army Research Institute

David W. Kopischke
Data Recognition Corporation

for Contracting Officer's Representative Timothy W. Elig

Manpower and Personnel Policy Research Group Curtis L. Gilroy, Chief

Manpower and Personnel Research Laboratory Newell K. Eaton, Director

U.S. ARMY RESEARCH INSTITUTE FOR THE BEHAVIORAL AND SOCIAL SCIENCES 5001 Eisenhower Avenue, Alexandria, Virginia 22333-5600

Office, Deputy Chief of Staff for Personnel
Department of the Army

April 1987

Army Project Number 2Q263731A792

Manpower and Personnel

ARI Research Reports and Technical Reports are intended for sponsors of R&D tasks and for other research and military agencies. Any findings ready for implementation at the time of publication are presented in the last part of the Brief. Upon completion of a major phase of the task, formal recommendations for official action normally are conveyed to appropriate military agencies by briefing or Disposition Form.

This survey research was sponsored by the Directorate of Program Analysis and Evaluation, U.S. Army Recruiting Command, Office of the Deputy Chief of Staff for Personnel. The U.S. Army Recruiting Command provided funding for the survey instrumentation, field administration, database development, documentation, and tabular descriptions produced under the following task and delivery orders of the U.S. Army Research Office, Scientific Services Program, Contract No. DAAG29-81-D-0100:

Task Control No. 86-360, Delivery Order No. 2345; Task Control No. 86-361, Delivery Order No. 2317; Task Control No. 86-541, Delivery Order No. 2514.

The U.S. Army Research Institute provided personnel and funding for research planning, design, and analysis, as well as personnel for technical monitoring of the contracts, survey design, field administration and coordination, database development, and documentation. Edward L. Levine has been a sub-contractor for this effort, providing field administrator personnel and training. Data Recognition Corporation has also been a sub-contractor for this research, providing survey forms development, optical mark reading support, database construction, tabular analyses and supporting documentation.

ARI Project Staff:

Michael Benedict, Timothy Elig.

E. L. Levine Project Staff:

Cathlene Barry, William Brown, Brett Cohen, Debbie Goldsmith, Edward Levine, Peggy McPherson.

DRC Project Staff:

Luaina Hagen, Russell Hagen, David Kopischke, John LaBatte, Deborah Renneke.

The Army Research Institute (ARI) Enlistment Decision Surveys have become an important source of information to U.S. Army polic, makers and planners. Originally developed by ARI in 1982 under a commission by the Deputy Chief of Staff for Personnel, the surveys were intended to provide answers to questions concerning the enlistment motivations and demographic characteristics of incoming U.S. Army recruits. Complimenting these original information sources are the surveys' ability to track changes in new recruit characteristics over time, as well as to provide an opportunity for the collection of new, policy-relevant information during each survey administration.

The ARI New Recruit Surveys (NRS) of 1982 and 1983 were conducted at the request of the U.S. Army Deputy Chief of Staff for Personnel. Sponsorship of the 1984, 1985, and 1986 surveys was assumed by the U.S. Army Recruiting Command (USAREC), with the continuing interest of the Office of the Deputy Chief of Staff for Personnel (Memorandum of Agreement Between the U.S. Army Recruiting Command and the U.S. Army Research Institute, signed 16 May 1985 and 22 April 1985, Subject: Sponsorship of ARI Enlistment Decision Surveys; and letter, U.S. Army Recruiting Command, USARCPAE-RS, 7 April 1986, Subject: Direct Fund Authorization For 1986 New Recruit Survey).

Initial results of the 1986 survey have been provided in the form of briefings to the Commander of the U.S. Army Recruiting Command (on 6 Aug and 4 Dec 1986), the Director of Military Personnel Management (ODCSPER) (on 5 Dec 1986), and the Deputy Chief of Staff for Personnel (on 12 Dec 1986).

Specific policy and operational decisions have been made based on these results. For example, USAREC's dual-market recruiting and advertising operational plan was developed and continues to be monitored using analyses of NRS data. In addition, the survey effort has been transferred from a developmental effort at ARI to an operational tool of the Recruiting Command for monitoring recruiting policy and program implementation.

EDGAR M. JOHNSON
Technical Director

The U.S. Army Research Institute wishes to acknowledge the assistance and support of the many individuals who assumed important roles in site preparation, survey instrumentation, field administration, data preparation, data quality assurance, database construction, tabular analyses, and documentation of the 1986 ARI New Recruit Surveys. We especially appreciate the assistance and technical support provided by CPT Gary Pickens of the U.S. Army Recruiting Command. He is commended for his interest in this research effort, his cooperation in problem resolution, and his loyal and continued support.

We are grateful for the cooperation of the officers, enlisted, and civilian personnel at the eight U.S. Army Reception Battalions and acknowledge that this survey research project could not have succeeded without their support. These personnel worked directly with us during the scheduling, survey booklet distribution, and administration of the New Recruit Surveys, often extending their workdays in order to schedule the survey operations into their already hectic Summer "surge" processing of incoming new recruits.

Michael E. Benedict Timothy W. Elig David W. Kopischke

THE 1986 ARI SURVEY OF U.S. RECRUITS: CODEBOOK FOR ARMY RESERVE/NATIONAL GUARD SURVEY RESPONDENTS

EXECUTIVE SUMMARY

Requirement:

To obtain information concerning the enlistment motivations, attitudes, knowledge, and demographic characteristics of U.S. Army recruits at the time of initial entry into the service.

Procedures:

The 1986 ARI New Recruit Surveys (NRS-86) is the seventh in a series of survey research projects administered directly by ARI. The 1986 survey retains much of the same item content as presented to respondents in all previous versions while incorporating new questions on U.S. Army recruits' awareness of and interest in the Reserve Officer's Training Corps College programs; awareness, interest, and participation in U.S. Army enlistment incentives programs; new television programming; and intentions for using U.S. Army training to obtain training and skills for future civilian job opportunities.

The NRS data collection was conducted at the eight (8) U.S. Army Reception Battalions during June, July, and August of 1986. A modified Latin-Square design was employed to randomize the selection of survey weeks across all eight Reception Battalions during the field data collection periods. ARI coordinated with Reception Battalion Operations personnel in scheduling the administration dates and times.

Four separate forms of the ARI New Recruit Survey were administered to U.S. Army recruits. Forms "A", "B", and "C" were administered to Active U.S. Army (RA) recruits, and Form "D" was administered to U.S. Army Reserve and National Guard recruits. Active Army recruits had an equal chance of receiving any one of the three RA forms. The survey was self-administered following specific instructions that were provided by on-site contractor personnel. Recruits were instructed to mark the responses that fit them best, directly in the survey booklets.

Survey forms were registered as they were received at the contractor's site. Survey booklets were optically scanned and subjected to a post-edit programming process in which data accuracy was assured through manual verification of all write-in response items as well as investigations of light-mark reading errors for "Mark all that apply" questions. A technical manual, codebooks, tabulation volumes, and a report on the survey methodology, "lessons learned", and recommendations were produced.

Results:

A total of 6,374 Army Reserve and National Guard recruits were administered the 1986 New Recruit Survey. Based on U.S. Army military personnel records, 2,709 enlisted in the Army Reserve and 3,613 enlisted in the National Guard. 5242 had no prior military service, and 1,080 had prior military experience (the status for the remaining 52 was not ascertainable). The sampling plan utilized for this survey imposes restrictions on the generalizability of the survey results to the overall 1986 fiscal year U.S. Army accessions population. However, the survey research process was successful in collecting and providing current information related to new U.S. Army recruits.

Utilization:

The ARI New Recruit Surveys continue to provide information to U.S. Army policy makers and personnel planners about the quantity and quality of U.S. Army accessions. Specifically, information obtained from new recruits about their enlistment motivations, awareness and knowledge of enlistment incentives, and personal characteristics augments the available information on enlistment trends. Awareness of such trends is an integral part of the process of preparing to meet the U.S. Army's projected human resource requirements. Data and information from the 1986 New Recruit Surveys has been and will continue to be used for these purposes, as well as providing assessment information about recruits' media habits and preferences in order to maximize the effects of U.S. Army advertising.

THE 1986 ARI SURVEY OF U.S. ARMY RECRUITS: CODEBOOK FOR ARMY RESERVE/NATIONAL GUARD SURVEY RESPONDENTS

INTRODUCTION	1
Project Background	
GUIDE TO USING THE 1986 NRS CODEBOOK	6
	0000067
NON-SURVEY VARIABLE INCLUSION AND DEVELOPMENT CRITERIA	8
Administrator Header Sheet Variables	8 0 0
CODEBOOK INDEX BY QUESTION NUMBER	7
CODEBOOK INDEX BY VARIABLE NAME	5
LIST OF TABLES	
Table 1. Cross Reference of Survey Variable Name Changes	1
2. Comparison of 1986 NRS SAS and OS Database Missing Value Codes	7

CONTENTS (Continued)

	Paç	je
3.		
	Response Categories for Presentation in	
	Tabulation Volumes	9
4.	Recoding Logic of Survey Variables with	
	Combined Response Categories for Presentation	
	in Tabulation Volumes 2	! 1
5.	Creation of Variables from MEPRS/REQUEST	
	Data (Army Reserve/National Guard Components) 2	2
6.	Creation of NRS Crossing Variables	
	(U.S. Army Reserve Component)	31
7.	Creation of NRS Crossing Variables	
	(Army National Guard Component)	15
	LIST OF FIGURES	
	LIST OF FIGURES	
Figure 1.	New Recruit Survey ARI Data Collections	3
2.	Example of a 1986 Codebook Page	8

THE 1986 ARI SURVEY OF U.S. ARMY RECRUITS:
CODEBOOK FOR ARMY RESERVE/NATIONAL GUARD SURVEY RESPONDENTS ARI RP 87-09

INTRODUCTION

This Codebook is provided as a source of documentation for current and potential analysts and other users of the data collected through the 1986 U.S. Army Research Institute's New Recruit Surveys (NRS-86). This document is one of two codebooks that document the 1986 New Recruit Survey data files. This codebook volume contains information specific to U.S. Army Reserve/National Guard recruit respondents. A companion volume contains information specific to Active U.S. Army recruit survey respondents:

Benedict, M. E., Elig, T. W., & Kopischke, D. W. (1987a).

The 1986 ARI Survey of U.S. Army Recruits: Codebook for

Active Army Survey Respondents Alexandria, VA: U.S. Army

Research Institute for the Behavioral and Social Sciences.

(RP 87-08)

These two volumes provide sources of information that are crucial for the proper analysis of the 1986 New Recruit Survey data. Included in the content of these volumes are: (1) physical locations and labels for all survey variables, (2) frequency distributions for each survey variable, (3) information concerning the capture of data for variables derived from military record files, (4) crosswalks between forms of the 1986 survey, (5) item history information documenting changes in wording and coding among survey years, and (6) discussions of how to use and interpret the information contained in each codebook.

Preliminary results for 1986 New Recruit Survey items are reported in individual cross-tabulation volumes for selected recruit respondent populations by demographic and service-related variables. These tabulation volumes are:

- Benedict, M. E., Elig, T. W., & LaBatte, J. A. (1987e).

 The 1986 ARI Survey of U.S.Army Recruits: Tabular

 Description of NPS Army Reserve Accessions, Volume 1

 Alexandria, VA: U.S. Army Research Institute for the Behavioral and Social Sciences. (RP 87-12)
- Benedict, M. E., Elig, T. W., & LaBatte, J. A. (1987f).

 The 1986 ARI Survey of U.S. Army Recruits: Tabular

 Description of NPS Army Reserve Accessions, Volume 2

 Alexandria, VA: U.S. Army Research Institute for the Behavioral and Social Sciences. (RP 87-13)

- Benedict, M. E., Elig, T. W., & LaBatte, J. A. (1987g).

 The 1986 ARI Survey of U.S. Army Recruits: Tabular

 Description of NPS National Guard Accessions. Alexandria

 VA: U.S. Army Research Institute for the Behavioral and

 Social Sciences. (RP 87-14)
- Benedict, M. E., Elig, T. W., & LaBatte, J. A. (1987c).

 The 1986 ARI Survey of U.S. Army Recruits: Tabular

 Description of NPS (Active) Army Accessions, Volume 1.

 Alexandria, VA: U.S. Army Research Institute for the Behavioral and Social Sciences. (RP 87-10)
- Benedict, M. E., Elig, T. W., & LaBatte, J. A. (1987d).

 The 1986 ARI Survey of U.S. Army Recruits: Tabular

 Description of NPS (Active) Army Accessions, Volume 2.

 Alexandria, VA: U.S. Army Research Institute for the Behavioral and Social Sciences. (RP 87-11)

Volume One of the U.S. Army Reserve and Active U.S. Army tabulations presents tables of New Recruit Survey items crossed by selected recruit respondent demographics (i.e., sex, high school graduation year, race, etc.). Volume Two presents crossing variables that are descriptive of recruit respondents' enlistment environment (i.e., term of enlistment, recruiting brigade, age at DEP/ accessioning, etc.). The U.S. Army National Guard tabulations are limited to a single volume.

One additional report of possible interest to readers who are planning to conduct a similar survey contains the technical methodology used in the planning and execution of the 1986 NRS:

Benedict, M. E. (1987h). The 1986 ARI Survey of U.S. Army Recruits: Technical Manual. Alexandria, VA: U.S. Army Research Institute for the Benavioral and Social Sciences. (TR 735)

This report summarizes the project background and presents the survey methodology used in the design, tasking, administration, data capture, and documentation of the 1986 New Recruit Survey.

Project Background

The Army Research Institute (ARI) Enlistment Decision Surveys have become an important source of information to U.S. Army policy makers and planners. Originally developed by ARI in 1982 under a commission by the Deputy Chief of Staff for Personnel, the 1986 New Recruit Survey is the seventh of a series of survey research projects investigating new U.S. Army recruits. Previous survey research projects conducted in the series include: (1) Summer, 1982; (2) Summer, 1983; (3) Winter, 1983; (4) Summer, 1984; (5) Winter, 1984; and (6) Summer, 1985 (See Figure 1).

NEW RECRUIT SURVEY ARI DATA COLLECTIONS

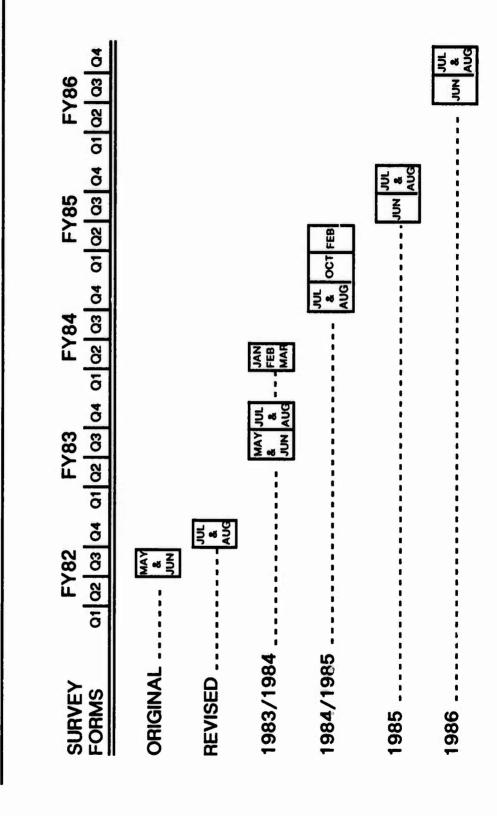


Figure 1. ARI New Recruit Survey data collections

This multi-year survey research endeavor has been conducted to measure the enlistment motivations, attitudes, knowledge, and personal characteristics of new recruits at the tiem of their initial entry into the U.S. Army. The ability to track changes in new recruit characteristics over time, as well as to provide an opportunity for the collection of new, policy-relevant information during each survey administration has provided an impetus for continuing the survey efforts.

Both the ARI New Recruit Surveys of 1982 and 1983 were conducted at the request of the U.S. Army Deputy Chief of Staff for Personnel. Sponsorship of the 1984, 1985, and 1986 surveys was assumed by the U.S. Army Recruiting Command, with the continuing interest of the Office of the Deputy Chief of Staff for Personnel. Although the sponsorship and specific question content has changed across time, the basic charter for these field research surveys has remained unchanged:

- Determine who is enlisting in the U.S. Army and why.
- Determine how to target recruiting resources to attract high quality recruits.
- Determine why recent recruits joined and their propensity to remain in the service.
- Determine which recruiting and advertising practices are proving the most effective and why.

In addition to addressing these specific objectives, the survey efforts have expanded the availability of research data by which U.S. Army enlistment and reenlistment decision processes can be modeled.

1986 New Recruit Survey Overview

The 1986 New Recruit Survey maintains the continuity of previous new recruit survey research efforts by collecting data from content areas common to all projects while providing a vehicle by which information of a recruiting policy or planning-critical nature could be obtained. The 1986 survey retains much of the same item content as presented to respondents in all previous versions while incorporating new questions on U.S. Army recruits' awareness of and interest in the Reserve Officer's Training Corps College programs and the New G.I. Bill program; awareness, interest, and participation in U.S. Army enlistment incentives programs; new television programming; and intentions for using U.S. Army training to obtain training and skills for future civilian job opportunities.

Dr. Edward L. Levine was contracted to administer the survey data collection at the eight (8) U.S. Army Reception Battalions during June, July, and August of 1986. Data Recognition Corporation was contracted to work with ARI in performing optically-scannable survey booklet design and instrumentation. They also were contracted for data capture, cleaning, database development, documentation, and tabular analyses.

A modified Latin-Square design was employed to randomize the selection of survey weeks across all eight Reception Battalion locations during the field data collection periods. ARI coordinated with Reception Battalion Operations personnel in scheduling the administration dates and times.

Four forms of the ARI New Recruit Survey were administered to U.S. Army recruits. Form "D" was administered to U.S. Army Reserve and National Guard recruits and forms "A", "B", and "C" were administered to Regular U.S. Army (RA) recruits. Regular Army recruits had an equal chance of receiving any one of the three RA forms. The survey was self-administered after specific instructions were provided by on-site contractor personnel. Recruit respondents were instructed to mark the responses that fit them best, directly in the survey booklets.

Survey forms were registered by Data Recognition Corporation personnel as they were received at the contractor's site. Survey booklets were optically scanned and verified through a post-edit programming process in which data accuracy was assured by manual verification of write-in response items and confirmation of optical mark reading errors for "Mark all that apply" questions.

A total of 14,362 U.S. Army recruits were administered the 1986 New Recruit Survey. Based on U.S. Army military personnel records, 13,117 had no prior military service, and 1,172 had prior military experience (the status for the remaining 73 was not ascertainable). The survey respondents were distributed across components as:

Regular	U.S. Army	Army
U.S. Army	Reserve	National Guard
7,988	2,709	3,613

The sampling plan utilized for this survey constrains the generalizability of the survey results to the overall 1986 fiscal year U.S. Army accessions population. However, the survey research process was successful in collecting and providing current information related to new U.S. Army recruits.

GUIDE TO USING THE 1986 NRS CODEBOOK

Codebook Contents

The 1986 ARI New Recruit Survey Codebooks document all survey variables: (a) self-reported, (b) derived from Operations Reporting Master File data, (c) especially created or recoded for tabulation volume production, and (d) editing/data control variables. The separate codebooks document the individual survey item banks respectively for Army Reserve/National Guard and Active Army respondents. The codebooks also provide frequency distributions of response categories for each item by SAS dataset response codes.

Each codebook also contains the physical file location of each survey variable on the "OS" formatted IBM-compatible database tape deliverable as well as the file location on the "SAS" formatted database tape deliverable.

The codebooks also provide users with a reference section for each survey variable generated in 1986 through the use of two tables located at the bottom of each codebook page. One table crossindexes the variable's survey question number to all four (4) 1986 NRS survey forms. A second table indicates the item history or whether or not the 1986 survey variable was also used in any of the 1982, 1983, 1984, or 1985 NRS survey efforts. When the exact or similar variable was present in a previous NRS administration, an indication is given to the user of what changes have occurred in the variable's questionnaire wording and coding across time.

Presentation of Variables in Codebook

In contrast to the codebooks for 1984 and 1985, the 1986 survey variables appear in the codebook in approximately the same order as they were experienced by the administrators and recruits who participated in the survey process. The first few variables represent administration information originally provided by survey administrators on separate survey "header" answer sheets. These variables are followed by survey self-report items (original and recoded), survey data quality flag variables, ORMF-derived variables, and crossing variables used in the tabulation volumes.

Variable Naming Conventions

Survey data control and administration variables and survey demographic variables were assigned alphabetic names. For example, the identification number automatically assigned to each respondent's survey booklet by the Data Recognition Corporation scanner is named "DRCID" and respondent gender is named "GENDER".

Survey variables that were used in previous ARI surveys and were not significantly altered by the conversion to an optical mark read booklet were assigned their original alphanumeric designations.

Survey variables that were used in all forms of previous ARI surveys but were significantly altered through wording and/or coding changes or by additions to possible response categories were assigned a designation by changing the original alphabetic prefix of the item to an "X". For example, the 1986 variables "X110A through X110M" represent substantial changes in the variables T110A-T110K of previous surveys. In 1985 the survey item allowed for an "Other" category and a response category of "In magazines". The 1986 survey item does not contain an "Other" response category and the response categories have been modified to include "In magazines you subscribe to or buy" and "In magazines you read at school".

Survey variables that were used exclusively in the Army Reserve/National Guard versions of previous ARI surveys but were significantly altered through wording and/or coding changes or by additions to possible response categories were assigned a designation by changing the original alphabetic prefix of the item to a "V" (e.g., U330 became V330).

Variables developed for and having their initial inclusion in the 1986 NRS were assigned sequential alphanumeric designations starting with "Y001".

Recoded survey variables were assigned their original survey item designation preceded by an "R". Those alphabetic variables that contained 8 letters were assigned a shortened version of their original name so as not to exceed eight (8) characters (e.g., the recoded form of variable WKSWORKP is named RWKSWKP).

ORMF-derived variables were assigned descriptive alphabetic and alphanumeric names. For example, educational level was assigned "EDLEV" and component was assigned "COMP".

Response error variables were assigned the names: MISSDOT, MISSA, MISSB, and MISSTOT. This naming convention continues that of 1984 and 1985 such that the names are based on the method by which the variables produced the numerical counts of SAS missing value codes:

MISSDOT	H.U	(Non-Response)
MISSA	"A"	(Multiple Response)
MISSB	"8"	(Out of Range)
MISSTOT	Tota	l Missing Values

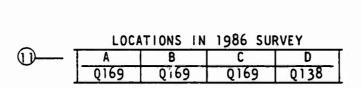
Those variables extracted for use in creating the cross-tabulation volumes were assigned descriptive alphabetic and alphanumeric names preceded by an "X". For example, educational level was assigned "XEDLEV" and sex was assigned "XSEX".

Ò

THE 1986 ARI SURVEY OF ARMY RECRUITS: CODEBOOK FOR SUMMER 86 USAR & ARNG SURVEY RESPONDENTS

2- X195A - ARE YOU A REGULAR HIGH SCHOOL DIPLOMA GRADUATE (NOT A GED) WITH A DIPLOMA FROM A STATE-RECOGNIZED (ACCREDITED) HIGH SCHOOL?

(I)—	6	RAW DATA S LENG 1188 2	® VALUE	SAS DATASET POSITION — 5 583 MEANING
	FREQ		VALUE	
	430	6.7		NO RESPONSE
	7	.1	Α	MULTIPLE RESPONSE ERROR
	28	. 4	L	INVALID SKIP
	17	.3	M	IMPLIED CONTINUATION
	1719	27.0	0	NO
	4173	65.5	1	YES - GO TO QUESTION #140
	6374	100.0	TOTALS	
	10	10		







EXPLANATION OF FIGURE 2

CONTENTS OF A CODEBOOK PAGE FOR AN NRS SURVEY ITEM

- 1 Codebook title.
- 2 Variable name.
- Statement of survey item. In some instances, item wording has been modified to be more interpretable as a stand—alone item on a codebook page. See the actual survey instruments in the User's Manual for exact wording of items. The word, "recoded" precedes the statement of the question for survey items that have been recoded for presentation in the tabulation volumes. A descriptive label is provided for variables which are not survey items.
- 4 Description of the location, i.e., card number, column number, and length of survey item on the OS data file.
- 5 Position of the variable on the SAS data file.
- 6 Counts of responses across response values.
- 7 Percentage of total responses represented by each value.
- 8 Actual (or recoded) response values.
- Explanation of the response value codes. Special codes were used to denote the various types of missing values: Derived values (i.e., ".", "A", "B", "C", "D", "G", "L", "M" and "N") were developed to denote missing values, multiple response errors, out—of-range values, valid skips, non-match with an ORMF record, invalid skips, implied continuation, and inconsistent with an ORMF record.
- 10 Total of response frequencies and percents.
- 11 Crosswalk of survey item across all survey forms of the 1986 NRS.
- 12 Indicator of 1986 NRS item appearance in previous NRS administrations:
 - o "NA" indicates the item did not appear in that survey year.
 - "Yes" indicates the item's appearance on at least one of the survey forms.
 - o "*" indicates a wording change between how the item text appears in the 1986 instrument and how it appears in previous survey questionnaire(s).
 - o "YES+" indicates differences in response categories between the 1986 and prior NRS.
 - o "YES^" indicates changes in both the 1986 question wording and response categories.
 - o "YES**" indicates a change in question wording between the 1984,1985, and 1986 NRS (on Form D only).
 - o "YES++" indicates differences in the response categories between the 1984, 1985, and 1986 NRS (on Form D only).
 - o "CHN" indicates a change in a variable name.
 - o "CHN*" indicates a change in 1986 wording or response categories.
 - o "CHN^" indicates a change in 1986 question wording and response category coding.
- 13 Codebook page number.

Example of a 1986 Codebook Page

Figure Two provides an example of the presentation of a 1986 survey item. The illustration is explained and references to page elements are provided in the text that follows.

<u>Variable Labels</u>. The 1986 NRS codebooks include statements of each of the actual survey questionnaire items that conform closely to the exact wording used in the survey booklets. Only a few of the codebook statements do not conform exactly to the original survey wording and in those cases analysts can refer to the actual survey instruments contained in the Appendixes of the 1986 Technical Manual.

<u>Descriptive Variable Information</u>. Information is provided in the 1986 codebooks that is specific to each survey variable. Each variable has codebook entries that (a) direct the user to the variable's file location in both the OS and SAS datasets, (b) list the response alternatives and corresponding SAS values, and (c) provide counts and percentages of responses for each value.

<u>Page Annotations</u>. Some codebook pages have been annotated with information of interest to analysts and other users of the 1986 NRS datasets. Pages have been annotated to provide (a) indications of those response distributions that were too lengthy to be presented in codebook tables, and (b) warnings when percentile totals do not sum to 100% due to rounding errors within the individual cells.

Survey Item History Tables. The 1986 NRS codebooks contain both "Locations in 1986 Survey" and "Item History" tables for individual variables at the bottom of each page. The "Locations in 1986 Survey" table references each item to a specific question number, page number, or header sheet. The individual table entries indicate whether the variable was included or not included in each of the four survey forms.

When variables appeared in any 1986 survey form, their location is entered in the table. Cells are left blank if variables did not appear in one or more of the 1986 survey forms. If variables appeared only on the administrator-completed header sheets, the word "HEADER" appears as the table entry. If variables were not assigned a survey question number, but appeared in the survey booklets (e.g., ROSTER), the page number where the item appeared is entered in the table.

The "Item History" table appears to the right of the "Locations in 1986 Survey" table. This table references 1986 variables to the 1982, 1983, 1984, and 1985 New Recruit Surveys. When variables used in the 1986 survey appeared in earlier surveys the word "YES" or "CHN" appears in the table cell corresponding to the year when it was previously used. The letters "NA" (Not Applicable) appear in those table cells when items were not previously used.

TABLE 1 NRS 86 SURVEY ITEM HISTORY

(1986 Items Similar to Previously Used Items)

1986 10	1985 ID	1984 10	1983 ID
Т759	Т759	TO75 (FORM D)	
V212	U212	T212 (FORM D)	T212 (FORM D)
V222	U222	U222	
XO27 (A,B,C) VO27 (D)	T027 T027	T027 T027	T27 T27
x066	то66	т066	т66
X110	T110	T110	T110
X111	TIII	T111	T111
X112	T122	T112	T!12
X113	T113	T113	T113
X114	T114	T114	T114
X115	T115	T115	T115
X140			T140
X157	Т157	T157	Т157
X173	T173	T173	T173
X178	в178	B178	B178 (FORMS B & D) T178 (FORMS A & C)
X185			T185
X 195	T195		T195
X207	T207		T207
X208	T208		T208
X209	T209	T209	Т209
X210	T201	T210	T210
X210	T210	T210	T210
X211	T211	T211	T211

X221	T221	T221	
X222	T222	T222	
X225	T225	T225	
X226	T226	T226	
X227	T227	T227	
X228	T228	T227	
X232	T232	T232	
X233	T233	T233	
X240	T240	T240	
X241	T241	T241	
X242	T242	T242	
X243	T243	T243	
X244	T244	T244	
X248	T248	T248	
X249	T249	T249	
X250	T250	T250	
X251	T251	T251	
X252	T252	T252	
X253	T253	T253	
X365	Т365	Т365	
X371		T371 (FORM G)	
X372		T372 (FORM G)	
X372		T372 (FORM G)	
X373		T373 (FORM G)	
X374		T374 (FORM G)	
X534-X565	T534-T565		

x628	T628		
X633	Т633		
X641	T641	••	
X652	Т652	T204	T204
X653	T653	T204	T204
x654	T654		
x658	T658		
x659	Т659		
x663	т663		
x664	Т664		
x667	т667		
X671	т671		
X672	Т672		
x673	т673		
x674	т674		
x675	т675		
x676	т676		
x677	т677		
x678	т678		
x679	т679		
x680	т680		
x681	т681		
x690	Т690		
x693	т693		
x694	T694		
X747	T747	T269	

X748	T748	T270	
x749	T749	T271	
X750	T750	T272	
X751	T751	T273	
X752	T752	T274	
X753	T753	T274	
X754	T754	T275	
Y008	т097	Т097	Т97
Y009	то98	то98	Т98
Y051	T052	T052	T52
Y053	Т059	Т059	Т59
Y054	Т059	T059	Т59
Y055	Т059	T059	T59
Y056	Т059	Т059	Т59
Y057	Т059	Т059	Т59
Y063	T254 T225	T254 T225	
Y064	T262	T262	
Y065	T262	T262	
Y066	T262	T262	
Y067	T262	T262	
Y109	T176	T176	Т176
Y110	T177	T177	T177
Y113	T183	T183	T183
Y114	T175	T175	T175
Y115	Т665		

Y117	T179		T179
Y118	T180		T180
Y119	T179		T179
Y120 Y121	T180 T181 & T184		T180 T181 & T184
Y123	T078 (FORM D)	T078 (FORM D)	
XIPENL	U242	U242	

Differences in item wording, response category additions and deletions, and coding between the 1986 survey and previous versions can also be distinguished. Item wording differences are indicated by:

YES*	Changes to Item Wording Only
YES+	Changes in Response Category Wording
YES^	Changes in Both Item Wording and Response Category Wording
YES**	Changes in Item Wording Only in Form D
YES++	Changes in Response Category Wording Only in Form D

"CHN" appears rather than "YES" when the name of the variable changes. See Table 1 for a cross reference of these variables to earlier names. Item coding changes and changes to response category coding are indicated by:

CHN*	Changes to Item Wording and Response Categories (Additions, Deletions)
CHN^	Changes to Item Wording and Response Category Coding

Extreme caution should be used in comparing these variables to other forms of the questions used in prior years. The name of the variable has been changed to indicate that the question and interpretation of responses has changed from previous versions of the survey.

<u>Missing Value Codes</u>. The following missing value codes are used to signify the occurrence of specific data conditions:

"." No Response/Missing on MEPRS/REQUEST (ORMF)

This code for numeric data (or the "Z" for character data) is used to signify that no response was made to a particular survey item or when used in conjunction with MEPRS/REQUEST variable the code signifies that a data field was blank for a particular respondent.

"A" Multiple Response Error

This code for numeric data (or the "X" for character data) signifies the presence of more than one response to an item that requested only a single choice.

"B" Out Of Range

This code for numeric data (or the "Y" for character data) signifies the presence of a response that was made that was outside of the normal range of response alternatives. For example, an individual responding that he/she looked for employment more than 52 weeks in the previous year.

"C" Valid Skip

This code for numeric data (or the " " (blank) for character data) signifies those respondents who were instructed to skip over certain questions, and who correctly followed the instruction.

"D" Question Not On Survey

This code for numeric data (or the "W" for character data) signifies that the survey form administered to certain respondents did not contain a particular item or items.

"G" No Match on MEPRS/REQUEST (ORMF)

This code for numeric data (or the "^" for character data) signifies that particular respondents could not be matched to the ORMF files.

"L" Invalid Skip

This code signifies that a respondent's choice on a skip pattern question should have resulted in his/her skipping to another question but the individua' actually responded to an item within a skip pattern. For example, respondents who reported that there was no junior ROTC program at their high school should not have answered questions about their participation in such a program.

This code signifies that a respondent failed to respond to a skip pattern selection question but answered items within the pattern. Therefore, respondents who did not indicate that there was a junior ROTC program at their high school and then answered the junior ROTC items would be assigned an "M" for the "skip" item of whether there was a junior ROTC program at their high school, indicating they answered the following items.

1986 NRS Database Coding Conventions

The two separate types of databases developed for the 1986 NRS do not contain identical missing value data codes. Table 2 compares the missing value codes for each database version.

Table 2
Comparison of 1986 NRS SAS and OS Database
Missing Value Codes

	Missing Val	ue Code	<u>Description</u>
	AS Alphabetic	OS Numeric Alphabetic	
	Z	-9 z	No Response
A	X	-8 x	Multiple Response
В	Y	-7 Y	Out-of Range
С	н н	-6 " "	Valid Skip
D	W	-5 W	Not on Survey
G	^	-3 ^	No Match on MEPRS/REQUEST
L	н н	-4 " "	Invalid Skip
M	11 11	-2 " "	Implied Continuation

Codebook Indexing System

The 1986 New Recruit Survey Codebook volume contains a dual indexing system for locating survey variable data. These indexes can be found on pages 37 through 72. The first index listing is sequenced by question number. After the presentation of 12 administration control items, the remaining items are listed in the same order as the questions appear in the original survey booklet (Form D). Each item listing presents the survey question number reference, the variable name, the variable label, and the page number location in the codebook.

The second index listing is sequenced alphabetically and numerically by variable name. Each item listing presents the variable name, the survey question number, the variable label, and the page number location in the codebook.

NON-SURVEY VARIABLE INCLUSION AND DEVELOPMENT CRITERIA

The following sections describe those variables that did not appear in the 1986 New Recruit Survey booklets yet are included in both the OS and SAS databases. Several types of non-survey specific variables are identifiable.

Administrator Header Sheet Variables

The 1986 New Recruit Survey was administered by contract personnel at the eight U.S. Army Reception Battalions. As a means of ensuring the accuracy of certain data, administrators were required to complete an optically scanned header sheet for each scheduled survey administration. The header sheet contained information that appears on the NRS databases as the following variables:

VARIABLE	DESCRIPTION
STATION	Station Where Survey Was Taken
SMO	Month Surveyed
SDAY	Day Surveyed
SYEAR	Year Surveyed
SWEEKDAY	Day of Week Surveyed
SCOIIA	Time Started Survey: Hour
SC011B	Time Started Survey: Minutes
FORM	Survey Form

Recoded Survey Variables

Five (5) survey variables were recoded for presentation in the tabulation volumes. These variables were generated for the purpose of combining response categories to produce fewer tabular response categories.

Table 3 lists the original and recoded variable names for those survey items with combined response categories that were included in the 1986 NRS database.

Table 3

Recoded Survey Variables with Combined Response Categories for Presentation in Tabulation Volumes

Original	Survey	Variable	Recoded	Survey	Variable
	WKSN	√ORK		. RWKSI	NWRK
	WKSW	ORK		. RWKS	VORK
	WKSL	оок		. RWKSI	_00K
	WKSW	ORKP		. RWKS	√KP
	WKSL	OOKP		. RWKSI	.KP

Table 4 documents the logic by which the original variable values and labels were recoded for tabular presentation purposes.

Table 4

Recoding Logic of Survey Variables with Combined Response Categories for Presentation in Tabulation Volumes

Original Format For "WKS" Variables

<u>Value</u>	Value Labels
•	No Response
A	Multiple Response Error
В	Out-of-Range
0	00 Weeks
1	01 Week
•	
•	
52	52 Weeks

Recoded Format For "WKS" Variables

Regrouping of Original Values		tecoded les/Labels
.,A,B	. 🚆	No Response/Missing
0	0 =	0 Weeks
01-04	1 =	1-4 Weeks
05-12	2 =	5-12 Weeks
13-26	3 =	13-26 Weeks
27-52	4 =	27-52 Weeks

MEPRS/REQUEST Derived Variables

Sixteen (16) variables were generated from MEPRS/REQUEST data fields on the ORMF for inclusion on the 1986 NRS database. Nine (9) of these variables were used to produce crossing variables for the tabulation volumes. Some of these variables were regrouped or combined in order to produce fewer tabular response categories. Other variables were combined in order to create a single unique database variable.

One variable was created for the 1986 NRS that does not appear in previous surveys. The variable CONEDRNG was created to document each respondent's educational attainment at the time of original contracting.

Table 5 presents the programming logic by which the MEPRS/REQUEST derived variables were developed. In order to follow the logic, this table presents the MEPRS/REQUEST variable or variables used to generate a new variable, followed by the derived SAS variable. The values and labels (when identifiable) are included for the MEPRS/REQUEST and SAS variables.

Tabulation Crossing Variables

Ten crossing variables were developed from the 1986 NRS data for use in producing the two volume set of Army Reserve tabulations. The Army Reserve crossing variables include gender (XSEX); highest educational attainment (XEDLEV2); test category from the 1980 youth norms original tables (XRMCAT80); marital status (XMARST); ethnic group membership (XPOPGRP); participation in the Split Training/Simultaneous Membership Programs (XPROG); Cash Enlistment Bonus incentive status of male, test category I-IIIB, high school seniors, high school diploma graduates and post-high school attenders only (XINCENT); recruiting brigade (XREGION); rural/urban setting of preenlistment residence (XRURURB); and age at accession (XAGEACC).

One survey crossing variable, XRURURB was developed directly from a survey item. The original variable values for T187 were combined prior to their inclusion in the database and tabulations. Table 6 also includes the logic for the creation of this crossing variable. The remaining Army Reserve crossing variables were created using two strategies. Some crossing variables were directly transcribed from the MEPRS/REQUEST data fields (e.g., gender and reserve incentive program participation). In other instances, MEPRS/REQUEST variables were regrouped or combined with other MEPRS/REQUEST and/or survey variables to produce the final tabulation crossing variables. Table 6 documents the logic used to transform the various data source elements into the 1986 NRS crossing variables.

Table 5

Creation of Summer 1986 NRS Database Variables from DRMF Data (USAR/ARNG Components)

ITEM: ENLISTMENT TYPE

MEPRS VAR LOCATION:	Z	! MEPRS VARIABLE NAME: RETYPE ! LOCATION: 704-709	RETYPE 704-705		SAS VARI	ABI	! SAS VARIABLE NAME: ETYPE !
VALUE		LABEL			VALUE		LABEL
-	H	- UNDEFINED			1	u	- NON-PRIOR SERVICE
φ	11			•	φ	**	SPLIT 1
7	**			•	7	11	SPLIT 2
60	**			-	6 0	H	PRIOR SERVICE REQUIRING
							TRAINING
13	11	= UNDEFINED			13	H	ROTC ENLISTMENT
MISSING	11	= BLANK				H	MISSING ON MEPRS/REQUEST
				_	c	*	NO MATCH ON MEDRS/REQUEST!

ITEM: MARITAL STATUS

MEPRS VA	RI	MEPRS VARIABLE NAME: MMSTAT	- ·	AS VARIA	181	SAS VARIABLE NAME: MARST
LOCAL TON:		681				
VALUE		LABEL		VALUE		LABEL
Ø	"	ANNULLED	_	80	Ħ	ANNULLED
٥	11	DIVORCED		4	H	DIVORCED
H	61	INTERLOCUTORY	_	4	11	DIVORCED
_		SEPARATED		ო	11	SEPARATEC
Σ	11	MARRIED		7	*	MARRIED
S	**	SINGLE		-	Ħ	SINGLE
3	H	WIDOWED		ς.	*	WIDOWED
ס	H	MARRIED-SPOUSE ALSO		8	11	MARRIED
		IN ARMY				
۵	**	SOLE PARENT		9	H	PARENT
MISSING	#	BLANK			Ħ	MISSING ON MEPRS/REQUEST
			_	ď	*	NO MATCH ON MEDDS/REGIFST!

ITEM: SEX

	-	 -				-	Ξ
X					MISSING ON MEPRS/REQUEST	AISSING ON MEPRS/REQUEST	NO MATCH ON MEPRS/REQUEST!
S					ō	ō	H
! SAS VARIABLE NAME: SEX		LABEL	MALE	FEMALE	MISSIM:	MISSING :	NO MATC
IAE				"		N	"
AS VAR		VALUE	-	7			g
-	-	 					
RSEX	535						
AME					_		
REQUEST VARIABLE NAME: RSEX	••	VALUE LABEL	= MALE	= FEMALE	= UNKNOWN	- BLANK	
REQUEST	LOCATION:	VALUE	-	7	0	MISSING	
IE: MSEX	192						
BLE NAME:		LABEL	MALE	FEMALE	- UNKNOWN	BLANK	
RI			н	ŧI	-	H	
MEPRS VARIABLE NAM	LOCATION:	VALUE	Σ	Ŀ	2	MISSING = BLANK	
 		 	-	-		-	-

ITEM: COMPONENT

ITEM: PRIOR SERVICE/NON-PRIOR SERVICE INDICATOR

MEPRS VARI LOCATION:	MEPRS VARIABLE NAME: LOCATION:	MPSNPS 155-156	! REQUEST VA	I REQUEST VARIABLE NAME: RPSNPS : SAS VARIABLE NAME: PRMILSER ! LOCATION: 588	E: RPSNPS		SAS VA	RIABLE NAME	: PRMILSER
VALUE	LABEL		! VALUE	LABEL			VALUE	LABEL	me (me)
٠,	= YES			= YES			-	= YES	
" N	- NO		* •	0N =		-	7	0N =	
MISSING	= BLANK		I MISSING	MISSING = BLANK				MISSIM =	- MISSING ON MEPRS/REQUEST !
						-	G	= NO MAT	= NO MATCH ON MEPRS/REQUEST!
			I * VALUE	* VALUE DIFFERENT THIS YEAR	IS YEAR.	-			

ITEM: BATTALION

MEPRS VARIABLE NAME: MRSID(RA/NG)! LOCATION: 437-438					
MEPRS VARIABLE NAME: MVRSID(USAR)! LOCATION: 418-419	REQUEST V. LOCATION:	ARIABLE NAME:	RRSID 1 589-590	SAS VARIA	SAS VARIABLE NAME: BN
LABELS*	VALUE	LABELS*		VALUE	LABELS*
*Range is too large !	1A-1I.	*Range is too large	irge :	1A-1I,	*Range is too large
to report all labels !	¥. 1.	to report all labels	abels !	¥. ₹	to report all labels !
	ž		6 ~••	ž.	
	3A-3L.			3A-3L,	
	4 A .			44.	
	4C-4K			4C-4K	
	5A-5F.		•	5A-5F,	
	5H-5N.		80-1	5H-5N,	
	6A.		g=+	6A,	
	9E-6L		•	19	
BLANK	MISSIM	= BLANK		BLANK =	= MISSING ON MEPRS/REQUEST !
			-	1	= NO MATCH ON MEPRS/REQUEST!

ITEM: RESERVE INCENTIVE PROGRAM

LOCATION: VALUE		400		
	LABEL	-	VALUE	LABEL
50				
	= ENLISTED IN THE	N THE	V	= SELECTED RESERVE WITH A
	SELECTED R	SELECTED RESERVE WITH A!		CASH INCENTIVE
	BONUS (CAS	BONUS (CASH INCENTIVE) !		
89	ENLISTED IN THE	N THE	89	- SELECTED RESERVE WITH
	SELECTED R	SELECTED RESERVE WITH !		EDUCATIONAL ASSISTANCE
	EDUCATIONA	L ASSISTANCE !		
2	ENLISTED WITHOUT	ITHOUT	z	= ENLISTED WITHOUT
	INCENTIVE - WAS A	- WAS A		INCENTIVE - WAS A
	PREVIOUS INCENTIVE	NCENTIVE		PRIOR INCENTIVE
	RECIPIENT (CONTRACT	(CONTRACT !		RECIPIENT
	RECIPIENT)	-		
0	ENLISTED WITHOUT	I THOUT	0	= ENLISTED WITHOUT
	INCENTIVE - NOT	- NOT A !		INCENTIVE - WAS NOT A
	PREVIOUS INCENTIVE	NCENTIVE !		PRIOR INCENTIVE
	RECIPIENT			RECIPIENT
>		PRIOR SERVICE ENLIST- !	>	- PRIOR SERVICE ENLIST-
	MENT IN TH	MENT IN THE IRR WITH		MENT IN THE IRR WITH
	BONUS	•		BONUS
OTHERS =	UNDEFINED		OTHERS	- UNDEFINED
MISSING =	BLANK	•	BLANK	- MISSING ON MEPRS/REQUEST
			g	= NO MATCH ON MEPRS/REQUEST

ITEM: MENTAL CATEGORY (ENLISTMENT RECORD)

PAFOT 1 SAS VADTABLE NAME . MCAT		LABEL	1 (93-99)	2 (65-92)	3A (50-64)	38 (31-49)	4A (21-30)	48 (16-20)	4C,5 (BELOW 16)	MISSING ON MEPRS/REQUEST	NO MATCH ON MEPRS/REQUEST	
ADTAR		ш	31	11	И	11	11	11	11	H	И	
CAS V		VALUE	7	. 0	D	4	m	7	-	٠	G	
-				-			-		-			
1												
NAME												
DIARIE	7	LABEL	8	3 .			66	= BLANK				
T VA				ļ			H					
DECLECT VABIABLE NAME.	LOCATION:	VALUE	8	3 .	•	•	66	MISSING				
-									•		-	
MAEOT	231-232											
MEDDS VADIABLE NAME. MAEOT		EL						¥				
ABIE	101	LABEL	8	3 '	•	•	66	BLANK				
VADI	ION:	ш					H	**				
MEDDE	LOCATION:	VALUE	8	3 '	•	•	66	MISSING				

ITEM: EDUCATION CERTIFICATION

LOCATION:	MEPRS VARIABLE NAME: LOCATION:	203	LOCATION:		LOCATION: 540		משא כשכ	SAS VANIABLE NAME: LOEEV	
VALUE	LABEL		VALUE	7	LABEL		VALUE	LABEL	
-	= < HS DIPLO	OMA	-	V II	< HS DIPLOMA		0	= < HS DIPLOMA	4A
2	- HS DIPLOMA	A!	7	Ŧ	HS DIPLOMA		4	= HSDG	
ო	= CERT OF HS	IS EQUIVALENCY !	ო	5	ERT OF HS EQUIVAL	LENCY !	8	= GED	
4	= CERT COMPL	w	4	= C	CERT COMPLETE		-	= CERT COMP C	COMP OR ATTEND
	OCCUPATION	INAL		ŏ	OCCUPATIONAL				
D	= CERT ATTEND	ON.	ın	ت =	CERT ATTEND		-	= CERT COMP OR ATTEND	JR ATTEND
	OCCUPATIONA	INAL		ŏ	OCCUPATIONAL	•••			
9	- CERT ATTEND	IND HIGH SCHOOL!	9	บี #	CERT ATTEND HIGH SCHOOL	SCHOOL!	-	= CERT COMP OR ATTEND	JR ATTEND
6	- CURRENTLY	Т	6	ಶ =	CURRENTLY IN	-	က	IN HIGH SCHOOL	HOOL
	HIGH SCHOOL	ויסר		Ī	HIGH SCHOOL	-			
4	= 1 YR COLLEGE	1 393	4		YR COLLEGE	•	S	- COLLEGE EQUIVALENCY	JIVALENCY
	EQUIVALENC	i ic		ĭ	EQUIVALENCY				
S	= HS SENIOR		S	Ĭ.	HS SENIOR	•	က	- IN HIGH SCHOOL	1001
0	= ASSOCIATE	DEGREE	٥	= A	ASSOCIATE DEGREE		7	- ASSOCIATE (AA)	(AA)
5	- NURSE DIPL	LOMA	G	Z "	NURSE DIPLOMA		60	= NURSE	
¥	= BS/BA DEGRE	REE !	¥	= 8	BS/BA DEGREE		6	= BA/BS OR HIGHER	IGHER
z	= MS/MA DEGRE		z	X II	MS/MA DEGREE		6	= BA/BS OR HIGHER	IGHER
œ	= POST MA/MS	!	œ	= P(POST MA/MS	•	თ	= BA/BS OR HIGHER	IGHER
>	= PHD DEGREE	<u> </u>	>	# B	PHO DEGREE		ტ	= BA/BS OR HIGHER	IGHER
3	= 1ST PROFE	PROFESSIONAL :	3	+	IST PROFESSIONAL		ð	* BA/BS OR HIGHER	IGHER
ပ္	= IN COLLEGE	يبر	ပ္	# #	IN COLLEGE		9	# IN COLLEGE	
MISSING	= BLANK		MISSING	= 81	BLANK			= MISSING ON	MISSING ON MEPRS/REQUEST
						•	٥	AND WATCH ON	NO WATCH ON MEDDS /DECIECT

ITEM: AGE AT ACCESSION

		- Product			•	TO I COL	242		
I VARIABLE NAME:	MDOB	I VARIABLE NAME:	IE: RDOB	VARIABLE NAME: N	MADOE	VARIABLE NAME: RDOE	I VARIABLE NAME:		AGEATACC !
LOCATION	195-200	195-200 LOCATION:	541-546	541-546 ! LOCATION:	315-320	315-32C ! LOCATION: 597-602			
I VALUE LABEL		I VALUE LABI	BEL	VALUE LABEL		VALUE LABEL	! VALUE	LABEL	
1 510120 = JAN	1, 1951	510120 = UAN 1, 1951 1 250925 = SEP	P 25, 1925		1 1984 1	1 841026 = OCT 26, 1984 670411 = APR 11, 1967	16 =	16	
					-			١.	-
		•	•		•			•	-
		•	•		-			•	-
i 690727 = JUL 27, 1969	27, 1969	-	IL 27, 1969	860825 = AUG 25, 1986	5, 1986 !	861014 = OCT 14, 1986	35 =	35	
! MISSING = BLANK		-	MISSING = BLANK	MISSING = BLANK		MISSING = BLANK		MISSING ON	_
•••								MEPRS/REQUEST	EST 1
•		-			•		5	NO MATCH ON	z
		-			_		-	MEPRS/REQUEST	FST

ITEM: TEST CATEGORY (WWII NORMS)

ITEM: TEST CATEGORY (1980 YOUTH NORMS ORIGINAL TABLES)

MEPRS VARIABLE NAME: MRAWSC ASVAB=ALL OTHERS!	AR 239-240 I WK 241-242 I PC 243-244 I NO 245-246 I	LABEL		! MTSTID = 5.6.7 ! RQWAFQT = WK+AR+SP	SAS VARIABLE NAME: MCAT80	I VALUE OF ROWAFOT	7 = 1 (GE 63.5) 6 = 2 (52.5-63.0) 1 5 = 3A (47.5-52.0) 1 4 = 3B (40.5-47.0) 1 3 = 4A (33.5-40.0) 2 = 4B (30.5-33.0) 1 1 = 4C.5 (0.0-30.0) 1 . = MISSING ON MEPRS/
.6.7	239-240 LOCATION: 243-244 245-246 247-248	! VALUE	00 99 MISSING	MTSTID = 4,10,9,8 RQWAFQT = WK+PC+AR+(ND/2)	AS VARIABLE NAME: MCAT80 VALUE LABEL	VALUE OF ROWAFOT	= 1 (GE 99.9) = 2 (85.0-98.5) = 3A (78.0-84.5) = 3B (65.5-77.5) = 4A (56.0-65.0) = 4B (50.0-55.5) = 4C.5 (0.0-49.5) REQUEST
MEPRS VARIABLE NAME: MRAWSC ASVAB=5	LOCATION: NO WK WK AR AR	VALUE LABEL	00 = 00 . : : . . 99 = 99 MISSING = BLANK	= 2A T = WK+PC+AR+(NO/2)	RIABLE NAME: MCAT80 ! S	VALUE OF RAWAFOT	1 (GE 98.5) 1 2 83.5-98.0) 6 6 6 6 6 6 6 6 6
MEPRS VARIABLE NAME: MTSTID	228-230	LABEL	C. OY = ASVAB Form 10 = ASVAB Form 11 = ASVAB Form 12 = ASVAB Form 14 = ASVAB Form 5 = ASVAB Form 5 = ASVAB Form 9 = BLANK	! ! 1A,1B,2B,3A,3B ! MTSTID = WK+PC+AR+(NO/2) ! RAWAFQT	VARIABLE NAME: MCATBO I SAS VA	VALUE OF RAWAFOT	(GE 101.5) 7 = 1 (86.5-101.0) 6 = 2 (78.5-86.0) 5 = 3 (65.0-78.0) 4 = 3 (54.5-64.5) 1 3 = 4 (48.5-54.0) 2 = 4 5 (0.0-48.0) 1 = 4 MISSING ON MEPRS/ 1 = 4 REQUEST
MEPRS VA	LOCATION:	VALUE	0A.0B.0X.0Y 1A.1B 2A.2B 3A.3B.3C 4A.4B.4C 5R 9A.9B MISSING	MTSTID	SAS VARI		7 2 3 3 4 4 4 4 4 4 4 4 4 4 4 4 4 4 4 4 4

ITEM: TEST CATEGORY (1980 YOUTH NORMS REVISED TABLES)

MISTID = 5.6.7	i MTSTID	600	MTSTIN = 4 10 9 8		MISTID = 24		MISTID = 14 18 28 34 38
	-			-		-	
-			-				
						= BLANK	MISSING
			-			= ASVAB Form 9 !	
			-			Form	
•	= BLANK	MISSING		- BLANK	MISSING	= ASVAB Form 14 !	4A,4B,4C
•••	66 =	66		66 =	66	Form	
			-		٠	Form	
						Form	
	8	8		8	8		OA, OB, OX, OY
	LABEL	VALUE	• • •	LABEL	VALUE	LABEL	VALUE
245-246	2		247-248	SP			
243-244	₹ Q		243-244	A &			
239-240 I	AR	LOCATION:	239-240 I	9	LOCATION:	228-230	LOCATION:
ASVAB=ALL OTHERS !	ASVAB		ASVAB=5.6.7	ASV			
) CM	E NAME: MK	BEFFE VARIABLE NAME: MKAMUS	(AWSC I	NAME: MA	MEPRS VAKIABLE NAME: MKAWSC	AME: MISITO	MEPKS VAKIABLE NAME:
-		THE PERSON LEGISTE					THE PARTY OF THE P

MISTID = 14,18,28,34,38 RAWAFQT = WK+PC+AR+(NO/2)	MTSTID = 2A RAWAFQT = WK+PC+AR+(NO/2)	MTSTID = 4,10,9,8 RQWAFQT = WK+PC+AR+(NO/2)	MTSTID = 5.6.7 ROWAFQT = WK+AR+SP
SAS VARIABLE NAME: MCATBOR	SAS VARIABLE NAME: MCAT8OR	SAS VARIABLE NAME: MCATBOR	! SAS VARIABLE NAME: MCATBOR
VALUE LABEL	I VALUE LABEL	VALUE LABEL	I VALUE LABEL
VALUE OF RAWAFOT	VALUE OF RAWAFQT	VALUE OF RAWAFOT	I VALUE OF RAWAFOT
= 1 (GE 100.5)	1 7 = 1 (GE 98.5)	7 = 1 (GE 99.9)	i 7 = 1 (GE 63.5)
= 2 (85.0-100.0)	i = 2 (83.0-98.0)	6 = 2 (85.0 - 98.5)	i = 2 (52.5-63.0)
= 3A (77.0-84.5)	! 5 = 3A (75.0-82.5)	5 = 3A (78.0-84.5)	! 5 = 3A (47.5-52.0)
= 38 (63.5-76.5)	! 4 = 3B (61.5-74.5) !	4 = 38 (65.5-77.5)	1 4 = 3B (40.5-47.0)
- 4A (53.5-63.0)	! 3 = 4A (51.0-61.0)	3 = 4A (56.0-65.0)	i 3 = 4A (33.5-40.0)
= 48 (47.0-53.0)	! 2 = 48 (45.5-50.5)	2 = 48 (50.0-55.5)	1 2 = 48 (30.5-33.0)
= 40,5 (0.0-46.5)	1 1 = 40,5 (0.0-44.5)	1 = 4C, 5 (0.0-49.5)	1 1 = 40,5 (0.0-30.0)
MISSING ON MEPRS/	! . = MISSING ON MEPRS/ !	. = MISSING ON MEPRS/	i . = MISSING ON MEPRS/
REQUEST	! REQUEST !	REQUEST	REQUEST

ITEM: POPULATION GROUP

VALUE LABEL 1 = OTHER 2 = US/CAN	EL				156		•
311. 2 2 3		! VALUE	LABEL	VALUE	LABEL	I VALUE	LABEL
	OTHER HISPANIC	υ 	= WHITE	υ	= WHITE		= WHITE
	US/CANADIAN INDIAN	z	= BLACK	z	= BLACK	. 2	= BLACK
	OTHER ASIAN					e 	= HISPANIC
4 = PUER	PUERTO RICAN	X	= ASIAN/MONGOLIAN	E	= ASIAN/MONGOLIAN	4	= OTHER
5 = FILI	FILIPINO	~	= AMERICAN INDIAN	α	- AMERICAN INDIAN	4	= OTHER
6 = MEXICAN	CAN	×	= OTHER	×	= OTHER	4	= OTHER
7 = ESKIMO	MO.	2 ;	= UNKNOWN	2	= UNKNOWN		= MISSING ON MEPRS/REQUEST
8 = ALEUT	<u></u>	I MISSING	= BLANK	MISSING	* BLANK	5	- NO MATCH ON MERPS/REQUEST
9 = CUBAN	z						
S = LATI	LATIN AMERICAN					-	
G = CHINESE	IESE						
JAPA = U	JAPANESE						
K = KOREAN	AN	G+1				! *The ME	*The MEPRS variable, METHNIC, was
D = INDIAN	AN					I used t	used to select respondents of
V = VIET	VIETNAMESE					! Hispan	Hispanic descent [values: 1=
E = MELA	MELANESIAN					! (OTHER	HISP), 4=(PUERTO RICAN),
W = MICR	MICRONESIAN					i 6=(MEX	6=(MEXICAN), 9=(CUBAN), and S=
L = POLY	POLYNESIAN	-				! (LATIN	(LATIN AMERICAN)]. POPGRP was
0 = 0THE	OTHER PACIFIC ISLAND					! given	given the value 3 for these
X = OTHER	~					Cases,	cases, regardless of their value
Y = OTHER	~	•				! on MRA	on MRACE/RRACE.
Z = UNKNOWN	NMO	-					
IISSING = BLANK	¥	•		_			
	¥	Sect Sect					

ITEM: PREVIOUS EDUCATION

SAS VARIABLE NAME: CONEDRA		VALUE LABEL	= 0THER CODES	= OTHER CODES	* SENIOR OR IN HIGH SCHOOL	= OTHER CODES	= OTHER CODES	= SENIOR OR IN HIGH SCHOOL	- HIGH SCHOOL DIPLOMA OR HIGHER!	- MISSING ON MEPRS/REQUEST !	= NO MATCH ON MEPRS/REQUEST !									
S			-	_	2	-	-	N	ო	က	ന	က	က	က	ന	က	ന	က	•	G
REDLEV	540																			
NAME																				
REQUEST VARIABLE NAME:		LABEL	NHSG	GEDH	CIHS	COMP	ATTN	HSSR	HSDG	CLEP	COLL	ASSC	NURS	BACL	MAST	PMAS	DOCT	PROF	BLANK	
1 Y	NO.		1,8		44	H	H	65		11	н	#	H	н	п	H	81	11	#	
REQUES	LOCATION:	VALUE	-	က	6	9	9	S	8	4	O	٥	Ø	¥	z	~	-	3	MISSING	
-					-		-	-	-	-	-		-		-	-				
RPEDLV	489																			
NAME:																			~	
TABLE		LABEL	NHSG	GEDH	CIHS	COMP	ATTN	HSSR	HSDG	CLEP	COLL	ASSC	NURS	BACL	MAST	PMAS	DOCT	PROF	BLANK	
VAR			*	*	11	H	11	н	11	11	**	*	11	"		н	**	н	11	
I REQUEST VARIABLE NAI	! LOCATION	! VALUE	-	e	6	9	9	s	2	4	0	0	5	×	z	α.	D	3	MISSING	

Table 6 Creation of 1986 Summer NRS Crossing Variables (USAR Component)

Crossing Variable: XSEX Crossing Variable - Gender

SAS Variable:

SEX Sex (MSEX/RSEX) as Reported on MEPRS/REQUEST*

ORIG	GINAL FORMAT	i i	RECODED FORMAT	
SAS Variable Name	Original Values and Labels	! ! Crossing ! Variable ! Name	Regrouping of Original Values	Collapsed Values/Labels
SEX	1 = Male 2 = Female	1 XSEX	1 2	1 = Male 2 = Female

Crossing Variable: XEDLEV2 Crossing Variable - Highest Education AR/NG

SAS Variable:

EDLEV

Education Certification Derived from MEDLEV/REDLEV on MEPRS/REQUEST*

	ORIGINAL FORMAT		RECODED FORMAT	
SAS Variable Name	Original Values and Labels	Crossing Variable Name	Regrouping of Original Values	Collapsed Values/Labels
EDLEV	O = Less than high school diploma 1 = Certificate of completion or attendance 2 = GED 3 = In high school 4 = HSDG 5 = College equivalency 6 = In college 7 = Associate (AA) 8 = Nurse 9 = BA/BS or higher	XEDLEV2	5.6,7.8.9 4 3 0,1,2	1 = Post 2 = HSDG 3 = HSST 4 = NHSG

Crossing Variable: XREGION Crossing Variable - Region (Recruiting Brigades)

SAS Variable:

BATTALION [First numeric digit used to group into brigades] (MRSID/MVRSID/RRSID) as Reported on MEPRS/REQUEST*

ORIG	SINAL FORMAT		RECODED FORMAT	
SAS Variable Name	Original Values and Labels	! ! Crossing ! Variable ! Name	Regrouping of Original Values	Collapsed Values/Labels
2				
BATTALION	1 = NE	! XREGION	1	1 = NE
	3 = SE	1	3	3 = SE
	4 = SW	!	4	4 = SW
	5 = MW	ţ	5	5 = MW
	6 = WEST		6	6 = WEST
)		1		
First digit o	only	i		

Crossing Variable: XINCENT Crossing Variable - Incentives Male 1-3B HSST/HSDG/POST (USAR only)

SAS Variable: RIPGM Reserve

Reserve Incentive Program (MVINCW) as Reported on MEPRS/REQUEST*

(USAR only)

(RIG	INA	AL FORMAT		RECODED FORMA	Т
SAS Variable Name			Original Values and Labels	! Crossing ! Variable ! Name	Regrouping of Original Values	Collapsed Values/Labels
RIPGMR	B N Q	= 5 = 6 + 1 = 6 + 1	Gelected Reserve with a cash incentive Selected Reserve with Enlisted w/out incentive was a prior incentive recipient Enlisted w/out incentive was not a prior incentive recipient Prior enlistment in the IRR with bonus 4.P.T.O.7.8	selected! I-IIIB. post-HS (XEDLEV2	A B,D,G,H,N,P,Q,T,Y V,O,7, and 8 respondents were Reserve, HSST, HSDG, or graduate males =1, 2 or 3 & 5, 6, or 7 & SEX=1).	0 = Cash bonus 1 = No cash bonus

Crossing Variable: XPOPGRP Crossing Variable - Ethnic Group

SAS Variable:

POPGRP

Population Group Derived from MRACE & METHNIC/RRACE & METHNIC on

MEPRS/REQUEST *

01	RIGINAL FORMAT	1	RECODED FORMAT	
SAS Variable Name	Original Values and Labels	! Crossing ! Variable ! Name	Regrouping of Original Values	Collapsed Values/Labels
POPGRP	1 = White (Not Hispanic) 2 = Black (Not Hispanic) 3 = Hispanic 4 = other	! XPOPGRP	1 2 3 4	1 = White 2 = Black 3 = Hispanic 4 = Other

Crossing Variable: XAGEACC Crossing Variable - Age at Accession

SAS Variable:

AGEATACC Age at Time of Accession as Reported on MEPRS/Request*

ORIG	GINAL FORMAT	i	RECODED FORMAT	
SAS Variable Name	Original Values and Labels	! Crossing ! Variable ! Name	Regrouping of Original Values	Collapsed Values/Label
AGEATACC	16	! ! XAGEACC	16,17	1 = 16 - 17
		!	18	2 = 18
	•	!	19	3 = 19
	-	!	20 - 24	4 = 20 - 24
	59	1	25 - 34	5 = 25 - 34
		1	59	(Missing/
		!		out-of-range

Crossing Variable: XPROG Crossing Variable - Split Training/Simultaneous Membership Program

Participation

Are you participating in the ROTC Simultaneous Membership Program? Are you participating in the Split Training Program (take individual entry training this summer and advance training next SAS Variable: U224

summer) so as not to disrupt work or school attendance?

ORIGINAL FORMAT			RECODED FORMAT										
SAS Variable Name	Original Values and Labels			! Crossing ! Variable Regrouping of ! Name Original Values			Collapsed Values/Label						
U224 & U225	3		No I would not have joined the Reserve/Guard without the opportunity to participate in this program I would have joined the Reserve/Guard even if this program had not been available I do not know if I would have joined the Reserve/Guard without this program		or	4	8	U225=1 U225=2,3, U225=2,3, U225=1	or		2		Neither ST Both SMP

Crossing Variable: XRMCAT80 Crossing Variable - Test Category (1985 Renormin g/1980 Youth Norms)

SAS Variable:

MCAT80 Test Category [1980 Youth Norms Original Tables]

ORIO	GINAL FORMAT	RECODED FORMAT				
SAS Variable Name	Original Values and Labels	! ! Crossing ! Variable ! Name	Regrouping of Original Values	Collapsed Values/Labels		
MCAT80	1 = 4C,5 2 = 4B 3 = 4A 4 = 3B 5 = 3A 6 = 2 7 = 1	! XRMCATBO	3,2 4 5 6,7	1 * 4 2 = 3B 3 * 3A 4 = 1 & 2		

Crossing Variable: XMARST Crossing Variable - Maritial Status

Marital Status Derived from (MMSTAT) on REQUEST* SAS Variable: MARST

on MEPRS/REQUEST*

ORI	GINAL FORMAT	RECODED FORMAT				
SAS Variable Name	Original Values and Labels	! Crossing ! Variable ! Name	Regrouping of Original Values	Collapsed Values/Label		
MARST	1 = Single	! ! XMARST	1	1 = Single		
	2 = Married	!	2	2 = Married		
	3 = Separated	!	3	3 = Separate		
	4 = Divorced	1	4	4 = Divorced		
	5 = Widowed	1	5,6,8	5 = Other		
	6 * Parent	1				
	8 * Annulled	1				

Crossing Variable: XRURURB Crossing Variable - Rural/Urban

SAS Variable: T187

ORIGINAL FORMAT		RECODED FORMAT			
SAS Variable Name		Original Values and Labels	Crossing Variable Name	Regrouping of Original Values	Collapsed Values/Labels
T 187	119	In a large city	XRURURB	1	1 * Lg-city
		(Over 250,000 people)		3	2 = Med-city
		In a suburb of a large city		2,4	3 = Suburb
	3 =	In a medium—sized city		5_	4 = Town
		(50,000 - 250,000 people)		6,7	5 = Rural/Farm
	4 =	In a suburb of a medium—sized city			
	5 =	In a small city or town			
	_	(Under 50,000 people)			
	6 =	In a rural area, but not on			
	-	a farm or ranch On a farm or ranch			

Table 7 Creation of 1986 Summer NRS Crossing Variables (ARNG Component)

Crossing Variable: XSEX Crossing Variable - Gender

SAS Variable:

SEX Sex (MSEX/RSEX) as Reported on MEPRS/REQUEST*

ORIG	SINAL FORMAT	RECODED FORMAT				
SAS Variable Name	Original Values and Labels	! Crossing ! Variable ! Name	Regrouping of Original Values	Collapsed Values/Labels		
SEX	1 = Male 2 = Female	! ! XSEX !	1 2	1 = Male 2 = Female		

Crossing Variable: XEDLEV2 Crossing Variable - Highest Education AR/NG

SAS Variable:

EDLEV Education Certification Derived from MEDLEV/REDLEV on MEPRS/REQUEST*

ORIGINAL FORMAT			RECODED FORMAT			
SAS Variable Name		Original Values and Labels	! Crossing ! Variable ! Name !	Regrouping of Original Values	Collapsed Values/Labels	
EDLEV	0	= Less than high school diploma	! XEDLEV2	5,6,7,8,9	1 = Post	
		= Certificate of completion or	!	4	2 = HSDG	
		attendance	1	3	3 = HSST	
	2	= GED	!	0,1,2	4 = NHSG	
	3	* In high school	!			
	4	* HSDG	!			
	5	= College equivalency	!			
	6	= In college	!			
	7	= Associate (AA)	!			
	8	- Nurse	!			
	9	= BA/BS or higher	1			

Crossing Variable: XAGEACC Crossing Variable - Age at Accession

SAS Variable:

AGEATACC Age at Time of Accession as Reported on MEPRS/Request*

ORI	GINAL FORMAT	RECODED FORMAT			
SAS Variable Name	Original Values and Labels	! Crossing ! Variable ! Name	Regrouping of Original Values	Collapsed Values/Labels	
AGEATACC	16	! ! XAGEACC	16,17	1 = 16 - 17	
	•	!	18	2 = 18	
	•	!	19	3 = 19	
	•	!	20 - 24	4 = 20 - 24	
	35	1	25 - 34	5 = 25 - 34	
		!	35	(Missing/	
		!		out-of-range	

Crossing Variable: XGPOPGRP Crossing Variable - Self-Reported Ethnic Group (NG only)

SAS Variables:

HISPANIC Self-Reported Hispanic Background. RACE Self-Reported Racial Group.

ORIGINAL FORMAT			RECODED FORMAT			
SAS Variable Name		Original Values and Labels	! Crossing ! Variable ! Name !	Regrouping of Original Values		ollapsed ues/Labels
HISPANIC			! ! XGPOPGRP			
		Yes Others:	Y.		3 * 1	Hispanic
RACE			!			
	1 =	American Indian or Alaskan Native	1		4 = 1	Other
	2 =	Asian or Pacific Islander	!		4 = 1	Other
	3 =	Black	!		2 = 1	Black
	4 =	White			1(#)	White

Crossing Variable: XRURURB Crossing Variable - Rural/Urban

SAS Variable:

T187

Which of these best describes the place where you were living when you

enlisted?

ORIGINAL FORMAT			RECODED FORMAT				
SAS Variable Name		Original Values and Labels	Crossing Variable Name	Regrouping of Original Values	Collapsed Values/Labels		
T 187	1	= In a large city	XRURURB	1	1 * Lg city		
		(Over 250,000 people)		3	2 = Med_city		
	2	= In a suburb of a large city !		2,4	3 = Suburb		
	3	= In a medium-sized city !		5	4 = Town		
		(50,000 - 250,000 people) !		6,7	5 = Rural/Farr		
	4	In a suburb of a medium—sized ! city					
	5	= In a small city or town ! (Under 50.000 people)					
	6	In a rural area, but not on a farm or ranch					
	7	= On a farm or ranch					

Five crossing variables were developed for production of the National Guard tabulation volume. These variables include gender (XSEX); highest educational attainment (XEDLEV2); ethnic group membership (XGPOPGRP); rural/urban setting of pre-enlistment residence (XRURURB); and age at accession (XAGEACC).

Two survey crossing variables, XRURURB and XGPOPGRP were developed directly from survey items. The original variable values for RACE and HISPANIC were combined and T187 was adapted prior to their inclusion in the database and tabulations. Table 7 includes the logic for the creation of these National Guard crossing variables.

Response Error Variables

The potential for errors occurring in the survey data due to the conditions under which the 1986 New Recruit Survey was administered poses a problem to those analysts interested in interpreting the survey responses. Due to the length of the four survey booklets, the complexities of skip patterns and individual decisions that were demanded of participants, it is realistic to believe that some undetected data problems can exist.

Any number of situational factors may have affected individual survey response behavior. The privacy statement that was printed on the front cover of the survey booklets and read to all respondents by the administrators may have influenced some recruits to omit responses to questions. The group administration of the survey could have influenced some recruits not to seek more information, assistance, or clarification for items. Furthermore, the slower reader may have felt internal pressures to skip over longer survey questions in order to join his processing platoon.

Four variables were created to provide a limited accounting of respondent reliability for the 1986 NRS. These variables represent the occurrence of survey item response errors exhibited by the recruits who filled out the surveys and were assigned the names: MISSDOT, MISSA, MISSB, and MISSTOT. This naming convention continues that of 1984 and 1985 such that the names are based on the method by which the variables produced the numerical counts of SAS missing value codes:

MISSDOT	"."	(Non-Response)
MISSA	"A"	(Multiple Response)
MISSB	"B"	(Out of Range)
MISSTOT	Tota	l Missing Values

Frequency distributions of these four variables can be found in the 1986 codebook starting on Page 853.

QUESTION NUMBER	VARIABLE NAME	LABEL	PAGE
HEADER HEADER P. 24	DRCID STATION ROSTER	DATA RECOGNITION IDENTIFICATION NO. STATION WHERE SURVEY WAS TAKEN RECEPTION BATTALION ROSTER NUMBER	0073 0074 0075
HEADER HEADER	FORM SDAY	SURVEY FORM HEADER DATE: DAY SURVEYED	0076 0077-0078
HEADER	SMO	HEADER DATE: MONTH SURVEYED	0079
HEADER	SYEAR	HEADER DATE: YEAR SURVEYED	0080
HEADER	SWKDAY	HEADER: DAY OF WEEK SURVEYED	0081
HEADER	SCOIIA	HEADER: TIME STARTED SURVEY: HOURS	0082
HEADER	SCOIIB	HEADER: TIME STARTED SURVEY: MINUTES	0083
205A	SCO12A	TIME FINISHED SURVEY: HOURS	0084-0085
205B 001	SCO12B SSN	TIME FINISHED SURVEY: MINUTES SOCIAL SECURITY NUMBER	0086-0089
001	7767	SELF-REPORTED MOS	0090 0091
002 003A	T766A	DAY ARRIVED AT RECEPTION STATION	0091
003B	T766B	TIME (HOUR) ARRIVED AT RECEPTION STATION	
003C	T766C	TIME (MINS) ARRIVED AT RECEPTION STATION	0095-0098
004	RACE	SELF-REPORTED RACIAL GROUP	0099
005	HISPANIC	SELF-REPORTED HISPANIC BACKGROUND	0100
006	RSEX	SELF-REPORTED GENDER	0101
007	T001	EXPECTED SATISFACTION WITH ARMY LIFE	0102
800	RESTAY	RESIDENCE DURING TEENAGE YEARS	0103
009	STATETAY		0104-0106
010	STATEENL	STATE LIVING WHEN SIGNED CONTRACT	0107-0109
011	ZIP	ZIPCODE OF HOUSE DURING TEENS	0110
012A	X667A	SELF-REPORTED PRIOR MILITARY SERVICE	0111
012B 012C01	X667B X667C	LENGTH OF PRIOR MILITARY SERVICE MILIT BRANCH SERVED: ACTIVE ARMY	0112 0113
012001	X667D	MILIT BRANCH SERVED: ACTIVE ARMY MILIT BRANCH SERVED: ARMY RESERVE	0113
012002	X667E	MILIT BRANCH SERVED: ARMY NATIONAL GUARD	0115
012004	X667F	MILIT BRANCH SERVED: ACTIVE AIR FORCE	0116
012005	X667G	MILIT BRANCH SERVED: AIR FORCE RESERVE	0117
012006	X667H	MILIT BRANCH SERVED: AIR NATIONAL GUARD	0118
012007	X6671	MILIT BRANCH SERVED: ACTIVE NAVY	0119
012008	X667J	MILIT BRANCH SERVED: NAVY RESERVE	0120
012009	X667K	MILIT BRANCH SERVED: ACTIVE MARINE CORPS	0121
012010	X667L	MILIT BRANCH SERVED: MARINE CORPS RES	0122
012011	X667M	MILITARY BRANCH: COAST GUARD	0123
013	T769	WHAT ARMY COMPONENT ARE YOU ENTERING	0124
014A	Y122A	AFTER TRAINING ARE MONTHLY DRILLS RORD	0125
014B	Y122B	WHY ARE MONTHLY DRILLS REQUIRED	0126
015 016	T524 T025	WHEN FIRST CONSIDERED ENLISTING IN ARMY FIRST CONTACT WITH ARMY RECRUITER	0127 0128
018	T025	CIRCUMSTANCES OF FIRST RECRUITER CONTACT	0128
017	T002	AFFECT BY INFO FROM A JOB FAIR	0129
0.0		I I I I I I I I I I I I I I I I I	J. J.

QUESTION NUMBER	VARIABLE NAME	LABEL	PAGE
019	T003	AFFECT BY ENLISTED FRIEND	0131
020	T004	AFFECT BY A RECRUITER AIDE	0132
021	T005	AFFECT BY RECRUITER FROM ANOTHER SERVICE	0133
022	T006	AFFECT BY STATE EMPLOYMENT COUNSELOR	0134
023 024	T008 T009	AFFECT BY POLICEMEN/JUDGE/PROBA OFFICER AFFECT BY INFO AT STATE EMPLOY OFFICE	0135
025	T010	AFFECT BY ARMY AD ON RADIO	0136 0137
026	T011	AFFECT BY ARMY AD ON TV	0138
027	T012	AFFECT BY ARMY AD IN MAGAZINE	0139
028	T013	AFFECT BY INFO POSTED AT SCHOOL	0140
029	T014	AFFECT BY INFORMATION FROM REACT	0141
030	T015	AFFECT BY INFO IN NONSOLICITED ARMY MAIL	0142
031	T016	AFFECT BY RECRUITER WHO CONTACTED ME	0143
032	T017	AFFECT BY CIVILIAN JOB APPLICATION	0144
033	T525	WHEN DEFINITE DECISION TO APPLY FOR ARMY	0145
034	T069	IMPORT OF UNEMPLOYMENT	0146
035	T071	IMPORT OF A CHANCE TO BETTER MYSELF	0147
036	T074	IMPORT OF SERVING MY COUNTRY	0148
037	T076	IMPORT OF FAMILY TRADITION TO SERVE	0149
038	T077	IMPORT OF PROVING I CAN MAKE IT	0150
039	T079	IMPORT OF MONEY FOR COLLEGE	0151
040	T080	IMPORT OF WANTING TO BE A SOLDIER	0152
041	T082	IMPORT OF MONEY FOR VOTECH/BUSINESS EDUC	0153
042	T083	IMPORT OF PHYSICAL TRAINING	0154
043	T084	IMPORT OF TIME TO DECIDE LIFE PLANS	0155
044	T086	IMPORT OF LEADERSHIP TRAINING IMPORT OF RETIREMENT BENEFITS	0156
045 046	T087 T088	IMPORT OF FRINGE BENEFITS	0157 0158
046	T093	IMPORT OF PRINGE BENEFITS IMPORT OF BECOMING MORE SELF-RELIANT	0159
048	T094	IMPORT OF EXPERIENCING MILITARY LIFE	0160
049	T095	IMPORT OF BECOMING A RESPONSIBLE PERSON	0161
050	T759	IMPORT OF EARNING MORE MONEY	0162
051	Y123	IMPORT OF SKILL TRAINING	0163
052	Y001	IMPORT OF MEN AND WOMEN TREATED EQUALLY	0164
053	Y002	IMPORT OF MILITARY/EXP TO BOTH MEN/WOMEN	0165
054	Y003	IMPORT OF WORKING WITH HIGH-TECH EQUIPMT	0166
055A	Y004	MOST IMPORTANT REASON FOR ENLISTING	0167
055B	Y005	SECOND MOST IMPORT REASON FOR ENLISTING	0168
055A01	Y006A	IMPORT OF UNEMPLOYMENT	0169
055A02	Y006B	IMPORT OF BEING AWAY FROM HOME	0170
055A03	Y006C	IMPORT OF A CHANCE TO BETTER MYSELF	0171
055A04	Y006D	IMPORT OF TRAVEL	0172
055A05	Y006E	IMPORT OF ESCAPING PERSONAL PROBLEM	0173
055A06	Y006F	IMPORT OF SERVING MY COUNTRY	0174
055A07	Y006G	IMPORT OF EARNING MORE MONEY	0175

QUESTION NUMBER	VARIABLE NAME	LABEL	PAGE
055A08	Ү 006Н	IMPORT OF FAMILY TRADITION TO SERVE	0176
055A09	Y0061	IMPORT OF PROVING I CAN MAKE IT	0177
055A10	Y006J	IMPORT OF SKILL TRAINING	0178
055A11	Y006K	IMPORT OF MONEY FOR COLLEGE	0179
055B01	Y007A	IMPORT OF UNEMPLOYMENT	0180
055B02	Y007B	IMPORT OF BEING AWAY FROM HOME	0181
055B03	Y007C	IMPORT OF A CHANCE TO BETTER MYSELF	0182
055B04	Y007D	IMPORT OF TRAVEL	0183
055B05	Y007E	IMPORT OF ESCAPING PERSONAL PROBLEM	0184
055B06	Y007F	IMPORT OF SERVING MY COUNTRY	0185
055B07	Y007G	IMPORT OF EARNING MORE MONEY	0186
055B08	Y007H	IMPORT OF FAMILY TRADITION TO SERVE	0187
055B09	Y0071	IMPORT OF PROVING I CAN MAKE IT	0188
055B10	Y007J	IMPORT OF SKILL TRAINING	0189
055B11	Y007K	IMPORT OF MONEY FOR COLLEGE	0190
056	Y010	AGREE/DISAGREE: VARIETY OF JOB OPPORTUN	0191
057	Y011	AGREE/DISAGREE: PHYSICALLY CHALLENGING	0192
058	Y012	AGREE/DISAGREE: PROUD EXPERIENCE	0193
059	Y013	AGREE/DISAGREE: ARMY VS. H.S. TO COLLEGE	0194
060	Y014	AGREE/DISAGREE: DEVELOP LEADERSHIP SKILL	0195
061	Y015	AGREE/DISAGREE: WORK W/ HIGH-TECH EQUPIP	0196
062	Y016	AGREE/DISAGREE: CIVILIAN CAREER DEVELOP	0197
063	Y017	AGREE/DISAGREE: DEVELOP SELF CONFIDENCE	0198
064	Y018	AGREE/DISAGREE: DEVELOP YOUR POTENTIAL	0199
065	Y019	AGREE/DISAGREE: MENTALLY CHALLENGING	0200
066	Y020	AGREE/DISAGREE: DEVELOP INTO MATURITY	0201
067	Y021	AGREE/DISAGREE: TRAINING IN USEFUL SKILL	0202
068	Y022	AGREE/DISAGREE: WORK W/ HIGH QUALITY PPL	0203
069	Y023	AGREE/DISAGREE: MONEY FOR COLLEGE/VO TEC	0204
070	Y024	AGREE/DISAGREE: WOMEN/MEN BOTH BELONG	0205
071	Y025	AGREE/DISAGREE: BENEFICIAL TO WOMEN/MEN	0206
072	Y026	AGREE/DISAGREE: WOMEN CAN PROVE THEMSELV	0207
073	Y027	AGREE/DISAGREE: PROVIDE SERVICE TO CNTRY	0208
074A	U330A	WHY CHOOSE UNIT: ONLY ONE WHERE I LIVED	0209
074B	U330B	WHY CHOOSE UNIT: ONLY ONE WITH OPENINGS	0210
074C	U330C	WHY CHOOSE UNIT: ONLY ONE W/DESIRED TRNG	0211
074D	U330D	WHY CHOOSE UNIT: RECRUITER RECOMMENDED IT	0212
074E	U330E	WHY CHOOSE UNIT: OTHER REASONS	0213
075	Y124	RSRV/GUARD ENLST DECSN:SERVE IN HOMETOWN	0214
076	Y125	RSRV/GUARD ENLST DECSN:SRV P-T & WORK	0215
077	Y 1 2 6	RSRV/GUARD ENLST DECSN:SRV OWN COMMUNITY	0216
078	Y 127	RSRV/GUARD ENLST DECSN: EXCITING WEEKENDS	0217
079	Y128	RSRV/GUARD ENLST DECSN: AMERICAN TRADITN	0218
080A	V027A	TALK W/ ANOTHER SERVICE BEFORE ENLISTING	0219
080B01	V027L	WHICH SERVICE: ACTIVE ARMY	0220

QUESTION NUMBER	VARIABLE NAME	LABEL	PAGE
080802	VO27B	WHICH SERVICE: ARMY RESERVE	0221
080B03	V027C	WHICH SERVICE: ARMY NATIONAL GUARD	0222
080B04	VO27D	WHICH SERVICE: ACTIVE AIR FORCE	0223
080B05	V027E	WHICH SERVICE: AIR FORCE RESERVE	0224
080В06	V027F	WHICH SERVICE: AIR NATIONAL GUARD	0225
080B07	V027G	WHICH SERVICE: ACTIVE NAVY	0226
080В08	V027H	WHICH SERVICE: NAVY RESERVE	0227
080809	V0271	WHICH SERVICE: ACTIVE MARINE CORPS	0228
080B10	V027J	WHICH SERVICE: MARINE CORPS RESERVE	0229
080B11	V027K	WHICH SERVICE: COAST GUARD	0230
081	T050	SATISFACTION WITH INFO FROM RECRUITER	0231
082	T049	SATISFACTION WITH INFO FROM COUNSELOR	0232
083	U220	TRAVEL MILES FOR DRILL	0233
084	U221	TRAVEL TIME FOR DRILL	0234
085A	V222A	TRANSP TYPE TO DRILL: OWN CAR	0235
085B	V222B	TRANSP TYPE TO DRILL: FAMILY OWNED CAR	0236
085C	V222C	TRANSP TYPE TO DRILL: CARPOOL	0237
085D	V222D	TRANSP TYPE TO DRILL: PUBL TRANSP	0238
085E	V222E	TRANSP TYPE TO DRILL: WALK/BICYCLE	0239
085F	V222F	TRANSP TYPE TO DRILL: OTHER	0240
085G	V222G	TRANSP TYPE TO DRILL: DOES NOT APPLY	0241
086	U223	PLAN TO TRANSFER FROM RESERVES TO ARMY	0242
087	U224	PARTICIPANT IN ROTC SIMULTANEOUS PROGRAM	0243
088	U225	PARTICIPANT IN SPLIT TRAINING PROGRAM	0244
089	Y129	SELF-REPORT SPLIT 1/SPLIT 2	0245
090	Y035	AWARENESS OF NEW GI BILL	0246
091	Y036	TALKED W/ COUNSELOR ABOUT NEW GI BILL	0247
092	T627	ELIGIBILITY FOR NU GI BILL EDUC BENEFITS	0248
093	X628	PARTICIPATION IN NU GI BILL/DEDUCT PAY	0249
094	X633	WOULD AMT PAY FOR ENTIRE COLLEGE EDUC	0250
095	T634	OTHER SERVICES GI BILL MORE/LESS/SAME	0251
096A	Y039A	CASH BONUS: ARMY (REG ACTIVE DUTY)	0252
096В	Y039B	CASH BONUS: ARMY RESERVE	0253
096C	Y039C	CASH BONUS: ARMY NATIONAL GUARD	0254
096D	Y039D	CASH BONUS: AIR FORCE (REG ACT DUTY)	0255
096E	Y039E	CASH BONUS: AIR FORCE RESERVE	0256
096F	Y039F	CASH BONUS: AIR NATIONAL GUARD	0257
096G	Y039G	CASH BONUS: NAVY (REG ACTIVE DUTY)	0258
096H	Y039H	CASH BONUS: NAVY RESERVE	0259
0961	Y0391	CASH BONUS: MARINE CORPS (REG ACT DUTY)	0260
096J	Y039J	CASH BONUS: MARINE CORPS RESERVE	0261
096K	Y039K	CASH BONUS: COAST GUARD	0262
096L	Y039L	CASH BONUS: NONE OF THESE SERVICES	0263
097A	Y037A	EDUC BONUS: ARMY (REG ACTIVE DUTY)	0264
097В	Y037B	EDUC BONUS: ARMY RESERVE	0265

QUESTION NUMBER	VARIABLE NAME	LABEL	PAGE
097C	Y037C	EDUC BONUS: ARMY NATIONAL GUARD	0266
097D	Y037D	EDUC BONUS: AIR FORCE (REG ACT DUTY)	0267
097E	YO:17E	EDUC BONUS: AIR FORCE RESERVE	0268
097F	Y037F	EDUC BONUS: AIR NATIONAL GUARD	0269
097G	Y037G	EDUC BONUS: NAVY (REG ACTIVE DUTY)	0270
097Н	Y037H	EDUC BONUS: NAVY RESERVE	0271
0971	Y0371	EDUC BONUS: MARINE CORPS (REG ACT DUTY)	0272
097J	Y037J	EDUC BONUS: MARINE CORPS RESERVE	0273
097K	Y037K	EDUC BONUS: COAST GUARD	0274
097L	Y037L	EDUC BONUS: NONE OF THESE SERVICES	0275
098	Y029A	AWARENESS OF ARMY ROTC	0276
099	Y029B	WHEN FIRST HEARD ABOUT ARMY ROTC	0277
100A	Y030A	COLLEGE PGM: NEVER HEARD OF ROTC	0278
100B	Y030B	COLLEGE PGM: PARENTS	0279
100C	Y030C	COLLEGE PGM: FAMILY	0280
100D	Y030D	COLLEGE PGM: FRIENDS W/ ARMY ROTC COLLG	0281
100E	Y030E	COLLEGE PGM: FRIENDS W/ OTHER ARMY EXP	0282
100F	Y030F	COLLEGE PGM: FRIENDS W/ MILITARY EXP	0283
100G	Y030G	COLLEGE PGM: FRIENDS W/ NO MILITARY EXP	0284
100H	Y030H	COLLEGE PGM: ARMY RECRUITER	0285
1001	Y0301	COLLEGE PGM: JR. ROTC	0286
100J	Y030J	COLLEGE PGM: HIGH SCHOOL COACH	0287
100K	Y030K	COLLEGE PGM: HIGH SCHOOL TEACHER	0288
100L	Y030L	COLLEGE PGM: HIGH SCHOOL COUNSELOR	0289
100M	Y030M	COLLEGE PGM: POSTERS/PROMO AT HIGH SCH	0290
100N	YO30N	COLLEGE PGM: POSTERS/PROMO AT COLLEGE	0291
1000	Y0300	COLLEGE PGM: TV, RADIO, OR MAGAZINES	0292
100P	Y030P	COLLEGE PGM: A LETTER IN THE MAIL	0293
100Q	Y030Q	COLLEGE PGM: OTHER	0294
101	Y031	AWARENESS ARMY ROTC SCHOLARSHIPS	0295
102A	Y032A	NEVER HEARD OF ROTC OR SCHOLARSHIPS	0296
102B	Y032B	SCHOLARSHIPS: PARENTS	0297
102C	Y032C	SCHOLARSHIPS: FAMILY	0298
102D	Y032D	SCHOLARSHIPS: FRIENDS W/ ARMY ROTC COLLG	0299
102E	Y032E	SCHOLARSHIPS: FRIENDS W/ OTHER ARMY EXP	0300
102F	Y032F	SCHOLARSHIPS: FRIENDS W/ MILITARY EXP	0301
102G	Y032G	SCHOLARSHIPS: FRIENDS W/ NO MILITARY EXP	0302
102H	Y032H	SCHOLARSHIPS: ARMY RECRUITER	0303
1021	Y0321	SCHOLARSHIPS: JR. ROTC	0304
102J	Y032J	SCHOLARSHIPS: HIGH SCHOOL COACH	0305
102K	Y032K	SCHOLARSHIPS: HIGH SCHOOL TEACHER	0306
102L	Y032L	SCHOLARSHIPS: HIGH SCHOOL COUNSELOR	0307
102M	Y032M	SCHOLARSHIPS: POSTERS/PROMO AT HIGH SCH	0308
102N	Y032N	SCHOLARSHIPS: POSTERS/PROMO AT COLLEGE	0309
1020	Y0320	SCHOLARSHIPS: TV, RADIO, OR MAGAZINES	0310

QUESTION NUMBER	VARIABLE NAME	LABEL	PAGE
102P	Y032P	SCHOLARSHIPS: A LETTER IN THE MAIL	0311
102Q	Y032Q	SCHOLARSHIPS: OTHER	0312
103A	Y033	INTEREST IN ARMY ROTC COLLEGE PROGRAM	0313
103B01	Y034A	NEVER HEARD OF ROTC COLLEGE PROGRAM	0314
103B02	Y034B	COLLEGE PGM: GUARANTEE FULL-TIME JOB	0315
103B03	Y034C	COLLEGE PGM: GUARANTEE PART-TILE JOB	0316
103B04	Y034D	COLLEGE PGM: DESIRE TO BE AN OFFICER	0317
103B05	Y034E	COLLEGE PGM: ENRICH COLLEGE EXPERIENCE	0318
103B06	Y034F	COLLEGE PGM: BELONG TO ELITE OFFICES GRP	0319
103807	Y034G	COLLEGE PGM: SKILLS ENHANCE CIV CAREER	0320
103B08	Y034H	COLLEGE PGM: OTHER REASONS	0321
104A	Y051A	TALK W/ ANOTHER SERVICE AFTER ENLISTING	0322
104B01	Y051L	TALK AFTER ENLIST: ACTIVE ARMY	0323
104B02	Y051B	TALK AFTER ENLIST: ARMY RESERVE	0324
104B03	Y051C	TALK AFTER ENLIST: AIR NATIONAL GUARD	0325
104B04	Y051D	TALK AFTER ENLIST: AIR FORCE RESERVE	0326
104B05	Y051E	TALK AFTER ENLIST: ACTIVE AIR FORCE	0327
104B06	Y051F	TALK AFTER ENLIST: ARMY NATIONAL GUARD	0328
104B07	Y051G	TALK AFTER ENLIST: MARINE CORPS RESERVE	0329
104B08	Y051H	TALK AFTER ENLIST: ACTIVE MARINE CORPS	0330
104B09	Y0511	TALK AFTER ENLIST: NAVY RESERVE	0331
104B10	Y051J	TALK AFTER ENLIST: ACTIVE NAVY	0332
105	T062	ALTERNATIVES IF INELIGIBLE TO ENLIST	0333
106	T063	EASE OF GETTING FULLTIME JOB	0334
107	Y130	EASE OF GETTING PARTTIME JOB	0335
108	T530	ADVICE TO FRIEND ABOUT SEEING RECRUITER	0336
109A	T051A	RECEIVED NONSOLICITED LITERATURE IN MAIL	0337
109801	T051B	NONSOLIT LIT: ACTIVE ARMY	0338
109B02	T051C	NONSOLIT LIT: ARMY RESERVE	0339
109B03	T051D	NONSOLIT LIT: ARMY NATIONAL GUARD	0340
109B04	T051E	NONSOLIT LIT: ACTIVE AIR FORCE	0341
109B05	T051F	NONSOLIT LIT: AIR FORCE RESERVE	0342
109B06	T051G	NONSOLIT LIT: AIR NATIONAL GUARD	0343
109B07	T051H	NONSOLIT LIT: ACTIVE NAVY	0344
109B08	T0511	NONSOLIT LIT: NAVY RESERVE	0345
109B09	T051J	NONSOLIT LIT: ACTIVE MARINE CORPS	0346
109B10	T051K	NONSOLIT LIT: MARINE CORPS RESERVE	0347
109B11	T051L	NONSOLIT LIT: COAST GUARD	0348
109B12	T051M	NONSOLIT LIT: ALL SERVICES TOGETHER	0349
110A	XIIOJ	PROMO ALL SERVICES: NO	0350
110B	XIIOA	PROMO ALL SERVICES: YES-ON TV	0351
1100	XIIOL	PROMO ALL SERVICES: YES-OWN SUBSCRIPT MAG	0352
110D	XIIOM	PROMO ALL SERVICES: YES-SCH SUBSCRIPT MAG	0353
110E	X110C	PROMO ALL SERVICES: YES-ON THE RADIO	0354
110F	XIIOD	PROMO ALL SERVICES: YES-NEWS WAN'T ADS	0355

QUESTION NUMBER	VARIABLE NAME	LABEL		PAGE
110G	XIIOE	PROMO	ALL SERVICES: YES-REST OF NEWS	0356
110H	XIIOF		ALL SERVICES: YES-IN THE MAIL	0357
1101	X110G		ALL SERVICES: YES-ARMY REC STA	0358
110J	X110H		ALL SERVICES: YES-AT SCHOOL	0359
110K	X1101		ALL SERVICES: YES-FROM A FRIEND	0360
110L	XIIOK	PROMO	ALL SERVICES: YES-NONE OF ABOVE	0361
111A	XIIIJ	PROMO	AIR FORCE: NO	0362
111B	XIIIA	PROMO	AIR FORCE: YES-ON TV	0363
1110	XIIIL	PROMO	AIR FORCE: YES-OWN SUBSCRIPT MAG	0364
1110	XIIIM	PROMO	AIR FORCE: YES-SCH SUBSCRIPT MAG	0365
111E	XIIIC	PROMO	AIR FORCE: YES-ON THE RADIO	0366
111F	XIIID	PROMO	AIR FORCE: YES-NEWS WANT ADS	0367
111G	XIIIE	PROMO	AIR FORCE: YES-REST OF NEWS	0368
111H	XIIIF	PROMO	AIR FORCE: YES-IN THE MAIL	0369
1111	XIIIG		AIR FORCE: YES-AIR FORCE REC STA	0370
111J	XIIIH	PROMO	AIR FORCE: YES-AT SCHOOL	0371
111K	XIIII	PROMO	AIR FORCE: YES-FROM A FRIEND	0372
111L	XIIIK	PROMO	AIR FORCE: YES-NONE OF ABOVE	0373
112A	X112J	PROMO	NAVY: NO	0374
112B	X112A		NAVY · YES-ON TV	0375
1120	X112L	PROMO	NAVY: YES-OWN SUBSCRIPT MAG	0376
1120	X112M	PROMO		0377
112E	X112C	PROMO	NAVY: YES-ON THE RADIO	0378
112F	X112D	PROMO		0379
112G	X112E		NAVY: YES-REST OF NEWS	0380
112H	X112F		NAVY: YES-IN THE MAIL	0381
1121	X112G		NAVY: YES-NAVY REC STA	0382
112J	X112H		NAVY:YES-AT SCHOOL	0383
112K	X1121		NAVY: YES-FROM A FRIEND	0384
112L	X112K		NAVY: YES-NONE OF ABOVE	0385
113A	X113J		MARINES: NO	0386
113B	X113A		MARINES: YES-ON TV	0387
113C	X113L		MARINES: YES-OWN SUBSCRIPT MAG	0388
113D	X113M		MARINES: YES-SCH SUBSCRIPT MAG	0389
113E	X113C		MARINES: YES-ON THE RADIO	0390
113F	X113D		MARINES: YES-NEWS WANT ADS	0391
113G	X113E		MARINES: YES-REST OF NEWS	0392
113H	X113F		MARINES: YES-IN THE MAIL	0393
1131	X113G		MARINES: YES-MARINE REC STA	0394
113J	X113H		MARINES: YES-AT SCHOOL	0395
113K	X1131		MARINES: YES-FROM A FRIEND	0396
113L	X113K		MARINES: YES-NONE OF ABOVE	0397
114A	X114J		ARMY: NO	0398
114B	X114A		ARMY: YES-ON TV	0399
114C	X114L	PROMO	ARMY: YES-OWN SUBSCRIPT MAG	0400

QUESTION NUMBER	VARIABLE NAME	LABEL	PAGE
114D	X114M	PROMO ARMY: YES-SCH SUBSCRIPT MAG	0401
114E	X114C	PROMO ARMY: YES-ON THE RADIO	0402
114F	X114D	PROMO ARMY: YES-NEWS WANT ADS	0403
114G	X114E	PROMO ARMY: YES-REST OF NEWS	0404
1148 114H	X114F	PROMO ARMY: YES-IN THE MAIL	0405
1141	X114G	PROMO ARMY: YES-ARMY REC STA	0406
1145	X114H	PROMO ARMY: YES-AT SCHOOL	0407
114K	X1141	PROMO ARMY: YES-FROM A FRIEND	0408
114L	X114K	PROMO ARMY: YES-NONE OF ABOVE	0409
115A	Y061	EVER RESPOND TO ARMY ADVERTISEMENTS	0410
1160	X115D	RESPONSE TO ADS: IMPUTED RESP	0411
116A	X115A	RESPONSE TO ADS: SENDING IN A CARD	0412
116B	X115B	RESPONSE TO ADS: CALLING TOLL-FREE NUMBR	0413
116C	X115C	RESPONSE TO ADS: CONTACT ARMY RECRUITER	0414
116E	X115E	RESPONSE TO ADS: NONE OF THE ABOVE	0415
117A	X140A	RADIO TYPE: DON'T REGULARLY LISTEN	0416
117B	X140B	RADIO TYPE: FM AT HOME	0417
117C	X140C	RADIO TYPE: FM/STEREO AT HOME	0418
1170	X140D	RADIO TYPE: AM AT HOME	0419
117E	X140K	RADIO TYPE: AM/STEREO AT HOME	0420
117F	X140E	RADIO TYPE: FM IN CAR	0421
117G	X140F	RADIO TYPE: FM/STEREO IN CAR	0422
117H	X140G	RADIO TYPE: AM IN CAR	0423
1171	X14OL	RADIO TYPE: AM/STEREO IN CAR	0424
118A	T221A	REG LISTEN TO WEEKDAY RADIO: 6AM-10AM	0425
118B	T221B	REG LISTEN TO WEEKDAY RADIO: 10AM-3PM	0426
118C	T221C	REG LISTEN TO WEEKDAY RADIO: 3PM-7PM	0427
118D	T221D	REG LISTEN TO WEEKDAY RADIO: 7PM-MIDNIGHT	0428
118E	T221E	REG LISTEN TO WEEKDAY RADIO: MIDNIGHT-6AM	0429
118F	T221F	I DON'T REGULAR LISTEN TO WEEKDAY RADIO	0430
118G	T221G	REG LISTEN TO WEEKDAY RADIO: IMPUTED RESP	0431
119A	T222A	REG LISTEN TO WEEKEND RADIO:6AM-10AM	0432
119B	T222B	REG LISTEN TO WEEKEND RADIO: 10AM-3PM	0433
1190	T222C	REG LISTEN TO WEEKEND RADIO: 3PM-7PM	0434
1190	T222D	REG LISTEN TO WEEKEND RADIO: 7PM-MIDNIGHT	0435
119E	T222E	REG LISTEN TO WEEKEND RADIO: MIDNIGHT-6AM	0436
119F	T222F	I DON'T REGULAR LISTEN TO WEEKEND RADIO	0437
119G	T222G	REG LISTEN TO WEEKEND RADIO: IMPUTED RESP	0438
120	T691	AVERAGE NUMBER HRS/WK LISTENING TO RADIO	0439
121A	T225	LISTEN TO RADIO PRGM: KING BISCUIT HOUR	0440
121B	T673	LISTEN TO RADIO PRGM:ROCK/QUIZ/STAR QUIZ	0441
121C	T674	LISTEN TO RADIO PRGM: COAST-TO-COAST	0442
121D	T675	LISTEN TO RADIO PRGM: WALT LOVE'S COUNTON	0443
121E	T228	LISTEN TO RADIO PRGM: ROCKLINE	0444
121F	T227	LISTEN TO RADIO PRGM: METAL SHOP	0445

QUESTION NUMBER	VARIABLE NAME	LABEL	PAGE
121G	T226	LISTEN TO RADIO PRGM: AMER TOP 40 CASEY K	0446
121H	T671	LISTEN TO RADIO PRGM: RICK DEES TOP 40	0447
1211	T672	LISTEN TO RADIO PRGM: OFF THE RECORD (MT)	0448
121J	Y062	LISTEN TO RADIO PRGM: LIVE AT THE APOLLO	0449
121K	T678	LISTEN TO RADIO PRGM: ROCK OVER LONDON	0450
121L	T679	LISTEN TO RADIO PRGM: STREET BEAT (BR)	0451
121M	T680	LISTEN TO RADIO PRGM: WESTWOOD ONE CONCRT	0452
121N	T681	LISTEN TO RADIO PRGM: NBC SOURCE	0453
122	T276	TIME ZONE LIVING AT CONTRACTING	0454
123	x690	AVERAGE NUMBER HRS/WK WATCHED TV	0455
124A	X232A	REG WATCH WKDAY TV:6AM-9AM	0456
124B	X232B	REG WATCH WKDAY TV: 9AM-4PM	0457
124C	X232C	REG WATCH WKDAY TV:4PM-8PM	0458
124D	X232D	REG WATCH WKDAY TV:8PM-11PM	0459
124E	X232E	REG WATCH WKDAY TV: 11PM-1AM	0460
124F	X232F	REG WATCH WKDAY TV: 1AM-6AM	0461
124G	X232G	REG WATCH WKDAY TV:DIDN'T REG WATCH TV	0462
124H	X232H	REG WATCH WKDAY TV: IMPUTED RESP	0463
125A	X233A	REG WATCH WKEND TV:6AM-NOON	0464
125B	X233B	REG WATCH WKEND TV:NOON-6PM	0465
125C	X233C	REG WATCH WKEND TV:6PM-7PM	0466
125D	X233D	REG WATCH WKEND TV:7PM-11PM	0467
125E	X233E	REG WATCH WKEND TV: 11PM-1AM	0468
125F	X233F	REG WATCH WKEND TV: 1AM-6AM	0469
125G	X233G	REG WATCH WKEND TV:DIDN'T REG WATCH TV	0470
125H	X233H	REG WATCH WKEND TV: IMPUTED RESP	0471
126A	X240	REG TV VIEWING: SOLID GOLD	0472
126B	X241	REG TV VIEWING: SOUL TRAIN	0473
126C	X242	REG TV VIEWING: AMERICAN BANDSTAND	0474
126D	X243	REG TV VIEWING: DANCE FEVER	0475
126E	X244	REG TV VIEWING: MOVIES ON NETWORK TV	0476
126F	X755	REG TV VIEWING: MUSIC VIDEOS (NOT CABLE) REG TV VIEWING: EARLY/LATE NEWS	0477
126G	X756		0478
126H	X757	REG TV VIEWING: DAVID LETTERMAN SHOW	0479
1261	X248	REG TV VIEWING: SOAP OPERAS	0480
126J	X249	REG TV VIEWING: PROFESSIONAL BOWLING REG TV VIEWING: NFL FTBL-REG WKEND GAMES	0481 0482
126K	X250	REG TV VIEWING: NFL FTBL-REG MONDAY NGHT	0482
126L	X251		
126M	X252	REG TV VIEWING: NFL PLAYOFFS REG TV VIEWING: SUPERBOWL	0484 0485
126N	X253		
1260	Y063	REG TV VIEWING: USFL FOOTBALL REG TV VIEWING: NCAA BSKTBL-REG SEASON	0486
126P	Y064		0487
126Q	Y065	REG TV VIEWING: NCAA BSKTBL PLAYOFFS	0488
126R	Y066	REG TV VIEWING: NBA - REG SEASON GAMES	0489
1265	Y067	REG TV VIEWING: NBA PLAYOFFS	0490

QUESTION NUMBER	VARIABLE NAME	LABEL	PAGE
126T	Y068	REG TV VIEWING: NEWHART	0491
1260	Y069	REG TV VIEWING: WHO'S THE BOSS	0492
126V	Y070	REG TV VIEWING: THE COSBY SHOW	0493
126W	Y071	REG TV VIEWING: FAMILY TIES	0494
126X	Y072	REG TV VIEWING: CHEERS	0495
126Y	Y073	REG TV VIEWING: NIGHT COURT	0496
126Z	Y074	REG TV VIEWING: GIMME A BREAK	0497
126AA	Y075	REG TV VIEWING: CAGNEY AND LACEY	0498
126AB	Y076	REG TV VIEWING: THE EQUALIZER	0499
126AC	Y077	REG TV VIEWING: SIMON AND SIMON	0500
126AD	Y078	REG TV VIEWING: HILL STREET BLUES	0501
126AE	Y079	REG TV VIEWING: BLACKE'S MAGIC	0502
126AF	Y080	REG TV VIEWING: MOONLIGHTING	0503
126AG	Y081	REG TV VIEWING: MACGIVER	0504
126AH	Y082	REG TV VIEWING: STINGRAY	0505
126A1	Y083	REG TV VIEWING: AIRWOLF	0506
126AJ	Y084	REG TV VIEWING: THE A-TEAM	0507
126AK	Y085	REG TV VIEWING: HUNTER	0508
126AL	Y086	REG TV VIEWING: MIAMI VICE	0509
126AM	Y087	REG TV VIEWING: HARDCASTLE AND MCCORMICK	0510
126AN	Y088	REG TV VIEWING: RIPTIDE	0511
126A0	Y089	REG TV VIEWING: KNIGHT RIDER	0512
126AP	Y090	REG TV VIEWING: AMAZING STORIES	0513
126AQ	Y091	REG TV VIEWING: ALFRED HITCHCOCK	0514
126AR	Y092	REG TV VIEWING: 60 MINUTES	0515
1^6AS	Y093	REG TV VIEWING: RIPLEY'S BELIEVE IT O NOT	0516
126AT	Y094	REG TV VIEWING: TWILIGHT ZONE	0517
127	X173	CABLE TV IN HOUSEHOLD	0518
128A	X747	WATCH CABLE ONLY: SPORTS PROGRAMMING	0519
128B	X748	WATCH CABLE ONLY:MOVIES W/OUT COMMERCIAL WATCH CABLE ONLY:MOVIES W/ COMMERCIALS	0520
128C 128D	X749 X750	WATCH CABLE ONLY: RERUNS OF OLD PROGRAMS	0521
128E	X750 X751	WATCH CABLE ONLY: MUSIC VIDEOS (NOT MTV)	0522 0523
128F	X752	WATCH CABLE ONLY: MTV	0524
128G	X753	WATCH CABLE ONLY: NEWS	0525
128H	X754	WATCH CABLE ONLY:OTHER PROGRAMS	0526
129	T692	AVERAGE DAYS/WK READING A NEWSPAPER	0527
130	X693	AVERAGE HOURS/WK READING MAGAZINES	0528
131A	X534A	PEOPLE: READ REGULARLY	0529
131A	X534B	PEOPLE: YOU/FAMILY MEMBER SUBSCRIBES	0530
131A	X534C	PEOPLE: BOUGHT IN PAST MONTH	0531
131A	X534D	PEOPLE: NONE OF THESE APPLY	0532
131B	X535A	HOT ROD: READ REGULARLY	0533
131B	X535B	HOT ROD: YOU/FAMILY MEMBER SUBSCRIBES	0534
131B	X535C	HOT ROD: BOUGHT IN PAST MONTH	0535
			- / //

QUESTION NUMBER	VARIABLE NAME	LABEL	PAGE
131B	X535D	HOT ROD: NONE OF THESE APPLY	0536
131C	X536A	SPORTS AFIELD: READ REGULARLY	0537
1310	X536B	SPORTS AFIELD: YOU/FAMILY MEMBER SUBSCRIB	0538
131C	X536C	SPORTS AFIELD: BOUGHT IN PAST MONTH	0539
131C	X536D	SPORTS AFIELD: NONE OF THESE APPLY	0540
1310	X537A	OMNI: READ REGULARLY	0541
1310	X537B	OMNI:YOU/FAMILY MEMBER SUBSCRIBES	0542
131D	X537C	OMNI: BOUGHT IN PAST MONTH	0543
1310	X537D	OMNI: NONE OF THESE APPLY	0544
131E	X538A	POPULAR MECHANICS: READ REGULARLY	0545
131E	X538B	POPULAR MECHANICS: YOU/FAMLY MEMBR SUBSCR	0546
131E	X538C	POPULAR MECHANICS: BOUGHT IN PAST MONTH	0547
131E	X538D	POPULAR MECHANICS: NONE OF THESE APPLY	0548
131F	X539A	EBONY: READ REGULARLY	0549
131F	X539B	EBONY: YOU/FAMILY MEMBER SUBSCRIBES	0550
131F	X539C	EBONY: BOUGHT IN PAST MONTH	0551
131F	X539D	EBONY: NONE OF THESE APPLY	0552
131G	X540A	TV GUIDE: READ REGULARLY	0553
131G	X540B	TV GUIDE: NONE OF THESE APPLY	0554
131G	X540C	TV GUIDE: BOUGHT IN PAST MONTH	0555
131G	X540D	TV GUIDE: YOU/FAMILY MEMBER SUBSCRIBES	0556
131H	X541A	MOTOR TREND: READ REGULARLY	0557
131H	X541B	MOTOR TREND: YOU/FAMILY MEMBER SUBSCRIBES	0558
131H	X541C	MOTOR TREND: BOUGHT IN PAST MONTH	0559
131H	X541D	MOTOR TREND: NONE OF THESE APPLY	0560
1311	X542A	SPORTS ILLUSTRATED: READ REGULARLY	0561
1311	X542B	SPORTS ILLUSTRATED: YOU/FAMLY MEMBR SUBSC	0562
1311	X542C	SPORTS ILLUSTRATED: BOUGHT IN PAST MONTH	0563
1311	X542D	SPORTS ILLUSTRATED: NONE OF THESE APPLY	0564
131J	X543A	MECHANIX ILLUSTRATED: READ REGULARLY	0565
131J	X543B	MECHANIX ILLSTRTE: YOU/FAMLY MEMBR SUBSCR	0566
131J	X543C	MECHANIX ILLSTRATED: BOUGHT IN PAST MONTH	0567
131J	X543D	MECHANIX ILLUSTRATED: NONE OF THESE APPLY	0568
131K	X544A	TIME: READ REGULARLY	0569
131K	X544B	TIME: YOU/FAMILY MEMBER SUBSCRIBES	0570
131K	X544C	TIME: BOUGHT IN PAST MONTH	0571
131K	X544D	TIME: NONE OF THESE APPLY	0572
131L	X545A	NEWSWEEK: READ REGULARLY	0573
131L	X545B	NEWSWEEK: YOU/FAMILY MEMBER SUBSCRIBES	0574
131L	X545C	NEWSWEEK: BOUGHT IN PAST MONTH	0575
131L	X545D	NEWSWEEK: NONE OF THESE APPLY	0576
131M	X546A	JET: READ REGULARLY	0577
131M	X546B	JET:YOU/FAMILY MEMBER SUBSCRIBES	0578
131M	X546C	JET: BOUGHT IN PAST MONTH	0579
131M	X546D	JET: NONE OF THESE APPLY	0580

QUESTION NUMBER	VARIABLE NAME	LABEL	PAGE
131N	X547A	CAR & DRIVER: READ REGULARLY	0581
131N	X547B	CAR & DRIVER: YOU/FAMILY MEMBER SUBSCRIBE	0582
131N	X547C	CAR & DRIVER: BOUGHT IN PAST MONTH	0583
131N	X547D	CAR & DRIVER: NONE OF THESE APPLY	0584
1310	X548A	SPORT: READ REGULARLY	0585
1310	X548B	SPORT: YOU/FAMILY MEMBER SUBSCRIBES	0586
1310	X548C	SPORT: BOUGHT IN PAST MONTH	0587
1310	X548D	SPORT: NONE OF THESE APPLY	0588
131P	X549A	LIFE: READ REGULARLY	0589
131P	X549B	LIFE: YOU/FAMILY MEMBER SUBSCRIBES	0590
131P	X549C	LIFE: BOUGHT IN PAST MONTH	0591
131P*	X549D	LIFE: NONE OF THESE APPLY	0592
131Q	X550A	FIELD & STREAM: READ REGULARLY	0593
131Q	X550B	FIELD & STREAM: YOU/FAMLY MEMBR SUBSCRIBE	0594
131Q	X550C	FIELD & STREAM: BOUGHT IN PAST MONTH	0595
131Q	X550D	FIELD & STREAM: NONE OF THESE APPLY	0596
131R	X551A	POPULAR SCIENCE: READ REGULARLY	0597
131R	X551B	POPULAR SCIENCE: YOU/FAMILY MEMBR SUBSCRB	0598
131R	X551C	POPULAR SCIENCE: BOUGHT IN PAST MONTH	0599
131R	X551D	POPULAR SCIENCE: NONE OF THESE APPLY	0600
1315	X552A	READER'S DIGEST: READ REGULARLY	0601
1315	X552B	READER'S DIGEST: YOU/FAMILY MEMBR SUBSCRB	0602
1315	X552C	READER'S DIGEST: BOUGHT IN PAST MONTH	0603
1315	X552D	READER'S DIGEST: NONE OF THESE APPLY	0604
131T	X553A	SPANISH READER'S DIGEST: READ REGULARLY	0605
131T	X553B	SPAIN READR'S DIGEST: YOU/FAM MMBR SUBSCR	0606
131T	X553C	SPAIN READR'S DIGST: BOUGHT IN PAST MONTH	0607
131T	X553D	SPAIN READR'S DIGEST: NONE OF THESE APPLY	0608
1310	X554A	DISCOVER: READ REGULARLY	0609
1310	X554B	DISCOVER: YOU/FAMILY MEMBER SUBSCRIBES	0610
1310	X554C	DISCOVER: BOUGHT IN PAST MONTH	0611
1310	X554D	DISCOVER: NONE OF THESE APPLY	0612
131V	X555A	NATIONAL GEOGRAPHIC: READ REGULARLY	0613
131V	X555B	NAT'L GEOGRAPHIC: YOU/FAMLY MEMBER SUBSCR	0614
131V	X555C	NATIONAL GEOGRAPHIC: BOUGHT IN PAST MONTH	0615
131V	X555D	NATIONAL GEOGRAPHIC: NONE OF THESE APPLY	0616
131W	X556A	ROAD & TRACK: READ REGULARLY	0617
131W	X556B	ROAD & TRACK: YOU/FAMILY MEMBER SUBSCRIBE	0618
131W	X556C	ROAD & TRACK: BOUGHT IN PAST MONTH	0619
131W	X556D	ROAD & TRACK: NONE OF THESE APPLY	0620
131X	X557A	SPORTING NEWS: READ REGULARLY	0621
131X	X557B	SPORTING NEWS: YOU/FAMLY MEMBER SUBSCRIBE	0622
131X	X557C	SPORTING NEWS: BOUGHT IN PAST MONTH	0623
131X	X557D	SPORTING NEWS: NONE OF THESE APPLY	0624
1314	X558A	ROLLING STONE: READ REGULARLY	0625

QUESTION NUMBER	VARIABLE NAME	LABEL	PAGE
		DOLL INC. CTONE VOIL/FAMILY MEMBED CURCORING	0(2(
1314	X558B	ROLLING STONE: YOU/FAMLY MEMBER SUBSCRIBE	0626
1314	X558C	ROLLING STONE: BOUGHT IN PAST MONTH	0627
131Y	X558D	ROLLING STONE: NONE OF THESE APPLY	0628
131Z	X559A	US: READ REGULARLY	0629
131Z	X559B	US: YOU/FAMILY MEMBER SUBSCRIBES	0630
131Z	X559C	US: BOUGHT IN PAST MONTH	0631
131Z	X559D	US: NONE OF THESE APPLY	0632
131AA	X560A	CAR CRAFT: READ REGULARLY	0633
131AA	X560B	CAR CRAFT: YOU/FAMILY MEMBER SUBSCRIBES	0634
131AA	X560C	CAR CRAFT: BOUGHT IN PAST MONTH	0635
131AA	X560D	CAR CRAFT: NONE OF THESE APPLY	0636
131AB	X561A	SCIENCE DIGEST: READ REGULARLY	0637
131AB	X561B	SCIENCE DIGEST: YOU/FAMILY MEMBER SUBSCRB	0638
131AB	X561C	SCIENCE DIGEST: BOUGHT IN PAST MONTH	0639
131AB	X561D	SCIENCE DIGEST: NONE OF THESE APPLY	0640
131AC	X562A	INSIDE SPORTS: READ REGULARLY	0641
131AC	X562B	INSIDE SPORTS: YOU/FAMLY MEMBER SUBSCRIBE	0642
131AC	X562C	INSIDE SPORTS: BOUGHT IN PAST MONTH	0643
131AC	X562D	INSIDE SPORTS: NONE OF THESE APPLY	0644
131AD	X563A	SCIENCE 86/87: READ REGULARLY	0645
131AD	X563B	SCIENCE 86/87: YOU/FAMLY MEMBER SUBSCRIBE	0646
131AD	X563C	SCIENCE 86/87: BOUGHT IN PAST MONTH	0647
131AD	X563D	SCIENCE 86/87: NONE OF THESE APPLY	0648
131AE	X564A	GAMES: READ REGULARLY	0649
131AE	X564B	GAMES: YOU/FAMILY MEMBER SUBSCRIBES	0650
131AE -	X564C	GAMES: BOUGHT IN PAST MONTH	0651
131AE	X564D	GAMES: NONE OF THESE APPLY	0652
131AF	X565A	U.S. NEWS & WORLD REPORT: READ REGULARLY	0653
131AF	X565B	U.S. NEWS & WORLD REP: YOU/FAM MEMBR SUBS	0654
131AF	X565C	U.S. NEWS & WRLD REP: BOUGHT IN PAST MON	0655
131AF	X565D	U.S. NEWS & WRLD REP: NONE OF THESE APPLY	0656
131AG	X694A	OUTDOOR LIFE: READ REGULARLY	0657
131AG	X694B	OUTDOOR LIFE: YOU/FAMILY MEMBER SUBSCRIBE	0658
131AG	X694C	OUTDOOR LIFE: BOUGHT IN PAST MONTH	0659
131AG	X694D	OUTDOOR LIFE: NONE OF THESE APPLY	0660
132	T187	SIZE OF PLACE LIVING WHEN ENLISTED	0661
133	T666	SELF-REPORT MARITAL STATUS	0662
134	T188	NUMBER OF CHILDREN	0663
135	X185	PRIMARY TRANSPORTATION BEFORE CONTRACTED	0664
136A	HSGMO	MONTH GRADUATED/LST ATTENDED HIGH SCHOOL	0665
136B	HSYEAR	YEAR GRADUATED/LAST ATTENDED HIGH SCHOOL	0666-0667
137	Y095	TYPE OF HIGH SCHOOL PROGRAM	0668
138	X195A	REGULAR HS DIPLOMA FROM ACCREDITED HS	0669
139A	X195B	I CMPLTD 12YR BUT FLUNKED ST DIPLMA TEST	0670
139B	X195C	COMPLETD HS IN A NON-ACCREDITED STATE HS	0671
			1 / 2 /

QUESTION NUMBER	VARIABLE NAME	LABEL	PAGE
139C	X195D	MY FAMILY NEEDED MONEY OR ME AT HOME	0672
139D	X195E	I WAS EXPELLED OR SUSPENDED	0673
139E	X195F	FOUND A JOB I LIKED OR WANTED TO WORK FT	0674
139F	X195G	BORED AND NOT LEARNING ANYTHING USEFUL	0675
1 39G	X195H	I GOT MARRIED OR HAD A CHILD	0676
139H	X1951	DIDN'T GET ALONG WITH OTHER STUDENTS	0677
1391	X195J	RULES TOO STRICT; CONFLICT W/ADMINISTRATN	0678
140	Y096	JR ROTC PROGRAM IN HIGH SCHOOL	0679
141	Y097	IMAGE OF STUDENTS IN HIGH SCHOOL ROTC	0680
142	Y098	PARTICIPATION IN JR ROTE PROGRAM	0681
143	Y099	YEARS OF MEMBERSHIP IN JR ROTC PROGRAM	0682
144	T201	EDUCATIONAL ASPIRATIONS	0683
145A	X652A	APPLIED TO 4-YEAR COLLEGE OR UNIVERSITY	0684
145B	X652B	APPLIED TO 2-YEAR JUNIOR COLLEGE	0685
145C	X652C	APPLIED TO 2-YEAR COMMUNITY COLLEGE	0686
1450	X652D	APPLIED TO VO/TECH OR BUSINESS SCHOOL	0687
145E	X652E	DID NOT APPLY TO ANY OF THESE SCHOOLS	0688
146A	X653A	ACCEPTED BY 4-YEAR COLLEGE OR UNIVERSITY	0689
146B	X653B	ACCEPTED BY 2-YEAR JUNIOR COLLEGE	0690
146C	X653C	ACCEPTED BY 2-YEAR COMMUNITY COLLEGE	0691
146D	X653D	ACCEPTED BY VO/TECH/BUSINESS SCHOOL	0692
146E	X653E	WAS NOT ACCEPTED BY ANY OF THESE SCHOOLS	0693
147A	X654A	ATTENDED POST-SEC:4-YR COLLEGE OR UNVSTY	0694
147B	X654B	ATTENDED POST-SEC: 2-YR JUNIOR COLLEGE	0695
147C	X654C	ATTENDED POST-SEC: 2-YR COMMUNITY COLLEGE	0696
147D	X654D	ATTENDED POST-SEC: VO/TECH/BSNESS SCHOOL	0697
147E	X654E	DID NOT ATTEND ANY OF THESE SCHOOLS	0698
148	X656	TYPE OF MOST RECENT POST-SEC SCHOOL	0699
149	X658	TYPE OF MOST RECENT POST-SEC PROGRAM	0700
150A	X659A	MONTH STARTED ATTENDING SCHOOL	0701
150B	X659B	YEAR STARTED ATTENDING SCHOOL	0702-0703
151A	X660A	MONTH LAST ATTENDED SCHOOL	0704
151B	х660В	YEAR LAST ATTENDED SCHOOL	0705-0706
152	x663	DID YOU COMPLETE PROGRAM ENROLLED IN	0707
153	Y100	WILL YOU RETURN TO PROG AFTER ARMY TRNG	0708
154A	X664J	AT THS SCH: TALK W/ ANYONE ABOUT ENLISTING	0709
154301	X664A	ENLIST DECSN: ARMY RECRTR AT THIS SCHOOL	0710
154B02	X664B	ENLIST DECSN: ARMY RECRTR IN RCRT STATION	0711
154803	X664C	ENLIST DECSN: ARMY RECRTR TALKED TO IN HS	0712
154B04	X664D	ENLIST DECSN: CAREER/EMPLYMT COUNSELOR	0713
154B05	X664E	ENLIST DECSN: FACULTY ADVISOR	0714
154B06	X664F	ENLIST DECSN: OTHER CIVILIAN FACULTY MEMB	0715
154B07	X664G	ENLIST DECSN:ROTC INSTRUCTOR	0716
154B08	X664H	ENLIST DECSN:OTHER ROTC PERSONNEL	0717
154B09	X6641	ENLIST DECSN: IMPUTED RESP	0718

QUESTION NUMBER	VARIABLE NAME	LABEL	PAGE
155 156 157	X365 WKSNWORK WKSLOOK	MOST IMPORT JOB FACT KNOWN BEFORE TAKING # OF WEEKS NOT WORKING F-T IN LAST YEAR # OF WEEKS LOOKING FOR F-T JOB LAST YR	0719 0720-0722 0723-0725
158	WKSWORKP	# OF WEEKS WORKING P-T IN LAST YEAR	0726-0728
159	WKSLOOKP	# OF WEEKS LOOKING FOR P-T JOB LAST YR	0729-0731
160	T208	NUMBER OF EMPLOYERS IN THE PAST YEAR	0732
161	X210	GROSS EARNINGS IN THE LAST YEAR	0733-0734
162	X211	TYPE OF JOB LAST WORKED	0735-0737
163	T209	GROSS EARNINGS MONTH BEFORE ENLISTMENT	0738
164	V212	P-T JOB ALTERNATIVE TO ENLISTMENT	0739-0741
165	T762	BESIDES ARMY NEXT 12MO WILL BE IN SCHOOL	0742
166	T763	BESIDES ARMY NEXT 12MO WILL BE WORKING	0743
167	T764	HAVE F-T JOB RETURN TO AFTER ARMY TRAIN F-T JOB RELATED TO MOS	0744
168 169	Y131 T765	HAVE P-T JOB RETURN TO AFTER ARMY TRAIN	0745 0746
170	Y132	P-T JOB RELATED TO MOS	0746
170	Y103	ENLIST TO TRAIN FOR CIVILIAN JOB SKILLS	0748
172	Y 104	TYPE OF CIVILIAN JOB WANT TRAINING FOR	0749-0751
173A	Y 105	MORE TRAINING NEEDED FOR CIVILIAN JOB	0752
173B	Y145	LEVEL OF EDUCATION REQUIRED FOR JOB	0753
174A	T361A	HELP W/ JOB DEC: FATHER	0754
174B	T361B	HELP W/ JOB DEC: MOTHER	0755
174C	T361C	HELP W/ JOB DEC:BROTHERS/SISTERS	0756
174D	T361D	HELP W/ JOB DEC:FRIENDS	0757
174E	T361E	HELP W/ JOB DEC:GIRL/BOYFRIEND, SPOUSE	0758
174F	T361F	HELP W/ JOB DEC: TEACHER (S)	0759
174G	T361G	HELP W/ JOB DEC:SCHOOL COUNSELOR	0760
174H	T361H	HELP W/ JOB DEC: MILITARY RECRUITERS	0761
1741	T361!	HELP W/ JOB DEC: OTHERS	0762
174J	T361J	HELP W/ JOB DEC:NO ONE BUT MYSELF	0763
175A	T362A	SEEK CAREER INFO: FATHER	0764
175B	T362B	SEEK CAREER INFO: MOTHER	0765
175C	T362C	SEEK CAREER INFO: BROTHERS/SISTERS	0766
1750	T362D	SEEK CAREER INFO: FRIENDS	0767
175E	T362E	SEEK CAREER INFO: GIRL/BOYFRIEND, SPOUSE	0768
175F	T362F	SEEK CAREER INFO: TEACHER (S)	0769
175G	T362G	SEEK CAREER INFO: SCHOOL COUNSELOR	0770
175H	T362H	SEEK CAREER INFO: MILITARY RECRUITERS	0771
1751	T3621	SEEK CAREER INFO: OTHERS	0772
175J	T362J	SEEK CAREER INFO:NO ONE BUT MYSELF	0773
176A	X157	FATHER SERVED IN MILITARY	0774
176B	X157A	FATHER'S MILITARY SERV: IMPUTED RESP	0775
176001	X157B	FATHER'S MILITARY SERV: ARMY	0776
176002	X157C	FATHER'S MILITARY SERV: ARMY RESERVE	0777
176003	X157D	FATHER'S MILITARY SERV: ARMY NAT'L GUARD	0778

QUESTION NUMBER	VARIABLE NAME	LABEL	PAGE
176004	X157E	FATHER'S MILITARY SERV: AIR FORCE	0779
176005	X157F	FATHER'S MILITARY SERV: AIR FORCE RESERV	0780
176006	X157G	FATHER'S MILITARY SERV: AIR NAT'L GUARD	0781
176007	X157H	FATHER'S MILITARY SERV: NAVY	0782
176C08	X1571	FATHER'S MILITARY SERV: NAVY RESERVE	0783
176009	X157J	FATHER'S MILITARY SERV: MARINE CORPS	0784
176010	X157K	FATHER'S MILITARY SERV: MARINE RESERVE	0785
176011	X157L	FATHER'S MILITARY SERV: COAST GUARD	0786
177	T163	FATHER'S HIGHEST LEVEL OF SCHOOLING	0787
178	T164	FATHER'S HIGHEST DIPLOMA OR DEGREE	0788
179	Y106	FATHER COMPLETED VO/TECH PROGRAM	0789
180	T165	MOTHER'S HIGHEST LEVEL OF SCHOOLING	0790
181	T166	MOTHER'S HIGHEST DIPLOMA OR DEGREE	0791
182	Y107	MOTHER COMPLETED VO/TECH PROGRAM	0792
183	X178	HOUSEHOLD GROSS INCOME (FORCED CHOICE)	0793-0794
184	T167	FATHER'S OCCUPATION	0795-0797
185	T168	MOTHER'S OCCUPATION	0798-0800
186	ZIPENL	ZIP CODE OF HOUSE/YEAR BEFORE ENLISTMENT	0801
187	Y108	# PEOPLE LIVED IN HOUSE/YR BEFORE ENLIST	0802-0803
188A	Y109A	WHO LIVES IN HOUSEHOLD: MY OWN MOTHER	0804
188B	Y109B	WHO LIVES IN HOUSEHOLD: MY OWN FATHER	0805
188C	Y109C	WHO LIVES IN HOUSEHOLD: MY STEPFATHER	0806
188D	Y109D	WHO LIVES IN HOUSEHOLD: MY STEPMOTHER	0807
188E	Y 109E	WHO LIVES IN HOUSEHOLD: GRANDPARENT (S)	0808
188F	Y109F	WHO LIVES IN HOUSEHOLD: BROTHERS &/OR SIS	0809
188G	Y109G	WHO LIVES IN HOUSEHOLD: MY SPOUSE	0810
188H	Y109H	WHO LIVES IN HOUSEHOLD: MY CHILDREN	0811
1881	Y1091	WHO LIVES IN HOUSEHOLD: MY IN-LAWS	0812
188J	Y109J	WHO LIVES IN HOUSEHOLD: OTHER RELATIVES	0813
188K	Y109K	WHO LIVES IN HOUSEHOLD: PPL NOT RELATED	0814
188L	Y109L	WHO LIVES IN HOUSEHOLD: N/A, DON'T KNOW	0815
189	Y110	HOUSEHOLD BILLS PAID BY WHOM	0816
190	Y111	WHOSE HOUSEHOLD WAS THIS	0817
191	Y112	AGE OF HOUSE LIVING BEFORE ENLISTING	0818
192	Y113	RENT PAID TO RELATIVES	0819
193	Y114	NUMBER OF CARS IN HOUSEHOLD	0820
194A	Y115A	MODEL YEAR OF HOUSEHOLD CARS: 1987	0821
194B	Y115B	MODEL YEAR OF HOUSEHOLD CARS: 1986	0822
194C	Y115C	MODEL YEAR OF HOUSEHOLD CARS: 1985	0823
1940	Y115D	MODEL YEAR OF HOUSEHOLD CARS: 1984	0824
194E	Y115E	MODEL YEAR OF HOUSEHOLD CARS: 1983	0825
194F	Y115F	MODEL YEAR OF HOUSEHOLD CARS: 1982	0826
194G	Y115G	MODEL YEAR OF HOUSEHOLD CARS: 1981	0827
194H	Y115H	MODEL YEAR OF HOUSEHOLD CARS: 1980	0828
1941	Y1151	MODEL YEAR OF HOUSEHOLD CARS: 1979	0829

QUESTION NUMBER	VARIABLE NAME	LABEL	PAGE
194J	Y115J	MODEL YEAR OF HOUSEHOLD CARS: 1978 MODEL YEAR OF HOUSEHOLD CARS: 1977 MODEL YEAR OF HOUSEHOLD CARS: 1976	0830
194K	Y115K		0831
194L	Y115L		0832
194M	Y115M	MODEL YEAR OF HOUSEHOLD CARS: 1975/EARLR MODEL YR OF HOUSEHOLD CARS: IMPUTED SKIP	0833
194N	Y115N		0834
195	Y116	ENLISTMENT HOUSEHOLD RENTED OR OWNED ENLISTMENT HOUSEHOLD RENTAL TYPE	0835
196	Y117		0836
197	Y118	ENLISTMENT HOUSEHOLD MONTHLY RENT	0837
198	Y119	ENLISTMENT HOUSEHOLD OWNED TYPE	0838
199	Y120	ENLISTMENT HOUSEHOLD MORTGAGE PAYMENT	0839
200	Y121	ENLISTMENT HOUSEHOLD MARKET VALUE AGREE/DISAGREE/RSRV: SERVE IN HOMETOWN	0840
201A	Y133		0841
201B	Y134	AGREE/DISAGREE/RSRV: SRV P-T/WRK CIV JOB	0842
201C	Y135	AGREE/DISAGREE/RSRV: SRV OWN COMMUNITY	0843
201D	Y136	AGREE/DISAGREE/RSRV: INTERESTING TRAVEL	0844
201E	Y137	AGREE/DISAGREE/RSRV: EXCITING WEEKENDS AGREE/DISAGREE/RSRV: AMERICAN TRADITION	0845
201F	Y138		0846
203A	Y139	AGREE/DISAGREE/GUARD:SERVE IN HOMETOWN AGREE/DISAGREE/GUARD:SRV P-T/WRK CIV JOB AGREE/DISAGREE/GUARD:SRV OWN COMMUNITY	0847
203B	Y140		0848
203C	Y141		0849
203D	Y142	AGREE/DISAGREE/GUARD: INTERESTING TRAVEL AGREE/DISAGREE/GUARD: EXCITING WEEKENDS	0850
203E	Y143		0851
203F	Y144 Missdot Missa	AGREE/DISAGREE/GUARD: AMERICAN TRADITION NUMBER OF 'NO RESPONSE' RESPONSES NUM OF 'MULT RESPONSE ERROR'RESPONSES	0852 0853-0872 0873
	MISSB	NUMBER OF 'OUT OF RANGE' RESPONSES NUMBER OF 'INVALID SKIP' RESPONSES	0874 0875
	MISSTOT WKSWORK RWKSWORK	NUM MISSING VALUES + FAILED LOGIC CHKS COMPUTED-WKS WORKING DURING PAST YEAR RECODED-WKS WORKING DURING PAST YEAR	0876-0895 0896-0898 0899
	RWKSNWRK RWKSLOOK	RECODED-WEEKS NOT WORKING PAST YEAR RECODED-WKS NOT WORKING, BUT LOOKING	0900 0901
	RWKSWKP	RECODED-WEEKS WORKING PART-TIME	0902
	RWKSLKP	RECODED-WKS LOOKING FOR PT-WORK	0903
	COMP	COMPONENT SIGNED UP FOR	0904
	PRMILSER SEX	PRIOR MILITARY SERVICE SEX AS REPORTED ON MEPRS/REQUEST	0905 0906
	POPGRP MARST EDLEV	POPULATION GROUP MARITAL STATUS EDUCATION CERTIFICATION	0907 0908 0909
	AGEATACC BN	AGE AT TIME OF ACCESSION BATTALION BESTERVE ANGENTIVE BROCKEAM	0910-0911 0912-0914
	RIPGM ETYPE MCAT	RESERVE INCENTIVE PROGRAM ENLISTMENT TYPE TEST CATEGORY (ENLISTMENT RECORD)	0915 0916 0917

QUESTION NUMBER	VARIABLE NAME	LABEL	PAGE
	MCAT44	TEST CATEGORY (WWII NORMS)	0918
	MCAT80	TEST CAT (1980 YOUTH NORMS ORIGINAL)	0919
	MCAT8OR	TEST CAT (1980 YOUTH NORMS REVISED)	0920
	CONEDRNG	PREVIOUS EDUCATION	0921
	XSEX	X-ING VARIABLE-GENDER	0922
	XEDLEV2	X-ING VAR:HIGHEST EDUCATION AR/NG	0923
	XRMCAT80	X-ING VAR: TEST CAT (1980 YOUTH ORIGINAL)	0924
	XPOPGRP	X-ING VAR: ETHNIC GROUP	0925
	XGPOPGRP	X-ING:SELF-REPORTED ETHNIC GROUP	0926
	XMARST	X-ING VAR: MARITAL STATUS	0927
	XREGION	X-ING VAR: REGION (RECRUITING BRIGADES)	0928
	XRURURB	X-ING VAR:RURAL/URBAN	0929
	XPROG	X-ING VAR:ST/SMP PROGRAM PARTICIPATION	0930
	XINCENT	X-ING VAR: INCEN MALE 1-3B HSST/HSDG/POST	0931
	XAGEACC	X-ING VAR: AGE AT ACCESSION	0932

VARIABLE NAME	QUESTION NUMBER	LABEL	PAGE
AGEATACC		AGE AT TIME OF ACCESSION	0910-0911
BN		BATTALION	0912-0914
COMP		COMPONENT SIGNED UP FOR	0904
CONEDRNG	1100000	PREVIOUS EDUCATION	0921
DRCID	HEADER	DATA RECOGNITION IDENTIFICATION NO.	0073
EDLEV		EDUCATION CERTIFICATION	0909
ETYPE		ENLISTMENT TYPE	0916
FORM	HEADER	SURVEY FORM	0076
HISPANIC	005	SELF-REPORTED HISPANIC BACKGROUND	0100
HSGMO	136A	MONTH GRADUATED/LST ATTENDED HIGH SCHOOL	0665
HSYEAR	136B	YEAR GRADUATED/LAST ATTENDED HIGH SCHOOL	0666-0667
MARST		MARITAL STATUS	0908
MCAT		TEST CATEGORY (ENLISTMENT RECORD)	0917
MCAT44		TEST CATEGORY (WWII NORMS)	0918
MCAT80		TEST CAT (1980 YOUTH NORMS ORIGINAL)	0919
MCAT8OR		TEST CAT (1980 YOUTH NORMS REVISED)	0920
MISSA		NUM OF 'MULT RESPONSE ERROR'RESPONSES	0873
MISSB MISSDOT		NUMBER OF 'OUT OF RANGE' RESPONSES NUMBER OF 'NO RESPONSE' RESPONSES	0874
MISSIVS		NUMBER OF 'INVALID SKIP' RESPONSES	0853-0872
MISSTOT		NUM MISSING VALUES + FAILED LOGIC CHKS	0875
POPGRP		POPULATION GROUP	0876-0895
PRMILSER		PRIOR MILITARY SERVICE	0907
RACE	004	SELF-REPORTED RACIAL GROUP	0905 0099
RESTAY	008	RESIDENCE DURING TEENAGE YEARS	0103
RIPGM	000	RESERVE INCENTIVE PROGRAM	0915
ROSTER	P. 24	RECEPTION BATTALION ROSTER NUMBER	0075
RSEX	006	SELF-REPORTED GENDER	0101
RWKSLKP	000	RECODED-WKS LOOKING FOR PT-WORK	0903
RWKSLOOK		RECODED-WKS NOT WORKING, BUT LOOKING	0901
RWKSNWRK		RECODED-WEEKS NOT WORKING PAST YEAR	0900
RWKSWKP		RECODED-WEEKS WORKING PART-TIME	0902
RWKSWORK		RECODED-WKS WORKING DURING PAST YEAR	0899
SCOTIA	HEADER	HEADER: TIME STARTED SURVEY: HOURS	0082
SCOIIB	HEADER	HEADER: TIME STARTED SURVEY: MINUTES	0083
SC012A	205A	TIME FINISHED SURVEY: HOURS	0084-0085
SC012B	205B	TIME FINISHED SURVEY: MINUTES	0086-0089
SDAY	HEADER	HEADER DATE: DAY SURVEYED	0077-0078
SEX		SEX AS REPORTED ON MEPRS/REQUEST	0906
SMO	HEADER	HEADER DATE: MONTH SURVEYED	0079
SSN	001	SOCIAL SECURITY NUMBER	0090
STATEENL	010	STATE LIVING WHEN SIGNED CONTRACT	0107-0109
STATETAY	009	STATE OF RESIDENCE DURING TEENAGE YEARS	0104-0106
STATION	HEADER	STATION WHERE SURVEY WAS TAKEN	0074
SWKDAY	HEADER	HEADER: DAY OF WEEK SURVEYED	0081

VARIABLE NAME	QUESTION NUMBER	LABEL	PAGE
SYEAR	HEADER	HEADER DATE: YEAR SURVEYED	0080
T001	007	EXPECTED SATISFACTION WITH ARMY LIFE	0102
T002	018	AFFECT BY INFO FROM A JOB FAIR	0130
T003	019	AFFECT BY ENLISTED FRIEND	0131
T004	020	AFFECT BY A RECRUITER AIDE	0132
T005	021	AFFECT BY RECRUITER FROM ANOTHER SERVICE	0133
T006	022	AFFECT BY STATE EMPLOYMENT COUNSELOR	0134
T008	023	AFFECT BY POLICEMEN/JUDGE/PROBA OFFICER	0135
₹009	024	AFFECT BY INFO AT STATE EMPLOY OFFICE	0136
T010	025	AFFECT BY ARMY AD ON RADIO	0137
T011	026	AFFECT BY ARMY AD ON TV	0138
T012	027	AFFECT BY ARMY AD IN MAGAZINE	0139
T013	028	AFFECT BY INFO POSTED AT SCHOOL	0140
TO14	029	AFFECT BY INFORMATION FROM REACT	0141
T015	030	AFFECT BY INFO IN NONSOLICITED ARMY MAIL	0142
T016	031	AFFECT BY RECRUITER WHO CONTACTED ME	0143
T017	032	AFFECT BY CIVILIAN JOB APPLICATION	0144
T025	016	FIRST CONTACT WITH ARMY RECRUITER	0128
T026	017	CIRCUMSTANCES OF FIRST RECRUITER CONTACT	0129
T049	082	SATISFACTION WITH INFO FROM COUNSELOR	0232
T050	081	SATISFACTION WITH INFO FROM RECRUITER	0231
T051A	109A	RECEIVED NONSOLICITED LITERATURE IN MAIL	0337
T051B	109B01	NONSOLIT LIT: ACTIVE ARMY	0338
T051C	109B02	NONSOLIT LIT: ARMY RESERVE	0339
T051D	109B03	NONSOLIT LIT: ARMY NATIONAL GUARD	0340
TOSIE	109B04	NONSOLIT LIT: ACTIVE AIR FORCE	0341
T051F	109B05	NONSOLIT LIT: AIR FORCE RESERVE	0342
T051G	109B06	NONSOLIT LIT: AIR NATIONAL GUARD NONSOLIT LIT: ACTIVE NAVY	0343
T051H T0511	109B07 109B08	NONSOLIT LIT: ACTIVE NAVY NONSOLIT LIT: NAVY RESERVE	0344
T051J	109B08	NONSOLIT LIT: NAVY RESERVE NONSOLIT LIT: ACTIVE MARINE CORPS	0345 0346
T0518	109B09	NONSOLIT LIT: MARINE CORPS RESERVE	0347
T051L	109B11	NONSOLIT LIT: MARINE CORPS RESERVE	0348
T051M	109B12	NONSOLIT LIT: ALL SERVICES TOGETHER	0349
T062	105	ALTERNATIVES IF INELIGIBLE TO ENLIST	0333
T063	106	EASE OF GETTING FULLTIME JOB	0334
T069	034	IMPORT OF UNEMPLOYMENT	0146
T071	035	IMPORT OF A CHANCE TO BETTER MYSELF	0147
T074	036	IMPORT OF SERVING MY COUNTRY	0148
T076	037	IMPORT OF FAMILY TRADITION TO SERVE	0149
T077	038	IMPORT OF PROVING I CAN MAKE IT	0150
T079	039	IMPORT OF MONEY FOR COLLEGE	0151
T080	040	IMPORT OF WANTING TO BE A SOLDIER	0152
T082	041	IMPORT OF MONEY FOR VOTECH/BUSINESS EDUC	0153
T083	042	IMPORT OF PHYSICAL TRAINING	0154
	- · -		

TO84
TO86 044 IMPORT OF LEADERSHIP TRAINING 0156 TO87 045 IMPORT OF RETIREMENT BENEFITS 0157 TO88 046 IMPORT OF RETIREMENT BENEFITS 0158 TO93 047 IMPORT OF BECOMING MORE SELF-RELIANT 0159 T094 048 IMPORT OF EXPERIENCING MILITARY LIFE 0160 T095 049 IMPORT OF BECOMING A RESPONSIBLE PERSON 0161 T163 177 FATHER'S HIGHEST LEVEL OF SCHOOLING 0787 T164 178 FATHER'S HIGHEST DIPLOMA OR DEGREE 0788 T165 180 MOTHER'S HIGHEST DIPLOMA OR DEGREE 0790 T166 181 MOTHER'S OCCUPATION 0795-0797 T168 185 MOTHER'S OCCUPATION 0798-0800 T187 132 SIZE OF PLACE LIVING WHEN ENLISTED 0661 T188 134 NUMBER OF CHILDREN 0663 T201 144 EDUCATIONAL ASPIRATIONS 0683 T221a 118A REG LISTEN TO WEEKDAY RADIO:6AM-10AM 0425 T221b 118B
TO87 045 IMPORT OF RETIREMENT BENEFITS 0157 TO88 046 IMPORT OF FRINGE BENEFITS 0158 TO93 047 IMPORT OF BECOMING MORE SELF-RELIANT 0159 TO94 048 IMPORT OF BECOMING MORE SELF-RELIANT 0159 TO95 049 IMPORT OF BECOMING A RESPONSIBLE PERSON 0161 T163 177 FATHER'S HIGHEST LEVEL OF SCHOOLING 0787 T164 178 FATHER'S HIGHEST DIPLOMA OR DEGREE 0788 T165 180 MOTHER'S HIGHEST LEVEL OF SCHOOLING 0790 T166 181 MOTHER'S HIGHEST DIPLOMA OR DEGREE 0791 T167 184 FATHER'S OCCUPATION 0795-0797 T168 185 MOTHER'S OCCUPATION 0798-0800 T187 132 SIZE OF PLACE LIVING WHEN ENLISTED 0661 T188 134 NUMBER OF CHILDREN 0663 T201 144 EDUCATIONAL ASPIRATIONS 0683 T208 160 NUMBER OF EMPLOYERS IN THE PAST YEAR 0732 T209 163
T088 046 IMPORT OF FRINGE BENEFITS 0158 T093 047 IMPORT OF BECOMING MORE SELF-RELIANT 0159 T094 048 IMPORT OF EXPERIENCING MILITARY LIFE 0160 T095 049 IMPORT OF BECOMING A RESPONSIBLE PERSON 0161 T163 177 FATHER'S HIGHEST LEVEL OF SCHOOLING 0787 T164 178 FATHER'S HIGHEST DIPLOMA OR DEGREE 0788 T165 180 MOTHER'S HIGHEST LEVEL OF SCHOOLING 0790 T166 181 MOTHER'S HIGHEST DIPLOMA OR DEGREE 0791 T167 184 FATHER'S OCCUPATION 0795-0797 T168 185 MOTHER'S OCCUPATION 0795-0797 T168 184 FATHER'S OCCUPATION 0798-0800 T187 132 SIZE OF
T093 047 IMPORT OF BECOMING MORE SELF-RELIANT 0159 T094 048 IMPORT OF EXPERIENCING MILITARY LIFE 0160 T095 049 IMPORT OF BECOMING A RESPONSIBLE PERSON 0161 T163 177 FATHER'S HIGHEST LEVEL OF SCHOOLING 0787 T164 178 FATHER'S HIGHEST DIPLOMA OR DEGREE 0788 T165 180 MOTHER'S HIGHEST LEVEL OF SCHOOLING 0790 T166 181 MOTHER'S HIGHEST DIPLOMA OR DEGREE 0791 T167 184 FATHER'S OCCUPATION 0795-0797 T168 185 MOTHER'S OCCUPATION 0798-0800 T187 132 SIZE OF PLACE LIVING WHEN ENLISTED 0661 T188 134 NUMBER OF CHILDREN 0663 T201 144 EDUCATIONAL ASPIRATIONS 0683 T208 160 NUMBER OF EMPLOYERS IN THE PAST YEAR 0732 T209 163 GROSS EARNINGS MONTH BEFORE ENLISTMENT 0738 T221A 118A REG LISTEN TO WEEKDAY RADIO: 6AM-10AM 0425 T221B
TO94
T095
T163
T164
T165 180 MOTHER'S HIGHEST LEVEL OF SCHOOLING 0790 T166 181 MOTHER'S HIGHEST DIPLOMA OR DEGREE 0791 T167 184 FATHER'S OCCUPATION 0795-0797 T168 185 MOTHER'S OCCUPATION 0798-0800 T187 132 SIZE OF PLACE LIVING WHEN ENLISTED 0661 T188 134 NUMBER OF CHILDREN 0663 T201 144 EDUCATIONAL ASPIRATIONS 0683 T208 160 NUMBER OF EMPLOYERS IN THE PAST YEAR 0732 T209 163 GROSS EARNINGS MONTH BEFORE ENLISTMENT 0738 T221A 118A REG LISTEN TO WEEKDAY RADIO:6AM-10AM 0425 T221B 118B REG LISTEN TO WEEKDAY RADIO:10AM-3PM 0426 T221C 118C REG LISTEN TO WEEKDAY RADIO:7PM-MIDNIGHT 0428 T221D 118D REG LISTEN TO WEEKDAY RADIO:7PM-MIDNIGHT 0428 T221E 118E REG LISTEN TO WEEKDAY RADIO:MIDNIGHT-6AM 0429 T221F 118F I DON'T REGULAR LISTEN TO WEEKDAY RADIO 0430 T221G 118G REG LISTEN TO WEEKDAY RADIO:1MPUTED RESP 0431 T222A 119A REG LISTEN TO WEEKDAY RADIO:10AM-3PM 0432 T222B 119B REG LISTEN TO WEEKEND RADIO:10AM-3PM 0433 T222C 119C REG LISTEN TO WEEKEND RADIO:3PM-7PM 0434 T222D 119D REG LISTEN TO WEEKEND RADIO:7PM-MIDNIGHT 0435
T166 181 MOTHER'S HIGHEST DIPLOMA OR DEGREE 0791 T167 184 FATHER'S OCCUPATION 0795-0797 T168 185 MOTHER'S OCCUPATION 0798-0800 T187 132 SIZE OF PLACE LIVING WHEN ENLISTED 0661 T188 134 NUMBER OF CHILDREN 0663 T201 144 EDUCATIONAL ASPIRATIONS 0683 T208 160 NUMBER OF EMPLOYERS IN THE PAST YEAR 0732 T209 163 GROSS EARNINGS MONTH BEFORE ENLISTMENT 0738 T221A 118A REG LISTEN TO WEEKDAY RADIO:6AM-10AM 0425 T221B 118B REG LISTEN TO WEEKDAY RADIO:10AM-3PM 0426 T221C 118C REG LISTEN TO WEEKDAY RADIO:3PM-7PM 0427 T221D 118D REG LISTEN TO WEEKDAY RADIO:7PM-MIDNIGHT 0428 T221E 118E REG LISTEN TO WEEKDAY RADIO:MIDNIGHT-6AM 0429 T221F 118F I DON'T REGULAR LISTEN TO WEEKDAY RADIO T221G 118G REG LISTEN TO WEEKDAY RADIO:1MPUTED RESP 0431 T222A 119A REG LISTEN TO WEEKDAY RADIO:1MPUTED RESP 0431 T222B 119B REG LISTEN TO WEEKEND RADIO:10AM-3PM 0432 T222B 119B REG LISTEN TO WEEKEND RADIO:10AM-3PM 0433 T222C 119C REG LISTEN TO WEEKEND RADIO:3PM-7PM 0434 T222D 119D REG LISTEN TO WEEKEND RADIO:7PM-MIDNIGHT 0435
T167 184 FATHER'S OCCUPATION 0795-0797 T168 185 MOTHER'S OCCUPATION 0798-0800 T187 132 SIZE OF PLACE LIVING WHEN ENLISTED 0661 T188 134 NUMBER OF CHILDREN 0663 T201 144 EDUCATIONAL ASPIRATIONS 0683 T208 160 NUMBER OF EMPLOYERS IN THE PAST YEAR 0732 T209 163 GROSS EARNINGS MONTH BEFORE ENLISTMENT 0738 T221A 118A REG LISTEN TO WEEKDAY RADIO:6AM-10AM 0425 T221B 118B REG LISTEN TO WEEKDAY RADIO:10AM-3PM 0426 T221C 118C REG LISTEN TO WEEKDAY RADIO:7PM-MIDNIGHT 0428 T221D 118D REG LISTEN TO WEEKDAY RADIO:MIDNIGHT-6AM 0429 T221E 118E REG LISTEN TO WEEKDAY RADIO:IMPUTED RESP 0431 T222A 119A REG LISTEN TO WEEKEND RADIO:6AM-10AM 0432 T222B 119B REG LISTEN TO WEEKEND RADIO:10AM-3PM 0433 T222C 119C REG LISTEN TO WEEKEND RADIO:3PM-7PM 0434
T168 185 MOTHER'S OCCUPATION 0798-0800 T187 132 SIZE OF PLACE LIVING WHEN ENLISTED 0661 T188 134 NUMBER OF CHILDREN 0663 T201 144 EDUCATIONAL ASPIRATIONS 0683 T208 160 NUMBER OF EMPLOYERS IN THE PAST YEAR 0732 T209 163 GROSS EARNINGS MONTH BEFORE ENLISTMENT 0738 T221A 118A REG LISTEN TO WEEKDAY RADIO:6AM-10AM 0425 T221B 118B REG LISTEN TO WEEKDAY RADIO:10AM-3PM 0426 T221C 118C REG LISTEN TO WEEKDAY RADIO:3PM-7PM 0427 T221D 118D REG LISTEN TO WEEKDAY RADIO:7PM-MIDNIGHT 0428 T221E 118E REG LISTEN TO WEEKDAY RADIO:MIDNIGHT-6AM 0429 T221F 118F I DON'T REGULAR LISTEN TO WEEKDAY RADIO 0430 T221G 118G REG LISTEN TO WEEKDAY RADIO:1MPUTED RESP 0431 T222A 119A REG LISTEN TO WEEKEND RADIO:6AM-10AM 0432 T222B 119B REG LISTEN TO WEEKEND RADIO:10AM-3PM 0433 T222C 119C REG LISTEN TO WEEKEND RADIO:7PM-MIDNIGHT 0435
T187 132 SIZE OF PLACE LIVING WHEN ENLISTED 0661 T188 134 NUMBER OF CHILDREN 0663 T201 144 EDUCATIONAL ASPIRATIONS 0683 T208 160 NUMBER OF EMPLOYERS IN THE PAST YEAR 0732 T209 163 GROSS EARNINGS MONTH BEFORE ENLISTMENT 0738 T221A 118A REG LISTEN TO WEEKDAY RADIO:6AM-10AM 0425 T221B 118B REG LISTEN TO WEEKDAY RADIO:10AM-3PM 0426 T221C 118C REG LISTEN TO WEEKDAY RADIO:3PM-7PM 0427 T221D 118D REG LISTEN TO WEEKDAY RADIO:7PM-MIDNIGHT 0428 T221E 118E REG LISTEN TO WEEKDAY RADIO:MIDNIGHT-6AM 0429 T221F 118F I DON'T REGULAR LISTEN TO WEEKDAY RADIO:1MPUTED RESP 0431 T221G 118G REG LISTEN TO WEEKEND RADIO:6AM-10AM 0432 T222A 119A REG LISTEN TO WEEKEND RADIO:10AM-3PM 0433 T222B 119B REG LISTEN TO WEEKEND RADIO:3PM-7PM 0434 T222D 119D REG LISTEN TO WEEKEND RADIO:7PM-MIDNI
T188 134 NUMBER OF CHILDREN 0663 T201 144 EDUCATIONAL ASPIRATIONS 0683 T208 160 NUMBER OF EMPLOYERS IN THE PAST YEAR 0732 T209 163 GROSS EARNINGS MONTH BEFORE ENLISTMENT 0738 T221A 118A REG LISTEN TO WEEKDAY RADIO:6AM-10AM 0425 T221B 118B REG LISTEN TO WEEKDAY RADIO:10AM-3PM 0426 T221C 118C REG LISTEN TO WEEKDAY RADIO:3PM-7PM 0427 T221D 118D REG LISTEN TO WEEKDAY RADIO:7PM-MIDNIGHT 0428 T221E 118E REG LISTEN TO WEEKDAY RADIO:MIDNIGHT-6AM 0429 T221F 118F I DON'T REGULAR LISTEN TO WEEKDAY RADIO 0430 T221G 118G REG LISTEN TO WEEKDAY RADIO:1MPUTED RESP 0431 T222A 119A REG LISTEN TO WEEKEND RADIO:6AM-10AM 0432 T222B 119B REG LISTEN TO WEEKEND RADIO:10AM-3PM 0433 T222C 119C REG LISTEN TO WEEKEND RADIO:7PM-MIDNIGHT 0435
T201 144 EDUCATIONAL ASPIRATIONS 0683 T208 160 NUMBER OF EMPLOYERS IN THE PAST YEAR 0732 T209 163 GROSS EARNINGS MONTH BEFORE ENLISTMENT 0738 T221A 118A REG LISTEN TO WEEKDAY RADIO:6AM-10AM 0425 T221B 118B REG LISTEN TO WEEKDAY RADIO:10AM-3PM 0426 T221C 118C REG LISTEN TO WEEKDAY RADIO:3PM-7PM 0427 T221D 118D REG LISTEN TO WEEKDAY RADIO:7PM-MIDNIGHT 0428 T221E 118E REG LISTEN TO WEEKDAY RADIO:MIDNIGHT-6AM 0429 T221F 118F I DON'T REGULAR LISTEN TO WEEKDAY RADIO 0430 T221G 118G REG LISTEN TO WEEKDAY RADIO:1MPUTED RESP 0431 T222A 119A REG LISTEN TO WEEKEND RADIO:6AM-10AM 0432 T222B 119B REG LISTEN TO WEEKEND RADIO:3PM-7PM 0433 T222C 119C REG LISTEN TO WEEKEND RADIO:3PM-7PM 0434 T222D 119D REG LISTEN TO WEEKEND RADIO:7PM-MIDNIGHT 0435
T208 160 NUMBER OF EMPLOYERS IN THE PAST YEAR 0732 T209 163 GROSS EARNINGS MONTH BEFORE ENLISTMENT 0738 T221A 118A REG LISTEN TO WEEKDAY RADIO:6AM-10AM 0425 T221B 118B REG LISTEN TO WEEKDAY RADIO:10AM-3PM 0426 T221C 118C REG LISTEN TO WEEKDAY RADIO:3PM-7PM 0427 T221D 118D REG LISTEN TO WEEKDAY RADIO:7PM-MIDNIGHT 0428 T221E 118E REG LISTEN TO WEEKDAY RADIO:MIDNIGHT-6AM 0429 T221F 118F I DON'T REGULAR LISTEN TO WEEKDAY RADIO 0430 T221G 118G REG LISTEN TO WEEKDAY RADIO:1MPUTED RESP 0431 T222A 119A REG LISTEN TO WEEKEND RADIO:6AM-10AM 0432 T222B 119B REG LISTEN TO WEEKEND RADIO:3PM-7PM 0433 T222C 119C REG LISTEN TO WEEKEND RADIO:3PM-7PM 0434 T222D 119D REG LISTEN TO WEEKEND RADIO:7PM-MIDNIGHT 0435
T209 163 GROSS EARNINGS MONTH BEFORE ENLISTMENT 0738 T221A 118A REG LISTEN TO WEEKDAY RADIO:6AM-10AM 0425 T221B 118B REG LISTEN TO WEEKDAY RADIO:10AM-3PM 0426 T221C 118C REG LISTEN TO WEEKDAY RADIO:3PM-7PM 0427 T221D 118D REG LISTEN TO WEEKDAY RADIO:7PM-MIDNIGHT 0428 T221E 118E REG LISTEN TO WEEKDAY RADIO:MIDNIGHT-6AM 0429 T221F 118F I DON'T REGULAR LISTEN TO WEEKDAY RADIO 0430 T221G 118G REG LISTEN TO WEEKDAY RADIO:1MPUTED RESP 0431 T222A 119A REG LISTEN TO WEEKEND RADIO:6AM-10AM 0432 T222B 119B REG LISTEN TO WEEKEND RADIO:10AM-3PM 0433 T222C 119C REG LISTEN TO WEEKEND RADIO:3PM-7PM 0434 T222D 119D REG LISTEN TO WEEKEND RADIO:7PM-MIDNIGHT 0435
T221A 118A REG LISTEN TO WEEKDAY RADIO:6AM-10AM 0425 T221B 118B REG LISTEN TO WEEKDAY RADIO:10AM-3PM 0426 T221C 118C REG LISTEN TO WEEKDAY RADIO:3PM-7PM 0427 T221D 118D REG LISTEN TO WEEKDAY RADIO:7PM-MIDNIGHT 0428 T221E 118E REG LISTEN TO WEEKDAY RADIO:MIDNIGHT-6AM 0429 T221F 118F I DON'T REGULAR LISTEN TO WEEKDAY RADIO 0430 T221G 118G REG LISTEN TO WEEKDAY RADIO:1MPUTED RESP 0431 T222A 119A REG LISTEN TO WEEKEND RADIO:6AM-10AM 0432 T222B 119B REG LISTEN TO WEEKEND RADIO:10AM-3PM 0433 T222C 119C REG LISTEN TO WEEKEND RADIO:3PM-7PM 0434 T222D 119D REG LISTEN TO WEEKEND RADIO:7PM-MIDNIGHT 0435
T221B 118B REG LISTEN TO WEEKDAY RADIO:10AM-3PM 0426 T221C 118C REG LISTEN TO WEEKDAY RADIO:3PM-7PM 0427 T221D 118D REG LISTEN TO WEEKDAY RADIO:7PM-MIDNIGHT 0428 T221E 118E REG LISTEN TO WEEKDAY RADIO:MIDNIGHT-6AM 0429 T221F 118F I DON'T REGULAR LISTEN TO WEEKDAY RADIO:1MPUTED RESP 0431 T221G 118G REG LISTEN TO WEEKEND RADIO:6AM-10AM 0432 T222A 119A REG LISTEN TO WEEKEND RADIO:10AM-3PM 0433 T222B 119B REG LISTEN TO WEEKEND RADIO:3PM-7PM 0434 T222C 119C REG LISTEN TO WEEKEND RADIO:7PM-MIDNIGHT 0435
T221C 118C REG LISTEN TO WEEKDAY RADIO:3PM-7PM 0427 T221D 118D REG LISTEN TO WEEKDAY RADIO:7PM-MIDNIGHT 0428 T221E 118E REG LISTEN TO WEEKDAY RADIO:MIDNIGHT-6AM 0429 T221F 118F I DON'T REGULAR LISTEN TO WEEKDAY RADIO 0430 T221G 118G REG LISTEN TO WEEKDAY RADIO:1MPUTED RESP 0431 T222A 119A REG LISTEN TO WEEKEND RADIO:6AM-10AM 0432 T222B 119B REG LISTEN TO WEEKEND RADIO:10AM-3PM 0433 T222C 119C REG LISTEN TO WEEKEND RADIO:3PM-7PM 0434 T222D 119D REG LISTEN TO WEEKEND RADIO:7PM-MIDNIGHT 0435
T221D 118D REG LISTEN TO WEEKDAY RADIO:7PM-MIDNIGHT 0428 T221E 118E REG LISTEN TO WEEKDAY RADIO:MIDNIGHT-6AM 0429 T221F 118F I DON'T REGULAR LISTEN TO WEEKDAY RADIO 0430 T221G 118G REG LISTEN TO WEEKDAY RADIO:IMPUTED RESP 0431 T222A 119A REG LISTEN TO WEEKEND RADIO:6AM-10AM 0432 T222B 119B REG LISTEN TO WEEKEND RADIO:10AM-3PM 0433 T222C 119C REG LISTEN TO WEEKEND RADIO:3PM-7PM 0434 T222D 119D REG LISTEN TO WEEKEND RADIO:7PM-MIDNIGHT 0435
T221E 118E REG LISTEN TO WEEKDAY RADIO:MIDNIGHT-6AM 0429 T221F 118F I DON'T REGULAR LISTEN TO WEEKDAY RADIO 0430 T221G 118G REG LISTEN TO WEEKDAY RADIO:IMPUTED RESP 0431 T222A 119A REG LISTEN TO WEEKEND RADIO:6AM-10AM 0432 T222B 119B REG LISTEN TO WEEKEND RADIO:10AM-3PM 0433 T222C 119C REG LISTEN TO WEEKEND RADIO:3PM-7PM 0434 T222D 119D REG LISTEN TO WEEKEND RADIO:7PM-MIDNIGHT 0435
T221G 118G REG LISTEN T0 WEEKDAY RADIO:IMPUTED RESP 0431 T222A 119A REG LISTEN T0 WEEKEND RADIO:6AM-10AM 0432 T222B 119B REG LISTEN T0 WEEKEND RADIO:10AM-3PM 0433 T222C 119C REG LISTEN T0 WEEKEND RADIO:3PM-7PM 0434 T222D 119D REG LISTEN T0 WEEKEND RADIO:7PM-MIDNIGHT 0435
T222A 119A REG LISTEN TO WEEKEND RADIO:6AM-10AM 0432 T222B 119B REG LISTEN TO WEEKEND RADIO:10AM-3PM 0433 T222C 119C REG LISTEN TO WEEKEND RADIO:3PM-7PM 0434 T222D 119D REG LISTEN TO WEEKEND RADIO:7PM-MIDNIGHT 0435
T222B 119B REG LISTEN TO WEEKEND RADIO: 10AM-3PM 0433 T222C 119C REG LISTEN TO WEEKEND RADIO: 3PM-7PM 0434 T222D 119D REG LISTEN TO WEEKEND RADIO: 7PM-MIDNIGHT 0435
T222C 119C REG LISTEN TO WEEKEND RADIO: 3PM-7PM 0434 T222D 119D REG LISTEN TO WEEKEND RADIO: 7PM-MIDNIGHT 0435
T222D 119D REG LISTEN TO WEEKEND RADIO:7PM-MIDNIGHT 0435
T222E 119E REG LISTEN TO WEEKEND RADIO:MIDNIGHT-6AM 0436
T222F 119F I DON'T REGULAR LISTEN TO WEEKEND RADIO 0437
T222G 119G REG LISTEN TO WEEKEND RADIO: IMPUTED RESP 0438
T225 121A LISTEN TO RADIO PRGM: KING BISCUIT HOUR 0440
T226 121G LISTEN TO RADIO PRGM: AMER TOP 40 CASEY K 0446
T227 121F LISTEN TO RADIO PRGM: METAL SHOP 0445
T228 121E LISTEN TO RADIO PRGM: ROCKLINE 0444
T276 122 TIME ZONE LIVING AT CONTRACTING 0454
T361A 174A HELP W/ JOB DEC:FATHER 0754
T361B 174B HELP W/ JOB DEC:MOTHER 0755
T361C 174C HELP W/ JOB DEC:BROTHERS/SISTERS 0756
T361D 174D HELP W/ JOB DEC:FRIENDS 0757
T361E 174E HELP W/ JOB DEC:GIRL/BOYFRIEND, SPOUSE 0758
T361F 174F HELP W/ JOB DEC:TEACHER (S) 0759
T361G 174G HELP W/ JOB DEC:SCHOOL COUNSELOR 0760
T361H 174H HELP W/ JOB DEC:MILITARY RECRUITERS 0761

VARIABLE NAME	QUESTION NUMBER	LABEL	PAGE
T3611	1741	HELP W/ JOB DEC: OTHERS	0762
T361J	174J	HELP W/ JOB DEC:NO ONE BUT MYSELF	0763
T362A	175A	SEEK CAREER INFO: FATHER	0764
T362B	175B	SEEK CAREER INFO: MOTHER	0765
T362C	175C	SEEK CAREER INFO: BROTHERS/SISTERS	0766
T362D	175D	SEEK CAREER INFO: FRIENDS	0767
T362E	1,5E	SEEK CAREER INFO:GIRL/BOYFRIEND, SPOUSE	0768
T362F	175F	SEEK CAREER INFO: TEACHER (S)	0769
T362G	175G	SEEK CAREER INFO:SCHOOL COUNSELOR	0770
T362H	175H	SEEK CAREER INFO: MILITARY RECRUITERS	0771
T3621	1751	SEEK CAREER INFO: OTHERS	0772
T362J	175J	SEEK CAREER INFO:NO ONE BUT MYSELF	0773
T524	015	WHEN FIRST CONSIDERED ENLISTING IN ARMY	0127
T525	033	WHEN DEFINITE DECISION TO APPLY FOR ARMY	0145
T530	108	ADVICE TO FRIEND ABOUT SEEING RECRUITER	0336
T627	092	ELIGIBILITY FOR NU GI BILL EDUC BENEFITS	0248
T634	095	OTHER SERVICES GI BILL MORE/LESS/SAME	0251
T666	133	SELF-REPORT MARITAL STATUS	0662
T671	121H	LISTEN TO RADIO PRGM: RICK DEES TOP 40	0447
T672	1211	LISTEN TO RADIO PRGM: OFF THE RECORD (MT)	0448
T673	121B	LISTEN TO RADIO PRGM: ROCK/QUIZ/STAR QUIZ	0441
T674	1210	LISTEN TO RADIO PRGM: COAST-TO-COAST	0442
T675	121D	LISTEN TO RADIO PRGM: WALT LOVE'S COUNTON	0443
T678	121K	LISTEN TO RADIO PRGM: ROCK OVER LONDON	0450
T679	121L	LISTEN TO RADIO PRGM: STREET BEAT (BR)	0451
T680	121M	LISTEN TO RADIO PRGM: WESTWOOD ONE CONCRT	0452
T681	121N	LISTEN TO RADIO PRGM: NBC SOURCE	0453
T691	120	AVERAGE NUMBER HRS/WK LISTENING TO RADIO	0439
T692	129	AVERAGE DAYS/WK READING A NEWSPAPER	0527
T759	050	IMPORT OF EARNING MORE MONEY	0162
T762	165	BESIDES ARMY NEXT 12MO WILL BE IN SCHOOL	0742
T763	166	BESIDES ARMY NEXT 12MO WILL BE WORKING	0743
T764	167	HAVE F-T JOB RETURN TO AFTER ARMY TRAIN	0744
T765	169	HAVE P-T JOB RETURN TO AFTER ARMY TRAIN	0746
T766A	003A	DAY ARRIVED AT RECEPTION STATION	0092
T766B	003B	TIME (HOUR) ARRIVED AT RECEPTION STATION	
T766C	003C	TIME (MINS) ARRIVED AT RECEPTION STATION	0095-0098
T767	002	SELF-REPORTED MOS	0091
T769	013	WHAT ARMY COMPONENT ARE YOU ENTERING	0124
U220	083	TRAVEL MILES FOR DRILL	0233
U221	084	TRAVEL TIME FOR DRILL	0234
U223	086	PLAN TO TRANSFER FROM RESERVES TO ARMY	0242
U224	087	PARTICIPANT IN ROTC SIMULTANEOUS PROGRAM	0243
U225	088	PARTICIPANT IN SPLIT TRAINING PROGRAM	0244
U330A	074A	WHY CHOOSE UNIT: ONLY ONE WHERE I LIVED	0209

VARIABLE NAME	QUESTION NUMBER	LABEL	PAGE
U330B	074B	WHY CHOOSE UNIT: ONLY ONE WITH OPENINGS	0210
U330C	074C	WHY CHOOSE UNIT: ONLY ONE W/DESIRED TRNG	0211
U330D	074D	WHY CHOOSE UNIT: RECRUITER RECOMMENDED IT	0212
U330E	074E	WHY CHOOSE UNIT: OTHER REASONS	0213
V027A	080A	TALK W/ ANOTHER SERVICE BEFORE ENLISTING	0219
V027B	080802	WHICH SERVICE: ARMY RESERVE	0221
V027C	080B03	WHICH SERVICE: ARMY NATIONAL GUARD	0222
V027D	080B04	WHICH SERVICE: ACTIVE AIR FORCE	0223
VO27E	080B05	WHICH SERVICE: AIR FORCE RESERVE	0224
VO27F	080B06	WHICH SERVICE: AIR NATIONAL GUARD	0225
V027G	080B07	WHICH SERVICE: ACTIVE NAVY	0226
V027H	080B08	WHICH SERVICE: NAVY RESERVE	0227
V0271	080809	WHICH SERVICE: ACTIVE MARINE CORPS	0228
V027J	080B10	WHICH SERVICE: MARINE CORPS RESERVE	0229
V027K	080B11	WHICH SERVICE: COAST GUARD	0230
V027L	080B01	WHICH SERVICE: ACTIVE ARMY	0220
V212	164	P-T JOB ALTERNATIVE TO ENLISTMENT	0739-0741
V222A	085A	TRANSP TYPE TO DRILL: OWN CAR	0235
V222B	085B	TRANSP TYPE TO DRILL: FAMILY OWNED CAR	0236
V222C	085C	TRANSP TYPE TO DRILL: CARPOOL	0237
V222D	085D	TRANSP TYPE TO DRILL: PUBL TRANSP	0238
V222E	085E	TRANSP TYPE TO DRILL: WALK/BICYCLE	0239
V222F	085F	TRANSP TYPE TO DRILL:OTHER	0240
V222G	085G	TRANSP TYPE TO DRILL: DOES NOT APPLY	0241
WKSLOOK	157	# OF WEEKS LOOKING FOR F-T JOB LAST YR	0723-0725
WKSLOOKP	159	# OF WEEKS LOOKING FOR P-T JOB LAST YR	0729-0731
WKSNWORK	156	# OF WEEKS NOT WORKING F-T IN LAST YEAR	0720-0722
WKSWORK	150	COMPUTED-WKS WORKING DURING PAST YEAR	0896-0898
WKSWORKP	158	# OF WEEKS WORKING P-T IN LAST YEAR PROMO ALL SERVICES:YES-ON TV	0726-0728
X110A X110C	110E	PROMO ALL SERVICES: YES-ON THE RADIO	0351 0354
X1100	110E	PROMO ALL SERVICES: YES-NEWS WANT ADS	0355
XIIOE	110G	PROMO ALL SERVICES: YES-REST OF NEWS	0356
XIIOE	110H	PROMO ALL SERVICES: YES-IN THE MAIL	0357
X110G	1101	PROMO ALL SERVICES: YES-ARMY REC STA	0358
X110H	110J	PROMO ALL SERVICES: YES-AT SCHOOL	0359
X1101	1 10K	PROMO ALL SERVICES: YES-FROM A FRIEND	0360
X110J	1 10A	PROMO ALL SERVICES: NO	0350
XIIOK	110L	PROMO ALL SERVICES: YES-NONE OF ABOVE	0361
XIIOL	1100	PROMO ALL SERVICES: YES-OWN SUBSCRIPT MAG	0352
XIIOM	110D	PROMO ALL SERVICES: YES-SCH SUBSCRIPT MAG	0353
X111A	111B	PROMO AIR FORCE: YES-ON TV	0363
X111C	111E	PROMO AIR FORCE: YES-ON THE RADIO	0366
XIIID	111F	PROMO AIR FORCE: YES-NEWS WANT ADS	0367
XIIIE	111G	PROMO AIR FORCE: YES-REST OF NEWS	0368
			-

VARIABLE NAME	QUESTION NUMBER	LABEL	PAGE
XIIIF	111H	PROMO AIR FORCE: YES-IN THE MAIL	0369
XIIIG	1111	PROMO AIR FORCE: YES-AIR FORCE REC STA	0370
XIIIH	111J	PROMO AIR FORCE:YES-AT SCHOOL	0371
X1111	111K	PROMO AIR FORCE: YES-FROM A FRIEND	0372
XIIIJ	111A	PROMO AIR FORCE: NO	0362
XIIIK	111L	PROMO AIR FORCE:YES-NONE OF ABOVE	0373
XIIIL	111C	PROMO AIR FORCE:YES-OWN SUBSCRIPT MAG	0364
XIIIM	1110	PROMO AIR FORCE: YES-SCH SUBSCRIPT MAG	0365
X112A	112B	PROMO NAVY: YES-ON TV	0375
X112C	112E	PROMO NAVY: YES-ON THE RADIO	0378
X112D	112F	PROMO NAVY: YES-NEWS WANT ADS	0379
X112E	112G	PROMO NAVY: YES-REST OF NEWS	0380
X112F	112H	PROMO NAVY: YES-IN THE MAIL	0381
X112G	1121	PROMO NAVY: YES-NAVY REC STA	0382
X112H	112J	PROMO NAVY: YES-AT SCHOOL	0383
X1121	112K	PROMO NAVY: YES-FROM A FRIEND	0384
X112J	112A	PROMO NAVY: NO	0374
X112K	112L	PROMO NAVY: YES-NONE OF ABOVE	0385
X112L	112C	PROMO NAVY: YES-OWN SUBSCRIPT MAG	0376
X112M	1120	PROMO NAVY: YES-SCH SUBSCRIPT MAG	0377
X113A	113B	PROMO MARINES: YES-ON TV	0387
X113C	113E	PROMO MARINES: YES-ON THE RADIO	0390
X113D	113F	PROMO MARINES: YES-NEWS WANT ADS	0391
X113E	113G	PROMO MARINES: YES-REST OF NEWS	0392
X113F	113H	PROMO MARINES: YES-IN THE MAIL	0393
X113G	1131	PROMO MARINES: YES-MARINE REC STA	0394
X113H	113J	PROMO MARINES: YES-AT SCHOOL	0395
X1131	113K	PROMO MARINES: YES-FROM A FRIEND	0396
X113J	113A	PROMO MARINES: NO	0386
X113K	113L	PROMO MARINES: YES-NONE OF ABOVE	0397
X113L	113C	PROMO MARINES: YES-OWN SUBSCRIPT MAG	0388
X113M	113D	PROMO MARINES: YES-SCH SUBSCRIPT MAG	0389
X114A	114B	PROMO ARMY: YES-ON TV	0399
X114C	114E	PROMO ARMY: YES-ON THE RADIO	0402
X114D	114F	PROMO ARMY: YES-NEWS WANT ADS	0403
X114E	114G	PROMO ARMY: YES-REST OF NEWS	0404
X114F	114H	PROMO ARMY: YES-IN THE MAIL	0405
X114G	1141	PROMO ARMY: YES-ARMY REC STA	0406
X114H	114J	PROMO ARMY: YES-AT SCHOOL	0407
X1141	114K	PROMO ARMY: YES-FROM A FRIEND	0408
X114J	114A	PROMO ARMY: NO	0398
X114K	114L	PROMO ARMY: YES-NONE OF ABOVE	0409
X114L	114C	PROMO ARMY: YES-OWN SUBSCRIPT MAG	0400
X114M	114D	PROMO ARMY: YES-SCH SUBSCRIPT MAG	0401
X115A	1164	RESPONSE TO ADS: SENDING IN A CARD	0412

VARIABLE NAME	QUESTION NUMBER	LABEL	PAGE
X115B	116B	RESPONSE TO ADS: CALLING TOLL-FREE NUMBR	0413
X115C	116C	RESPONSE TO ADS: CONTACT ARMY RECRUITER	0414
X1150	116D	RESPONSE TO ADS: IMPUTED RESP	0411
X115E	116E	RESPONSE TO ADS: NONE OF THE ABOVE	0415
X140A	117A	RADIO TYPE: DON'T REGULARLY LISTEN	0416
X140B	117B	RADIO TYPE: FM AT HOME	0417
X140C	117C	RADIO TYPE: FM/STEREO AT HOME	0418
X140D	1170	RADIO TYPE: AM AT HOME	0419
X140E	117F	RADIO TYPE: FM IN CAR	0421
X140F	117G	RADIO TYPE: FM/STEREO IN CAR	0422
X140G	117H	RADIO TYPE: AM IN CAR	0423
X140K	117E	RADIO TYPE: AM/STEREO AT HOME	0420
X140L	1171	RADIO TYPE: AM/STEREO IN CAR	0424
X157	176A	FATHER SERVED IN MILITARY	0774
X157A	176B	FATHER'S MILITARY SERV: IMPUTED RESP	0775
X157B	176001	FATHER'S MILITARY SERV: ARMY	0776
X157C	176002	FATHER'S MILITARY SERV: ARMY RESERVE	0777
X157D	176003	FATHER'S MILITARY SERV: ARMY NAT'L GUARD	0778
X157E	176004	FATHER'S MILITARY SERV: AIR FORCE	0779
X157F	176005	FATHER'S MILITARY SERV: AIR FORCE RESERV	0780
X157G	176006	FATHER'S MILITARY SERV: AIR NAT'L GUARD	0781
X157H	176007	FATHER'S MILITARY SERV: NAVY	0782
X1571	176008	FATHER'S MILITARY SERV: NAVY RESERVE	0783
X157J	176009	FATHER'S MILITARY SERV: MARINE CORPS	0784
X157K	176010	FATHER'S MILITARY SERV: MARINE RESERVE	0785
X157L	176011	FATHER'S MILITARY SERV: COAST GUARD	0786
X173	127	CABLE TV IN HOUSEHOLD	0518
X178	183	HOUSEHOLD GROSS INCOME (FORCED CHOICE)	0793-0794
X185	135	PRIMARY TRANSPORTATION BEFORE CONTRACTED	0664
X 195A	138	REGULAR HS DIPLOMA FROM ACCREDITED HS	0669
X195B	139A	I CMPLTD 12YR BUT FLUNKED ST DIPLMA TEST	0670
X195C	139B	COMPLETD HS IN A NON-ACCREDITED STATE HS	0671
X195D	1390	MY FAMILY NEEDED MONEY OR ME AT HOME	0672
X 195E	139D	I WAS EXPELLED OR SUSPENDED	0673
X195F	139E	FOUND A JOB I LIKED OR WANTED TO WORK FT	0674
X195G	139F	BORED AND NOT LEARNING ANYTHING USEFUL	0675
X195H	139G	I GOT MARRIED OR HAD A CHILD DIDN'T GET ALONG WITH OTHER STUDENTS	0676
X1951	139H		0677
X195J	1391 161	RULES TOO STRICT; CONFLICT W/ADMINISTRATN	0678
X210 X211	162	GROSS EARNINGS IN THE LAST YEAR TYPE OF JOB LAST WORKED	0733-0734
X231A	162 124A	REG WATCH WKDAY TV:6AM-9AM	0735-0737 0456
X232B	124A 124B	REG WATCH WKDAY TV:9AM-4PM	0456
X232C	124B	REG WATCH WKDAY TV:4PM-8PM	0457
X232D	1240	REG WATCH WKDAY TV:4FM-11PM	0459
V5)50	1240	WEG MAICH MINDAL IN OFFILTER	U477

VARIABLE NAME	QUESTION NUMBER	LABEL	PAGE
X232E	124E	REG WATCH WKDAY TV: 11PM-1AM	0460
X232F	124F	REG WATCH WKDAY TV: 1AM-6AM	0461
X232G	124G	REG WATCH WKDAY TV:DIDN'T REG WATCH TV	0462
X232H	124H	REG WATCH WKDAY TV: IMPUTED RESP	0463
X233A	125A	REG WATCH WKEND TV:6AM-NOON	0464
X233B	125B	REG WATCH WKEND TV: NOON-6PM	0465
X233C	125C	REG WATCH WKEND TV:6PM-7PM	0466
X233D	125D	REG WATCH WKEND TV:7PM-11PM	0467
X233E	125E	REG WATCH WKEND TV: 11PM-1AM	0468
X233F	125F	REG WATCH WKEND TV: 1AM-6AM	0469
X233G	125G	REG WATCH WKEND TV:DIDN'T REG WATCH TV	0470
X233H	125H	REG WATCH WKEND TV: IMPUTED RESP	0471
X240	126A	REG TV VIEWING: SOLID GOLD	0472
X241	126B	REG TV VIEWING: SOUL TRAIN	0473
X242	126C	REG TV VIEWING: AMERICAN BANDSTAND	0474
X243	126D	REG TV VIEWING: DANCE FEVER	0475
X244	126E	REG TV VIEWING: MOVIES ON NETWORK TV	0476
X248	1261	REG TV VIEWING: SOAP OPERAS	0480
X249	126J	REG TV VIEWING: PROFESSIONAL BOWLING	0481
X250	126K	REG TV VIEWING: NFL FTBL-REG WKEND GAMES	0482
X251	126L	REG TV VIEWING: NFL FTBL-REG MONDAY NGHT	0483
X252	126M	REG TV VIEWING: NFL PLAYOFFS	0484
X253	126N	REG TV VIEWING: SUPERBOWL	0485
X365	155	MOST IMPORT JOB FACT KNOWN BEFORE TAKING	0719
X534A	131A	PEOPLE: READ REGULARLY	0529
X534B	131A	PEOPLE: YOU/FAMILY MEMBER SUBSCRIBES	0530
X534C	131A	PEOPLE: BOUGHT IN PAST MONTH	0531
X534D	131A	PEOPLE: NONE OF THESE APPLY	0532
X535A	131B	HOT ROD: READ REGULARLY	0533
X535B	131B	HOT ROD: YOU/FAMILY MEMBER SUBSCRIBES	0534
X535C	131B	HOT ROD: BOUGHT IN PAST MONTH	0535
X535D	131B	HOT ROD: NONE OF THESE APPLY	0536
X536A	131C	SPORTS AFIELD: READ REGULARLY	0537
X536B	131C	SPORTS AFIELD: YOU/FAMILY MEMBER SUBSCRIB	0538
X536C	1310	SPORTS AFIELD: BOUGHT IN PAST MONTH	0539
X536D	1310	SPORTS AFIELD: NONE OF THESE APPLY	0540
X537A	131D	OMNI: READ REGULARLY	0541
X537B	1310	OMNI:YOU/FAMILY MEMBER SUBSCRIBES	0542
X537C	131D	OMNI: BOUGHT IN PAST MONTH	0543
X537D	131D	OMNI: NONE OF THESE APPLY POPULAR MECHANICS: READ REGULARLY	0544
X538A	131E		0545
X538B X538C	131E	POPULAR MECHANICS: YOU/FAMLY MEMBR SUBSCR	0546
	131E	POPULAR MECHANICS: BOUGHT IN PAST MONTH	0547
X538D	131E	POPULAR MECHANICS: NONE OF THESE APPLY	0548
X539A	131F	EBONY: READ REGULARLY	0549

VARIABLE NAME	QUESTION NUMBER	LABEL	PAGE
X539B	131F	EBONY: YOU/FAMILY MEMBER SUBSCRIBES	0550
X539C	131F	EBONY: BOUGHT IN PAST MONTH	0551
X539D	131F	EBONY: NONE OF THESE APPLY	0552
X540A	131G	TV GUIDE: READ REGULARLY	0553
X540B	131G	TV GUIDE: NONE OF THESE APPLY	0554
X540C	131G	TV GUIDE: BOUGHT IN PAST MONTH	0555
X540D	131G	TV GUIDE: YOU/FAMILY MEMBER SUBSCRIBES	0556
X541A	131H	MOTOR TREND: READ REGULARLY	0557
X541B	131H	MOTOR TREND: YOU/FAMILY MEMBER SUBSCRIBES	0558
X541C	131H	MOTOR TREND: BOUGHT IN PAST MONTH	0559
X541D	131H	MOTOR TREND: NONE OF THESE APPLY	0560
X542A	1311	SPORTS ILLUSTRATED: READ REGULARLY	0561
X542B	1311	SPORTS ILLUSTRATED: YOU/FAMLY MEMBR SUBSC	0562
X542C	1311	SPORTS ILLUSTRATED: BOUGHT IN PAST MONTH	0563
X542D	1311	SPORTS ILLUSTRATED: NONE OF THESE APPLY	0564
X543A	131J	MECHANIX ILLUSTRATED: READ REGULARLY	0565
X543B	131J	MECHANIX ILLSTRTE: YOU/FAMLY MEMBR SUBSCR	0566
X543C	131J	MECHANIX ILLSTRATED: BOUGHT IN PAST MONTH	0567
X543D	131J	MECHANIX ILLUSTRATED: NONE OF THESE APPLY	0568
X544A	131K	TIME: READ REGULARLY	0569
X544B	131K	TIME: YOU/FAMILY MEMBER SUBSCRIBES	0570
X544C	131K	TIME: BOUGHT IN PAST MONTH	0571
X544D	131K	TIME: NONE OF THESE APPLY	0572
X545A	131L	NEWSWEEK: READ REGULARLY	0573
X545B	131L	NEWSWEEK: YOU/FAMILY MEMBER SUBSCRIBES	0574
X545C	131L	NEWSWEEK: BOUGHT IN PAST MONTH	0575
X545D	131L	NEWSWEEK: NONE OF THESE APPLY	0576
X546A	131M	JET: READ REGULARLY	0577
X546B	131M	JET: YOU/FAMILY MEMBER SUBSCRIBES	0578
X546C	131M	JET: BOUGHT IN PAST MONTH	0579
X546D	131M	JET: NONE OF THESE APPLY	0580
X547A	131N	CAR & DRIVER: READ REGULARLY	0581
X547B	131N	CAR & DRIVER: YOU/FAMILY MEMBER SUBSCRIBE	0582
X547C	131N	CAR & DRIVER: BOUGHT IN PAST MONTH CAR & DRIVER: NONE OF THESE APPLY	0583
X547D	131N	SPORT: READ REGULARLY	0584
X548A X548B	1310 1310	SPORT: READ REGULARLY SPORT:YOU/FAMILY MEMBER SUBSCRIBES	0585 0586
X548C	1310	SPORT: BOUGHT IN PAST MONTH	0587
X548D	1310	SPORT: NONE OF THESE APPLY	0588
X549A	1310 131P	LIFE: READ REGULARLY	0589
X549B	131P	LIFE: YOU/FAMILY MEMBER SUBSCRIBES	0590
X549C	131P	LIFE: BOUGHT IN PAST MONTH	0591
X549D	131P	LIFE: NONE OF THESE APPLY	0592
X550A	131Q	FIELD & STREAM: READ REGULARLY	0593
X550B	1310	FIELD & STREAM: YOU/FAMLY MEMBR SUBSCRIBE	0594
,,,,,,,,,,,,,,,,,,,,,,,,,,,,,,,,,,,,,	, , , , ,	TIES O STREAM TOO, TARET HEADY SOUSDINGE	U))4

VARIABLE NAME	QUESTION NUMBER	LABEL	PAGE
X550C	131Q	FIELD & STREAM: BOUGHT IN PAST MONTH	0595
X550D	131Q	FIELD & STREAM: NONE OF THESE APPLY	0596
X551A	131R	POPULAR SCIENCE: READ REGULARLY	0597
X551B	131R	POPULAR SCIENCE: YOU/FAMILY MEMBR SUBSCRB	0598
X551C	131R	POPULAR SCIENCE: BOUGHT IN PAST MONTH	0599
X551D	131R	POPULAR SCIENCE: NONE OF THESE APPLY	0600
X552A	1315	READER'S DIGEST: READ REGULARLY	0601
X552B	1315	READER'S DIGEST: YOU/FAMILY MEMBR SUBSCRB	0602
X552C	1315	READER'S DIGEST: BOUGHT IN PAST MONTH	0603
X552D	1315	READER'S DIGEST: NONE OF THESE APPLY	0604
X553A	131T	SPANISH READER'S DIGEST: READ REGULARLY	0605
X553B	131T	SPAIN READR'S DIGEST: YOU/FAM MMBR SUBSCR	0606
X553C	131T	SPAIN READR'S DIGST: BOUGHT IN PAST MONTH	0607
X553D	131T	SPAIN READR'S DIGEST: NONE OF THESE APPLY	0608
X554A	1310	DISCOVER: READ REGULARLY	0609
X554B	1310	DISCOVER: YOU/FAMILY MEMBER SUBSCRIBES	0610
X554C	1310	DISCOVER: BOUGHT IN PAST MONTH	0611
X554D	1310	DISCOVER: NONE OF THESE APPLY	0612
X555A	131V	NATIONAL GEOGRAPHIC: READ REGULARLY	0613
X555B	131V	NAT'L GEOGRAPHIC: YOU/FAMLY MEMBER SUBSCR	0614
X555C	1310	NATIONAL GEOGRAPHIC: BOUGHT IN PAST MONTH	0615
X555D	1310	NATIONAL GEOGRAPHIC: NONE OF THESE APPLY	0616
X556A	131W	ROAD & TRACK: READ REGULARLY	0617
X556B	131W	ROAD & TRACK: YOU/FAMILY MEMBER SUBSCRIBE	0618
X556C	131W	ROAD & TRACK: BOUGHT IN PAST MONTH	0619
X556D	131W	ROAD & TRACK: NONE OF THESE APPLY	0620
X557A	131X	SPORTING NEWS: READ REGULARLY	0621
X557B	131X	SPORTING NEWS: YOU/FAMLY MEMBER SUBSCRIBE	9622
X557C	131X	SPORTING NEWS: BOUGHT IN PAST MONTH	0623
X557D	131X	SPORTING NEWS: NONE OF THESE APPLY	0624
X558A	131Y	ROLLING STONE: READ REGULARLY	0625
X558B	131Y	ROLLING STONE: YOU/FAMLY MEMBER SUBSCRIBE	0626
X558C	1317	ROLLING STONE: BOUGHT IN PAST MONTH	0627
X558D	1317	ROLLING STONE: NONE OF THESE APPLY	0628
X559A	131Z	US: READ REGULARLY	0629
X559B	131Z	US: YOU/FAMILY MEMBER SUBSCRIBES	0630
X559C	131Z	US: BOUGHT IN PAST MONTH	0631
X559D	131Z	US: NONE OF THESE APPLY	0632
X560A	131AA	CAR CRAFT: READ REGULARLY	0633
X560B	131AA	CAR CRAFT: YOU/FAMILY MEMBER SUBSCRIBES	0634
X560C	131AA	CAR CRAFT: BOUGHT IN PAST MONTH	0635
X560D	131AA	CAR CRAFT: NONE OF THESE APPLY	0636
X561A	131AB	SCIENCE DIGEST: READ REGULARLY	0637
X561B	131AB	SCIENCE DIGEST: YOU/FAMILY MEMBER SUBSCRB	0638
X561C	131AB	SCIENCE DIGEST: BOUGHT IN PAST MONTH	0639

VARIABLE NAME	QUESTION NUMBER	LABEL	PAGE
X561D	131AB	SCIENCE DIGEST: NONE OF THESE APPLY	0640
X562A	131AC	INSIDE SPORTS: READ REGULARLY	0641
X562B	131AC	INSIDE SPORTS: YOU/FAMLY MEMBER SUBSCRIBE	0642
X562C	131AC	INSIDE SPORTS: BOUGHT IN PAST MONTH	0643
X562D	131AC	INSIDE SPORTS: NONE OF THESE APPLY	0644
X563A	131AD	SCIENCE 86/87: READ REGULARLY	0645
X563B	131AD	SCIENCE 86/87: YOU/FAMLY MEMBER SUBSCRIBE	0646
X563C	131AD	SCIENCE 86/87: BOUGHT IN PAST MONTH	0647
X563D	131AD	SCIENCE 86/87: NONE OF THESE APPLY	0648
X564A	131AE	GAMES: READ REGULARLY	0649
X564B	131AE	GAMES: YOU/FAMILY MEMBER SUBSCRIBES	0650
X564C	131AE	GAMES: BOUGHT IN PAST MONTH	0651
X564D	131AE	GAMES: NONE OF THESE APPLY	0652
X565A	131AF	U.S. NEWS & WORLD REPORT: READ REGULARLY	0653
X565B	131AF	U.S. NEWS & WORLD REP: YOU/FAM MEMBR SUBS	0654
X565C	131AF	U.S. NEWS & WRLD REP: BOUGHT IN PAST MON	0655
X565D	131AF	U.S. NEWS & WRLD REP: NONE OF THESE APPLY	0656
X628	093	PARTICIPATION IN NU GI BILL/DEDUCT PAY	0249
X633	094	WOULD AMT PAY FOR ENTIRE COLLEGE EDUC	0250
X652A	145A	APPLIED TO 4-YEAR COLLEGE OR UNIVERSITY	0684
X652B	145B	APPLIED TO 2-YEAR JUNIOR COLLEGE	0685
X652C	145C	APPLIED TO 2-YEAR COMMUNITY COLLEGE	0686
X652D	145D	APPLIED TO VO/TECH OR BUSINESS SCHOOL	0687
X652E	145E	DID NOT APPLY TO ANY OF THESE SCHOOLS	0688
X653A	146A	ACCEPTED BY 4-YEAR COLLEGE OR UNIVERSITY	0689
X653B	146B	ACCEPTED BY 2-YEAR JUNIOR COLLEGE	0690
X653C	146C	ACCEPTED BY 2-YEAR COMMUNITY COLLEGE	0691
X653D	146D	ACCEPTED BY VO/TECH/BUSINESS SCHOOL	0692
X653E	146E	WAS NOT ACCEPTED BY ANY OF THESE SCHOOLS	0693
X654A	147A	ATTENDED POST-SEC:4-YR COLLEGE OR UNVSTY	0694
X654B	147B	ATTENDED POST-SEC:2-YR JUNIOR COLLEGE	0695
X654C	147C	ATTENDED POST-SEC: 2-YR COMMUNITY COLLEGE	0696
X654D	147D	ATTENDED POST-SEC: VO/TECH/BSNESS SCHOOL	0697
X654E	147E	DID NOT ATTEND ANY OF THESE SCHOOLS	0698
X656	148	TYPE OF MOST RECENT POST-SEC SCHOOL	0699
X658	149	TYPE OF MOST RECENT POST-SEC PROGRAM	0700
X659A	150A	MONTH STARTED ATTENDING SCHOOL	0701
X659B	150B	YEAR STARTED ATTENDING SCHOOL	0702-0703
X660A	151A	MONTH LAST ATTENDED SCHOOL	0704
X660B	151B	YEAR LAST ATTENDED SCHOOL	0705-0706
X663	152	DID YOU COMPLETE PROGRAM ENROLLED IN	0707
X664A	154B01	ENLIST DECSN:ARMY RECRTR AT THIS SCHOOL	0710
X664B	154B02	ENLIST DECSN: ARMY RECRTR IN RCRT STATION	0711
X664C	154B03	ENLIST DECSN: ARMY RECRTR TALKED TO IN HS	0712
X664D	154B04	ENLIST DECSN:CAREER/EMPLYMT COUNSELOR	0713

VARIABLE NAME	QUESTION NUMBER	LABEL	PAGE
X664E	154B05	ENLIST DECSN: FACULTY ADVISOR	0714
X664F	154B06	ENLIST DECSN:OTHER CIVILIAN FACULTY MEMB	0715
X664G	154B07	ENLIST DECSN:ROTC INSTRUCTOR	0716
X664H	154B08	ENLIST DECSN:OTHER ROTC PERSONNEL	0717
X6641	154809	ENLIST DECSN: IMPUTED RESP	0718
X664J	154A	AT THS SCH:TALK W/ ANYONE ABOUT ENLISTING	0709
X667A	012A	SELF-REPORTED PRIOR MILITARY SERVICE	0111
X667B	012B	LENGTH OF PRIOR MILITARY SERVICE	0112
X667C	012001	MILIT BRANCH SERVED: ACTIVE ARMY	0113
X667D	012C02	MILIT BRANCH SERVED: ARMY RESERVE	0114
X667E	012003	MILIT BRANCH SERVED: ARMY NATIONAL GUARD	0115
X667F	012004	MILIT BRANCH SERVED: ACTIVE AIR FORCE	0116
X667G	012005	MILIT BRANCH SERVED: AIR FORCE RESERVE	0117
X667H	012006	MILIT BRANCH SERVED: AIR NATIONAL GUARD	0118
X6671	012007	MILIT BRANCH SERVED: ACTIVE NAVY	0119
X667J	012008	MILIT BRANCH SERVED: NAVY RESERVE	0120
X667K	012009	MILIT BRANCH SERVED: ACTIVE MARINE CORPS	0121
X667L	012010	MILIT BRANCH SERVED: MARINE CORPS RES	0122
X667M	012011	MILITARY BRANCH: COAST GUARD	0123
X690	123	AVERAGE NUMBER HRS/WK WATCHED TV	0455
X693	130	AVERAGE HOURS/WK READING MAGAZINES	0528
X694A	131AG	OUTDOOR LIFE: READ REGULARLY	0657
X694B	131AG	OUTDOOR LIFE: YOU/FAMILY MEMBER SUBSCRIBE	0658
X694C	131AG	OUTDOOR LIFE: BOUGHT IN PAST MONTH	0659
X694D	131AG	OUTDOOR LIFE: NONE OF THESE APPLY	0660
X747	128A	WATCH CABLE ONLY: SPORTS PROGRAMMING	0519
X748	128B	WATCH CABLE ONLY: MOVIES W/OUT COMMERCIAL	0520
X749	128C	WATCH CABLE ONLY: MOVIES W/ COMMERCIALS	0521
X750	128D	WATCH CABLE ONLY: RERUNS OF OLD PROGRAMS	0522
X751	128E	WATCH CABLE ONLY: MUSIC VIDEOS (NOT MTV)	0523
X752	128F	WATCH CABLE ONLY:MTV	0524
X753	128G	WATCH CABLE ONLY: NEWS	0525
X754	128H	WATCH CABLE ONLY: OTHER PROGRAMS	0526
X755	126F	REG TV VIEWING: MUSIC VIDEOS (NOT CABLE)	0477
X756	126G	REG TV VIEWING: EARLY/LATE NEWS	0478
X757	126H	REG TV VIEWING: DAVID LETTERMAN SHOW	0479
XAGEACC		X-ING VAR:AGE AT ACCESSION	0932
XEDLEV2		X-ING VAR:HIGHEST EDUCATION AR/NG	0923
XGPOPGRP		X-ING:SELF-REPORTED ETHNIC GROUP	0926
XINCENT		X-ING VAR: INCEN MALE 1-3B HSST/HSDG/POST	0931
XMARST		X-ING VAR: MARITAL STATUS	0927
XPOPGRP		X-ING VAR: ETHNIC GROUP	0925
XPROG		X-ING VAR:ST/SMP PROGRAM PARTICIPATION	0930
XREGION		X-ING VAR:REGION (RECRUITING BRIGADES)	0928
XRMCAT80		X-ING VAR: TEST CAT (1980 YOUTH ORIGINAL)	0924

VARIABLE NAME	QUESTION NUMBER	LABEL	PAGE
XRURURB		X-ING VAR:RURAL/URBAN	0929
XSEX		X-ING VARIABLE-GENDER	0922
Y001	052	IMPORT OF MEN AND WOMEN TREATED EQUALLY	0164
Y002	053	IMPORT OF MILITARY/EXP TO BOTH MEN/WOMEN	0165
Y003	054	IMPORT OF WORKING WITH HIGH-TECH EQUIPMT	0166
Y004	055A	MOST IMPORTANT REASON FOR ENLISTING	0167
Y005	055B	SECOND MOST IMPORT REASON FOR ENLISTING	0168
Y006A	055A01	IMPORT OF UNEMPLOYMENT	0169
Y006B	055A02	IMPORT OF BEING AWAY FROM HOME	0170
Y006C	055A03	IMPORT OF A CHANCE TO BETTER MYSELF	0171
Y006D	055A04	IMPORT OF TRAVEL	0172
Y006E	055A05	IMPORT OF ESCAPING PERSONAL PROBLEM	0173
Y006F	055A06	IMPORT OF SERVING MY COUNTRY	0174
Y006G	055A07	IMPORT OF EARNING MORE MONEY	0175
Y006H	055A08	IMPORT OF FAMILY TRADITION TO SERVE	0176
Y0061	055A09	IMPORT OF PROVING I CAN MAKE IT	0177
Y006J	055A10	IMPORT OF SKILL TRAINING	0178
Y006K	055A11	IMPORT OF MONEY FOR COLLEGE	0179
Y007A	055B01	IMPORT OF UNEMPLOYMENT	0180
Y007B	055B02	IMPORT OF BEING AWAY FROM HOME	0181
Y007C	5B03ور۔	IMPORT OF A CHANCE TO BETTER MYSELF	0182
Y007D	055B04	IMPORT OF TRAVEL	0183
Y007E	055B05	IMPORT OF ESCAPING PERSONAL PROBLEM	0184
Y007F	055B06	IMPORT OF SERVING MY COUNTRY	0185
Y007G	055B07	IMPORT OF EARNING MORE MONEY	0186
Y007H	055B08	IMPORT OF FAMILY TRADITION TO SERVE	0187
Y0071	055B09	IMPORT OF PROVING I CAN MAKE IT	0188
Y007J	055B10	IMPORT OF SKILL TRAINING	0189
Y007K	055B11	IMPORT OF MONEY FOR COLLEGE	0190
Y010	056	AGREE/DISAGREE: VARIETY OF JOB OPPORTUN	0191
Y011	057	AGREE/DISAGREE: PHYSICALLY CHALLENGING	0192
Y012	058	AGREE/DISAGREE: PROUD EXPERIENCE	0193
Y013	059	AGREE/DISAGREE: ARMY VS. H.S. TO COLLEGE	0194
Y014	060	AGREE/DISAGREE: DEVELOP LEADERSHIP SKILL	0195
Y015	061	AGREE/DISAGREE: WORK W/ HIGH-TECH EQUPIP	0196
Y016	062	AGREE/DISAGREE: CIVILIAN CAREER DEVELOP	0197
Y017	063	AGREE/DISAGREE: DEVELOP SELF CONFIDENCE	0198
Y018	064	AGREE/DISAGREE: DEVELOP YOUR POTENTIAL	0199
Y019	065	AGREE/DISAGREE: MENTALLY CHALLENGING	0200
Y020	066	AGREE/DISAGREE: DEVELOP INTO MATURITY	0201
Y021	067	AGREE/DISAGREE: TRAINING IN USEFUL SKILL	0202
Y022	068	AGREE/DISAGREE: WORK W/ HIGH QUALITY PPL	0203
Y023	069	AGREE/DISAGREE: MONEY FOR COLLEGE/VO TEC	0204
Y024	070	AGREE/DISAGREE: WOMEN/MEN BOTH BELONG	0205
Y025	071	AGREE/DISAGREE: BENEFICIAL TO WOMEN/MEN	0206

VARIABLE NAME	QUESTION NUMBER	LABEL	PAGE
Y026	072	AGREE/DISAGREE: WOMEN CAN PROVE THEMSELV	0207
Y027	073	AGREE/DISAGREE: PROVIDE SERVICE TO CHTRY	0208
Y029A	098	AWARENESS OF ARMY ROTC	0276
Y029B	099	WHEN FIRST HEARD ABOUT ARMY ROTC	0277
Y030A	100A	COLLEGE PGM: NEVER HEARD OF ROTC	0278
Y030B	100B	COLLEGE PGM: PARENTS	0279
Y030C	100C	COLLEGE PGM: FAMILY	0280
Y030D	100D	COLLEGE PGM: FRIENDS W/ ARMY ROTC COLLG	0281
Y030E	100E	COLLEGE PGM: FRIENDS W/ OTHER ARMY EXP	0282
Y030F	100F	COLLEGE PGM: FRIENDS W/ MILITARY EXP	0283
Y030G	100G	COLLEGE PGM: FRIENDS W/ NO MILITARY EXP	0284
Y030H	100H	COLLEGE PGM: ARMY RECRUITER	0285
Y0301	1001	COLLEGE PGM: JR. ROTC	0286
Y030J	100J	COLLEGE PGM: HIGH SCHOOL COACH	0287
Y030K	100K	COLLEGE PGM: HIGH SCHOOL TEACHER	0288
Y030L	100L	COLLEGE PGM: HIGH SCHOOL COUNSELOR	0289
Y030M	100M	COLLEGE PGM: POSTERS/PROMO AT HIGH SCH	0290
Y030N	100N	COLLEGE PGM: POSTERS/PROMO AT COLLEGE	0291
Y0300	1000	COLLEGE PGM: TV, RADIO, OR MAGAZINES	0292
Y030P	100P	COLLEGE PGM: A LETTER IN THE MAIL	0293
Y030Q	100Q	COLLEGE PGM: OTHER	0294
Y031	101	AWARENESS ARMY ROTC SCHOLARSHIPS	0295
Y032A	102A	NEVER HEARD OF ROTC OR SCHOLARSHIPS	0296
Y032B	102B	SCHOLARSHIPS: PARENTS	0297
Y032C	102C	SCHOLARSHIPS: FAMILY	0298
Y032D	102D	SCHOLARSHIPS: FRIENDS W/ ARMY ROTC COLLG	0299
Y032E	102E	SCHOLARSHIPS: FRIENDS W/ OTHER ARMY EXP	0300
Y032F	102F	SCHOLARSHIPS: FRIENDS W/ MILITARY EXP	0301
Y032G	102 G	SCHOLARSHIPS: FRIENDS W/ NO MILITARY EXP	0302
Y032H	102H	SCHOLARSHIPS: ARMY RECRUITER	0303
Y0321	1021	SCHOLARSHIPS: JR. ROTC	0304
Y032J	102J	SCHOLARSHIPS: HIGH SCHOOL COACH	0305
Y032K	102K	SCHOLARSHIPS: HIGH SCHOOL TEACHER	0306
Y032L	102L	SCHOLARSHIPS: HIGH SCHOOL COUNSELOR	0307
Y032M	102M	SCHOLARSHIPS: POSTERS/PROMO AT HIGH SCH	0308
Y032N	102N	SCHOLARSHIPS: POSTERS/PROMO AT COLLEGE	0309
Y0320	1020	SCHOLARSHIPS: TV, RADIO, OR MAGAZINES	0310
Y032P	102P	SCHOLARSHIPS: A LETTER IN THE MAIL	0311
Y032Q	102Q	SCHOLARSHIPS: OTHER	0312
Y033	103A	INTEREST IN ARMY ROTC COLLEGE PROGRAM	0313
Y034A	103B01	NEVER HEARD OF ROTC COLLEGE PROGRAM	0314
Y034B	103B02	COLLEGE PGM: GUARANTEE FULL-TIME JOB	0315
Y034C	103B03	COLLEGE PGM: GUARANTEE PART-TIME JOB	0316
Y034D	103B04	COLLEGE PGM: DESIRE TO BE AN OFFICER	0317
Y034E	103B05	COLLEGE PGM: ENRICH COLLEGE EXPERIENCE	0318

VARIABLE NAME	QUESTION NUMBER	LABEL	PAGE
Y034F	103B06	COLLEGE PGM: BELONG TO ELITE OFFICRS GRP	0319
Y034G	103B07	COLLEGE PGM: SKILLS ENHANCE CIV CAREER	0320
Y034H	103B08	COLLEGE PGM: OTHER REASONS	0321
Y035	090	AWARENESS OF NEW GI BILL	0246
Y036	091	TALKED W/ COUNSELOR ABOUT NEW GI BILL	0247
Y037A	097A	EDUC BONUS: ARMY (REG ACTIVE DUTY)	0264
Y037B	097B	EDUC BONUS: ARMY RESERVE	0265
Y037C	097C	EDUC BONUS: ARMY NATIONAL GUARD	0266
Y037D	0970	EDUC BONUS: AIR FORCE (REG ACT DUTY)	0267
Y037E	097E	EDUC BONUS: AIR FORCE RESERVE	0268
Y037F	097F	EDUC BONUS: AIR NATIONAL GUARD	0269
Y037G	097G	EDUC BONUS: NAVY (REG ACTIVE DUTY)	0270
Y037H	097H	EDUC BONUS: NAVY RESERVE	0271
Y0371	0971	EDUC BONUS: MARINE CORPS (REG ACT DUTY)	0272
Y037J	097J	EDUC BONUS: MARINE CORPS RESERVE	0273
Y037K	097К	EDUC BONUS: COAST GUARD	0274
Y037L	097L	EDUC BONUS: NONE OF THESE SERVICES	0275
Y039A	096A	CASH BONUS: ARMY (REG ACTIVE DUTY)	0252
Y039B	096В	CASH BONUS: ARMY RESERVE	0253
Y039C	096C	CASH BONUS: ARMY NATIONAL GUARD	0254
Y039D	096D	CASH BONUS: AIR FORCE (REG ACT DUTY)	0255
Y039E	096E	CASH BONUS: AIR FORCE RESERVE	0256
Y039F	096F	CASH BONUS: AIR NATIONAL GUARD	0257
Y039G	096G	CASH BONUS: NAVY (REG ACTIVE DUTY)	0258
Y039H	096Н	CASH BONUS: NAVY RESERVE	0259
Y0391	0961	CASH BONUS: MARINE CORPS (REG ACT DUTY)	0260
Y039J	096J	CASH BONUS: MARINE CORPS RESERVE	0261
Y039K	096К	CASH BONUS: COAST GUARD	0262
Y039L	096L	CASH BONUS: NONE OF THESE SERVICES	0263
Y051A	104A	TALK W/ ANOTHER SERVICE AFTER ENLISTING	0322
Y051B	104B02	TALK AFTER ENLIST: ARMY RESERVE	0324
Y051C	104803	TALK AFTER ENLIST: AIR NATIONAL GUARD	0325
Y051D	104B04	TALK AFTER ENLIST: AIR FORCE RESERVE	0326
Y051E	104805	TALK AFTER ENLIST: ACTIVE AIR FORCE	0327
Y051F	104B06	TALK AFTER ENLIST: ARMY NATIONAL GUARD	0328
Y051G	104B07	TALK AFTER ENLIST: MARINE CORPS RESERVE	0329
Y051H	104B08	TALK AFTER ENLIST: ACTIVE MARINE CORPS	0330
Y0511	104B09	TALK AFTER ENLIST: NAVY RESERVE	0331
Y051J	104810	TALK AFTER ENLIST: ACTIVE NAVY	0332
Y051L	104801	TALK AFTER ENLIST: ACTIVE ARMY	0323
Y061	115A	EVER RESPOND TO ARMY ADVERTISEMENTS	0410
Y062	121J	LISTEN TO RADIO PRGM: LIVE AT THE APOLLO	0449
Y063	1260	REG TV VIEWING: USFL FOOTBALL	0486
Y064	126P	REG TV VIEWING: NCAA BSKTBL-REG SEASON	0487
Y065	126Q	REG TV VIEWING: NCAA BSKTBL PLAYOFFS	0488

VARIABLE NAME	QUESTION NUMBER	LABEL		PAGE
Y066	126R	REG TV	VIEWING: NBA - REG SEASON GAMES	0489
Y067	1265		VIEWING: NBA PLAYOFFS	0490
Y068	126T		VIEWING: NEWHART	0491
Y069	1260		VIEWING: WHO'S THE BOSS	0492
Y070	126V		VIEWING: THE COSBY SHOW	0493
Y071	126W		VIEWING: FAMILY TIES	0494
Y072	126X		VIEWING: CHEERS	0495
Y073	126Y		VIEWING: NIGHT COURT	0496
Y074	126Z		VIEWING: GIMME A BREAK	0497
Y075	126AA		VIEWING: CAGNEY AND LACEY	0498
Y076	126AB		VIEWING: THE EQUALIZER	0499
Y077	126AC		VIEWING: SIMON AND SIMON	0500
Y078	126AD		VIEWING: HILL STREET BLUES	0501
Y079	126AE		VIEWING: BLACKE'S MAGIC	0502
Y080	126AF		VIEWING: MOONLIGHTING	0503
Y081	126AG		VIEWING: MACGIVER	0504
Y082	126AH		VIEWING: STINGRAY	0505
Y083	126A1		VIEWING: AIRWOLF	0506
Y084	126AJ		VIEWING: THE A-TEAM	0507
Y085	126AK		VIEWING: HUNTER	0508
Y086	126AL		VIEWING: MIAMI VICE	0509
Y087	126AM		VIEWING: HARDCASTLE AND MCCORMICK	0510
Y088	126AN		VIEWING: RIPTIDE	0511
Y089	126A0	REG TV	VIEWING: KNIGHT RIDER	0512
Y090	126AP	REG TV	VIEWING: AMAZING STORIES	0513
Y091	126AQ	REG TV	VIEWING: ALFRED HITCHCOCK	0514
Y092	126AR	REG TV	VIEWING: 60 MINUTES	0515
Y093	126AS	REG TV	VIEWING: RIPLEY'S BELIEVE IT O NOT	0516
Y094	126AT	REG TV	VIEWING: TWILIGHT ZONE	0517
Y095	137	TYPE 0	F HIGH SCHOOL PROGRAM	0668
Y096	140	JR ROT	C PROGRAM IN HIGH SCHOOL	0679
Y097	141	IMAGE	OF STUDENTS IN HIGH SCHOOL ROTC	0680
Y098	142	PARTIC	IPATION IN JR ROTC PROGRAM	0681
Y099	143	YEARS	OF MEMBERSHIP IN JR ROTC PROGRAM	0682
Y100	153	WILL Y	OU RETURN TO PROG AFTER ARMY TRNG	0708
Y103	171	ENLIST	TO TRAIN FOR CIVILIAN JOB SKILLS	0748
Y104	172	TYPE 0	F CIVILIAN JOB WANT TRAINING FOR	0749-0751
Y 105	173A	MORE TI	RAINING NEEDED FOR CIVILIAN JOB	0752
Y 106	179	FATHER	COMPLETED VO/TECH PROGRAM	0789
Y 107	182	MOTHER	COMPLETED VO/TECH PROGRAM	0792
Y108	187	# PEOP	LE LIVED IN HOUSE/YR BEFORE ENLIST	0802-0803
Y 109A	188A	WHO LI	VES IN HOUSEHOLD: MY OWN MOTHER	0804
Y 109B	188B	WHO LI	VES IN HOUSEHOLD: MY OWN FATHER	0805
Y109C	188C	WHO LI	VES IN HOUSEHOLD: MY STEPFATHER	0806
Y 109D	188D	WHO LI	VES IN HOUSEHOLD: MY STEPMOTHER	0807

VARIABLE NAME	QUESTION NUMBER	LABEL	PAGE
Y 109E	188E	WHO LIVES IN HOUSEHOLD: GRANDPARENT (S)	0808
Y 109F	188F	WHO LIVES IN HOUSEHOLD: BROTHERS &/OR SIS	0809
Y 109G	188G	WHO LIVES IN HOUSEHOLD: MY SPOUSE	0810
Y 109H	188H	WHO LIVES IN HOUSEHOLD: MY CHILDREN	0811
Y1091	1881	WHO LIVES IN HOUSEHOLD: MY IN-LAWS	0812
Y109J	188J	WHO LIVES IN HOUSEHOLD: OTHER RELATIVES	0813
Y 109K	188K	WHO LIVES IN HOUSEHOLD: PPL NOT RELATED	0814
Y109L	188L	WHO LIVES IN HOUSEHOLD:N/A, DON'T KNOW	0815
Y110	189	HOUSEHOLD BILLS PAID BY WHOM	0816
Y111	190	WHOSE HOUSEHOLD WAS THIS	0817
Y112	191	AGE OF HOUSE LIVING BEFORE ENLISTING	0818
Y113	192	RENT PAID TO RELATIVES	0819
Y114	193	NUMBER OF CARS IN HOUSEHOLD	0820
Y115A	194A	MODEL YEAR OF HOUSEHOLD CARS: 1987	0821
Y115B	1948	MODEL YEAR OF HOUSEHOLD CARS: 1986	0822
Y115C	194C	MODEL YEAR OF HOUSEHOLD CARS: 1985	0823
Y115D	1940	MODEL YEAR OF HOUSEHOLD CARS: 1984	0824
Y115E	194E	MODEL YEAR OF HOUSEHOLD CARS: 1983	0825
Y115F	194F	MODEL YEAR OF HOUSEHOLD CARS: 1982	0826
Y115G	194G	MODEL YEAR OF HOUSEHOLD CARS: 1981	0827
Y115H	194H	MODEL YEAR OF HOUSEHOLD CARS: 1980	0828
Y1151	1941	MODEL YEAR OF HOUSEHOLD CARS: 1979	0829
Y115J	194J	MODEL YEAR OF HOUSEHOLD CARS: 1978	0830
Y115K	194K	MODEL YEAR OF HOUSEHOLD CARS: 1977	0831
Y115L	194L	MODEL YEAR OF HOUSEHOLD CARS: 1976	0832
Y115M	194M	MODEL YEAR OF HOUSEHOLD CARS: 1975/EARLR	0833
Y115N	194N	MODEL YR OF HOUSEHOLD CARS: IMPUTED SKIP	0834
Y116	195	ENLISTMENT HOUSEHOLD RENTED OR OWNED	0835
Y117	196	ENLISTMENT HOUSEHOLD RENTAL TYPE	0836
Y118	197	ENLISTMENT HOUSEHOLD MONTHLY RENT	0837
Y119	198	ENLISTMENT HOUSEHOLD OWNED TYPE	0838
Y 120	199	ENLISTMENT HOUSEHOLD MORTGAGE PAYMENT	0839
Y121	200	ENLISTMENT HOUSEHOLD MARKET VALUE	0840
Y122A	014A	AFTER TRAINING ARE MONTHLY DRILLS RORD	0125
Y122B	014B	WHY ARE MONTHLY DRILLS REQUIRED	0126
Y123	051	IMPORT OF SKILL TRAINING	0163
Y124	075	RSRV/GUARD ENLST DECSN:SERVE IN HOMETOWN	0214
Y 125	076	RSRV/GUARD ENLST DECSN:SRV P-T & WORK	0215
Y126	077	RSRV/GUARD ENLST DECSN:SRV OWN COMMUNITY	0216
Y127	078	RSRV/GUARD ENLST DECSN: EXCITING WEEKENDS	0217
Y128	079	RSRV/GUARD ENLST DECSN:AMERICAN TRADITN	0218
Y129	089	SELF-REPORT SPLIT 1/SPLIT 2	0245
Y130	107	EASE OF GETTING PARTTIME JOB	0335
Y131	168	F-T JOB RELATED TO MOS	0745
Y132	170	P-T JOB RELATED TO MOS	0747

VARIABLE NAME	QUESTION NUMBER	LABEL	PAGE
Y133 Y134 Y135 Y136 Y137 Y138 Y139 Y140 Y141 Y142 Y143 Y144 Y145	201A 201B 201C 201D 201E 201F 203A 203B 203C 203D 203E 203F 173B	AGREE/DISAGREE/RSRV: SERVE IN HOMETOWN AGREE/DISAGREE/RSRV: SRV P-T/WRK CIV JOB AGREE/DISAGREE/RSRV: SRV OWN COMMUNITY AGREE/DISAGREE/RSRV: INTERESTING TRAVEL AGREE/DISAGREE/RSRV: EXCITING WEEKENDS AGREE/DISAGREE/RSRV: AMERICAN TRADITION AGREE/DISAGREE/GUARD:SERVE IN HOMETOWN AGREE/DISAGREE/GUARD:SRV P-T/WRK CIV JOB AGREE/DISAGREE/GUARD:INTERESTING TRAVEL AGREE/DISAGREE/GUARD:EXCITING WEEKENDS AGREE/DISAGREE/GUARD:AMERICAN TRADITION LEVEL OF EDUCATION REQUIRED FOR JOB ZIPCODE OF HOUSE DURING TEENS	0841 0842 0843 0844 0845 0846 0847 0848 0850 0851 0852 0753
ZIPENL	186	ZIP CODE OF HOUSE/YEAR BEFORE ENLISTMENT	0801

DRCID - DATA RECOGNITION ASSIGNED ID NUMBER

SAS	DATASET	POSITION
	1	

THIS IS A CONTINUOUS VARIABLE. RESPONSE CATEGORIES ARE TOO NUMEROUS FOR FREQUENCY REPORTING.

LOCATIONS IN 1986 SURVEY

A	В	С	D
HEADER	HEADER	HEADER	HEADER

1982	1983	1984	1985
NA	NA	CHN^	CHN^

STATION - INDICATE THE RECEPTION STATION THAT YOU ARE CURRENTLY AT.

RAW DATA

COLS	LENGTH	SAS	D
0008-0009	2		

SAS	DATASET	POSITION
	2	

FREQ	PERCENT	VALUE	MEANING
1153	18.1	1	FORT DIX
1164	18.3	2	FORT LEONARD WOOD
619	9.7	3	FORT SILL
206	3.2	4	FORT BLISS
1433	22.5	5	FORT JACKSON
518	8.1	6	FORT MCCLELLAN
553	8.7	7	FORT KNOX
728	11.4	8	FORT BENNING
6374	100.0	TOTALS	

LOCATIONS IN 1986 SURVEY

Ī	Α	В	С	D
	HEADER	HEADER	HEADER	HEADER

1	1982	1983	1984	1985
	YES*	YES*	YES+	YES*

ROSTER - ROSTER NUMBER

RAW DATA

COLS	LENGTH
0010-0016	7

SAS DATASET POSITION

THIS IS A CONTINUOUS VARIABLE. RESPONSE CATEGORIES ARE TOO NUMEROUS FOR FREQUENCY REPORTING.

LOCATIONS IN 1986 SURVEY

Δ	R	1 6	n
D 22	D 22	10 33	D 31
P. 23	P. 23	P. 23	P. 24

1982	1983	1984	1985
NA	NA	NA	NA

FORM - SURVEY FORM

SAS	DATASET	POSITION
	4	

FREQ	PERCENT	VALUE	MEANING
6374	100.0	D	D
6374	100.0	TOTALS	

LOCATIONS IN 1986 SURVEY

Α	В	С	D
HEADER	HEADER	HEADER	HEADER

| TEM HISTORY | 1982 | 1983 | 1984 | 1985 | YES | YES | YES |

SDAY - DAY OF INTERVIEW

RAW DATA
COLS LENGTH
0019-0020 2

SAS DATASET POSITION 5

FREQ	PERCENT	VALUE	MEANING
111	1.7	•	NO RESPONSE
107	1.7	1	01
77	1.2	2	02
138	2.2	3	03
351	5.5	4	04
376	5.9	5	05
153	2.4	6	06
337	5.3	7	07
351	5.5	2 3 4 5 6 7 8 9	08
375	5.9	9	09
709	11.1	10	10
434	6.8	11	ĭì
325	5.1	12	12
239	3.7	13	13
36	.6	14	14
57	.9	15	15
102	1.6	16	16
113	1.8	17	17
239	3.7	18	18
255	4.0	19	19

SDAY - DAY OF INTERVIEW

FREQ	PERCENT	VALUE	MEANING	
71	1.1	20	20	
115	1.8	21	21	
15	.2	22	22	
148	2.3	23	23	
211	3.3	24	24	
259	4.1	25	25	
178	2.8	26	26	
93	1.5	27	27	
123	1.9	28	28	
145	2.3	29	29	
53	.8	30	30	
78	1.2	31	31	
6374	99.9	TOTALS		

PERCENT TOTAL DOES NOT = 100 DUE TO ROUNDING ERROR.

LOCATIONS IN 1986 SURVEY

A	В	С	D
HEADER	HEADER	HEADER	HEADER

	TEM H	STORY	
1982	1983	1984	1985
YES*	YES*	YES*	YES*

- MONTH OF INTERVIEW SMO

RAW DATA

COLS	LENGTH	SAS DATASET POSITION
0021-0022	2	6

FREQ	PERCENT	VALUE	MEANING
3256	51.1	6	JUNE
1567	24.6	7	JULY
1551	24.3	8	AUGUST
6374	100.0	TOTALS	

LOCATIONS IN 1986 SURVEY ITEM HISTORY

Α	В	C	D
HEADER	HEADER	HEADER	HEADER

1983	1984	1985
YES*	YES*	YES*
	1983 YES*	1,000 1,004

SYEAR - YEAR OF INTERVIEW

RAW DATA

COLS LENGTH

0023-0024 2

SAS	DATASET	POSITION
	7	

FREQ	PERCENT	VALUE	MEANING	
6374	100.0	86	1986	
6374	100.0	TOTALS		

LOCATIONS IN 1986 SURVEY

Α	В	С	D
HEADER	HEADER	HEADER	HEADER

1982	1983	1984	1985
YES*	YES*	YES*	YES*

SWKDAY - WHAT DAY OF THE WEEK IS TODAY?

RAW DATA

COLS	LENGTH	SAS DATASET POSITION
0025-0026	2	8

FREQ	PERCENT	VALUE	MEANING
79	1.2		NO RESPONSE
1245	19.5	2	MONDAY
1638	25.7	3	TUESDAY
1403	22.0	4	WEDNESDAY
1344	21.1	5	THURSDAY
665	10.4	6	FRIDAY
6374	99.9	TOTALS	

PERCENT TOTAL DOES NOT = 100 DUE TO ROUNDING ERROR.

LOCATIONS IN 1986 SURVEY

Α	В	С	D
HEADER	HEADER	HEADER	HEADER

____ITEM HISTORY

1982	1983	1984	1985
NA	NA	NA	YES*

START TIME

SCOILA - WHAT TIME IS IT NOW? - HOURS?

	ATA
COLS	LENGTH
0027-0028	2

SAS	DATASET	POSITION
	0	

FREQ	PERCENT	VALUE	MEANING	
68	1.1	00	0000	
198	3.1	02	0200	
32	.5	03	0300	
281	4.4	07	0700	
71	1.1	08	0800	
591	9.3	09	0900	
1081	17.0	10	1000	
303	4.8	11	1100	
114	1.8	13	1300	
794	12.5	14	1400	
455	7.1	15	1500	
5	. 1	16	1600	
331	5.2	17	1700	
1160	18.2	18	1800	
578	9.1	19	1900	
312	4.9	20	2000	
6374	100.2	TOTALS		

PERCENT TOTAL DOES NOT = 100 DUE TO ROUNDING ERROR.

LOCATIONS IN 1986 SURVEY

Α	В	С	D
HEADER	HEADER	HEADER	HEADER

1982	1983	1984	1985	
YES	VES	YES	YES	

START TIME

SCOILB - WHAT TIME IS IT NOW? - MINUTES?

RAW DATA

COLS	LENGTH
0029-0030	2

SAS	DATASET	POSITION
	10	

FREQ	PERCENT	VALUE	MEANING
829	13.0	00	00
72	1.1	02	02
104	1.6	03	03
505	7.9	05	05
374	5.9	10	10
368	5.8	15	15
113	1.8	20	20
308	4.8	25	25
1069	16.8	30	30
362	5.7	35	35
331	5.2	40	40
1273	20.0	45	45
619	9.7	50	50
47	.7	55	55
6374	100.0	TOTALS	

	L0	CATIONS IN	1986 SURV	ΈΥ		ITEM H	ISTORY	
Τ	Α	В	C	D	1982	1983	1984	119
ľ	HEADER	HEADER	HEADER	HEADER	YES	YES	YES	YE

1982	1983	1984	1985
YES	YES	YES	YES

WHAT TIME IS IT NOW?

SCO12A - HOUR

0031-0032

RAW DATA
COLS | LENGTH

SAS	DATASET	PUSITION
	11	

FREQ	PERCENT	VALUE	MEANING
729	11.4		NO RESPONSE
1		A	MULTIPLE RESPONSE ERROR
283	4.4	00	0000
10	. 2	01	0100
3		02	0200
43	-7	03	0300
12	. 2	04	0400
13	.2	06	0600
39	.6	07	0700
328	5.1	08	0800
142	2.2	09	0900
656	10.3	10	1000
908	14.2	11	1100
10	.2	12	1200
186	2.9	13	1300
96	1.5	14	1400
883	13.9	15	1500
232	3.6	16	1600
18	.3	17	1700
274	4.3	18	1800
			(CONTINUED)

WHAT TIME IS IT NOW?

SCO12A - HOUR

FREQ	PERCENT	VALUE	MEANING
902	14.2	19	1900
371	5.8	20	2000
199	3.1	21	2100
14	.2	22	2200
22	.3	23	2300
6374	99.8	TOTALS	· · · · · · · · · · · · · · · · · · ·

PERCENT TOTAL DOES NOT = 100 DUE TO ROUNDING ERROR.

LOCATIONS IN 1986 SURVEY

A	В	С	D	
Q231A	Q231A	Q231A	Q205A	

T	1982	1983	1984	1985
1	NA	NA	NA	YES

WHAT TIME IS IT NOW?

SCO12B - MINUTE

SAS	DATASET	POSITION
	12	

FREQ	PERCENT	VALUE	MEANING
6	.1		NO RESPONSE
6	.1	В	OUT OF RANGE
1191	18.7	00	00
41	.6	01	01
52	.8	02	02
50	.8	03	03
48	.8	04	04
168	2.6	05	05
49	.8	06	06
60	.9	07	07
41	.6	08	08
32	.5	09	09
278	4.4	10	10
43	.7	11	11
46	.7	12	12
37	.6	13	13
39	.6	14	14
197	3.1	15	15
36	.6	16	16
41	.6	17	17

WHAT TIME IS IT NOW?

SCO12B - MINUTE

FREQ	PERCENT	VALUE	MEANING
40	.6	18	18
30	.5 3.5	19	19
220	3.5	20	20
37	.6	21	21
45	.7	22	22
37	.6	23	23
61	1.0	24	24
212	3.3	25	25
52	.8	26	26
59	.9	27	27
45	.9 .7	28	28
34	.5	29	29
445	7.0	30	30
54	.8	31	31
94	1.5	32	32
50	.8	33	33
47	.7	34	34
240	3.8	35	35
50	.8	36	36
62	1.0	37	37

WHAT TIME IS IT NOW?

SCO12B - MINUTE

FREQ	PERCENT	VALUE	MEANING
41	.6	38	38
44	.7	39	39
288	4.5	40	40
50	-8	41	41
80	1.3	42	42
67	1.1	43	43
54	.8	44	44
366	5.7	45	45
57	.9	46	46
68	1.1	47	47
54	.8	48	48
40	.6	49	49
271	4.3	50	50
38	.6	51	51
57	.9	52	52
58	.9	53	53
48	.9 .8	54	54
164	2.6	55	55
45	.7	56	56
43	.7	57	57
			(CONTINUED)

WHAT TIME IS IT NOW?

SCO12B - MINUTE

FREQ	PERCENT	VALUE	MEANING
48	-8	58	58
18	.3	59	59
6374	100.2	TOTALS	

PERCENT TOTAL DOES NOT = 100 DUE TO ROUNDING ERROR.

LOCATIONS IN 1986 SURVEY

	2007110110 111 1900 0011121				
A	В	C	D		
Q231B	Q231B	Q231B	Q205B		

1982	1983	1984	1985
NA	NA	NA	YES

SSN - WHAT IS YOUR SOCIAL SECURITY NUMBER?

RAW DATA

COLS	LENGTH
0035-0043	9

SAS	DATASET	POSITION
	13	

THIS IS A CONTINUOUS VARIABLE. RESPONSE CATEGORIES ARE TOO NUMEROUS FOR FREQUENCY REPORTING.

LOCATIONS IN 1986 SURVEY ITEM HISTORY

EDUATIONS IN 1900 SORVET				
T	Α	В	С	D
	Q 1	Q 1	Ql	Q 1

1982	1983	1984	1985
YES	YES	YES	YES

- WHAT IS YOUR MILITARY OCCUPATIONAL SPECIALTY (MOS)?

RAW DA	ATA
COLS	LENGTH
0044-0046	3

SAS	DATASET	POSITION
	14	

THIS IS A CONTINUOUS VARIABLE. RESPONSE CATEGORIES ARE TOO NUMEROUS FOR FREQUENCY REPORTING.

į		LOCATIONS I	N 1986 SUR	VEY
1	A	В	С	D
ı	Q 2	Q 2	Q 2	Q 2

	ITEM H	ISTORY		
1982	1983	1984	1985	ľ
NA	NA	NA	YES	

WHAT DAY AND TIME DID YOU ARRIVE AT THE RECEPTION STATION?

T766A - WHAT DAY DID YOU ARRIVE AT THE RECEPTION STATION?

RAW DA	ATA
COLS	LENGTH
0047-0048	

SAS	DATASET	POSITION
	1.5	

FREQ	PERCENT	VALUE	MEANING
81	1.3	•	NO RESPONSE
1		A	MULTIPLE RESPONSE ERROR
254	4.0	1	SUNDAY
1382	21.7	2	MONDAY
1157	18.2	3	TUESDAY
1072	16.8	4	WEDNESDAY
1211	19.0	5	THURSDAY
1003	15.7	6	FRIDAY
213	3.3	7	SATURDAY
6374	100.0	TOTALS	

LOCATIONS IN 1986 SURVEY

Α	В	С	D	
Q 3A	Q 3A	0 3A	0 3A	

	ITEM H	ISTORY		
 1982	1983	1984	1985	
NA	NA	NA	YES	

WHAT DAY AND TIME DID YOU ARRIVE AT THE RECEPTION STATION?

T766B - WHAT TIME (HOURS) DID YOU ARRIVE AT THE RECEPTION STATION?

RAW DATA

LENGTH
2

SAS	DATASET	POSITION
	16	

FREQ	PERCENT	VALUE	MEANING
153	2.4	•	NO RESPONSE
18	.3	Α	MULTIPLE RESPONSE ERROR
229	3.6	00	00
439	6.9	01	01
209	3.3	02	02
93	1.5	03	03
39	.6	04	04
25	. 4	05	05
64	1.0	06	06
26	-4	07	07
21	.3	08	08
30	.5	09	09
70	1.1	10	10
115	1.8	11	11
640	10.0	12	12
120	1.9	13	13
102	1.6	14	14
161	2.5	15	15
200	3.1	16	16
222	3.5	17	17

WHAT DAY AND TIME DID YOU ARRIVE AT THE RECEPTION STATION?

T766B - WHAT TIME (HOURS) DID YOU ARRIVE AT THE RECEPTION STATION?

FREQ	PERCENT	VALUE	MEANING
285	4.5	18	18
340	5.3	19	19
302	4.7	20	20
530	8.3	21	21
777	12.2	22	22
1164	18.3	23	23
6374	100.0	TOTALS	

| TEM HISTORY | 1982 | 1983 | 1984 | 1985 | NA | NA | YES

WHAT DAY AND TIME DID YOU ARRIVE AT THE RECEPTION STATION?

T766C - WHAT TIME (MINUTES) DID YOU ARRIVE AT THE RECEPTION STATION?

SAS	DATASET	POSITION
	17	

FREQ	PERCENT	VALUE	MEANING
1			NO RESPONSE
6	.1	В	OUT OF RANGE
1779	27.9	00	00
25	. 4	01	01
4	.1	02	02
8	.1	03	03
4	.1	04	04
91	1.4	05	05
	.1	06	06
9 3 6		07	07
6	.1	08	08
4	.1	09	09
147	2.3	10	10
14	.2	11	11
12	.2	12	12
3		13	13
10	.2	14	14
489	7.7	15	15
8	.1	16	16
5	.1	17	17
-			(CONTINUED)

WHAT DAY AND TIME DID YOU ARRIVE AT THE RECEPTION STATION?

T766C - WHAT TIME (MINUTES) DID YOU ARRIVE AT THE RECEPTION STATION?

FREQ	PERCENT	VALUE	MEANING
7	.1	18	18
4	. 1	19	19
104	1.6	20	20
9	.1	21	21
12	.2	22	22
10	.2	23	23
5	.1	24	24
44	.7	25	25
7	.1	26	26
7 3 2		27	27
2		28	28
2		29	29
2617	41.1	30	30
2		31	31
17	.3	32 33	32
28	.4	33	33
28 5	.1	34	34
90	1.4	35	35
9	. 1	36	36
9	.1	37	37
			(CONTINUED)

WHAT DAY AND TIME DID YOU ARRIVE AT THE RECEPTION STATION?

T766C - WHAT TIME (MINUTES) DID YOU ARRIVE AT THE RECEPTION STATION?

FREQ	PERCENT	VALUE	MEANING
5 5 86	.1	38	38
5	.1	39	39
86	1.3	40	40
2		41	41
6	.1	42	42
7	.1	43	43
2 6 7 9	.1	44	44
444	7.0	45	45
	.1	46	46
6 9 2 2	.1	47	47
2		48	48
2		49	49
89	1.4	50	50
ĺ		51	51
		52	52
3 9 8	.1	53	53
á	.1	54	54
50	.8	55	55
5	.1	56	56
5 2	• '	57	57
		וכ	(CONTINUED)

WHAT DAY AND TIME DID YOU ARRIVE AT THE RECEPTION STATION?

T766C - WHAT TIME (MINUTES) DID YOU ARRIVE AT THE RECEPTION STATION?

FREQ	PERCENT	VALUE	MEANING
1		58	58
9	.1	59	59
6374	99.5	TOTALS	

PERCENT TOTAL DOES NOT = 100 DUE TO ROUNDING ERROR.

LOCATIONS IN 1986 SURVEY

A B C D

Q 3C Q 3C Q 3C Q 3C

| TEM HISTORY | 1982 | 1983 | 1984 | 1985 | NA | NA | YES |

RACE - ARE YOU:

RAW DATA

COLS	LENGTH	SAS DATASET POSITION
0053-0054	2	18

FREQ	PERCENT	VALUE	MEANING
141	2.2	•	NO RESPONSE
4	.1	A	MULTIPLE RESPONSE ERROR
118	1.9	1	AMERICAN INDIAN OR ALASKAN NATIVE
118	1.9	2	ASIAN OR PACIFIC ISLANDER
1267	19.9	3	BLACK
4726	74.1	4	WHITE
6374	100.1	TOTALS	

PERCENT TOTAL DOES NOT = 100 DUE TO ROUNDING ERROR.

LOCATIONS IN 1986 SURVEY

_	20011110110 111 1300 00111121							
	A	В	С	D				
	Q 4	Q 4	Q 4	Q 4				

- 1	T	50	M	н	10	$T \cap$	DI
1		_	rı				R 1

1982	1983	1984	1985
CHN^	CHN^	CHN^	CHN^

HISPANIC - ARE YOU OF HISPANIC BACKGROUND?

RAW DATA

COLS	LENGTH
0055-0056	2

SAS	DATASET	POSITION
	19	

FREQ	PERCENT	VALUE	MEANING
121	1.9	•	NO RESPONSE
5788	90.8	0	NO
465	7.3	1	YES
6374	100.0	TOTALS	

LOCATIONS IN 1986 SURVEY

	LUCATIONS IN 1906 SURVET							
•	Α	В	С	D				
	Q 5	0 5	0 5	0 5				

1982	1983	1984	1985
CHN^	CHN^	CHN^	CHN^

RSEX - WHAT IS YOUR SEX?

RAW DATA

COLS	LENGTH	SAS DATASET POSITION
0057-0058	2	20

	FREQ	PERCENT	VALUE	MEANING
•	30	.5		NO RESPONSE
	5716	89.7	1	MALE
	628	9.9	2	FEMALE
•	6374	100.1	TOTALS	

PERCENT TOTAL DOES NOT = 100 DUE TO ROUNDING ERROR.

LOCATIONS IN 1986 SURVEY

A	В	С	D
Q 6	Q 6	Q 6	Q 6

1982	1983	1984	1985
YES	YES	YES	YES

- BASED ON WHAT YOU KNOW NOW, HOW SATISFIED DO YOU THINK YOU WILL BE WITH ARMY LIFE? PLEASE USE THE SCALE BELOW TO ANSWER THIS QUESTION.

RAW DATA

COLS	LENGTH
0059-0060	2

SAS	DATASET	POSITION
	21	

FREQ	PERCENT	VALUE	MEANING
107	1.7		NO RESPONSE
6	.1	A	MULTIPLE RESPONSE ERROR
936	14.7	1	VERY SATISFIED
1755	27.5	2	
1426	22.4	3	
1301	20.4	4	
468	7.3	5	
226	3.5	6	
149	2.3	7	VERY DISSATISFIED
6374	99.9	TOTALS	

PERCENT TOTAL DOES NOT = 100 DUE TO ROUNDING ERROR.

LOCATIONS IN 1986 SURVEY

	20071110110 11	1 ^	1 6
A		<u>ر</u>	U
0 7	0 7	0 7	0 7

| TEM HISTORY | 1982 | 1983 | 1984 | 1985 | YES | YES

RESTAY - WERE YOU LIVING IN THE U.S. OR A U.S. TERRITORY DURING YOUR TEENAGE YEARS?

RAW DATA

COLS	LENGTH
0061-0062	2

SAS	DATASET	POSITION
	22	

FREQ	PERCENT	VALUE	ME AN I NG
25	.4	•	NO RESPONSE
41	.6	L	INVALID SKIP
179	2.8	М	IMPLIED CONTINUATION
93	1.5	0	NO - GO TO QUESTION #12
6036	94.7	1	YES
6374	100.0	TOTALS	

LOCATIONS IN 1986 SURVEY

Α	В	С	D			
Q 8	Q 8	Q 8	Q 8			

1982	1983	1984	1985
NA	NA	NA	NA

STATETAY - IN WHICH STATE DID YOU SPEND YOUR TEENAGE YEARS? THIS COULD BE THE LOCATION OF YOUR PARENT'S HOUSE, ANOTHER RELATIVE'S HOUSE, OR THAT OF A GUARDIAN. IF YOU MOVED DURING YOUR TEENAGE YEARS, ANSWER FOR THE HOUSE WHERE YOU LIVED THE LONGEST TIME WHILE YOU WERE 16 TO 18 YEARS OLD.

RAW DATA

COLS	LENGTH
0063-0064	2

SAS	DATASET	POSITION
	23	

FREQ	PERCENT	VALUE	MEANING
93	1.5		VALID SKIP
56	.9	χ	MULTIPLE RESPONSE ERROR
430	6.7	Z	NO RESPONSE
219	3.4	AL	ALABAMA
12	.2	AK	ALASKA
46	.7	AZ	ARIZONA
140	2.2	AR	ARKANSAS
226	3.5	CA	CALIFORNIA
49	.8	CO	COLORADO
39	٠6	CT	CONNECTICUT
21	.3	DE	DELAWARE
6	.1	DC	DIST. OF COLUMBIA (DC)
142	2.2	FL	FLORIDA
152	2.4	GA	GEORGIA
33	.5	HI	HAWAII
52	.8	ID	IDAHO
300	4.7	11	ILLINOIS
198	3.1	I N	INDIANA
144	2.3	I A	IOWA
115	1.8	KS	KANSAS

(CONTINUED)

STATETAY - IN WHICH STATE DID YOU SPEND YOUR TEENAGE YEARS? THIS COULD BE THE LOCATION OF YOUR PARENT'S HOUSE, ANOTHER RELATIVE'S HOUSE, OR THAT OF A GUARDIAN. IF YOU MOVED DURING YOUR TEENAGE YEARS, ANSWER FOR THE HOUSE WHERE YOU LIVED THE LONGEST TIME WHILE YOU WERE 16 TO 18 YEARS OLD.

FREQ	PERCENT	VALUE	MEANING
152	2.4	KY	KENTUCKY
281	4.4	LA	LOUISIANA
38	.6	ME	MAINE
99	1.6	MD	MARYLAND
111	1.7	MA	MASSACHUSETTS
132	2.1	MI	MICHIGAN
180	2.8	MN	MINNESOTA
119	1.9	MS	MISSISSIPPI
163	2.6	MO	MISSOURI
45	.7	MT	MONTANA
69	1.1	NE	NEBRASKA
18	.3	NV	NEVADA
13	.2	NH	NEW HAMPSHIRE
69	1.1	NJ	NEW JERSEY
56	.9	NM	NEW MEXICO
214	3.4	NY	NEW YORK
93	1.5	NC	NORTH CAROLINA
42	.7	ND	NORTH DAKOTA
286	4.5	OH	OHIO
129	2.0	OK	OKLAHOMA

(CONTINUED)

STATETAY - IN WHICH STATE DID YOU SPEND YOUR TEENAGE YEARS? THIS COULD BE THE LOCATION OF YOUR PARENT'S HOUSE, ANOTHER RELATIVE'S HOUSE, OR THAT OF A GUARDIAN. IF YOU MOVED DURING YOUR TEENAGE YEARS, ANSWER FOR THE HOUSE WHERE YOU LIVED THE LONGEST TIME WHILE YOU WERE 16 TO 18 YEARS OLD.

FREQ	PERCENT	VALUE	MEANING
52	.8	OR	OREGON
300	4.7	PA	PENNSYLVANIA
24	.4	RI	RHODE ISLAND
130	2.0	SC	SOUTH CAROLINA
60	.9	SD	SOUTH DAKOTA
165	2.6	TN	TENNESSEE
289	4.5	TX	TEXAS
86	1.3	UT	UTAH
19	.3	VT	VERMONT
98	1.5	VA	VIRGINIA
80	1.3	WA	WASHINGTON
61	1.0	WV	WEST VIRGINIA
161	2.5	WI	WISCONSIN
10	. 2	WY	WYOMING
47	٠7	RQ	PUERTO RICO
5	.1	VQ	VIRGIN ISLANDS
1		AQ	AMERICAN SAMOA
3		GQ	GUAM
1		QQ	OTHER
6374	100.0	TOTALS	

	OCATIONS IN	1 1986 SUR	VEY	
Α	В	С	D	Т
Q 9	Q 9	Q 9	Q 9	-1

	ITEM HISTORY						
•	1982	1983	1984	1985	•		
	NA	NA	NA	NA			

STATEENL - IN WHAT STATE WERE YOU LIVING WHEN YOU SIGNED YOUR ENLISTMENT CONTRACT?

SAS DATASET POSITION 24

FREQ	PERCENT	VALUE	MEANING
93	1.5		VALID SKIP
31	.5	X	MULTIPLE RESPONSE ERROR
157	2.5	Z	NO RESPONSE
256	4.0	AL	ALABAMA
14	.2	AK	ALASKA
51	.8	AZ	ARIZONA
150	2.4	AR	ARKANSAS
243	3.8	CA	CALIFORNIA
54	.8	CO	COLORADO
39	.6	CT	CONNECTICUT
24	. 4	DE	DELAWARE
7	.1	DC	DIST. OF COLUMBIA (DC)
146	2.3	FL	FLORIDA
169	2.7	GA	GEORGIA
39	.6	HI	HAWAI!
49	٠8	ID	IDAHO
310	4.9	١L	ILLINOIS
221	3.5	IN	INDIANA
151	2.4	I A	IOWA
124	1.9	KS	KANSAS

(CONTINUED)

STATEENL - IN WHAT STATE WERE YOU LIVING WHEN YOU SIGNED YOUR ENLISTMENT CONTRACT?

FREQ	PERCENT	VALUE	MEANING
157	2.5	KY	KENTUCKY
293	4.6	LA	LOUISIANA
38	.6	ME	MAINE
117	1.8	MD	MARYLAND
116	1.8	MA	MASSACHUSETTS
127	2.0	MI	MICHIGAN
182	2.9	MN	MINNESOTA
119	1.9	MS	MISSISSIPPI
173	2.7	MO	MISSOURI
47	.7	MT	MONTANA
73	1.1	NE	NEBRASKA
17	.3	NV	NEVADA
13	.2	NH	NEW HAMPSHIRE
70	1.1	NJ	NEW JERSEY
49	.8	NM	NEW MEXICO
211	3.3	NY	NEW YORK
96	1.5	NC	NORTH CAROLINA
38	.6	ND	NORTH DAKOTA
288	4.5	OH	OH10
142	2.2	OK	OKLAHOMA

(CONTINUED)

STATEENL - IN WHAT STATE WERE YOU LIVING WHEN YOU SIGNED YOUR ENLISTMENT CONTRACT?

FREQ	PERCENT	VALUE	MEANING
56	.9	0R	OREGON
310	4.9	PA	PENNSYLVANIA
18	.3	RI	RHODE ISLAND
133	2.1	SC	SOUTH CAROLINA
66	1.0	SD	SOUTH DAKOTA
176	2.8	TN	TENNESSEE
303	4.8	TX	TEXAS
104	1.6	UT	UTAH
21	.3	VT	VERMONT
100	1.6	VA	VIRGINIA
86	1.3	WA	WASHINGTON
75	1.2	WV	WEST VIRGINIA
173	2.7	WI	WISCONSIN
7	.1	WY	WYOMING
45	.7	RQ	PUERTO RICO
2		νQ	VIRGIN ISLANDS
2		AQ	AMERICAN SAMOA
3		GQ	GUAM
6374	100.1	TOTALS	

PERCENT TOTAL DOES NOT = 100 DUE TO ROUNDING ERROR.

		ISTORY	
1982	1983	1984	1985
NA	NA	NA	NA

- WHAT IS THE ZIP CODE OF THE HOUSE WHERE YOU SPENT YOUR ZIP TEENAGE YEARS?

RAW DATA COLS LENGTH 0068-0072

SAS	DATASET	POSITION
	25	

THIS IS A CONTINUOUS VARIABLE. RESPONSE CATEGORIES ARE TOO NUMEROUS FOR FREQUENCY REPORTING.

LOCATIONS IN 1986 SURVEY C

D Q 11 Q 11 Q 11 0 11

ITEM HISTORY 1982 1983 | 1984 1985 NA NA CHN* CHN*

X667A - HAVE YOU EVER SERVED IN THE MILITARY BEFORE THIS ENLISTMENT?

RAW DATA

COLS	LENGTH	SAS DATASET POSITION
0073-0074	2	26

FREQ	PERCENT	VALUE	MEANING
44	• 7	•	NO RESPONSE
83	1.3	L	INVALID SKIP
8	.1	м	IMPLIED CONTINUATION
80	1.3	0	YES
6159	96.6	1	NO - GO TO QUESTION #13
6374	100.0	TOTALS	

LOCATIONS IN 1986 SURVEY

Α	В	С	D
Q 12A	Q 12A	Q 12A	Q 12A

____ITEM HISTORY

1982	1983	1984	1985
NA	NA	NA	CHN^

X667B - HAVE YOU EVER SERVED IN THE MILITARY BEFORE THIS ENLISTMENT? IF YES - HOW LONG DID YOU SERVE?

RAW DATA

COLS	LENGTH	SAS DATASET POSITION
0075-0076	2	27

FREQ	PERCENT	VALUE	MEANING
114	1.8	•	NO RESPONSE
6159	96.6	С	VALID SKIP
35	.5	0	180 DAYS OR MORE
66	1.0	1	179 DAYS OR LESS
6374	99.9	TOTALS	

PERCENT TOTAL DOES NOT = 100 DUE TO ROUNDING ERROR.

LOCATIONS IN 1986 SURVEY

	EDOM FORD THE FOOD CONTEN					
	A	В	С	D		
Q	2B	Q 12B	Q 12B	Q 12B		

1982	1983_	1984	1985
NA	NA	NA	CHN^

HAVE YOU EVER SERVED IN THE MILITARY BEFORE THIS ENLISTMENT?

IN WHICH BRANCH DID YOU SERVE?

X667C - ARMY (REGULAR ACTIVE DUTY)

RAW DATA
COLS | LENGTH |

0077-0078 2

SAS	DATASET	POSITION
	28	

FREQ	PERCENT	VALUE	MEANING
63	1.0		NO RESPONSE
6159	96.6	С	VALID SKIP
140	2.2	0	NOT MARKED
12	.2	1	MARKED
6374	100.0	TOTALS	

LOCATIONS IN 1986 SURVEY

A	В	С	D
Q 12C01	Q 12C01	Q 12C01	Q 12CO1

1982	1983	1984	1985
NA	NA	NA	CHN^

HAVE YOU EVER SERVED IN THE MILITARY BEFORE THIS ENLISTMENT?

IN WHICH BRANCH DID YOU SERVE?

X667D - ARMY RESERVE

RAW DATA

COLS	LENGTH
0079-0080	2

SAS	DATASET	POSITION
	29	

FREQ	PERCENT	VALUE	MEANING
63	1.0		NO RESPONSE
6159	96.6	C	VALID SKIP
113	1.8	0	NOT MARKED
39	.6	1	MARKED
6374	100.0	TOTALS	

LOCATIONS IN 1986 SURVEY

A	В	С	D	
Q 12CO2	Q 12CO2	Q 12CO2	Q 12CO2	

1982	1983	1984	1985
NA	NA	NA	CHN^

HAVE YOU EVER SERVED IN THE MILITARY BEFORE THIS ENLISTMENT?

IN WHICH BRANCH DID YOU SERVE?

X667E - ARMY NATIONAL GUARD

RAW DATA

COLS	LENGTH	SAS DATASET POSITION
0081-0082	2	30

FREQ	PERCENT	VALUE	MEANING
63	1.0		NO RESPONSE
6159	96.6	С	VALID SKIP
63	1.0	0	NOT MARKED
89	1.4	1	MARKED
6374	100.0	TOTALS	

LOCATIONS IN 1986 SURVEY

A	В	С	Đ	
Q 12C03	Q 12CO3	Q 12C03	Q 12C03	

1982	1983	1984	1985
NA	NA	NA	CHN^

HAVE YOU EVER SERVED IN THE MILITARY BEFORE THIS ENLISTMENT?

IN WHICH BRANCH DID YOU SERVE?

X667F - AIR FORCE (REGULAR ACTIVE DUTY)

RAW DATA

COLS	LENGTH
0083-0084	2

SAS	DATASET	POSITION
	31	

FREQ	PERCENT	VALUE	MEANING
63	1.0		NO RESPONSE
6159	96.6	С	VALID SKIP
151	2.4	0	NOT MARKED
1		1	MARKED
6374	100.0	TOTALS	

LOCATIONS IN 1986 SURVEY

A	В	C	D	
Q 12CO4	Q 12CO4	0 12004	Q 12CO4	

1982	1983	1984	84 1985	
NA	NA	NA	CHN^	

HAVE YOU EVER SERVED IN THE MILITARY BEFORE THIS ENLISTMENT?

IN WHICH BRANCH DID YOU SERVE?

X667G - AIR FORCE RESERVE

RAW DATA

COLS	LENGTH	SAS DATASET POSITION
0085-0086	2	32

FREQ	PERCENT	VALUE	MEANING
63	1.0	•	NO RESPONSE
6159	96.6	С	VALID SKIP
150	2.4	0	NOT MARKED
2		1	MARKED
6374	100.0	TOTALS	

LOCATIONS IN 1986 SURVEY

ECONTIONS IN 1900 CONTER							
Α	В	С	D				
Q 12C05	Q 12C05	Q 12C05	Q 12C05				

1982	1983	1984	1985	I
NA	NA	NA	CHN^	l

HAVE YOU EVER SERVED IN THE MILITARY BEFORE THIS ENLISTMENT?

IN WHICH BRANCH DID YOU SERVE?

X667H - AIR NATIONAL GUARD

RAW DATA
COLS LENGTH
0087-0088 2

SAS DATASET POSITION
33

FREQ	PERCENT	VALUE	MEANING
63	1.0	•	NO RESPONSE
6159	96.6	С	VALID SKIP
151	2.4	0	NOT MARKED
1		1	MARKED
6374	100.0	TOTALS	

HAVE YOU EVER SERVED IN THE MILITARY BEFORE THIS ENLISTMENT?

IN WHICH BRANCH DID YOU SERVE?

X6671 - NAVY (REGULAR ACTIVE DUTY)

RAW DATA

| COLS | LENGTH |
| 0089-0090 | 2

SAS	DATASET	POSITION
	34	

FREQ	PERCENT	VALUE	MEANING
63	1.0	•	NO RESPONSE
6159	96.6	С	VALID SKIP
150	2.4	0	NOT MARKED
2		1	MARKED
6374	100.0	TOTALS	

LOCATIONS IN 1986 SURVEY

Α	В	С	D	
Q 12CO7	Q 12CO7	Q 12CO7	Q 12CO7	

٦	1982	1983	1984	1985
	NA	NA	NA	CHN^

HAVE YOU EVER SERVED IN THE MILITARY BEFORE THIS ENLISTMENT?

IN WHICH BRANCH DID YOU SERVE?

X667J - NAVY RESERVE

RAW DATA

COLS	LENGTH
0091-0092	2

SAS	DATASET	POSITION
	35	

FREQ	PERCENT	VALUE	MEANING
63	1.0	•	NO RESPONSE
6159	96.6	С	VALID SKIP
150	2.4	0	NOT MARKED
2		1	MARKED
6374	100.0	TOTALS	

LOCATIONS IN 1986 SURVEY

A	В	C	D
Q 12CO8	Q 12C08	Q 12C08	Q 12CO8

٦	1982	1983	1984	1985
	NA	NA	NA	CHN^

HAVE YOU EVER SERVED IN THE MILITARY BEFORE THIS ENLISTMENT?

IN WHICH BRANCH DID YOU SERVE?

X667K - MARINE CORPS (REGULAR ACTIVE DUTY)

RAW DATA
| COLS | LENGTH | 0093-0094 | 2

SAS	DATASET	POSITION
	24	

FREQ	PERCENT	VALUE	MEANING
63	1.0	•	NO RESPONSE
6159	96.6	С	VALID SKIP
149	2.3	0	NOT MARKED
3		1	MARKED
6374	99.9	TOTALS	

PERCENT TOTAL DOES NOT = 100 DUE TO ROUNDING ERROR.

LOCATIONS IN 1986 SURVEY

A	В	С	D	
Q 12CO9	Q 12C09	Q 12C09	Q 12CO9	

1982	1983	1984	1985
NA	NA	NA	CHN^

HAVE YOU EVER SERVED IN THE MILITARY BEFORE THIS ENLISTMENT?

IN WHICH BRANCH DID YOU SERVE?

X667L - MARINE CORPS RESERVE

RAW DATA

COLS	LENGTH	SAS DATASET POSITION
0095-0096	2	37

FREQ	PERCENT	VALUE	MEANING
63	1.0	•	NO RESPONSE
6159	96.6	С	VALID SKIP
149	2.3	0	NOT MARKED
3		1	MARKED
6374	99.9	TOTALS	

PERCENT TOTAL DOES NOT = 100 DUE TO ROUNDING ERROR.

LOCATIONS IN 1986 SURVEY

200/11/0/10 1/1 1/200 00/1/21					
T	A B		C	D	
ľ	Q 12C10	Q 12C10	Q 12C10	Q 12C10	

ITEM HISTORY 1983 | 1984 | 1985 1982

HAVE YOU EVER SERVED IN THE MILITARY BEFORE THIS ENLISTMENT?

IN WHICH BRANCH DID YOU SERVE?

X667M - COAST GUARD

SAS	DATASET	POSITION
	38	

FREQ	PERCENT	VALUE	MEANING
63	1.0	•	NO RESPONSE
6159	96.6	C	VALID SKIP
152	2.4	0	NOT MARKED
6374	100.0	TOTALS	

LOCATIONS IN 1986 SURVEY

A	В	Ċ	D	
Q 12C11	Q 12C11	Q 12C11	Q 12C11	

| TEM HISTORY | 1982 | 1983 | 1984 | 1985 | NA | NA | CHN^

T769 - WHAT ARMY COMPONENT ARE YOU ENTERING?

RAW DATA

COLS	LENGTH	SAS DATASET POSITION
0099-0100	2	39

FREQ	PERCENT	VALUE	MEANING
13	.2	•	NO RESPONSE
2719	42.7	2	U.S. ARMY RESERVE
3642	57.1	3	ARMY NATIONAL GUARD
6374	100.0	TOTALS	

LOCATIONS IN 1986 SURVEY

1982	1983	1985	
NA	NA	NA	YES

Y122A - AFTER YOU HAVE COMPLETED TRAINING, WILL YOU BE REQUIRED TO ATTEND MONTHLY DRILLS?

RAW DA	ATA
	LENGTH
0101-0102	2

SAS	DATASET	POS	ITI	ON
	40			

FREQ	PERCENT	VALUE	MEANING
45	.7	•	NO RESPONSE
530	8.3	L	INVALID SKIP
3		M	IMPLIED CONTINUATION
5749	90.2	1	YES - GO TO QUESTION #15
47	.7	2	NO
6374	99.9	TOTALS	

PERCENT TOTAL DOES NOT = 100 DUE TO ROUNDING ERROR.

LOCATIONS IN 1986 SURVEY

Α	В	С	D
			Q 14A

1982	1983	1984	1985
NA	NA	NA	NA

AFTER YOU HAVE COMPLETED TRAINING, WILL YOU BE REQUIRED TO ATTEND MONTHLY DRILLS?

Y122B - NO - WHY?

RAW DATA

COLS	LENGTH
0103-0104	2

SAS	DATASET	POSITION
	41	

FREQ	PERCENT	VALUE	MEANING
58 5749	.9 90.2	Ċ	NO RESPONSE VALID SKIP
275	4.3	ĭ	BECAUSE I AM A MEMBER OF THE INDIVIDUAL
292	4.6	2	READY RESERVE BECAUSE I AM A MEMBER OF THE INACTIVE NATIONAL GUARD
6374	100.0	TOTALS	

LOCATIONS IN 1986 SURVEY

A

1982	1983	1984	1985
NA	NA	NA	NA

T524 - WHEN DID YOU FIRST START THINKING ABOUT ENLISTING IN THE ARMY?

RAW DA	ATA
COLS	LENGTH
0105-0106	2

SAS	DATASET	POSITION
	42	

FREQ	PERCENT	VALUE	MEANING
32	.5	•	NO RESPONSE
1		Α	MULTIPLE RESPONSE ERROR
162	2.5	1	IN THE LAST MONTH
602	9.4	2	2 TO 3 MONTHS AGO
1331	20.9	3	4 TO 6 MONTHS AGO
1804	28.3	4	7 TO 12 MONTHS AGO
1313	20.6	5	1 TO 2 YEARS AGO
426	6.7	6	2 TO 3 YEARS AGO
205	3.2	7	3 TO 4 YEARS AGO
498	7.8	8	MORE THAN 4 YEARS AGO
6374	99.9	TOTALS	

PERCENT TOTAL DOES NOT = 100 DUE TO ROUNDING ERROR.

LOCATIONS IN 1986 SURVEY

T A	В	T C	D
Q 14	Q 14	Q 14	Q 15

		ITEM H	ISTORY		
7	1982	1983	1984	1985	Ī
	NA	NA	NA	YES	l

TO25 - HOW DID YOU HAVE YOUR FIRST CONTACT WITH AN ARMY RECRUITER?

RAW DATA

COLS	LENGTH
0107-0108	2

SAS	DATASET	POSITION
	43	

FREQ	PERCENT	VALUE	MEANING
77	1.2		NO RESPONSE
2		A	MULTIPLE RESPONSE ERROR
301	4.7	1	I CONTACTED AN ARMY RECRUITER ON THE ADVICE
	1.00		OF ANOTHER SERVICE RECRUITER.
2419	38.0	2	I CONTACTED AN ARMY RECRUITER FIRST.
1556	24.4	3	AN ARMY RECRUITER CONTACTED ME FIRST.
967	15.2	4	I WAS WITH A FRIEND WITH WHOM A RECRUITER
			WAS MEETING.
1052	16.5	5	I CONTACTED AN ARMY RECRUITER THROUGH A U.S.
	10000	(a)	ARMY RESERVE OR NATIONAL GUARD UNIT OR
3855			MEMBER.
6374	100.0	TOTALS	

LOCATIONS IN 1986 SURVEY

1	Α	В	C	D
	Q 15	Q 15	Q 15	Q 16

1982	1983	1984	1985
NA	YES	NA	YES

TO26 - UNDER WHAT CIRCUMSTANCES DID YOU FIRST TALK WITH AN ARMY RECRUITER?

SAS	DATASET	POSITION
	44	

FREQ	PERCENT	VALUE	MEANING
31	.5	•	NO RESPONSE
20	.3	Α	MULTIPLE RESPONSE ERROR
2582	40.5	1	TALKED BY PHONE
1573	24.7	2	TALKED AT A RECRUITING STATION
49	.8	3	TALKED AT A JOB FAIR
1221	19.2	4	TALKED AT SCHOOL
342	5.4	5	TALKED AT AN ARMY RESERVE UNIT
556	8.7	6	OTHER
6374	100.1	TOTALS	

PERCENT TOTAL DOES NOT = 100 DUE TO ROUNDING ERROR.

LOCATIONS IN 1986 SURVEY

4 1 5 1 5 1 5					
A	В	C	U		
Q 16	Q 16	Q 16	Q 17		

| TEM HISTORY | 1982 | 1983 | 1984 | 1985 | | NA YES NA YES

TOO2 - HOW IMPORTANT WERE THE FOLLOWING IN YOUR DECISION TO TALK TO AN ARMY RECRUITER?

INFORMATION FROM A JOB FAIR

RAW DATA

COLS	LENGTH	
0111-0112	2	

SAS	DATASET	POSITION
	45	

FREQ	PERCENT	VALUE	MEANING
331	5.2		NO RESPONSE
17	.3	A	MULTIPLE RESPONSE ERROR
4043	63.4	1	DOES NOT APPLY; EVENT DID NOT OCCUR
544	8.5	2	EVENT OCCURRED BUT NOT AT ALL IMPORTANT
544 737	11.6	3	SOMEWHAT IMPORTANT
541	8.5	4	VERY IMPORTANT
161	2.5	5	I WOULD NOT HAVE TALKED TO AN ARMY RECRUITER
		(62)	EXCEPT FOR THIS REASON
6374	100.0	TOTALS	

LOCATIONS IN 1986 SURVEY

A	В	С	D	
Q 17	Q 17	Q 17	Q 18	_

CAR	I I EM HI	SIUKT	
82	1983	1984	1985

T003 - HOW IMPORTANT WERE THE FOLLOWING IN YOUR DECISION TO TALK TO AN ARMY RECRUITER?

A FRIEND OF MINE ENLISTED

RAW DATA

COLS		LENGTH	i i	S
0113-01	14	2		

SAS	DATASET	POSITION
	46	

FREQ	PERCENT	VALUE	MEANING
268	4.2		NO RESPONSE
32	.5	A	MULTIPLE RESPONSE ERROR
2581	40.5	1	DOES NOT APPLY; EVENT DID NOT OCCUR
1353	21.2	2	EVENT OCCURRED BUT NOT AT ALL IMPORTANT
1093	17.1	3	SOMEWHAT IMPORTANT
632	9.9	4	VERY IMPORTANT
415	6.5	5	I WOULD NOT HAVE TALKED TO AN ARMY RECRUITER
			EXCEPT FOR THIS REASON
6374	99.9	TOTALS	

PERCENT TOTAL DOES NOT = 100 DUE TO ROUNDING ERROR.

LOCATIONS IN 1986 SURVEY ITEM HISTORY

Α	В	С	D
Q 18	Q 18	Q 18	Q 19

1982	1983	1984	1985
NA	YES*	NA	NA

T004 - HOW IMPORTANT WERE THE FOLLOWING IN YOUR DECISION TO TALK TO AN ARMY RECRUITER?

> INFORMATION FROM A RECRUITER AIDE. A RECRUITER AIDE IS AN ARMY SOLDIER WHO RETURNS TO HIS HOMETOWN AND SCHOOL AFTER TRAINING TO HELP THE ARMY RECRUITER CONTACT PEOPLE WHO MIGHT WANT TO ENLIST.

RAW DA	ATA	
COLS	LENGTH	Ts
0115-0116	2	

SAS	DATASET	POSITION
	47	

FREQ	PERCENT	VALUE	MEANING
311	4.9		NO RESPONSE
9	1	A	MULTIPLE RESPONSE ERROR
4290	67.3	1	DOES NOT APPLY; EVENT DID NOT OCCUR
617	9.7	2	EVENT OCCURRED BUT NOT AT ALL IMPORTANT
597	9.4	3	SOMEWHAT IMPORTANT
417	6.5	4	VERY IMPORTANT
133	2.1	5	I WOULD NOT HAVE TALKED TO AN ARMY RECRUITER
			EXCEPT FOR THIS REASON
6374	100.0	TOTALS	

LOCATIONS IN 1986 SURVEY

Α	В	C	D
Q 19	Q 19	Q 19	Q 20

ITEM HISTORY____

1982	1983	1984	1985
NA	YES*	NA	NA

TOO5 - HOW IMPORTANT WERE THE FOLLOWING IN YOUR DECISION TO TALK TO AN ARMY RECRUITER?

A RECRUITER FROM ANOTHER SERVICE SUGGESTED IT

RAW DATA

| COLS | LENGTH |
| 0117-0118 | 2

SAS	DATASET	POS	ITI	01
	48			

FREQ	PERCENT	VALUE	MEANING
333	5.2		NO RESPONSE
9	.1	Α	MULTIPLE RESPONSE ERROR
5151	80.8	. 1	DOES NOT APPLY; EVENT DID NOT OCCUR
384	6.0	2	EVENT OCCURRED BUT NOT AT ALL IMPORTANT
242	3.8	3	SOMEWHAT IMPORTANT
147	2.3	4	VERY IMPORTANT
108	1.7	5	I WOULD NOT HAVE TALKED TO AN ARMY RECRUITER
			EXCEPT FOR THIS REASON
6374	99.9	TOTALS	

PERCENT TOTAL DOES NOT = 100 DUE TO ROUNDING ERROR.

Α	В	C	D
Q 20	Q 20	Q 20	Q 21

ITEM HISTORY					
1982	1983	1984	1985		
NA	YES*	NA	NA		

- HOW IMPORTANT WERE THE FOLLOWING IN YOUR DECISION TO TALK TO AN ARMY RECRUITER?

A COUNSELOR AT A STATE EMPLOYMENT OFFICE SUGGESTED IT

	RAW DA	ATA
Ī	COLS	LENGTH
	0119-0120	2

SAS	DATASET	POSITION
	49	

FREQ	PERCENT	VALUE	MEANING
339	5.3		NO RESPONSE
1		A	MULTIPLE RESPONSE ERROR
5618	88.1	1	DOES NOT APPLY; EVENT DID NOT OCCUR
166	2.6	2	EVENT OCCURRED BUT NOT AT ALL IMPORTANT
130	2.0	3	SOMEWHAT IMPORTANT
73	1.1	4	VERY IMPORTANT
47	.7	5	I WOULD NOT HAVE TALKED TO AN ARMY RECRUITER
			EXCEPT FOR THIS REASON
6374	99.8	TOTALS	

PERCENT TOTAL DOES NOT = 100 DUE TO ROUNDING ERROR.

		ISTURT	
1982	1983	1984	1985
NA	NA	NA	NA

T008 - HOW IMPORTANT WERE THE FOLLOWING IN YOUR DECISION TO TALK TO AN ARMY RECRUITER?

A POLICEMAN/JUDGE/PROBATION OFFICER SUGGESTED IT

RAW DATA

COLS	LENGTH
0121-0122	2

SAS	DATASET	POSITION
	50	

FREQ	PERCENT	VALUE	MEANING
326	5.1		NO RESPONSE
5	. 1	Α	MULTIPLE RESPONSE ERROR
5704	89.5	1	DOES NOT APPLY; EVENT DID NOT OCCUR
106	1.7	2	EVENT OCCURRED BUT NOT AT ALL IMPORTANT
110	1.7	3	SOMEWHAT IMPORTANT
78	1.2	4	VERY IMPORTANT
45	٠7	5	I WOULD NOT HAVE TALKED TO AN ARMY RECRUITER
			EXCEPT FOR THIS REASON
6374	100.0	TOTALS	

Α	В	С	D
Q 22	Q 22	Q 22	Q 23

	ITEM H	ISTORY	
1982	1983	1984	1985
NA	NA	NA	NA

T009 - HOW IMPORTANT WERE THE FOLLOWING IN YOUR DECISION TO TALK TO AN ARMY RECRUITER?

INFORMATION POSTED AT STATE EMPLOYMENT OFFICE

RAW DATA

COLS	LENGTH
0123-0124	2

SAS	DATASET	POSITION
	51	

FREQ	PERCENT	VALUE	MEANING
353	5.5	•	NO RESPONSE
10	. 2	Α	MULTIPLE RESPONSE ERROR
5391	84.6	1	DOES NOT APPLY; EVENT DID NOT OCCUR
313	4.9	2	EVENT OCCURRED BUT NOT AT ALL IMPORTANT
192	3.0	3	SOMEWHAT IMPORTANT
76	1.2	4	VERY IMPORTANT
39	.6	5	I WOULD NOT HAVE TALKED TO AN ARMY RECRUITER
			EXCEPT FOR THIS REASON
6374	100.0	TOTALS	

LOCATIONS IN 1986 SURVEY

Α	В	С	D
0 23	0 23	0 23	0 24

1982	1983	1984	1985
NA	YES*	NA	NA

TO 10 - HOW IMPORTANT WERE THE FOLLOWING IN YOUR DECISION TO TALK TO AN ARMY RECRUITER?

INFORMATION IN AN ARMY AD ON THE RADIO

RAW DATA

COLS	LENGTH
0125-0126	2

SAS	DATASET	POSITION
	52	

FREQ	PERCENT	VALUE	MEANING
344	5.4		NO RESPONSE
10	.2	A	MULTIPLE RESPONSE ERROR
2986	46.8	1	DOES NOT APPLY; EVENT DID NOT OCCUR
1704	26.7	2	EVENT OCCURRED BUT NOT AT ALL IMPORTANT
1014	15.9	3	SOMEWHAT IMPORTANT
248	3.9	4	VERY IMPORTANT
68	1.1	5	I WOULD NOT HAVE TALKED TO AN ARMY RECRUITER
			EXCEPT FOR THIS REASON
6374	100.0	TOTALS	

LOCATIONS IN 1986 SURVEY

Α	В	С	D
Q 24	Q 24	Q 24	Q 25

1982	1983	1984	1985
NA	YES*	YES*	NA

- HOW IMPORTANT WERE THE FOLLOWING IN YOUR DECISION TO TALK TO AN ARMY RECRUITER?

INFORMATION IN AN ARMY AD ON TV

RAW DATA

COLS	LENGTH
0127-0128	2

SAS	DATASET	POSI	TI	ON
	53			

FREQ	PERCENT	VALUE	MEANING
313	4.9		NO RESPONSE
13	.2	A	MULTIPLE RESPONSE ERROR
2211	34.7	1	DOES NOT APPLY; EVENT DID NOT OCCUR
1917	30.1	2	EVENT OCCURRED BUT NOT AT ALL IMPORTANT
1406	22.1	3	SOMEWHAT IMPORTANT
415	6.5	4	VERY IMPORTANT
99	1.6	5	I WOULD NOT HAVE TALKED TO AN ARMY RECRUITER
1000			EXCEPT FOR THIS REASON
6374	100.1	TOTALS	

PERCENT TOTAL DOES NOT = 100 DUE TO ROUNDING ERROR.

LOCATIONS IN 1986 SURVEY

A	В	С	D
Q 25	Q 25	Q 25	Q 26

| TEM HISTORY | 1982 | 1983 | 1984 | 1985 | NA | YES* | YES* | NA

- HOW IMPORTANT WERE THE FOLLOWING IN YOUR DECISION TO T012 TALK TO AN ARMY RECRUITER?

INFORMATION IN AN ARMY AD IN A MAGAZINE

RAW DATA

COLS	LENGTH
0129-0130	2
0129-0130	

SAS	DATASET	POSITION
	54	

FREQ	PERCENT	VALUE	MEANING
384	6.0		NO RESPONSE
9	.1	Α	MULTIPLE RESPONSE ERROR
2424	38.0	1	DOES NOT APPLY; EVENT DID NOT OCCUR
1894	29.7	2	EVENT OCCURRED BUT NOT AT ALL IMPORTANT
1201	18.8	3	SOMEWHAT IMPORTANT
372	5.8	4	VERY IMPORTANT
90	1.4	5	I WOULD NOT HAVE TALKED TO AN ARMY RECRUITER
			EXCEPT FOR THIS REASON
6374	99.8	TOTALS	

PERCENT TOTAL DOES NOT = 100 DUE TO ROUNDING ERROR.

	L0	CATIONS II	N 1986 SURV	/EY		ITEM H	ISTORY	
1	Α	В	С	D	1982	1983	1984	Γ
	Q 26	Q 26	Q 26	Q 27	NA	YES*	YES*	Ī

1982	1983	1984	1985
NA	YES*	YES*	NA

TO13 - HOW IMPORTANT WERE THE FOLLOWING IN YOUR DECISION TO TALK TO AN ARMY RECRUITER?

INFORMATION POSTED AT SCHOOL

RAW DATA

COLS | LENGTH

0131-0132 | 2

SAS	DATASET	POSITION
	55	

FREQ	PERCENT	VALUE	MEANING
501	7.9		NO RESPONSE
13	.2	A	MULTIPLE RESPONSE ERROR
2647	41.5	1	DOES NOT APPLY; EVENT DID NOT OCCUR
1513	23.7	2	EVENT OCCURRED BUT NOT AT ALL IMPORTANT
1072	16.8	3	SOMEWHAT IMPORTANT
462	7.2	4	VERY IMPORTANT
166	2.6	5	I WOULD NOT HAVE TALKED TO AN ARMY RECRUITER
	63.00	50	EXCEPT FOR THIS REASON
6374	99.9	TOTALS	

PERCENT TOTAL DOES NOT = 100 DUE TO ROUNDING ERROR.

 | TEM HISTORY | 1982 | 1983 | 1984 | 1985 | | NA | YES* | YES* | NA

TO14 - HOW IMPORTANT WERE THE FOLLOWING IN YOUR DECISION TO TALK TO AN ARMY RECRUITER?

INFORMATION I RECEIVED IN THE MAIL AFTER I SENT A CARD OR CALLED A TOLL-FREE NUMBER IN RESPONSE TO AN ARMY AD

RAW DATA

COLS	LENGTH
0133-0134	2

SAS	DATASET	POSITION
-	56	

FREQ	PERCENT	VALUE	MEANING
312	4.9		NO RESPONSE
12	.2	Α	MULTIPLE RESPONSE ERROR
3655	57.3	1	DOES NOT APPLY; EVENT DID NOT OCCUR
828	13.0	2	EVENT OCCURRED BUT NOT AT ALL IMPORTANT
857	13.4	3	SOMEWHAT IMPORTANT
530	8.3	4	VERY IMPORTANT
180	2.8	5	I WOULD NOT HAVE TALKED TO AN ARMY RECRUITER
			EXCEPT FOR THIS REASON
6374	99.9	TOTALS	

PERCENT TOTAL DOES NOT = 100 DUE TO ROUNDING ERROR.

LOCATIONS IN 1986 SURVEY

		, , , , , , , , , , , , , , , , ,	
Α	В	С	D
Q 28	Q 28	Q 28	Q 29

1982	1983	1984	1985
NA	YES*	YES*	NA

- HOW IMPORTANT WERE THE FOLLOWING IN YOUR DECISION TO T015 TALK TO AN ARMY RECRUITER?

> INFORMATION I RECEIVED IN THE MAIL FROM THE ARMY (WHICH I HAD NOT REQUESTED)

RAW DATA

COLS	LENGTH	SAS DATASET POSITION
0135-0136	2	57

FREQ	PERCENT	VALUE	MEANING
338	5.3	•	NO RESPONSE
10	.2	Α	MULTIPLE RESPONSE ERROR
3395	53.3	1	DOES NOT APPLY; EVENT DID NOT OCCUR
1331	20.9	2	EVENT OCCURRED BUT NOT AT ALL IMPORTANT
825	12.9	3	SOMEWHAT IMPORTANT
337	5.3	4	VERY IMPORTANT
138	2.2	5	I WOULD NOT HAVE TALKED TO AN ARMY RECRUITER
			EXCEPT FOR THIS REASON
6374	100.1	TOTALS	

PERCENT TOTAL DOES NOT = 100 DUE TO ROUNDING ERROR.

LOCATIONS IN 1986 SURVEY

	00		· · · · · · · · · · · · · · · · · · ·
Α	В	C	D
Q 29	Q 29	Q 29	Q 30

ITEM HISTORY 1982 NA 1983 | 1984 1985 YES* YES*

TO16 - HOW IMPORTANT WERE THE FOLLOWING IN YOUR DECISION TO TALK TO AN ARMY RECRUITER?

RECRUITER CONTACTED ME AND SOLD ME ON THE IDEA

RAW DATA

COLS	LENGTH	SAS DATASET POSITION
0137-0138	2	58

FREQ	PERCENT	VALUE	MEANING
356	5.6	•	NO RESPONSE
9	.1	Α	MULTIPLE RESPONSE ERROR
3003	47.1	1	DOES NOT APPLY; EVENT DID NOT OCCUR
707	11.1	2	EVENT OCCURRED BUT NOT AT ALL IMPORTANT
944	14.8	3	SOMEWHAT IMPORTANT
961	15.1	4	VERY IMPORTANT
394	6.2	5	I WOULD NOT HAVE TALKED TO AN ARMY RECRUITER
			EXCEPT FOR THIS REASON
6374	100.0	TOTALS	**************************************

LOCATIONS IN 1986 SURVEY

T	. A	В	С	D	
1	Q 30	Q 30	Q 30	६ 31	

| TEM HISTORY | 1982 | 1983 | 1984 | 1985 | NA | YES* | YES* | NA

TO17 - HOW IMPORTANT WERE THE FOLLOWING IN YOUR DECISION TO TALK TO AN ARMY RECRUITER?

WHEN I APPLIED FOR A CIVILIAN JOB, THEY SAID I NEEDED MORE EXPERIENCE OR TRAINING

RAW DATA

COLS	LENGTH
0139-0140	2

SAS	DATASET	POS	TION
	59		

FREQ	PERCENT	VALUE	MEANING
321	5.0		NO RESPONSE
5	.1	A	MULTIPLE RESPONSE ERROR
5043	79.1	1	DOES NOT APPLY; EVENT DID NOT OCCUR
248	3.9	2	EVENT OCCURRED BUT NOT AT ALL IMPORTANT
298	4.7	3	SOMEWHAT IMPORTANT
345	5.4	4	VERY IMPORTANT
114	1.8	5	I WOULD NOT HAVE TALKED TO AN ARMY RECRUITER
			EXCEPT FOR THIS REASON
6374	100.0	TOTALS	

LOCAT	PINS	LN	1086	SURVE	V

A	В	C	D
0 31	0 31	0 31	0 32

ITEM HISTORY

1982	1983	1984	1985
NA	YES*	YES*	NA

T525 - WHEN DID YOU DEFINITELY DECIDE TO APPLY FOR ENLISTMENT IN THE ARMY?

RAW DATA			
COLS LENGTH			
0141-0142	2		

SAS	DATASET	POSITION
	60	

FREQ	PERCENT	VALUE	MEANING
47	• 7	•	NO RESPONSE
2		Α	MULTIPLE RESPONSE ERROR
534	8.4	1	IN THE LAST MONTH
1273	20.0	2	2 TO 3 MONTHS AGO
1875	29.4	3	4 TO 6 MONTHS AGO
1848	29.0	4	7 TO 12 MONTHS AGO
553	8.7	5	1 TO 2 YEARS AGO
84	1.3	6	2 TO 3 YEARS AGO
44	•7	7	3 TO 4 YEARS AGO
114	1.8	8	MORE THAN 4 YEARS AGO
6374	100.0	TOTALS	

LOCATIONS IN 1986 SURVEY

A	В	С	D	
Q 32	Q 32	Q 32	Q 33	

| TEM HISTORY | 1982 | 1983 | 1984 | 1985 | NA | NA | YES |

TO69 - IN THE NEXT SERIES OF QUESTIONS, USE THE FOLLOWING SCALE TO RATE HOW IMPORTANT EACH OF THE REASONS LISTED BELOW WAS IN YOUR DECISION TO ENLIST:

I ENLISTED BECAUSE I WAS UNEMPLOYED AND COULDN'T FIND A JOB.

RAW DATA

COLS	LENGTH	SAS DATASET POSITION
0143-0144	2	61

FREQ	PERCENT	VALUE	MEANING
183	2.9		NO RESPONSE
4	.1	A	MULTIPLE RESPONSE ERROR
4253	66.7	1	NOT AT ALL IMPORTANT
1209	19.0	2	SOMEWHAT IMPORTANT
488	7.7	3	VERY IMPORTANT
237	3.7	4	I WOULD NOT HAVE ENLISTED EXCEPT FOR THI
	110000		REASON
6374	100.1	TOTALS	

PERCENT TOTAL DOES NOT = 100 DUE TO ROUNDING FRROR.

LOCATIONS IN 1986 SURVEY

Α	В	С	D
Q 33	Q 33	Q 33	Q 34

T	1982	1983	1984	1985
ľ	YES	YES	YES	YES

TO71 - IN THE NEXT SERIES OF QUESTIONS, USE THE FOLLOWING SCALE TO RATE HOW IMPORTANT EACH OF THE REASONS LISTED BELOW WAS IN YOUR DECISION TO ENLIST:

I ENLISTED BECAUSE THE MILITARY WILL GIVE ME A CHANCE TO BETTER MYSELF IN LIFE.

RAW DA	ATA
COLS	LENGTH
0145-0146	2

SAS	DATASET	POSIT	ION
	62		

FREQ	PERCENT	VALUE	MEANING
140	2.2		NO RESPONSE
12	.2	A	MULTIPLE RESPONSE ERROR
411	6.4	1	NOT AT ALL IMPORTANT
1619	25.4	2	SOMEWHAT IMPORTANT
3402	53.4	3	VERY IMPORTANT
790	12.4	4	I WOULD NOT HAVE ENLISTED EXCEPT FOR THIS
			REASON
6374	100.0	TOTALS	

	LOCATIONS IN	1 1900 301	V L I
A	В	C	D
Q 35	Q 35	Q 35	Q 35

	ITEM H	ISTORY	
1982	1983	1984	1985
YES	YES	YES	YES

- IN THE NEXT SERIES OF QUESTIONS, USE THE FOLLOWING SCALE TO RATE HOW IMPORTANT EACH OF THE REASONS LISTED BELOW WAS IN YOUR DECISION TO ENLIST:

I ENLISTED BECAUSE I WANT TO SERVE MY COUNTRY.

RAW DA	ATA
COLS	LENGTH
0147-0148	2

SAS	DATASET	POSITION
	63	

FREQ	PERCENT	VALUE	MEANING
195	3.1		NO RESPONSE
6	.1	Α	MULTIPLE RESPONSE ERROR
476	7.5	1	NOT AT ALL IMPORTANT
2204	34.6	2	SOMEWHAT IMPORTANT
2921	45.8	3	VERY IMPORTANT
572	9.0	4	I WOULD NOT HAVE ENLISTED EXCEPT FOR THIS REASON
6374	100.1	TOTALS	

PERCENT TOTAL DOES NOT = 100 DUE TO ROUNDING ERROR.

| TEM HISTORY | 1982 | 1983 | 1984 | 1985 | YES | YES

TO76 - IN THE NEXT SERIES OF QUESTIONS, USE THE FOLLOWING SCALE TO RATE HOW IMPORTANT EACH OF THE REASONS LISTED BELOW WAS IN YOUR DECISION TO ENLIST:

I ENLISTED BECAUSE IT IS A FAMILY TRADITION TO SERVE.

RAW DATA

COLS | LENGTH

0149-0150 | 2

SAS	DATASET	POSITION
	64	

FREQ	PERCENT	VALUE	MEANING
207	3.2	•	NO RESPONSE
5	.1	A i	MULTIPLE RESPONSE ERROR
4077	64.0	1	NOT AT ALL IMPORTANT
1322	20.7	2	SOMEWHAT IMPORTANT
590	9.3	3	VERY IMPORTANT
173	2.7	4	I WOULD NOT HAVE ENLISTED EXCEPT FOR THIS
			REASON
6374	100.0	TOTALS	

LOCATIONS IN 1986 SURVEY

		JAN 1 0 110 11	, 000 0011	Y & 1	
1	Α	В	С	D	\Box
	Q 40	Q 40	Q 40	Q 37	

| TEM HISTORY | 1982 | 1983 | 1984 | 1985 | YES | YES

- IN THE NEXT SERIES OF QUESTIONS, USE THE FOLLOWING SCALE TO RATE HOW IMPORTANT EACH OF THE REASONS LISTED BELOW WAS IN YOUR DECISION TO ENLIST:

I ENLISTED TO PROVE THAT I CAN MAKE IT.

RAW DATA

COLS	LENGTH
0151-0152	2

SAS	DATASET	POSITION
	65	

FREQ	PERCENT	VALUE	MEANING
217	3.4	•	NO RESPONSE
4	.1	A	MULTIPLE RESPONSE ERROR
1494	23.4	1	NOT AT ALL IMPORTANT
2102	33.0	2	SOMEWHAT IMPORTANT
2126	33.4	3	VERY IMPORTANT
431	6.8	4	I WOULD NOT HAVE ENLISTED EXCEPT FOR THIS
			REASON
6374	100.1	TOTALS	

PERCENT TOTAL DOES NOT = 100 DUE TO ROUNDING ERROR.

T	Α	В	С	D	_
1	Q 41	Q 41	Q 41	Q 38	

		11511 0	12101/1	
T	1982	1983	1984	1985
	YES	YES	NA	YES

TO79 - IN THE NEXT SERIES OF QUESTIONS, USE THE FOLLOWING SCALE TO RATE HOW IMPORTANT EACH OF THE REASONS LISTED BELOW WAS IN YOUR DECISION TO ENLIST:

I ENLISTED SO I CAN GET MONEY FOR A COLLEGE EDUCATION.

SAS	DATASET	POSITION
	66	

FREQ	PERCENT	VALUE	MEANING
173	2.7		NO RESPONSE
8	.1	A	MULTIPLE RESPONSE ERROR
1032	16.2	1	NOT AT ALL IMPORTANT
1195	18.7	2	SOMEWHAT IMPORTANT
2259	35.4	3	VERY IMPORTANT
1707	26.8	4	I WOULD NOT HAVE ENLISTED EXCEPT FOR TH
			REASON
6374	99.9	TOTALS	

PERCENT TOTAL DOES NOT = 100 DUE TO ROUNDING ERROR.

LOCATIONS IN 1986 SURVEY

A B C D
Q 43 Q 43 Q 43 Q 39

| TEM HISTORY | 1982 | 1983 | 1984 | 1985 | YES* | YES | YES** | YES |

T080

- IN THE NEXT SERIES OF QUESTIONS, USE THE FOLLOWING SCALE TO RATE HOW IMPORTANT EACH OF THE REASONS LISTED BELOW WAS IN YOUR DECISION TO ENLIST:

I ENLISTED BECAUSE I WANT TO BE A SOLDIER.

RAW DATA

COLS	LENGTH	SAS DATASET POSITION
0155-0156	2	67

FREQ	PERCENT	VALUE	MEANING
224	3.5	•	NO RESPONSE
5	.1	A	MULTIPLE RESPONSE ERROR
1502	23.6	1	NOT AT ALL IMPORTANT
2567	40.3	2	SOMEWHAT IMPORTANT
1722	27.0	3	VERY IMPORTANT
354	5.6	4	I WOULD NOT HAVE ENLISTED EXCEPT FOR THIS
			REASON
6374	100.1	TOTALS	

PERCENT TOTAL DOES NOT = 100 DUE TO ROUNDING ERROR.

Т	Α	В	С	D
	Q 44	Q 44	Q 44	Q 40

1	ı	FW	HI	٥	URY	
Т	1	QQ:	2	10	184	108/

1982	1983	1984	1985
YES	YES	YES	YES

T082

- IN THE NEXT SERIES OF QUESTIONS, USE THE FOLLOWING SCALE TO RATE HOW IMPORTANT EACH OF THE REASONS LISTED BELOW WAS IN YOUR DECISION TO ENLIST:

I ENLISTED SO I CAN GET MONEY FOR CIVILIAN VOCATIONAL, TECHNICAL, OR BUSINESS SCHOOL EDUCATION.

RAW DATA
| COLS | LENGTH | 0157-0158 | 2

SAS	DATASET	POSITION
	68	

FREQ	PERCENT	VALUE	MEANING
211	3.3		NO RESPONSE
8	.1	A	MULTIPLE RESPONSE ERROR
2670	41.9	1	NOT AT ALL IMPORTANT
1308	20.5	2	SOMEWHAT IMPORTANT
1573	24.7	3	VERY IMPORTANT
604	9.5	4	I WOULD NOT HAVE ENLISTED EXCEPT FOR THIS REASON
6374	100.0	TOTALS	

	LUCATIONS	114 1 700 30	1/ A = 1
Α	В	C	D
Q 45	Q 45	Q 45	Q 41

		ITEM H	ISTORY	
_	1982	1983	1984	1985
	NA	YES	YES	YES

TO83 - IN THE NEXT SERIES OF QUESTIONS, USE THE FOLLOWING SCALE TO RATE HOW IMPORTANT EACH OF THE REASONS LISTED BELOW WAS IN YOUR DECISION TO ENLIST:

I ENLISTED FOR THE PHYSICAL TRAINING AND CHALLENGE.

RAW DATA

COLS	LENGTH	SAS DATASET POSITION
0159-0160	2	69

FREQ	PERCENT	VALUE	MEANING
213	3.3		NO RESPONSE
5	.1	A	MULTIPLE RESPONSE ERROR
711	11.2	1	NOT AT ALL IMPORTANT
2202	34.5	2	SOMEWHAT IMPORTANT
2709	42.5	3	VERY IMPORTANT
534	8.4	4	I WOULD NOT HAVE ENLISTED EXCEPT FOR THIS REASON
6374	100.0	TOTALS	

A	В	С	D
Q 46	Q 46	Q 46	Q 42

		IIEM H	ISTURT	
-	1982	1983	1984	1985
	YES	YES	YES	YES

- IN THE NEXT SERIES OF QUESTIONS, USE THE FOLLOWING SCALE TO RATE HOW IMPORTANT EACH OF THE REASONS LISTED BELOW WAS IN YOUR DECISION TO ENLIST:

I ENLISTED TO TAKE TIME OUT BEFORE DECIDING WHAT I REALLY WANT TO DO.

RAW DATA

| COLS | LENGTH |
| O161-0162 | 2

SAS DATASET POSITION 70

FREQ	PERCENT	VALUE	MEANING
217	3.4	•	NO RESPONSE
5	.1	A	MULTIPLE RESPONSE ERROR
3322	52.1	1	NOT AT ALL IMPORTANT
1660	26.0	2	SOMEWHAT IMPORTANT
978	15.3	3	VERY IMPORTANT
192	3.0	4	I WOULD NOT HAVE ENLISTED EXCEPT FOR THIS REASON
6371	90 0	TOTALS	RENJUR
6374	99.9	TOTALS	

PERCENT TOTAL DOES NOT = 100 DUE TO ROUNDING ERROR.

LOCATIONS IN 1986 SURVEY

A B C D
Q 47 Q 47 Q 43

17EM HISTORY
1982 1983 1984 1985
YES NA NA YES

T086

- IN THE NEXT SERIES OF QUESTIONS, USE THE FOLLOWING SCALE TO RATE HOW IMPORTANT EACH OF THE REASONS LISTED BELOW WAS IN YOUR DECISION TO ENLIST:

I ENLISTED BECAUSE I WANT LEADERSHIP TRAINING.

SAS	DATASET	POSITION
	71	

FREQ	PERCENT	VALUE	MEANING
258	4.0		NO RESPONSE
6	.1	A	MULTIPLE RESPONSE ERROR
1577	24.7	1	NOT AT ALL IMPORTANT
2268	35.6	2	SOMEWHAT IMPORTANT
1966	30.8	3	VERY IMPORTANT
299	4.7	4	I WOULD NOT HAVE ENLISTED EXCEPT FOR THIS
			REASON
6374	99.9	TOTALS	

PERCENT TOTAL DOES NOT = 100 DUE TO ROUNDING ERROR.

_				
1	A	В	С	D
1	Q 50	Q 50	Q 50	Q 44

	IIEM H	STURT		
1982	1983	1984	1985	ſ
NA	YES	NA	YES	l

- IN THE NEXT SERIES OF QUESTIONS, USE THE FOLLOWING SCALE TO RATE HOW IMPORTANT EACH OF THE REASONS LISTED BELOW WAS IN YOUR DECISION TO ENLIST:

I ENLISTED BECAUSE I LIKE THE RETIREMENT BENEFITS.

RAW DA	ATA
COLS	LENGTH
0165-0166	2

SAS	DATASET	POSITION
	72	

FREQ	PERCENT	VALUE	MEANING
227	3.6	•	NO RESPONSE
4	.1	A	MULTIPLE RESPONSE ERROR
2210	34.7	1	NOT AT ALL IMPORTANT
2221	34.8	2	SOMEWHAT IMPORTANT
1453	22.8	3	VERY IMPORTANT
259	4.1	4	I WOULD NOT HAVE ENLISTED EXCEPT FOR THIS
			REASON
6374	100.1	TOTALS	

PERCENT TOTAL DOES NOT = 100 DUE TO ROUNDING ERROR.

LOCATIONS IN 1986 SURVEY

A B C D

Q 51 Q 51 Q 51 Q 45

| TEM HISTORY | 1982 | 1983 | 1984 | 1985 | NA | YES | NA | YES |

TO88 - IN THE NEXT SERIES OF QUESTIONS, USE THE FOLLOWING SCALE TO RATE HOW IMPORTANT EACH OF THE REASONS LISTED BELOW WAS IN YOUR DECISION TO ENLIST:

I ENLISTED BECAUSE I WANT THE FRINGE BENEFITS (E.G., HEALTH/DENTAL CARE, LOW PRICES IN MILITARY STORES).

RAW DATA

COLS	LENGTH
0167-0168	2

SAS	DATASET	POSITION
	73	

FREQ	PERCENT	VALUE	MEANING
229	3.6	•	NO RESPONSE
3		A	MULTIPLE RESPONSE ERROR
1893	29.7	1	NOT AT ALL IMPORTANT
2574	40.4	2	SOMEWHAT IMPORTANT
1444	22.7	3	VERY IMPORTANT
231	3.6	4	I WOULD NOT HAVE ENLISTED EXCEPT FOR THIS
			REASON
6374	100.0	TOTALS	

LOCATIONS IN 1986 SURVEY

A	В	C	D
Q 52	Q 52	Q 52	Q 46

1982	1983	1984	1985
NA	YES	NA	YES

T093

- IN THE NEXT SERIES OF QUESTIONS, USE THE FOLLOWING SCALE TO RATE HOW IMPORTANT EACH OF THE REASONS LISTED BELOW WAS IN YOUR DECISION TO ENLIST:

I ENLISTED TO BECOME SELF-RELIANT.

RAW DATA

COLS	LENGTH
0169-0170	2

SAS	DATASET	POSITION
	74	

FREQ	PERCENT	VALUE	MEANING
306	4.8		NO RESPONSE
4	.1	A	MULTIPLE RESPONSE ERROR
1132	17.8	1	NOT AT ALL IMPORTANT
2036	31.9	2	SOMEWHAT IMPORTANT
2558	40.1	3	VERY IMPORTANT
2558 338	5.3	4	I WOULD NOT HAVE ENLISTED EXCEPT FOR THE REASON
6374	100.0	TOTALS	

Α	В	С	D
Q 55	Q 55	Q 55	Q 47

	ITEM H	ISTORY		
1982	1983	1984	1985	ſ
NA	YES	NA	YES	

T094

- IN THE NEXT SERIES OF QUESTIONS, USE THE FOLLOWING SCALE TO RATE HOW IMPORTANT EACH OF THE REASONS LISTED BELOW WAS IN YOUR DECISION TO ENLIST:
 - I ENLISTED TO SEE WHAT MILITARY LIFE IS REALLY LIKE.

SAS	DATASET	POSITION
	75	

FREQ	PERCENT	VALUE	MEANING
215	3.4	•	NO RESPONSE
7	.1	A	MULTIPLE RESPONSE ERROR
2184	34.3	1	NOT AT ALL IMPORTANT
2553	40.1	2	SOMEWHAT IMPORTANT
1219	19.1	3	VERY IMPORTANT
196	3.1	4	I WOULD NOT HAVE ENLISTED EXCEPT FOR THIS
			REASON
6374	100.1	TOTALS	

PERCENT TOTAL DOES NOT = 100 DUE TO ROUNDING ERROR.

LOCATIONS IN 1986 SURVEY

A B C D

Q 48

	ITEM H	ISTORY	
1982	1983	1984	1985
NA	YES	NA	YES

- IN THE NEXT SERIES OF QUESTIONS, USE THE FOLLOWING SCALE TO RATE HOW IMPORTANT EACH OF THE REASONS LISTED BELOW WAS IN YOUR DECISION TO ENLIST:

I ENLISTED TO LEARN TO BE A RESPONSIBLE, MATURE PERSON.

RAW DATA
| COLS | LENGTH |
| 0173-0174 | 2

SAS	DATASET	POSITION
	76	

FREQ	PERCENT	VALUE	MEANING
215	3.4		NO RESPONSE
6	.1	A	MULTIPLE RESPONSE ERROR
1056	16.6	1	NOT AT ALL IMPORTANT
1816	28.5	2	SOMEWHAT IMPORTANT
2785	43.7	3	VERY IMPORTANT
496	7.8	4	I WOULD NOT HAVE ENLISTED EXCEPT FOR THIS
			REASON
6374	100.1	TOTALS	

PERCENT TOTAL DOES NOT = 100 DUE TO ROUNDING ERROR.

	ITEM H	ISTORY	
1982	1983	1984	1985
NA	YES	YES	YES

- IN THE NEXT SERIES OF QUESTIONS, USE THE FOLLOWING SCALE TO RATE HOW IMPORTANT EACH OF THE REASONS LISTED BELOW WAS IN YOUR DECISION TO ENLIST:

I ENLISTED BECAUSE IT WILL ENABLE ME TO EARN MORE MONEY.

RAW DATA

COLS	LENGTH
0175-0176	2

SAS	DATASET	POSITION
	77	

FREQ	PERCENT	VALUE	MEANING
235	3.7		NO RESPONSE
3		A	MULTIPLE RESPONSE ERROR
707	11.1	1	NOT AT ALL IMPORTANT
1808	28.4	2	SOMEWHAT IMPORTANT
2846	44.7	3	VERY IMPORTANT
775	12.2	4	I WOULD NOT HAVE ENLISTED EXCEPT FOR THIS REASON
6374	100.1	TOTALS	

PERCENT TOTAL DOES NOT = 100 DUE TO ROUNDING ERROR.

T	Α	В	С	D
1				Q 50

	I : EM H	ISTURY	
1982	1983	1984	1985
CHN*	CHN*	CHN*	YES

- IN THE NEXT SERIES OF QUESTIONS, USE THE FOLLOWING Y123 SCALE TO RATE HOW IMPORTANT EACH OF THE REASONS LISTED BELOW WAS IN YOUR DECISION TO ENLIST:

> I ENLISTED TO GET TRAINED IN A SKILL THAT WILL HELP ME GET A BETTER CIVILIAN JOB.

RAW D	ATA	
COLS	LENGTH	T
0177-0178	2	ľ

SAS	DATASET	POSITION
	78	

FREQ	PERCENT	VALUE	MEANING
203	3.2	•	NO RESPONSE
6	.1	A	MULTIPLE RESPONSE ERROR
1383	21.7	1	NOT AT ALL IMPORTANT
1574	24.7	2	SOMEWHAT IMPORTANT
2370	37.2	3	VERY IMPORTANT
838	13.1	4	I WOULD NOT HAVE ENLISTED EXCEPT FOR THIS
			REASON
6374	100.0	TOTALS	

LOCATIONS IN 1986 SURVEY ITEM HISTORY

Α	В	С	D
			0.51

1982	1983	1984	1985
CHN	CHN	CHN	CHN

Y001

- IN THE NEXT SERIES OF QUESTIONS, USE THE FOLLOWING SCALE TO RATE HOW IMPORTANT EACH OF THE REASONS LISTED BELOW WAS IN YOUR DECISION TO ENLIST:

I ENLISTED BECAUSE MEN AND WOMEN ARE TREATED AS EQUALS IN THE MILITARY.

RAW DATA

COLS	LENGTH
0179-0180	2

SAS	DATASET	POSITION
	79	

FREQ	PERCENT	VALUE	MEANING
174	2.7		NO RESPONSE
19	.3	A	MULTIPLE RESPONSE ERROR
4340	68.1	1	NOT AT ALL IMPORTANT
1327	20.8	2	SOMEWHAT IMPORTANT
438	6.9	3	VERY IMPORTANT
76	1.2	4	I WOULD NOT HAVE ENLISTED EXCEPT FOR THIS
			REASON
6374	100.0	TOTALS	

LOCATIONS IN 1986 SURVEY

A	В	С	D	
0 48	0 48	0 48	0 52	

1932	1983	1984	1985
NA	NA	NA	NA

Y002

- IN THE NEXT SERIES OF QUESTIONS, USE THE FOLLOWING SCALE TO RATE HOW IMPORTANT EACH OF THE REASONS LISTED BELOW WAS IN YOUR DECISION TO ENLIST:

I ENLISTED BECAUSE THE MILITARY EXPERIENCE IS BENEFICIAL TO BOTH MEN AND WOMEN SOLDIERS.

RAW DA	ATA
COLS	LENGTH
0181-0182	2

SAS	DATASET	POSITION
	80	

FREQ	PERCENT	VALUE	MEANING
162	2.5		NO RESPONSE
26	.4	Α	MULTIPLE RESPONSE ERROR
2586	40.6	1	NOT AT ALL IMPORTANT
2062	32.4	2	SOMEWHAT IMPORTANT
1358	21.3	3	VERY IMPORTANT
180	2.8	4	I WOULD NOT HAVE ENLISTED EXCEPT FOR THIS
			REASON
6374	100.0	TOTALS	

LOCATIONS IN 1986 SURVEY

	l D	1 6	1 0
А	D		U U
Q 49	Q 49	Q 49	Q 53

٦	1982	1983	1984	1985
	NA	NA	NA	NA

Y003 - IN THE NEXT SERIES OF QUESTIONS, USE THE FOLLOWING SCALE TO RATE HOW IMPORTANT EACH OF THE REASONS LISTED BELOW WAS IN YOUR DECISION TO ENLIST:

I ENLISTED TO WORK WITH SOPHISTICATED, HIGH-TECH EQUIPMENT.

RAW DATA

COLS	LENGTH
0183-0184	2

SAS	DATASET	POSITION
	81	

FREQ	PERCENT	VALUE	MEANING
193	3.0		NO RESPONSE
23	.4	A	MULTIPLE RESPONSE ERROR
2732	42.9	1	NOT AT ALL IMPORTANT
1930	30.3	2	SOMEWHAT IMPORTANT
1269	19.9	3	VERY IMPORTANT
227	3.6	4	I WOULD NOT HAVE ENLISTED EXCEPT FOR THIS
			REASON
6374	100.1	TOTALS	

PERCENT TOTAL DOES NOT = 100 DUE TO ROUNDING ERROR.

LOCATIONS IN 1986 SURVEY

			· · · · · · · · · · · · · · · · · · ·
A	В	C	D
Q 54	Q 54	Q 54	Q 54

| TEM HISTORY | 1982 | 1983 | 1984 | 1985 | NA | NA | NA | NA

WHICH OF THESE REASONS IS YOUR MOST IMPORTANT REASON FOR ENLISTING?

Y004 - MARK ONE

RAW DATA

| COLS | LENGTH |
| 0185-0186 | 2

SAS	DATASET	POSITION
	82	-

FREQ	PERCENT	VALUE	MEANING
90	1.4		NO RESPONSE
2447	38.4	A	MULTIPLE RESPONSE ERROR
120	1.9	1	I ENLISTED BECAUSE I WAS UNEMPLOYED AND COULDN'T FIND A JOB.
107	1.7	2	I ENLISTED TO GIVE MYSELF A CHANCE TO BE AWAY FROM HOME ON MY OWN.
767	12.0	3	I ENLISTED BECAUSE THE MILITARY WILL GIVE ME A CHANCE TO BETTER MYSELF IN LIFE.
12	.2	4	I ENLISTED BECAUSE I WANT TO TRAVEL.
42	.7	5	I ENLISTED TO GET AWAY FROM A PERSONAL PROBLEM.
460	7.2	6	I ENLISTED BECAUSE I WANT TO SERVE MY COUNTRY.
250	3.9	7	I ENLISTED BECAUSE I CAN EARN MORE MONEY.
52	.8	7 8	I ENLISTED BECAUSE IT IS A FAMILY TRADITION TO SERVE.
170	2.7	9	I ENLISTED TO PROVE THAT I CAN MAKE IT.
262	4.1	10	I ENLISTED TO GET TRAINED IN A SKILL.
1595	25.0	11	I ENLISTED BECAUSE I CAN GET MONEY FOR A COLLEGE EDUCATION.
6374	100.0	TOTALS	

	ITEM H	ISTORY	
1982	1983	1984	1985
NA	NA	NA	NA

WHICH OF THESE REASONS IS YOUR SECOND MOST IMPORTANT REASON FOR ENLISTING?

YOO5 - MARK ONE

RAW DATA

COLS	LENGTH
0187-0188	2

SAS	DATASET	POSITION
	83	

FREQ	PERCENT	VALUE	MEANING
131	2.1	•	NO RESPONSE
2516	39.5	Α	MULTIPLE RESPONSE ERROR
138	2.2	1	I ENLISTED BECAUSE I WAS UNEMPLOYED AND
1-01			COULDN'T FIND A JOB.
219	3.4	2	I ENLISTED TO GIVE MYSELF A CHANCE TO BE AWAY
		_	FROM HOME ON MY OWN.
720	11.3	3	I ENLISTED BECAUSE THE MILITARY WILL GIVE ME
,	,	,	A CHANCE TO BETTER MYSELF IN LIFE.
67	1.1	4	I ENLISTED BECAUSE I WANT TO TRAVEL.
76	1.2	5	I ENLISTED TO GET AWAY FROM A PERSONAL
70	1.2	,	PROBLEM.
505	7.0	,	
505	7.9	6	I ENLISTED BECAUSE I WANT TO SERVE MY
			COUNTRY.
598	9.4	7 8	I ENLISTED BECAUSE I CAN EARN MORE MONEY.
140	2.2	8	I ENLISTED BECAUSE IT IS A FAMILY TRADITION
	11		TO SERVE.
333	5.2	9	I ENLISTED TO PROVE THAT I CAN MAKE IT.
386	6.1	10	I ENLISTED TO GET TRAINED IN A SKILL.
545	8.6	11	I ENLISTED BECAUSE I CAN GET MONEY FOR A
			COLLEGE EDUCATION.
6374	100.2	TOTALS	

PERCENT TOTAL DOES NOT = 100 DUE TO ROUNDING ERROR.

LOCATIONS IN 1986 SURVEY

Α	В	С	D	
Q 58B		Q 58B	Q 55B	

1982	1983	1984	1985
NA	NA	NA	NA .

WHICH OF THESE REASONS IS YOUR MOST IMPORTANT REASON FOR ENLISTING?

YOUGA - I ENLISTED BECAUSE I WAS UNEMPLOYED AND COULDN'T FIND A
JOB.

RAW DA	ATA
COLS	LENGTH
0189-0190	2

SAS	DATASET	POSITION
	84	

FREQ	PERCENT	VALUE	MEANING
90	1.4	•	NO RESPONSE
5732	89.9	0	NOT MARKED
552	8.7	1	MARKED
6374	100.0	TOTALS	

LOCATIONS IN 1986 SURVEY

	.,,,,,,,,,,,,,,,,,,,,,,,,,,,,,,,,,,,,,,	1 1500 00111	
A	В	C	D
Q 58A01		Q 58A01	Q 55A01

| TEM HISTORY | 1982 | 1983 | 1984 | 1985 | NA | NA | NA | NA |

WHICH OF THESE REASONS IS YOUR MOST IMPORTANT REASON FOR ENLISTING?

YOO6B - I ENLISTED TO GIVE MYSELF A CHANCE TO BE AWAY FROM HOME ON MY OWN.

RAW DATA			
COLS	LENGTH		
0191-0192	2		

SAS	DATASET	POSITION
	85	

FREQ	PERCENT	VALUE	MEANING
90	1.4		NO RESPONSE
5214	81.8	0	NOT MARKED
1070	16.8	1	MARKED
6374	100.0	TOTALS	

LOCATIONS IN 1986 SURVEY

A B C D
Q 58A02 Q 58A02 Q 55A02

		ITEM H	ISTORY	
	1982	1983	1984	1985
_	NA	NA	NA	NA

WHICH OF THESE REASONS IS YOUR MOST IMPORTANT REASON FOR ENLISTING?

YOO6C - I ENLISTED BECAUSE THE MILITARY WILL GIVE ME A CHANCE TO BETTER MYSELF IN LIFE.

RAW DA	ATA
COLS	LENGTH
193-0194	2

SAS	DATASET	POSITION
	86	

FREQ	PERCENT	VALUE	MEANING
90	1.4		NO RESPONSE
3498	54.9	0	NOT MARKED
2786	43.7	1	MARKED
6374	100.0	TOTALS	

LOCATIONS IN 1986 SURVEY

_	200/// 10/10 1/1 / 700 00// 12/					
Т	Α	В	С	D		
I.	Q 58A03		Q 58A03	Q 55A03		

| TEM HISTORY | 1982 | 1983 | 1984 | 1985 | NA | NA | NA | NA

WHICH OF THESE REASONS IS YOUR MOST IMPORTANT REASON FOR ENLISTING?

YOUGD - I ENLISTED BECAUSE I WANT TO TRAVEL.

	RAW DA	ATA
•	COLS	LENGTH
	0195-0196	2

SAS	DATASET	NCITIZOS
	87	

FREQ	PERCENT	VALUE	MEANING
90	1.4	•	NO RESPONSE
5547	87.0	0	NOT MARKED
737	11.6	1	MARKED
6374	100.0	TOTALS	

LOCATIONS IN 1986 SURVEY

		1500 00111	
A	В	C	D
Q 58A04		Q 58A04	Q 55A04

_	RAW DA	ATA
	COLS	LENGTH
	0197-0198	2

SAS	DATASET	POSITION
	88	

FRE	Q	PERCENT	VALUE	MEANING
	90	1.4	-	NO RESPONSE
59	47	93.3	0	NOT MARKED
3.	37	5.3	1	MARKED
63	74	100.0	TOTALS	

		it 1500 contr.	
Α	В	С	D
Q 58A05		Q 58A05	Q 55A05

	ITEM H	ISTORY	
1982	1983	1984	1985
NA	NA	NA	NA

WHICH OF THESE REASONS IS YOUR MOST IMPORTANT REASON FOR ENLISTING?

YOUGF - I ENLISTED BECAUSE I WANT TO SERVE MY COUNTRY.

RAW DA	ATA
COLS	LENGTH
100-0200	2

SAS	DATASET	POSITION
	89	

FREQ	PERCENT	VALUE	MEANING
90	1.4		NO RESPONSE
4285	67.2	0	NOT MARKED
1999	31.4	1	MARKED
6374	100.0	TOTALS	

LOCATIONS IN 1986 SURVEY

A	В	С	D
Q 58A06		Q 58A06	Q 5A06

| TEM HISTORY | 1982 | 1983 | 1984 | 1985 | NA | NA | NA | NA |

WHICH OF THESE REASONS IS YOUR MOST IMPORTANT REASON FOR ENLISTING?

YOUNG - I ENLISTED BECAUSE I CAN EARN MORE MONEY.

RAW DATA

1	COLS	LENGTH	
	0201-0202	2	

SAS	DATASET	POSITION		
	90			

FREQ	PERCENT	VALUE	MEANING
90	1.4		NO RESPONSE
4483	70.3	0	NOT MARKED
1801	28.3	1	MARKED
6374	100.0	TOTALS	

LOCATIONS IN 1986 SURVEY

A	В	C	D
0 58A07		0.58A07	0 55A07

1982	1983	1984	1985
NA	NA	NA	NA

WHICH OF THESE REASONS IS YOUR MOST IMPORTANT REASON FOR ENLISTING?

YOUGH - I ENLISTED BECAUSE IT IS A FAMILY TRADITION TO SERVE.

RAW DA	ATA
COLS	LENGTH
0203-0204	2

SAS	DATASET	POSITION
	91	

FREQ	PERCENT	VALUE	MEANING
90	1.4	•	NO RESPONSE
5836	91.6	0	NOT MARKED
448	7.0	1	MARKED
6374	100.0	TOTALS	

ECCATIONS IN 1300 SORTET					
Α	В	С	D		
Q 58A08		Q 58A08	Q 55A08		

	ITEM H	ISTORY		
1982	1983	1984	1985	ľ
NA	NA	NA	NA	ı

WHICH OF THESE REASONS IS YOUR MOST IMPORTANT REASON FOR ENLISTING?

YOUGH - I ENLISTED TO PROVE THAT I CAN MAKE IT.

RAW DATA COLS | LENGTH 0205-0206 | 2

SAS	DATASET	POSITION
	92	

FREQ	PERCENT	VALUE	MEANING
90	1.4		NO RESPONSE
4679	73.4	0	NOT MARKED
1605	25.2	1	MARKED
6374	100.0	TOTALS	

LOCATIONS IN 1986 SURVEY

A B		C	D
Q 58A09	12	Q 58A09	Q 55A09

| TEM HISTORY | 1982 | 1983 | 1984 | 1985 | NA | NA | NA | NA |

WHICH OF THESE REASONS IS YOUR MOST IMPORTANT REASON FOR ENLISTING?

YOUGJ - I ENLISTED TO GET TRAINED IN A SKILL.

RAW DATA			
COLS	LENGTH		
0207-0208	2		

SAS	DATASET	POSITION
	93	

FREQ	PERCENT	VALUE	MEANING
90	1.4	•	NO RESPONSE
4294	67.4	0	NOT MARKED
1990	31.2	1	MARKED
6374	100.0	TOTALS	

	ECCATTONS IN 1300 SORVET					
•	A	В	С	D	ĺ	
	Q 58A10	7	Q 58A10	Q 55A10		

	ITEM H	ISTORY		
1982	1983	1984	1985	ľ
NA	NA	NA	NA	ı

WHICH OF THESE REASONS IS YOUR MOST IMPORTANT REASON FOR ENLISTING?

Y006K - I ENLISTED BECAUSE I CAN GET MONEY FOR A COLLEGE EDUCATION.

RAW DATA

COLS	LENGTH	
0209-0210	2	

SAS	DATASET	POSITION
	91	

FREQ	PERCENT	VALUE	MEANING
90	1.4		NO RESPONSE
3162	49.6	0	NOT MARKED
3122	49.0	1	MARKED
6374	100.0	TOTALS	

LOCATIONS IN 1986 SURVEY

P.	В	С	D
Q 58A11		Q 58A11	Q 55A11

____ITEM HISTORY

1	1982	1983	1984	1985
	NA	NA	NA	NA

WHICH OF THESE REASONS IS YOUR SECOND MOST IMPORTANT REASON FOR ENLISTING?

Y007A - I ENLISTED BECAUSE I WAS UNEMPLOYED AND COULDN'T FIND A JOB.

RAW DATA

COLS	LENGTH	SAS DATASET POSITION
0211-0212	2	95

FREQ	PERCENT	VALUE	MEANING
131	2.1		NO RESPONSE
4099	64.3	0	NOT MARKED
2144	33.6	1	MARKED
6374	100.0	TOTALS	

A	В	C	D
Q 58B01		Q 58B01	Q 55B01

	I LEW H	1210KA	
1982	1983	1984	1985
NA	NA	NA	NA

WHICH OF THESE REASONS IS YOUR SECOND MOST IMPORTANT REASON FOR ENLISTING?

Y007B - I ENLISTED TO GIVE MYSELF A CHANCE TO BE AWAY FROM HOME ON MY OWN.

RAW DATA			
COLS	LENGTH		
0213-0214	2		

SAS	DATASET	POSITION
	96	

FREQ	PERCENT	VALUE	MEANING
131	2.1	•	NO RESPONSE
4533	71.1	0	NOT MARKED
1710	26.8	1	MARKED
6374	100.0	TOTALS	**************************************

LOCATIONS IN 1986 SURVEY

С	D		
Q 58B02	Q 55B02		
	C Q 58B02		

| TEM HISTORY | 1982 | 1983 | 1984 | 1985 | NA | NA | NA | NA |

WHICH OF THESE REASONS IS YOUR SECOND MOST IMPORTANT REASON FOR ENLISTING?

Y007C - I ENLISTED BECAUSE THE MILITARY WILL GIVE ME A CHANCE TO BETTER MYSELF IN LIFE.

RAW DA	ATA
COLS	LENGTH
0215-0216	2

SAS	DATASET	POSITION
	97	

FREQ	PERCENT	VALUE	MEANING
131	2.1		NO RESPONSE
5029	78.9	0	NOT MARKED
1214	19.0	1	MARKED
6374	100.0	TOTALS	

A	В	С	D
Q 58B03		Q 58B03	Q 55B03

	ITEM HISTORY						
1	1982	1983	1984	1985	ľ		
	NA	NA	NA	NA			

WHICH OF THESE REASONS IS YOUR SECOND MOST IMPORTANT REASON FOR ENLISTING?

Y007D - I ENLISTED BECAUSE I WANT TO TRAVEL.

RAW DATA

COLS | LENGTH

0217-0218 | 2

SAS	DATASET	POSITION
	98	

FREQ	PERCENT	VALUE	MEANING
131	2.1	•	NO RESPONSE
4494	70.5	0	NOT MARKED
1749	27.4	1	MARKED
6374	100.0	TOTALS	

LOCATIONS IN 1986 SURVEY

A	В	С	D
Q 58BO4		Q 58B04	Q 55B04

198	82	1983	1984	1985
NA		NA	NA	NA

WHICH OF THESE REASONS IS YOUR SECOND MOST IMPORTANT REASON FOR ENLISTING?

YOO7E - I ENLISTED TO GET AWAY FROM A PERSONAL PROBLEM.

RAW DATA

COLS	LENGTH	SAS DATASET POSITION
0219-0220	2	99

FREQ	PERCENT	VALUE	MEANING
131	2.1		NO RESPONSE
4081	64.0	0	NOT MARKED
2162	33.9	1	MARKED
6374	100.0	TOTALS	

LOCATIONS IN 1986 SURVEY

-	Α	В	С	D	
	Q 58B05	A = 10	Q 58B05	Q 55B05	

| TEM HISTORY | 1982 | 1983 | 1984 | 1985 | NA | NA | NA | NA |

WHICH OF THESE REASONS IS YOUR SECOND MOST IMPORTANT REASON FOR ENLISTING?

YOO7F - I ENLISTED BECAUSE I WANT TO SERVE MY COUNTRY.

RAW DATA

COLS	LENGTH	SAS DATASET POSITION
0221-0222	2	100

FREQ	PERCENT	VALUE	MEANING
131	2.1	•	NO RESPONSE
4827	75.7	0	NOT MARKED
1416	22.2	1 -	MARKED
6374	100.0	TOTALS	

LOCATIONS IN 1986 SURVEY

Α	В	C	D
Q 58B06		Q 58B06	Q 55B06

1982	1983	1984	1985
NA	NA	NA	NA

WHICH OF THESE REASONS IS YOUR SECOND MOST IMPORTANT REASON FOR ENLISTING?

YOO7G - I ENLISTED BECAUSE I CAN EARN MORE MONEY.

RAW DA	ATA
COLS	LENGTH
0223-0224	

SAS	DATASET	POSITION
	101	

FREQ	PERCENT	VALUE	MEANING
131	2.1		NO RESPONSE
4753	74.6	0	NOT MARKED
1490	23.4	1	MARKED
6374	100.1	TOTALS	

PERCENT TOTAL DOES NOT = 100 DUE TO ROUNDING ERROR.

LOCATIONS IN 1986 SURVEY

A B C D

Q 58B07 Q 58B07 Q 55B07

| TEM HISTORY | 1982 | 1983 | 1984 | 1985 | NA | NA | NA | NA |

WHICH OF THESE REASONS IS YOUR SECOND MOST IMPORTANT REASON FOR ENLISTING?

YOO7H - I ENLISTED BECAUSE IT IS A FAMILY TRADITION TO SERVE.

RAW DATA
COLS LENGTH
0225-0226 2

SAS	DATASET	POSITION
	102	

FREQ	PERCENT	VALUE	MEANING
131	2.1		NO RESPONSE
4113	64.5	0	NOT MARKED
2130	33.4	1	MARKED
6374	100.0	TOTALS	

LOCATIONS IN 1986 SURVEY

Α	В	С	D
Q 58B08		Q 58B08	Q 55B08

WHICH OF THESE REASONS IS YOUR SECOND MOST IMPORTANT REASON FOR ENLISTING?

Y0071 - I ENLISTED TO PROVE THAT I CAN MAKE IT.

RAW DA	ATA
COLS	LENGTH
0227-0228	2

SAS	DATASET	POSITION
	103	

FREQ	PERCENT	VALUE	MEANING
131	2.1	•	NO RESPONSE
4940	77.5	0	NOT MARKED
1303	20.4	1	MARKED
6374	100.0	TOTALS	

A	В	С	D
Q 58B09		Q 58B09	Q 55B09

	I I EM H	ISTURY	
1982	1983	1984	1985
NA	NA	NA	NA

WHICH OF THESE REASONS IS YOUR SECOND MOST IMPORTANT REASON FOR ENLISTING?

YOO7J - I ENLISTED TO GET TRAINED IN A SKILL.

RAW DATA

COLS	LENGTH	SAS DATASET POSITION	
0229-0230	2	104	

FREQ	PERCENT	VALUE	MEANING
131	2.1	•	NO RESPONSE
5176	81.2	0	NOT MARKED
1067	16.7	1	MARKED
6374	100.0	TOTALS	

LOCATIONS IN 1986 SURVEY

Α	В	С	D
Q 58B10		Q 58B10	Q 55B10

1982	1983	1984	1985
NA	NA	NA	NA

WHICH OF THESE REASONS IS YOUR SECOND MOST IMPORTANT REASON FOR ENLISTING?

Y007K - I ENLISTED BECAUSE I CAN GET MONEY FOR A COLLEGE EDUCATION.

	RAW D	ATA
T	COLS	LENGTH
Įō	231-0232	2

SAS	DATASET	POSITION
	105	

FREQ	PERCENT	VALUE	MEANING
131	2.1		NO RESPONSE
4785	75.1	0	NOT MARKED
1458	22.9	1	MARKED
6374	100.1	TOTALS	

PERCENT TOTAL DOES NOT = 100 DUE TO ROUNDING ERROR.

LOCATIONS IN 1986 SURVEY

_				
Τ	Α	В	С	D
ľ	Q 58B11		Q 58B11	Q 55B11

| TEM HISTORY | 1982 | 1983 | 1984 | 1985 | NA | NA | NA | NA |

YO10 - INDICATE HOW MUCH YOU AGREE OR DISAGREE WITH THE FOLLOWING STATEMENTS. SELECT ONE RESPONSE FOR EACH STATEMENT FROM THE FOLLOWING SCALE:

THE ARMY OFFERS A WIDE VARIETY OF OPPORTUNITIES TO FIND A JOB YOU CAN ENJOY.

RAW DATA COLS LENGTH

0233-0234

SAS	DATASET	POSITION
	106	

FREQ	PERCENT	VALUE	MEANING
74	1.2		NO RESPONSE
2		A	MULTIPLE RESPONSE ERROR
106	1.7	1	DISAGREE COMPLETELY
314	4.9	2	DISAGREE SOMEWHAT
626	9.8	3	NEITHER AGREE NOR DISAGREE
1986	31.2	4	AGREE SOMEWHAT
3266	51.2	5	AGREE COMPLETELY
6374	100.0	TOTALS	

Δ	R		l n
Q 59	Q 59	Q 59	Q 56

	ITEM H	ISTORY		
1982	1983	1984	1985	•
NA	NA	NA	NA	

YO11 - INDICATE HOW MUCH YOU AGREE OR DISAGREE WITH THE FOLLOWING STATEMENTS. SELECT ONE RESPONSE FOR EACH STATEMENT FROM THE FOLLOWING SCALE:

THE ARMY PROVIDES A PHYSICALLY CHALLENGING ENVIRONMENT.

RAW DATA

LENGTH
2

SAS	DATASET	POSITION
	107	

FREQ	PERCENT	VALUE	MEANING
93	1.5		NO RESPONSE
1		Α	MULTIPLE RESPONSE ERROR
42	.7	1	DISAGREE COMPLETELY
60	.9	2	DISAGREE SOMEWHAT
212	3.3	3	NEITHER AGREE NOR DISAGREE
994	15.6	4	AGREE SOMEWHAT
4972	78.0	5	AGREE COMPLETELY
6374	100.0	TOTALS	

		1 2	
A	В	C	D
Q 60	Q 60	Q 60	Q 57

	I IEM HISTURY				
•	1982	1983	1984	1985	
	NA	NA	NA	NA	

YO12 - INDICATE HOW MUCH YOU AGREE OR DISAGREE WITH THE FOLLOWING STATEMENTS. SELECT ONE RESPONSE FOR EACH STATEMENT FROM THE FOLLOWING SCALE:

THE ARMY SERVICE IS AN EXPERIENCE YOU CAN BE PROUD OF.

RAW DATA | COLS | LENGTH | | 0237-0238 | 2

SAS	DATASET	POSITION
	108	

FREQ	PERCENT	VALUE	MEANING
93	1.5		NO RESPONSE
3		·A	MULTIPLE RESPONSE ERROR
60	.9	1	DISAGREE COMPLETELY
87	1.4	2	DISAGREE SOMEWHAT
402	6.3	3	NEITHER AGREE NOR DISAGREE
1050	16.5	4	AGREE SOMEWHAT
4679	73.4	5	AGREE COMPLETELY
6374	100.0	TOTALS	

LOCATIONS IN 1986 SURVEY

ECONTIONS IN 1500 SOUVET					
A	В	С	D	\Box	
Q 61	Q 61	Q 61	Q 58	_	

_				
	1982	1983	1984	1985
	NA	NA	NA	NA

YO13 - INDICATE HOW MUCH YOU AGREE OR DISAGREE WITH THE FOLLOWING STATEMENTS. SELECT ONE RESPONSE FOR EACH STATEMENT FROM THE FOLLOWING SCALE:

THE ARMY EXPERIENCE GIVES YOU AN ADVANTAGE OVER GOING RIGHT FROM HIGH SCHOOL TO COLLEGE.

RAW DATA

COLS	LENGTH
0239-0240	2

SAS	DATASET	POSITION
	109	

FREQ	PERCENT	VALUE	MEAN I NG
93	1.5	•	NO RESPONSE
5	. 1	Α	MULTIPLE RESPONSE ERROR
269	4.2	1	DISAGREE COMPLETELY
363	5.7	2	DISAGREE SOMEWHAT
1443	22.6	3	NEITHER AGREE NOR DISAGREE
1791	28.1	4	AGREE SOMEWHAT
2410	37.8	5	AGREE COMPLETELY
6374	100.0	TOTALS	

LOCATIONS IN 1986 SURVEY

			· - · · · · · · · · · · · · · · · · · · ·
A	В	С	D
Q 62	Q 62	Q 62	Q 59

Y014 - INDICATE HOW MUCH YOU AGREE OR DISAGREE WITH THE FOLLOWING STATEMENTS. SELECT ONE RESPONSE FOR EACH STATEMENT FROM THE FOLLOWING SCALE:

> THE ARMY OFFERS THE BEST OPPORTUNITY TO DEVELOP LEADERSHIP SKILLS.

RAW DA	ATA	
OLS	LENGTH	
1-0242	2	

SAS	DATASET	POSITION
	110	

FREQ	PERCENT	VALUE	MEANING
104	1.6		NO RESPONSE
2		Α	MULTIPLE RESPONSE ERROR
110	1.7	1	DISAGREE COMPLETELY
297	4.7	2	DISAGREE SOMEWHAT
1072	16.8	3	NEITHER AGREE NOR DISAGREE
2175	34.1	4	AGREE SOMEWHAT
2614	41.0	5	AGREE COMPLETELY
6374	99.9	TOTALS	

PERCENT TOTAL DOES NOT = 100 DUE TO ROUNDING ERROR.

LOCATIONS IN 1986 SURVEY

2007/10/10 11 1300 00/1/21				
	Α	В	С	D
	Q 63	Q 63	Q 63	Q 60

1982	1983	1984	1985	Ī
NA	NA	NA	NA	l

Y015 - INDICATE HOW MUCH YOU AGREE OR DISAGREE WITH THE FOLLOWING STATEMENTS. SELECT ONE RESPONSE FOR EACH STATEMENT FROM THE FOLLOWING SCALE:

THE ARMY GIVES YOU THE CHANCE TO WORK WITH SOPHISTICATED, HIGH TECH EQUIPMENT.

RAW DATA

COLS	LENGTH
0243-0244	2

SAS	DATASET	POSITION
	111	

FREQ	PERCENT	VALUE	MEANING
118	1.9	•	NO RESPONSE
2		Α	MULTIPLE RESPONSE ERROR
97	1.5	1	DISAGREE COMPLETELY
236	3.7	2	DISAGREE SOMEWHAT
1189	18.7	3	NEITHER AGREE NOR DISAGREE
2225	34.9	4	AGREE SOMEWHAT
2507	39.3	5	AGREE COMPLETELY
6374	100.0	TOTALS	

LOCATIONS IN 1986 SURVEY

Α	В	С	D
Q 64	Q 64	Q 64	Q 61

1982	1983	1984	1985
NA	NA	NA	NA

YO16 - INDICATE HOW MUCH YOU AGREE OR DISAGREE WITH THE FOLLOWING STATEMENTS. SELECT ONE RESPONSE FOR EACH STATEMENT FROM THE FOLLOWING SCALE:

ARMY SERVICE IS A GREAT VALUE IN YOUR CIVILIAN CAREER DEVELOPMENT.

RAW DATA

COLS	LENGTH
0245-0246	2

SAS	DATASET	POSITION
	112	

FREQ	PERCENT	VALUE	MEANING
120	1.9	•	NO RESPONSE
2		A	MULTIPLE RESPONSE ERROR
110	1.7	1	DISAGREE COMPLETELY
204	3.2	2	DISAGREE SOMEWHAT
1083	17.0	3	NEITHER AGREE NOR DISAGREE
2168	34.0	4	AGREE SOMEWHAT
2687	42.2	5	AGREE COMPLETELY
6374	100.0	TOTALS	

LOCATIONS IN 1986 SURVEY

	JOHN TONG THE	1,700 0011	· · · · · · · · · · · · · · · · · · ·
Α	В	C	D
Q 65	Q 65	Q 65	Q 62

1	1982	1983	1984	1985
	NA	NA	NA	NA

YO17 - INDICATE HOW MUCH YOU AGREE OR DISAGREE WITH THE FOLLOWING STATEMENTS. SELECT ONE RESPONSE FOR EACH STATEMENT FROM THE FOLLOWING SCALE:

THE ARMY OFFERS AN EXCELLENT OPPORTUNITY TO DEVELOP SELF CONFIDENCE.

RAW DATA

COLS	LENGTH
0247-0248	2

SAS	DATASET	POSITION
	113	

FREQ	PERCENT	VALUE	MEANING
104	1.6	•	NO RESPONSE
4	.1	Α	MULTIPLE RESPONSE ERROR
65	1.0	1	DISAGREE COMPLETELY
107	1.7	2	DISAGREE SOMEWHAT
442	6.9	3	NEITHER AGREE NOR DISAGREE
1661	26.1	4	AGREE SOMEWHAT
3991	62.6	5	AGREE COMPLETELY
6374	100.0	TOTALS	

LOCATIONS IN 1986 SURVEY

D	С	В	Α
63	Q 66	Q 66	Q 66
-	Q 66	Q 66	Q 66

1982	1983	1984	1985
NA	NA	NA	NA

YO18 - INDICATE HOW MUCH YOU AGREE OR DISAGREE WITH THE FOLLOWING STATEMENTS. SELECT ONE RESPONSE FOR EACH STATEMENT FROM THE FOLLOWING SCALE:

THE ARMY OFFERS THE OPPORTUNITY TO DEVELOP YOUR POTENTIAL.

RAW DATA

INN U	110
COLS	LENGTH
0249-0250	2

SAS	DATASET	POSITION
	114	

FREQ	PERCENT	VALUE	MEAN I NG
132	2.1		NO RESPONSE
1		Α	MULTIPLE RESPONSE ERROR
65	1.0	1	DISAGREE COMPLETELY
106	1.7	2	DISAGREE SOMEWHAT
502	7.9	3	NEITHER AGREE NOR DISAGREE
1821	28.6	4	AGREE SOMEWHAT
3747	58.8	5	AGREE COMPLETELY
6374	100.1	TOTALS	

PERCENT TOTAL DOES NOT = 100 DUE TO ROUNDING ERROR.

LOCATIONS IN 1986 SURVEY

_		EUGATTONS THE TOOL SONTET		
1	Α	В	С	D
	Q 67	Q 67	Q 67	Q 64

| TEM HISTORY | 1982 | 1983 | 1984 | 1985 | | NA | NA | NA | NA

Y019 - INDICATE HOW MUCH YOU AGREE OR DISAGREE WITH THE FOLLOWING STATEMENTS. SELECT ONE RESPONSE FOR EACH STATEMENT FROM THE FOLLOWING SCALE:

THE ARMY PROVIDES A MENTALLY CHALLENGING EXPERIENCE.

RAW DA	ATA
COLS	LENGTH
0251-0252	2

Q 68

SAS	DATASET	POSITION
	115	

FREQ	PERCENT	VALUE	MEANING
138	2.2		NO RESPONSE
1		A	MULTIPLE RESPONSE ERROR
81	1.3	1	DISAGREE COMPLETELY
142	2.2	2	DISAGREE SOMEWHAT
412	6.5	3	NEITHER AGREE NOR DISAGREE
1278	20.1	4	AGREE SOMEWHAT
4322	67.8	5	AGREE COMPLETELY
6374	100.1	TOTALS	

PERCENT TOTAL DOES NOT = 100 DUE TO ROUNDING ERROR.

LOCATIONS IN 1986 SURVEY В D C Q 68 Q 68

		IIEM H	IISTURY		
•	1982	1983	1984	1985	Ī
	NA	NA	NA	NA	l

Q 65

YO20 - INDIC

- INDICATE HOW MUCH YOU AGREE OR DISAGREE WITH THE FOLLOWING STATEMENTS. SELECT ONE RESPONSE FOR EACH STATEMENT FROM THE FOLLOWING SCALE:

THE ARMY EXPERIENCE HELPS YOU TO DEVELOP INTO A RESPONSIBLE, MATURE PERSON.

RAW DATA

,			
COLS	LENGTH	SAS DA	
0253-0254	2		

SAS	DATASET	POSITION
	116	

FREQ	PERCENT	VALUE	MEANING
112	1.8		NO RESPONSE
6	.1	Α	MULTIPLE RESPONSE ERROR
61	1.0	1	DISAGREE COMPLETELY
122	1.9	2	DISAGREE SOMEWHAT
566	8.9	3	NEITHER AGREE NOR DISAGREE
1720	27.0	4	AGREE SOMEWHAT
3787	59.4	5	AGREE COMPLETELY
6374	100.1	TOTALS	

PERCENT TOTAL DOES NOT = 100 DUE TO ROUNDING ERROR.

LOCATIONS IN 1986 SURVEY

Α	В	С	D	Ī
Q 69	Q 69	Q 69	Q 66	

1982	1983	1984	1985
NA	NA	NA	NA

YO21 - INDICATE HOW MUCH YOU AGREE OR DISAGREE WITH THE FOLLOWING STATEMENTS. SELECT ONE RESPONSE FOR EACH STATEMENT FROM THE FOLLOWING SCALE:

THE ARMY OFFERS MANY OPPORTUNITIES FOR TRAINING IN USEFUL SKILLS AREAS.

RAW DATA
| COLS | LENGTH | 0255-0256 | 2

SAS DATASET POSITION

FREQ	PERCENT	VALUE	MEANING
108	1.7		NO RESPONSE
3		A	MULTIPLE RESPONSE ERROR
64	1.0	1	DISAGREE COMPLETELY
188	2.9	2	DISAGREE SOMEWHAT
659	10.3	3	NEITHER AGREE NOR DISAGREE
1894	29.7	4	AGREE SOMEWHAT
3458	54.3	5	AGREE COMPLETELY
6374	99.9	TOTALS	

PERCENT TOTAL DOES NOT = 100 DUE TO ROUNDING ERROR.

LOCATIONS IN 1986 SURVEY

A	В	С	D
Q 70	Q 70	Q 70	Q 67

1982	1983	1984	1985
NA	NA	NA	NA

YO22 - INDICATE HOW MUCH YOU AGREE OR DISAGREE WITH THE FOLLOWING STATEMENTS. SELECT ONE RESPONSE FOR EACH STATEMENT FROM THE FOLLOWING SCALE:

THE ARMY GIVES YOU MANY CHANCES TO WORK WITH HIGH QUALITY PEOPLE.

RAW DATA

COLS	LENGTH
0257-0258	2

SAS	DATASET	POSITION
	118	

FREQ	PERCENT	VALUE	MEANING
134	2.1		NO RESPONSE
4	.1	Α	MULTIPLE RESPONSE ERROR
154	2.4	1	DISAGREE COMPLETELY
399	6.3	2	DISAGREE SOMEWHAT
1317	20.7	3	NEITHER AGREE NOR DISAGREE
2136	33.5	4	AGREE SOMEWHAT
2230	35.0	5	AGREE COMPLETELY
6374	100.1	TOTALS	

PERCENT TOTAL DOES NOT = 100 DUE TO ROUNDING ERROR.

LOCATIONS IN 1986 SURVEY

A	В	С	D
Q 71	Q 71	Q 71	Q 68

1982	1983	1984	1985
NA	NA	NA	NA

Y023 - INDICATE HOW MUCH YOU AGREE OR DISAGREE WITH THE FOLLOWING STATEMENTS. SELECT ONE RESPONSE FOR EACH STATEMENT FROM THE FOLLOWING SCALE:

THE ARMY PROVIDES AN EXCELLENT OPPORTUNITY TO OBTAIN MONEY FOR A COLLEGE OR VOCATIONAL EDUCATION.

RAW DATA

| COLS | LENGTH |
| 0259-0260 | 2

SAS	DATASET	POSITION
-	119	

FREQ	PERCENT	VALUE	MEANING
133	2.1	•	NO RESPONSE
9	.1	A.	MULTIPLE RESPONSE ERROR
49	.8	1	DISAGREE COMPLETELY
88	1.4	2	DISAGREE SOMEWHAT
376	5.9	3	NEITHER AGREE NOR DISAGREE
1243	19.5	4	AGREE SOMEWHAT
4476	70.2	5	AGREE COMPLETELY
6374	100.0	TOTALS	

LOCATIONS IN 1986 SURVEY

20011110110 111 1900 1011111					
Α	В	С	D		
Q 72	Q 72	Q 72	Q 69		

Y024

- INDICATE HOW MUCH YOU AGREE OR DISAGREE WITH THE FOLLOWING STATEMENTS. SELECT ONE RESPONSE FOR EACH STATEMENT FROM THE FOLLOWING SCALE:

WOMEN BELONG IN THE ARMY AS MUCH AS MEN.

RAW DATA

SAS	DATASET	POSITION
	120	

FREQ	PERCENT	VALUE	MEANING
147	2.3	•	NO RESPONSE
4	.1	A	MULTIPLE RESPONSE ERROR
320	5.0	1	DISAGREE COMPLETELY
378	5.9	2	DISAGREE SOMEWHAT
1149	18.0	3	NEITHER AGREE NOR DISAGREE
1338	21.0	4	AGREE SOMEWHAT
3038	47.7	5	AGREE COMPLETELY
6374	100.0	TOTALS	

LOCATIONS IN 1986 SURVEY

Α	В	С	D	
Q 73	Q 73	Q 73	Q 70	

1982	1983	1984	1985
NA	NA	NA	NA

Y025 - INDICATE HOW MUCH YOU AGREE OR DISAGREE WITH THE FOLLOWING STATEMENTS. SELECT ONE RESPONSE FOR EACH STATEMENT FROM THE FOLLOWING SCALE:

THE ARMY EXPERIENCE IS AS BENEFICIAL FOR WOMEN AS IT IS FOR MEN.

RAW DATA

•	COLS	LENGTH	SAS
	0263-0264	2	

SAS	DATASET	POSITION
	121	

FREQ	PERCENT	VALUE	MEANING
148	2.3		NO RESPONSE
3		Α	MULTIPLE RESPONSE ERROR
172	2.7	1	DISAGREE COMPLETELY
283	4.4	2	DISAGREE SOMEWHAT
1120	17.6	3	NEITHER AGREE NOR DISAGREE
1206	18.9	4	AGREE SOMEWHAT
3442	54.0	5	AGREE COMPLETELY
6374	99.9	TOTALS	

PERCENT TOTAL DOES NOT = 100 DUE TO ROUNDING ERROR.

LOCATIONS IN 1986 SURVEY

A	В	С	D	
Q 74	Q 74	Q 74	Q 71	

| ITEM HISTORY | 1982 | 1983 | 1984 | 1985

Y026 - INDICATE HOW MUCH YOU AGREE OR DISAGREE WITH THE FOLLOWING STATEMENTS. SELECT ONE RESPONSE FOR EACH STATEMENT FROM THE FOLLOWING SCALE:

THE ARMY PROVIDES WOMEN AN OPPORTUNITY TO PROVE THEMSELVES.

RAW DA	ATA
COLS	LENGTH
0265-0266	

SAS	DATASET	POSITION
	122	

FREQ	PERCENT	VALUE	MEANING
159	2.5	•	NO RESPONSE
2		A	MULTIPLE RESPONSE ERROR
175	2.7	1	DISAGREE COMPLETELY
182	2.9	2	DISAGREE SOMEWHAT
1136	17.8	3	NEITHER AGREE NOR DISAGREE
1468	23.0	4	AGREE SOMEWHAT
3252	51.0	5	AGREE COMPLETELY
6374	99.9	TOTALS	

PERCENT TOTAL DOES NOT = 100 DUE TO ROUNDING ERROR.

LOCATIONS IN 1986 SURVEY

Α	В	C	D
Q 75	Q 75	Q 75	Q 72

| TEM HISTORY | 1982 | 1983 | 1984 | 1985 | 1984 | 1985 |

Y027 - INDICATE HOW MUCH YOU AGREE OR DISAGREE WITH THE FOLLOWING STATEMENTS. SELECT ONE RESPONSE FOR EACH STATEMENT FROM THE FOLLOWING SCALE:

THE ARMY OFFERS AN OPPORTUNITY TO PROVIDE SERVICE TO YOUR COUNTRY.

RAW DATA

COLS	LENGTH
0267-0268	2

SAS	DATASET	POSITION
	123	

FREQ	PERCENT	VALUE	MEANING
162	2.5	•	NO RESPONSE
56	.9	1	DISAGREE COMPLETELY
52	.8	2	DISAGREE SOMEWHAT
369	5.8	3	NEITHER AGREE NOR DISAGREE
1074	16.8	4	AGREE SOMEWHAT
4661	73.1	5	AGREE COMPLETELY
6374	99.9	TOTALS	

PERCENT TOTAL DOES NOT = 100 DUE TO ROUNDING ERROR.

LOCATIONS IN 1986 SURVEY

Α	В	С	D
Q 76	Q 76	Q 76	Q 73

1982	1983	1984	1985
NA	NA	NA	NA

WHY DID YOU CHOOSE THE PARTICULAR UNIT YOU ENLISTED IN?

U330A - ONLY UNIT WHERE I LIVED

RAW DATA

COLS	LENGTH	SAS DATASET POSITION
0269-0270	2	124

FREQ	PERCENT	VALUE	MEANING
145	2.3		NO RESPONSE
4501	70.6	0	NOT MARKED
1728	27.1	1	MARKED
6374	100.0	TOTALS	

LOCATIONS IN 1986 SURVEY

Α	В	С	D
			Q 74A

1982	1983	1984	1985
NA	CHN^	CHN^	CHN^

WHY DID YOU CHOOSE THE PARTICULAR UNIT YOU ENLISTED IN?

U330B - ONLY UNIT WITH OPENINGS

RAW DA	ATA
COLS	LENGTH
0271-0272	2

SAS	DATASET	POSITION
	125	

FREQ	PERCENT	VALUE	MEANING
145	2.3	•	NO RESPONSE
5409	84.9	0	NOT MARKED
820	12.9	1	MARKED
6374	100.1	TOTALS	

PERCENT TOTAL DOES NOT = 100 DUE TO ROUNDING ERROR.

LOCATIONS IN 1986 SURVEY

Α	В	C	D
			Q 74B

1982	1983	1984	1985
NA	CHN^	CHN^	CHN^

WHY DID YOU CHOOSE THE PARTICULAR UNIT YOU ENLISTED IN?

U330C - ONLY UNIT THAT PROVIDED THE KIND OF TRAINING THAT I WANTED

RAW DATA

COLS	LENGTH
0273-0274	2

SAS	DATASET	POSITION
	126	

FREQ	PERCENT	VALUE	MEANING
145	2.3		NO RESPONSE
4693	73.6	0	NOT MARKED
1536	24.1	1	MARKED
6374	100.0	TOTALS	

LOCATIONS IN 1986 SURVEY

Α	В	С	D
			Q 74C

1982	1983	1984	1985
NA	CHN^	CHN^	CHN^

WHY DID YOU CHOOSE THE PARTICULAR UNIT YOU ENLISTED IN?

U330D - RECRUITER RECOMMENDED IT

RAW DATA				
COLS	LENGTH			
0275-0276	2			

SAS	DATASET	POSITION
	127	

FREQ	PERCENT	VALUE	MEANING
145	2.3		NO RESPONSE
4969	78.0	0	NOT MARKED
1260	19.8	ì	MARKED
6374	100.1	TOTALS	

PERCENT TOTAL DOES NOT = 100 DUE TO ROUNDING ERROR.

LOCATIONS IN 1986 SURVEY

EGGMTTONG TH 1500 GGMTET						
1	Α	В	С	D		
j				Q 74D		

1	1982	1983	1984	1985
	NA	CHN^	CHN^	CHN^

WHY DID YOU CHOOSE THE PARTICULAR UNIT YOU ENLISTED IN?

U330E - OTHER REASONS

RAW DATA
COLS | LENGTH

0277-0278

SAS	DATASET	POSITION
	128	

FREQ	PERCENT	VALUE	MEANING
145	2.3	•	NO RESPONSE
3937	61.8	0	NOT MARKED
2292	36.0	1	MARKED
6374	100.1	TOTALS	

PERCENT TOTAL DOES NOT = 100 DUE TO ROUNDING ERROR.

LOCATIONS IN 1986 SURVEY

A	В	С	D
			Q 74E

| TEM HISTORY | 1982 | 1983 | 1984 | 1985 | NA | CHN^ | CHN^ | CHN^ | CHN^ |

Y124 - USE THE FOLLOWING SCALE TO RATE HOW IMPORTANT EACH OF THE REASONS LISTED BELOW WAS IN YOUR DECISION TO ENLIST IN THE U.S. ARMY RESERVE OR ARMY NATIONAL GUARD RATHER THAN THE REGULAR ACTIVE DUTY ARMY.

I WANTED TO SERVE AMERICA WHILE STAYING IN MY HOME TOWN

RAW DATA COLS LENGTH 0279-0280

SAS DATASET POSITION 129

FREQ	PERCENT	VALUE	MEANING	
181	2.8	•	NO RESPONSE	
10	.2	A	MULTIPLE RESPONSE ERROR	
1494	23.4	1	NOT AT ALL IMPORTANT	
2026	31.8	2	SOMEWHAT IMPORTANT	
1925	30.2	3	VERY IMPORTANT	
738	11.6	4	I WOULD NOT HAVE ENLISTED EXCEPT FOR THIS	
			REASON	
6374	100.0	TOTALS		

LOCATIONS IN 1986 SURVEY

 	CHITOHS IN	1300 3010	/ L I
Α	В	С	D
			Q 75

ITEM HISTORY 1982 1984 1985 1983 NA NA NA NA

Y125 - USE THE FOLLOWING SCALE TO RATE HOW IMPORTANT EACH OF THE REASONS LISTED BELOW WAS IN YOUR DECISION TO ENLIST IN THE U.S. ARMY RESERVE OR ARMY NATIONAL GUARD RATHER THAN THE REGULAR ACTIVE DUTY ARMY.

> I WANTED TO SERVE PART-TIME IN THE MILITARY WHILE WORKING IN A CIVILIAN JOB

RAW D	ATA
COLS	LENGTH
0281-0282	2

SAS	DATASET	POSITION
	130	

FREQ	PERCENT	VALUE	MEANING	
171	2.7		NO RESPONSE	
11	.2	Α	MULTIPLE RESPONSE ERROR	
1091	17.1	1	NOT AT ALL IMPORTANT	
1612	25.3	2	SOMEWHAT IMPORTANT	
2497	39.2	3	VERY IMPORTANT	
992	15.6	4	I WOULD NOT HAVE ENLISTED EXCEPT FOR THIS	
			REASON	
6374	100.1	TOTALS		

PERCENT TOTAL DOES NOT = 100 DUE TO ROUNDING ERROR.

A	В	С	D
			Q 76

	ITEM H	ISTORY	
!	1983	1984	1985

Y126 - USE THE FOLLOWING SCALE TO RATE HOW IMPORTANT EACH OF THE REASONS LISTED BELOW WAS IN YOUR DECISION TO ENLIST IN THE U.S. ARMY RESERVE OR ARMY NATIONAL GUARD RATHER THAN THE REGULAR ACTIVE DUTY ARMY.

I WANTED TO SERVE MY OWN COMMUNITY

RAW DATA

COLS	LENGTH	
0283-0284	2	

SAS	DATASET	POSITION
	131	

FREQ	PERCENT	VALUE	MEANING
206	3.2		NO RESPONSE
7	.1	A	MULTIPLE RESPONSE ERROR
1756	27.5	1	NOT AT ALL IMPORTANT
2392	37.5	2	SOMEWHAT IMPORTANT
1682	26.4	3	VERY IMPORTANT
331	5.2	4	I WOULD NOT HAVE ENLISTED EXCEPT FOR THIS REASON
6374	99.9	TOTALS	

PERCENT TOTAL DOES NOT = 100 DUE TO ROUNDING ERROR.

LOCATIONS IN 1986 SURVEY

A	В	С	D
			Q 77

1982	1983	1984	1985
NA	NA	NA	NA

Y127 - USE THE FOLLOWING SCALE TO RATE HOW IMPORTANT EACH OF THE REASONS LISTED BELOW WAS IN YOUR DECISION TO ENLIST IN THE U.S. ARMY RESERVE OR ARMY NATIONAL GUARD RATHER THAN THE REGULAR ACTIVE DUTY ARMY.

I WANTED INTERESTING AND EXCITING WEEKENDS

RAW [DATA
COLS	LENGTH
0285-0286	2

SAS	DATASET	POSITION
	132	

FREQ	PERCENT	VALUE	MEANING
226	3.5	•	NO RESPONSE
5	.1	Α	MULTIPLE RESPONSE ERROR
1969	30.9	1	NOT AT ALL IMPORTANT
2188	34.3	2	SOMEWHAT IMPORTANT
1607	25.2	3	VERY IMPORTANT
379	5.9	4	I WOULD NOT HAVE ENLISTED EXCEPT FOR THIS REASON
6374	99.9	TOTALS	

PERCENT TOTAL DOES NOT = 100 DUE TO ROUNDING ERROR.

	ITEM H	ISTORY	
1982	1983	1984	1985
NA	NA	NA	NA

Y128 - PLEASE USE THE FOLLOWING SCALE TO RATE HOW IMPORTANT EACH OF THE REASONS LISTED BELOW WAS IN YOUR DECISION TO ENLIST IN THE U.S. ARMY RESERVE OR ARMY NATIONAL GUARD RATHER THAN THE REGULAR ACTIVE DUTY ARMY.

I WANTED TO PARTICIPATE IN A TIME-HONORED AMERICAN TRADITION

RAW DATA

COLS	LENGTH
0287-0288	2

SAS	DATASET	POSITION
	133	

FREQ	PERCENT	VALUE	MEANING
228	3.6		NO RESPONSE
4	.1	A	MULTIPLE RESPONSE ERROR
1761	27.6	1	NOT AT ALL IMPORTANT
2159	33.9	2	SOMEWHAT IMPORTANT
1800	28.2	3	VERY IMPORTANT
422	6.6	4	I WOULD NOT HAVE ENLISTED EXCEPT FOR THIS
			REASON
6374	100.0	TOTALS	

LOCATIONS IN 1986 SURVEY

A	В	С	D
			0 79

1982	1983	1984	1985
NA	NA	NA	NA

DID YOU TALK TO A RECRUITER FOR ANOTHER SERVICE BEFORE YOU SIGNED YOUR ENLISTMENT CONTRACT?

VO27A - DID YOU TALK TO A RECRUITER FOR ANOTHER SERVICE BEFORE YOU SIGNED YOUR ENLISTMENT CONTRACT?

	RAW DATA				
1	COLS	LENGTH			
	0289-0290	2			

SAS	DATASET	POSITION
	134	

FREQ	PERCENT	VALUE	MEANING
155	2.4		NO RESPONSE
1		A	MULTIPLE RESPONSE ERROR
47	.7	L	INVALID SKIP
198	3.1	M	IMPLIED CONTINUATION
2795	43.9	0	YES
3178	49.9	1	NO - GO TO QUESTION #81
6374	100.0	TOTALS	

Α	В	С	D
Q 87A	Q 87A	Q 87A	AC8 Q

ITEM HISTORY				
1982	1983	1984	1985	
NA	CHN^	NA	NA	

DID YOU TALK TO A RECRUITER FOR ANOTHER SERVICE BEFORE YOU SIGNED YOUR ENLISTMENT CONTRACT?

WHICH SERVICE?

VO27L - ARMY (REGULAR ACTIVE DUTY)

RAW DATA			
COLS	LENGTH		
0291-0292	2		

SAS	DATASET	POSITION
	135	

FREQ	PERCENT	VALUE	MEANING
169	2.7		NO RESPONSE
3178	49.9	С	VALID SKIP
1693	26.6	0	NOT MARKED
1334	20.9	1	MARKED
6374	100.1	TOTALS	

PERCENT TOTAL DOES NOT = 100 DUE TO ROUNDING ERROR.

 | TEM HISTORY | 1982 | 1983 | 1984 | 1985 | NA | CHN^ | NA | NA |

DID YOU TALK TO A RECRUITER FOR ANOTHER SERVICE BEFORE YOU SIGNED YOUR ENLISTMENT CONTRACT?

WHICH SERVICE?

VO27B - ARMY RESERVE

RAW DA	ATA
COLS	LENGTH
0293-0294	2

SAS	DATASET	POSITION
	136	

FREQ	PERCENT	VALUE	MEANING
169	2.7		NO RESPONSE
3178	49.9	С	VALID SKIP
2481	38.9	0	NOT MARKED
546	8.6	1	MARKED
6374	100.1	TOTALS	

PERCENT TOTAL DOES NOT = 100 DUE TO ROUNDING ERROR.

A	В	С	D	
Q 87BO1	Q 87B01	Q 87B01	Q 80B02	

	ITEM H	STORY	
1982	1983	1984	1985
NA	CHN^	NA	NA

DID YOU TALK TO A RECRUITER FOR ANOTHER SERVICE BEFORE YOU SIGNED YOUR ENLISTMENT CONTRACT?

WHICH SERVICE?

VO27C - ARMY NATIONAL GUARD

RAW DA	ATA
COLS	LENGTH
0295-0296	

SAS	DATASET	POSITION
	137	

FREQ	PERCENT	VALUE_	MEANING
169	2.7	•	NO RESPONSE
3178	49.9	С	VALID SKIP
2548	40.0	0	NOT MARKED
479	7.5	1	MARKED
6374	100.1	TOTALS	

PERCENT TOTAL DOES NOT = 100 DUE TO ROUNDING ERROR.

LOCATIONS IN 1986 SURVEY

A B C D

Q 87802 Q 87802 Q 87802 Q 80803

| TEM HISTORY | 1982 | 1983 | 1984 | 1985 | NA | CHN^ | NA | NA

DID YOU TALK TO A RECRUITER FOR ANOTHER SERVICE BEFORE YOU SIGNED YOUR ENLISTMENT CONTRACT?

WHICH SERVICE?

VO27D - AIR FORCE (REGULAR ACTIVE DUTY)

RAW DA	ATA
COLS	LENGTH
0297-0298	2

SAS	DATASET	POSITION
	138	

FREQ	PERCENT	VALUE	MEANING
169	2.7	•	NO RESPONSE
3178	49.9	С	VALID SKIP
2078	32.6	0	NOT MARKED
949	14.9	1	MARKED
6374	100.1	TOTALS	

PERCENT TOTAL DOES NOT = 100 DUE TO ROUNDING ERROR.

LOCATIONS IN 1986 SURVEY

A B C D

Q 87803 Q 87803 Q 87803 Q 80804

		ISTURY		
1982	1983	1984	1985	ľ
NA	CHN^	NA	NA	l

DID YOU TALK TO A RECRUITER FOR ANOTHER SERVICE BEFORE YOU SIGNED YOUR ENLISTMENT CONTRACT?

WHICH SERVICE?

VO27E - AIR FORCE RESERVE

RAW DA	ATA
COLS	LENGTH
0299-0300	2

SAS	DATASET	POSITION
	139	

FREQ	PERCENT	VALUE	MEANING
169	2.7		NO RESPONSE
3178	49.9	С	VALID SKIP
2571	40.3	0	NOT MARKED
456	7.2	1	MARKED
6374	100.1	TOTALS	

PERCENT TOTAL DOES NOT = 100 DUE TO ROUNDING ERROR.

LOCATIONS IN 1986 SURVEY

A	В	CD		
Q 87B04	Q 87B04	Q 87BO4	Q 80B05	

ITEM HISTORY 1982 1983 1984 1985 CHN^

DID YOU TALK TO A RECRUITER FOR ANOTHER SERVICE BEFORE YOU SIGNED YOUR ENLISTMENT CONTRACT?

WHICH SERVICE?

VO27F - AIR NATIONAL GUARD

RAW D	ATA
OLS	LENGTH
11-0202	2

SAS	DATASET	POSITION
	140	

FREQ	PERCENT	VALUE	MEANING
169	2.7		NO RESPONSE
3178	49.9	С	VALID SKIP
2753	43.2	0	NOT MARKED
274	4.3	1	MARKED
6374	100.1	TOTALS	

PERCENT TOTAL DOES NOT = 100 DUE TO ROUNDING ERROR.

LOCATIONS IN 1986 SURVEY

A B C D

Q 87805 Q 87805 Q 87805 Q 80806

| TEM HISTORY | 1982 | 1983 | 1984 | 1985 | NA | CHN^ | NA | NA |

DID YOU TALK TO A RECRUITER FOR ANOTHER SERVICE BEFORE YOU SIGNED YOUR ENLISTMENT CONTRACT?

WHICH SERVICE?

VO27G - NAVY (REGULAR ACTIVE DUTY)

RAW DATA

COLS	LENGTH
0303-0304	2

SAS	DATASET	POSITION
	141	

FREQ	PERCENT	VALUE	MEANING
169	2.7		NO RESPONSE
3178	49.9	С	VALID SKIP
2080	32.6	0	NOT MARKED
947	14.9	1	MARKED
6374	100.1	TOTALS	

PERCENT TOTAL DOES NOT = 100 DUE TO ROUNDING ERROR.

_			. 700 00111	
T	A	В	С	D
\perp	Q 87B06	Q 87B06	Q 87B06	Q 80B07

	Y-2100	IIEM H	STURY	
-	1982	1983	1984	1985
	NA	CHN^	NA	NA

DID YOU TALK TO A RECRUITER FOR ANOTHER SERVICE BEFORE YOU SIGNED YOUR ENLISTMENT CONTRACT?

WHICH SERVICE?

VO27H - NAVY RESERVE

RAW DA	ATA
COLS	LENGTH
305-0306	2

SAS	DATASET	POSITION
	142	

FREQ	PERCENT	VALUE	MEANING
169	2.7	•	NO RESPONSE
3178	49.9	С	VALID SKIP
2671	41.9	0	NOT MARKED
356	5.6	1	MARKED
6374	100.1	TOTALS	

PERCENT TOTAL DOES NOT = 100 DUE TO ROUNDING ERROR.

LOCATIONS IN 1986 SURVEY

A	В	С	D
Q 87B07	Q 87B07	Q 87B07	Q 80B08

| TEM HISTORY | 1982 | 1983 | 1984 | 1985 | NA | CHN^ | NA | NA |

DID YOU TALK TO A RECRUITER FOR ANOTHER SERVICE BEFORE YOU SIGNED YOUR ENLISTMENT CONTRACT?

WHICH SERVICE?

VO271 - MARINE CORPS (REGULAR ACTIVE DUTY)

RAW DA	ATA
COLS	LENGTH
0307-0308	2

SAS	DATASET	POSITION
	11.3	

FREQ	PERCENT	VALUE	MEANING
169	2.7		NO RESPONSE
3178	49.9	С	VALID SKIP
2023	31.7	0	NOT MARKED
1004	15.8	1	MARKED
6374	100.1	TOTALS	

PERCENT TOTAL DOES NOT = 100 DUE TO ROUNDING ERROR.

LOCATIONS IN 1986 SURVEY

A B C D
Q 87808 Q 87808 Q 87808 Q 80809

DID YOU TALK TO A RECRUITER FOR ANOTHER SERVICE BEFORE YOU SIGNED YOUR ENLISTMENT CONTRACT?

WHICH SERVICE?

VO27J - MARINE CORPS RESERVE

RAW DATA

COLS	LENGTH	SAS DATASET POSITION
0309-0310	2	144

FREQ	PERCENT	VALUE	MEANING
169	2.7		NO RESPONSE
3178	49.9	С	VALID SKIP
2576	40.4	0	NOT MARKED
451	7.1	1	MARKED
6374	100.1	TOTALS	

PERCENT TOTAL DOES NOT = 100 DUE TO ROUNDING ERROR.

LOCATIONS IN 1986 SURVEY

Α	В	С	D	
Q 87B09	Q 87B09	Q 87B09	Q 80B10	

| TEM HISTORY | 1982 | 1983 | 1984 | 1985 | NA | CHN^ | NA | NA |

DID YOU TALK TO A RECRUITER FOR ANOTHER SERVICE BEFORE YOU SIGNED YOUR ENLISTMENT CONTRACT?

WHICH SERVICE?

VO27K - COAST GUARD

RAW DA	ATA
COLS	LENGTH
0311-0312	2

SAS	DATASET	POSITION
	145	

FREQ	PERCENT	VALUE	MEANING
169	2.7		NO RESPONSE
3178	49.9	C	VALID SKIP
2832	44.4	0	NOT MARKED
195	3.1	1	MARKED
6374	100.1	TOTALS	

PERCENT TOTAL DOES NOT = 100 DUE TO ROUNDING ERROR.

A	В	С	D
Q 87B10	Q 87B10	Q 87B10	Q 80B11

			ISTORY		
Ī	1982	1983	1984	1985_	ľ
	NA	NA	NA	NA	l

TO50 - HOW SATISFIED ARE YOU WITH THE INFORMATION YOUR RECRUITER GAVE YOU ABOUT THE KIND OF WORK YOU WILL BE DOING IN YOUR MILITARY JOB?

RAW DATA

| COLS | LENGTH |
| 0313-0314 | 2

SAS	DATASET	POS	IT	ION
	146			

FREQ	PERCENT	VALUE	MEANING
52	-8		NO RESPONSE
9	.1	A	MULTIPLE RESPONSE ERROR
118	1.9	1	I DO NOT KNOW WHAT JOB I SIGNED UP FOR
1799	28.2	2	VERY SATISFIED
1963	30.8	3	SOMEWHAT SATISFIED
1139	17.9	4	NEITHER SATISFIED NOR DISSATISFIED
814	12.8	5	SOMEWHAT DISSATISFIED
480	7.5	6	VERY DISSATISFIED
6374	100.0	TOTALS	

A	В	C	D
Q 88	Q 88	Q 88	Q 81

	ITEM H.	ISTORY	
1982	1983	1984	1985
NA	YES*	YES*	YES*

- HOW SATISFIED ARE YOU WITH THE INFORMATION THE ARMY GUIDANCE COUNSELOR GAVE YOU ABOUT THE KIND OF WORK YOU WILL BE DOING IN YOUR MILITARY JOB?

RAW DATA			
COLS	LENGTH		
0315-0316	2		

SAS	DATASET	POSITION
	147	

FREQ	PERCENT	VALUE	MEANING
98	1.5		NO RESPONSE
4	.1	A	MULTIPLE RESPONSE ERROR
97	1.5	1	I DO NOT KNOW WHAT JOB I SIGNED UP FOR
1508	23.7	2	VERY SATISFIED
2036	31.9	3	SOMEWHAT SATISFIED
1594	25.0	4	NEITHER SATISFIED NOR DISSATISFIED
581	9.1	5	SOMEWHAT DISSATISFIED
456	7.2	6	VERY DISSATISFIED
6374	100.0	TOTALS	

LOCATIONS IN 1986 SURVEY

Α	В	C	D	T
Q 89	Q 89	Q 89	Q 82	

!TEM HISTORY 2 | 1983 | 1984 | 1985 | YES* | YES* | YES*

U220 - HOW FAR DO YOU HAVE TO TRAVEL (FROM HOME OR WORK) TO YOUR UNIT FACILITIES FOR DRILLS AND MEETINGS?

RAW DATA
| COLS | LENGTH | 0317-0318 | 2

SAS DATASET POSITION
148

FREQ	PERCENT	VALUE	MEANING
29	.5	•	NO RESPONSE
11	. 2	A	MULTIPLE RESPONSE ERROR
300	4.7	1	LESS THAN 1 MILE
1142	17.9	2	1 TO 5 MILES
899	14.1	3	6 TO 10 MILES
695	10.9	4	11 TO 15 MILES
704	11.0	5	16 TO 20 MILES
789	12.4	6	21 TO 30 MILES
813	12.8	7	31 TO 50 MILES
723	11.3	8	OVER 50 MILES
216	3.4	9	I DON'T KNOW
53	.8	10	DOES NOT APPLY: I'M IN THE INDIVIDUAL READY
			RESERVE OR INACTIVE NATIONAL GUARD
6374	100.0	TOTALS	

LOCATIONS IN 1986 SURVEY

	The state of the s	1 6	1 2
Α	l R	L L	U
			Q 83

1982	1983	1984	1985
NA	YES*	YES*	YES*

- HOW LONG DOES IT TAKE YOU TO GET (FROM HOME OR WORK)
TO YOUR UNIT FACILITIES TO ATTEND DRILLS AND MEETINGS?

RAW DATA				
COLS	LENGTH			
0319-0320	2			

SAS	DATASET	POSITION
	149	

FREQ	PERCENT	VALUE	MEANING
56	.9		NO RESPONSE
9	.1	A	MULTIPLE RESPONSE ERROR
1706	26.8	1	15 MINUTES OR LESS
1468	23.0	2	16 TO 25 MINUTES
925	14.5	3	26 TO 35 MINUTES
587	9.2	4	36 TO 45 MINUTES
643	10.1	5	45 MINUTES TO AN HOUR
637	10.0	6	MORE THAN AN HOUR
289	4.5	7	: DON'T KNOW
54	.8	8	DOES NOT APPLY: I'M IN THE INDIVIDUAL READY
0.700.0			RESERVE OR INACTIVE NATIONAL GUARD
6374	99.9	TOTALS	

PERCENT TOTAL DOES NOT = 100 DUE TO ROUNDING ERROR.

LO	CATIONS IN	1986 SUR	VEY
A	В	C	D
			Q 84

	ITEM H	ISTORY	
1982	1983	1984	1985
NA	YES*	YES*	YES*

HOW DO/WILL YOU TRAVEL TO YOUR UNIT FOR DRILLS AND MEETINGS?

V222A - OWN CAR

RAW DATA

COLS	LENGTH
0321-0322	2

SAS	DATASET	POSITION
	150	

FREQ	PERCENT	VALUE	MEANING
40	.6		NO RESPONSE
2272	35.6	0	NOT MARKED
4062	63.7	1	MARKED
6374	99.9	TOTALS	

PERCENT TOTAL DOES NOT = 100 DUE TO ROUNDING ERROR.

A	В	С	D	
			Q 85A	

		ITEM H	ISTORY		
Γ	1982	1983	1984	1985	ľ
	NA	NA	YES+	YES	Ì

HOW DO/WILL YOU TRAVEL TO YOUR UNIT FOR DRILLS AND MEETINGS?

V222B - FAMILY-OWNED CAR

RAW DA	ATA
COLS	LENGTH
0323-0324	2

SAS	DATASET	POSITION
	151	

FREQ	PERCENT	VALUE	MEANING
40	.6		NO RESPONSE
4824	75.7	0	NOT MARKED
1510	23.7	1	MARKED
6374	100.0	TOTALS	

LOCATIONS IN 1986 SURVEY

	LUCKITUMS IN	1 700 501	V L 1
A	В	С	D
		7	Q 85B

| TEM HISTORY | 1982 | 1983 | 1984 | 1985 | 1984 | 1985 | 1984 | 1985 | 1985 | 1985 | 1985 | 1985 | 1985 | 1985 | 1985 | 1985 | 1985 | 1985 | 1985 | 1985 | 1985 | 1985 | 1985 | 1985 | 1985 | 1985 | 1985 | 1985 | 1985 | 1985 | 1985 | 1985 | 1985 | 1985 | 1985 | 1985 | 1985 | 1985 | 1985 | 1985 | 1985 | 1985 | 1985 | 1985 | 1985 | 1985 | 1985 | 1985 | 1985 | 1985 | 1985 | 1985 | 1985 | 1985 | 1985 | 1985 | 1985 | 1985 | 1985 | 1985 | 1985 | 1985 | 1985 | 1985 | 1985 | 1985 | 1985 | 1985 | 1985 | 1985 | 1985 | 1985 | 1985 | 1985 | 1985 | 1985 | 1985 | 1985 | 1985 | 1985 | 1985 | 1985 | 1985 | 1985 | 1985 | 1985 | 1985 | 1985 | 1985 | 1985 | 1985 | 1985 | 1985 | 1985 | 1985 | 1985 | 1985 | 1985 | 1985 | 1985 | 1985 | 1985 | 1985 | 1985 | 1985 | 1985 | 1985 | 1985 | 1985 | 1985 | 1985 | 1985 | 1985 | 1985 | 1985 | 1985 | 1985 | 1985 | 1985 | 1985 | 1985 | 1985 | 1985 | 1985 | 1985 | 1985 | 1985 | 1985 | 1985 | 1985 | 1985 | 1985 | 1985 | 1985 | 1985 | 1985 | 1985 | 1985 | 1985 | 1985 | 1985 | 1985 | 1985 | 1985 | 1985 | 1985 | 1985 | 1985 | 1985 | 1985 | 1985 | 1985 | 1985 | 1985 | 1985 | 1985 | 1985 | 1985 | 1985 | 1985 | 1985 | 1985 | 1985 | 1985 | 1985 | 1985 | 1985 | 1985 | 1985 | 1985 | 1985 | 1985 | 1985 | 1985 | 1985 | 1985 | 1985 | 1985 | 1985 | 1985 | 1985 | 1985 | 1985 | 1985 | 1985 | 1985 | 1985 | 1985 | 1985 | 1985 | 1985 | 1985 | 1985 | 1985 | 1985 | 1985 | 1985 | 1985 | 1985 | 1985 | 1985 | 1985 | 1985 | 1985 | 1985 | 1985 | 1985 | 1985 | 1985 | 1985 | 1985 | 1985 | 1985 | 1985 | 1985 | 1985 | 1985 | 1985 | 1985 | 1985 | 1985 | 1985 | 1985 | 1985 | 1985 | 1985 | 1985 | 1985 | 1985 | 1985 | 1985 | 1985 | 1985 | 1985 | 1985 | 1985 | 1985 | 1985 | 1985 | 1985 | 1985 | 1985 | 1985 | 1985 | 1985 | 1985 | 1985 | 1985 | 1985 | 1985 | 1985 | 1985 | 1985 | 1985 | 1985 | 1985 | 1985 | 1985 | 1985 | 1985 | 1985 | 1985 | 1985 | 1985 | 1985 | 1985 | 1985 | 1985 | 1985 | 1985 | 1985 | 1985 | 1985 | 1985 | 1985 | 1985 | 1985 | 1985 | 1985 | 1985 | 1985 | 1985 | 1985 | 1985 | 1985 | 1985 | 1985 | 1985 | 1985 | 1985 |

HOW DO/WILL YOU TRAVEL TO YOUR UNIT FOR DRILLS AND MEETINGS?

V222C - CARPOOL WITH OTHER UNIT MEMBERS

RAW DATA

COLS	LENGTH	TS
0325-0326	2	

SAS	DATASET	POSITION
	152	

FREQ	PERCENT	VALUE	MEANING
40	.6	•	NO RESPONSE
5166	81.0	0	NOT MARKED
1168	18.3	1	MARKED
6374	99.9	TOTALS	

PERCENT TOTAL DOES NOT = 100 DUE TO ROUNDING ERROR.

LOCATIONS IN 1986 SURVEY ITEM HISTORY

A	В	С	D
			Q 85C

1982	1983	1984	1985
NA	NA	YES+	YES

HOW DO/WILL YOU TRAVEL TO YOUR UNIT FOR DRILLS AND MEETINGS?

V222D - PUBLIC TRANSPORTATION

RAW DA	ATA
COLS	LENGTH
0327-0328	2

SAS	DATASET	POSITION
	153	

FREQ	PERCENT	VALUE	MEANING
40	.6		NO RESPONSE
5977	93.8	0	NOT MARKED
357	5.6	1	MARKED
6374	100.0	TOTALS	

LOCATIONS IN 1986 SURVEY

		CALLONS IN	1700 30111	- 1
Τ	A	В	С	D
1				Q 85D

| TEM HISTORY | 1982 | 1983 | 1984 | 1985 | 1984 | 1985 | 1984 | 1985 | 1985 | 1985 | 1985 | 1985 | 1985 | 1985 | 1985 | 1985 | 1985 | 1985 | 1985 | 1985 | 1985 | 1985 | 1985 | 1985 | 1985 | 1985 | 1985 | 1985 | 1985 | 1985 | 1985 | 1985 | 1985 | 1985 | 1985 | 1985 | 1985 | 1985 | 1985 | 1985 | 1985 | 1985 | 1985 | 1985 | 1985 | 1985 | 1985 | 1985 | 1985 | 1985 | 1985 | 1985 | 1985 | 1985 | 1985 | 1985 | 1985 | 1985 | 1985 | 1985 | 1985 | 1985 | 1985 | 1985 | 1985 | 1985 | 1985 | 1985 | 1985 | 1985 | 1985 | 1985 | 1985 | 1985 | 1985 | 1985 | 1985 | 1985 | 1985 | 1985 | 1985 | 1985 | 1985 | 1985 | 1985 | 1985 | 1985 | 1985 | 1985 | 1985 | 1985 | 1985 | 1985 | 1985 | 1985 | 1985 | 1985 | 1985 | 1985 | 1985 | 1985 | 1985 | 1985 | 1985 | 1985 | 1985 | 1985 | 1985 | 1985 | 1985 | 1985 | 1985 | 1985 | 1985 | 1985 | 1985 | 1985 | 1985 | 1985 | 1985 | 1985 | 1985 | 1985 | 1985 | 1985 | 1985 | 1985 | 1985 | 1985 | 1985 | 1985 | 1985 | 1985 | 1985 | 1985 | 1985 | 1985 | 1985 | 1985 | 1985 | 1985 | 1985 | 1985 | 1985 | 1985 | 1985 | 1985 | 1985 | 1985 | 1985 | 1985 | 1985 | 1985 | 1985 | 1985 | 1985 | 1985 | 1985 | 1985 | 1985 | 1985 | 1985 | 1985 | 1985 | 1985 | 1985 | 1985 | 1985 | 1985 | 1985 | 1985 | 1985 | 1985 | 1985 | 1985 | 1985 | 1985 | 1985 | 1985 | 1985 | 1985 | 1985 | 1985 | 1985 | 1985 | 1985 | 1985 | 1985 | 1985 | 1985 | 1985 | 1985 | 1985 | 1985 | 1985 | 1985 | 1985 | 1985 | 1985 | 1985 | 1985 | 1985 | 1985 | 1985 | 1985 | 1985 | 1985 | 1985 | 1985 | 1985 | 1985 | 1985 | 1985 | 1985 | 1985 | 1985 | 1985 | 1985 | 1985 | 1985 | 1985 | 1985 | 1985 | 1985 | 1985 | 1985 | 1985 | 1985 | 1985 | 1985 | 1985 | 1985 | 1985 | 1985 | 1985 | 1985 | 1985 | 1985 | 1985 | 1985 | 1985 | 1985 | 1985 | 1985 | 1985 | 1985 | 1985 | 1985 | 1985 | 1985 | 1985 | 1985 | 1985 | 1985 | 1985 | 1985 | 1985 | 1985 | 1985 | 1985 | 1985 | 1985 | 1985 | 1985 | 1985 | 1985 | 1985 | 1985 | 1985 | 1985 | 1985 | 1985 | 1985 | 1985 | 1985 | 1985 | 1985 | 1985 | 1985 | 1985 | 1985 | 1985 | 1985 | 1985 | 1985 | 1985 | 1985 | 1985 | 1985 | 1985 |

HOW DO/WILL YOU TRAVEL TO YOUR UNIT FOR DRILLS AND MEETINGS?

V222E - WALK OR BICYCLE

RAW D	ATA
COLS	LENGTH
0329-0330	2

SAS	DATASET	POSITION
	154	

FREQ	PERCENT	VALUE	MEANING
40	.6		NO RESPONSE
6013	94.3	0	NOT MARKED
321	5.0	1	MARKED
6374	99.9	TOTALS	

PERCENT TOTAL DOES NOT = 100 DUE TO ROUNDING ERROR.

LOCATIONS IN 1986 SURVEY

A B C D

Q 85E

ITEM HISTORY				
19	82	1983	1984	1985
NA		NA.	YES+	YES

HOW DO/WILL YOU TRAVEL TO YOUR UNIT FOR DRILLS AND MEETINGS?

V222F - OTHER

RAW DATA

COLS	LENGTH
0331-0332	2

SAS	DATASET	POSITION
	155	

FREQ	PERCENT	VALUE	MEANING
40	.6	•	NO RESPONSE
5967	93.6	0	NOT MARKED
367	5.8	1	MARKED
6374	100.0	TOTALS	

_	LO	SKI I UNS	111 1	300 30K	VLI
1	Α	В		С	D
					Q 85F

		ISTURY	
1982	1983	1984	1985
NA	NA	YES+	YES

HOW DO/WILL YOU TRAVEL TO YOUR UNIT FOR DRILLS AND MEETINGS?

V222G - DOES NOT APPLY; I'M IN THE INDIVIDUAL READY RESERVE OR INACTIVE NATIONAL GUARD

RAW DATA				
COLS	LENGTH			
333-0334	2			

SAS	DATASET	POSITION
	156	

FREQ	PERCENT	VALUE	MEANING
40	.6	•	NO RESPONSE
6	.1	Α	MULTIPLE RESPONSE ERROR
6279	98.5	0	NOT MARKED
49	.8	1	MARKED
6374	100.0	TOTALS	

	IIEM H	ISTURT		
1982	1983	1984	1985	T
NA	NA	YES+	YES^	

- DO YOU PLAN TO TRY AND TRANSFER FROM THE RESERVE/GUARD TO THE REGULAR ARMY BEFORE THE END OF YOUR CURRENT ENLISTMENT?

RAW D	ATA
COLS	LENGTH
0335-0336	2

SAS	DATASET	POSITION
	157	

FREQ	PERCENT	VALUE	MEANING
48	-8	•	NO RESPONSE
6	.1	Α	MULTIPLE RESPONSE ERROR
1454	22.8	1	YES
2497	39.2	2	NO
2369	37.2	3	I DON'T KNOW
6374	100.1	TOTALS	

PERCENT TOTAL DOES NOT = 100 DUE TO ROUNDING ERROR.

A B C D Q 86

ITEM HISTORY					
1982	1983	1984	1985	•	
NA	YES	YES	YES		

U224 - ARE YOU PARTICIPATING IN THE ROTC SIMULTANEOUS MEMBERSHIP PROGRAM?

| COLS | LENGTH | 0337-0338 | 2

SAS	DATASET	POSITION
	158	

FREQ	PERCENT	VALUE	MEANING
78	1.2		NO RESPONSE
17	.3	A	MULTIPLE RESPONSE ERROR
5295	83.1	1	NO
411	6.4	2	I WOULD NOT HAVE JOINED THE RESERVE/GUARD WITHOUT THE OPPORTUNITY TO PARTICIPATE IN THIS PROGRAM.
300	4.7	3	I WOULD HAVE JOINED THE RESERVE/GUARD EVEN IF THIS PROGRAM HAD NOT BEEN AVAILABLE.
273	4.3	4	I DO NOT KNOW IF I WOULD HAVE JOINED THE RESERVE/GUARD WITHOUT THIS PROGRAM.
6374	100.0	TOTALS	

LOCATIONS IN 1986 SURVEY

A	В	С	D
			0.87

-	1982	1983	1984	1985
	NA	YES	YES	YES

U225 - ARE YOU PARTICIPATING IN THE SPLIT TRAINING PROGRAM
(TAKE INDIVIDUAL ENTRY TRAINING THIS SUMMER AND
ADVANCED TRAINING NEXT SUMMER) SO AS NOT TO DISRUPT
WORK OR SCHOOL ATTENDANCE?

RAW DATA

| COLS | LENGTH | 0339-0340 | 2

SAS DA	IASEI	POS	ITI	ON
	159			П

FREQ	PERCENT	VALUE	MEANING
112	1.8		NO RESPONSE
13	.2	A	MULTIPLE RESPONSE ERROR
3455	54.2	1	NO - GO TO QUESTION #90
1779	27.9	2	I WOULD NOT HAVE JOINED THE RESERVE/GUARD WITHOUT THE OPPORTUNITY TO PARTICIPATE IN THIS PROGRAM.
370	5.8	3	I WOULD HAVE JOINED THE RESERVE/GUARD EVEN IF THIS PROGRAM HAD NOT BEEN AVAILABLE.
645	10.1	4	I DO NOT KNOW IF I WOULD HAVE JOINED THE RESERVE/GUARD WITHOUT THIS PROGRAM.
6374	100.0	TOTALS	

| TEM HISTORY | 1982 | 1983 | 1984 | 1985 | NA | YES | YES | YES |

Y129 - WHICH PHASE OF THE SPLIT TRAINING PROGRAM ARE YOU CURRENTLY STARTING?

RAW DATA

LENGTH
2

SAS	DATAS	ET	POS	IT	ION
	1	60			

FREQ	PERCENT	VALUE	MEANING
82	1.3	•	NO RESPONSE
2		A	MULTIPLE RESPONSE ERROR
2719	42.7	1	SPLIT 1; BASIC TRAINING ONLY
64	1.0	2	SPLIT 2; AIT ONLY
452	7 - 1	3	NEITHER; I AM NOT IN THE SPLIT PROGRAM
2968	46.6	4	IMPUTED NO FROM Q88
77	1.2	5	ANSWERED NO IN Q88 BUT MARKED SPLIT 1
10	. 2	6	ANSWERED NO IN Q88 BUT MARKED SPLIT 2
6374	100.1	TOTALS	

PERCENT TOTAL DOES NOT = 100 DUE TO ROUNDING ERROR.

LOCATIONS IN 1986 SURVEY

Α	В	С	D
			0.89

_						
1	1982	1983	1984	1985		
	NA	NA	NA	NA		

Y035 - IN THE BASIC NEW GI BILL PROGRAM YOU CAN CONTRIBUTE TO AN EDUCATION FUND TO WHICH THE GOVERNMENT WILL ALSO CONTRIBUTE. THE NEXT QUESTIONS CONCERN THIS BASIC NEW GI BILL PROGRAM.

HAVE YOU EVER HEARD ABOUT THE BASIC NEW GI BILL PROGRAM?

RAW DATA

COLS | LENGTH

0343-0344 | 2

SAS	DATASET	POSITION
	161	

FREQ	PERCENT	VALUE	MEANING
54	.8	•	NO RESPONSE
2		Α	MULTIPLE RESPONSE ERROR
133	2.1	L	INVALID SKIP
65	1.0	М	IMPLIED CONTINUATION
5069	79.5	1	YES
1051	16.5	2	NO - GO TO QUESTION #96
6374	99.9	TOTALS	

PERCENT TOTAL DOES NOT = 100 DUE TO ROUNDING ERROR.

 | TEM HISTORY | 1982 | 1983 | 1984 | 1985 | NA | NA | NA | NA |

Y036 - HAVE YOU TALKED TO A COUNSELOR HERE AT THE RECEPTION STATION ABOUT THE BASIC NEW GI BILL?

RAW DATA

COLS	LENGTH	SAS DATASET POSITION
0345-0346	2	162

FREQ	PERCENT	VALUE	MEANING
122	1.9	•	NO RESPONSE
1382	21.7	1	YES
3819	59.9	2	NO
1051	16.5	8	NEVER HEARD OF NEW G.I. BILL: VALID SKIP
6374	100.0	TOTALS	

LOCATIONS IN 1986 SURVEY

A	В	C	D			
Q106	Q106	Q106	Q 91			

1982	1983	1984	1985
NA	NA	NA	NA

T627 - ARE YOU ELIGIBLE FOR THE BASIC NEW GI BILL EDUCATION BENEFITS?

RAW D	ATA
COLS	LENGTH
0347-0348	2

SAS	DATASET	POSITION
	163	

FREQ	PERCENT	VALUE	MEANING
270	4.2		NO RESPONSE
4	. 1	Α	MULTIPLE RESPONSE ERROR
4269	67.0	1	YES
780	12.2	2	NO
1051	16.5	8	NEVER HEARD OF NEW G.I. BILL: VALID SKIP
6374	100.0	TOTALS	

LOCATIONS IN 1986 SURVEY

ECCNITORS IN 1900 CONVET					
•	Α	В	C	D	Т
	Q107	Q107	Q107	Q 92	_

X628 - ARE YOU GOING TO PARTICIPATE IN THE BASIC NEW GI BILL EDUCATION ASSISTANCE PLAN?

RAW DATA

| COLS | LENGTH |
| 0349-0350 | 2

SAS	DATASET	POS	ΙŤ	ION
	164			

FREQ	PERCENT	VALUE	MEANING
93	1.5		NO RESPONSE
2		A	MULTIPLE RESPONSE ERROR
123	1.9	L	INVALID SKIP
21	.3	M	IMPLIED CONTINUATION
2590	40.6	1	YES
698	11.0	2	NO - GO TO QUESTION #95
1796	28.2	3	I DON'T KNOW
1051	16.5	8	NEVER HEARD OF NEW G.I. BILL: VALID SKIP
6374	100.0	TOTALS	

LOCATIONS IN 1986 SURVEY

A	В	С	D
Q108	Q108	Q108	Q 93

1982	1983	1984	1985
NA	NA	NA	NA

X633 - DO YOU THINK THAT THIS BASIC NEW GI BILL WOULD PAY FOR YOUR ENTIRE COLLEGE EDUCATION?

RAW DATA

| COLS | LENGTH |
| 0351-0352 | 2

SAS	DATASET	POSITION
	165	

FREQ	PERCENT	VALUE	MEANING
207	3.2		NO RESPONSE
1		A	MULTIPLE RESPONSE ERROR
1208	19.0	1	YES
3209	50.3	2	NO
1051	16.5	8	NEVER HEARD OF NEW G.I. BILL: VALID SKIP
698	11.0	9	NOT PARTICIPATING: VALID SKIP
6374	100.0	TOTALS	

LOCATIONS IN 1986 SURVEY

	ECONTROLL IN 1900 CONVEY					
1	Α	В	С	D		
	Q109	Q109	Q109	Q 94	_	

| TEM HISTORY | 1982 | 1983 | 1984 | 1985 | NA | NA | NA | NA |

- DO YOU THINK THE BASIC NEW GI BILL IS MORE, LESS, OR ABOUT THE SAME AS WHAT THE NAVY, AIR FORCE, OR MARINE CORPS OFFER?

RAW DATA

COLS L	ENGTH	SAS DATASET POSITION
0353-0354	2	166

FREQ	PERCENT	VALUE	MEANING	
331	5.2		NO RESPONSE	
1		Α	MULTIPLE RESPONSE ERROR	
1246	19.5	1	MORE	
524	8.2	2	LESS	
3221	50.5	3	ABOUT THE SAME	
1051	16.5	8	NEVER HEARD OF NEW G.I. BILL: VALID SKIP	
6374	99.9	TOTALS		

PERCENT TOTAL DOES NOT = 100 DUE TO ROUNDING ERROR.

LOCATIONS IN 1986 SURVEY

A	В	С	D	-
Q110	Q110	Q110	Q 95	_

	ITEM H	ISTORY	
1982	1983	1984	1985
NA	NA	NA	NA

WHICH SERVICES OFFER A CASH ENLISTMENT BONUS IN ADDITION TO THE BASIC NEW GI BILL?

YO39A - ARMY (REGULAR ACTIVE DUTY)

RAW DATA

COLS	LENGTH	SAS DATASET POSITION
0355-0356	2	167

FREQ	PERCENT	VALUE	MEAN I NG
680	10.7		NO RESPONSE
2887	45.3	0	NOT MARKED
2807	44.0	1	MARKED
6374	100.0	TOTALS	

LOCATIONS IN 1986 SURVEY

				· - ·
1	Α	В	С	D
	Q113A	Q113A	Q113A	Q 96A

ITEM HISTORY 1983 | 1984 | 1985 1982 NA NA

WHICH SERVICES OFFER A CASH ENLISTMENT BONUS IN ADDITION TO THE BASIC NEW GI BILL?

Y039B - ARMY RESERVE

RAW DATA

COLS	LENGTH	SAS DATASET POSITION
0357-0358	2	168

FREQ	PERCENT	VALUE	MEANING
680	10.7		NO RESPONSE
2565	40.2	0	NOT MARKED
3129	49.1	- 1	MARKED
6374	100.0	TOTALS	

LOCATIONS IN 1986 SURVEY

Α	В	С	D	Ī
Q113B	Q113B	Q113B	Q 96B	l

| TEM HISTORY | 1982 | 1983 | 1984 | 1985 | NA | NA | NA | NA |

WHICH SERVICES OFFER A CASH ENLISTMENT BONUS IN ADDITION TO THE BASIC NEW GI BILL?

Y039C - ARMY NATIONAL GUARD

RAW D	ATA
COLS	LENGTH
0359-0360	2

SAS	DATASET	POSITION
	169	

FREQ	PERCENT	VALUE	MEANING
680	10.7		NO RESPONSE
2130	33.4	0	NOT MARKED
3564	55.9	1	MARKED
6374	100.0	TOTALS	

LOCATIONS IN 1986 SURVEY

A	В	C	D
Q113C	Q113C	Q113C	Q 96C

	I I EM H	ISTURY	
1982	1983	1984	1985
NA	NA	NA	NA

WHICH SERVICES OFFER A CASH ENLISTMENT BONUS IN ADDITION TO THE BASIC NEW GI BILL?

YO39D - AIR FORCE (REGULAR ACTIVE DUTY)

	RAW DA	AIA
1	COLS	LENGTH
	0361-0362	2

SAS	DATASET	POSITION
	170	

FREQ	PERCENT	VALUE	MEANING
680	10.7	•	NO RESPONSE
5014	78.7	0	NOT MARKED
680	10.7	1	MARKED
6374	100.1	TOTALS	

PERCENT TOTAL DOES NOT = 100 DUE TO ROUNDING ERROR.

LOCATIONS IN 1986 SURVEY

Α	В	С	D
Q113D	Q113D	Q113D	Q 96D

	ITEM H	ISTORY	
1982	1983	1984	1985
NA	NA	NA	NA .

WHICH SERVICES OFFER A CASH ENLISTMENT BONUS IN ADDITION TO THE BASIC NEW GI BILL?

Y039E - AIR FORCE RESERVE

RAW DATA

COLS	LENGTH	SAS DATASET POSITION
0363-0364	2	171

FREQ	PERCENT	VALUE	MEANING
680	10.7		NO RESPONSE
5159	80.9	0	NOT MARKED
535	8.4	1	MARKED
6374	100.0	TOTALS	

LOCATIONS IN 1986 SURVEY

T	A	В	C	D	
	Q113E	Q113E	Q113E	Q 96E	

| TEM HISTORY | 1982 | 1983 | 1984 | 1985 | NA | NA | NA | NA

WHICH SERVICES OFFER A CASH ENLISTMENT BONUS IN ADDITION TO THE BASIC NEW GI BILL?

YO39F - AIR NATIONAL GUARD

RAW DATA

| COLS | LENGTH |
| 0365-0366 | 2

SAS	DATASET	POSITION
	172	

FREQ	PERCENT	VALUE	MEANING
680	10.7	•	NO RESPONSE
5025	78.8	0	NOT MARKED
669	10.5	1	MARKED
6374	100.0	TOTALS	<u>-</u>

LOCATIONS IN 1986 SURVEY

Α	В	C	D
Q113F	Q113F	Q113F	Q 96F

| TEM HISTORY | 1982 | 1983 | 1984 | 1985 | NA | NA | NA | NA |

WHICH SERVICES OFFER A CASH ENLISTMENT BONUS IN ADDITION TO THE BASIC NEW GI BILL?

YO39G - NAVY (REGULAR ACTIVE DUTY)

RAW D	ATA
COLS	LENGTH
0367-0368	2

SAS	DATASET	POSITION
	173	

FREQ	PERCENT	VALUE	MEANING
680	10.7	•	NO RESPONSE
4980	78.1	0	NOT MARKED
714	11.2	1	MARKED
6374	100.0	TOTALS	

LOCATIONS IN 1986 SURVEY

A	В	C	D	
Q113G	Q113G	Q113G	Q 96G	

1982	1983	1984	1985
NA	NA	NA	NA

WHICH SERVICES OFFER A CASH ENLISTMENT BONUS IN ADDITION TO THE BASIC NEW GI BILL?

Y039H - NAVY RESERVE

RAW DA	ATA
COLS	LENGTH
0369-0370	2

SAS	DATASET	POSITION
	174	

FREQ	PERCENT	VALUE	MEANING
680	10.7	•	NO RESPONSE
5161	81.0	0	NOT MARKED
533	8.4	1	MARKED
6374	100.1	TOTALS	

PERCENT TOTAL DOES NOT = 100 DUE TO ROUNDING ERROR.

LOCATIONS IN 1986 SURVEY

	70111 1 0110 11	1 1 JOO TOIL	· · ·
Α	В	C	D
Q113H	Q113H	Q113H	Q 96H

1982	1983	1984	1985
NA	NA	NA	NA

WHICH SERVICES OFFER A CASH ENLISTMENT BONUS IN ADDITION TO THE BASIC NEW GI BILL?

Y0391 - MARINE CORPS (REGULAR ACTIVE DUTY)

MARKED

RAW DATA

659

COLS	LENGTH	SAS DATASET POSITION
0371-0372	2	175

10.3

100.0 TOTALS

FREQ	PERCENT	VALUE	MEANING	
680	10.7		NO RESPONSE	
5035	79.0	0	NOT MARKED	

LOCATIONS IN 1986 SURVEY

A	В	С	D
Q1131	Q1131	Q1131	Q 961

1982	1983	1984	1985	
NA	NA	NA	NA	

WHICH SERVICES OFFER A CASH ENLISTMENT BONUS IN ADDITION TO THE BASIC NEW GI BILL?

Y039J - MARINE CORPS RESERVE

RAW DATA

COLS LENGTH	SAS DATASET POSITION
0373-0374 2	176

FREQ	PERCENT	VALUE	MEANING
680	10.7		NO RESPONSE
5178	81.2	0	NOT MARKED
516	8.1	1	MARKED
6374	100.0	TOTALS	

LOCATIONS IN 1986 SURVEY

EDUATIONS IN 1300 SOUTE				
Α	В	C	D	
Q113J	Q113J	Q113J	Q 96J	

1982	1983	1984	1985
NA	NA	NA	NA

WHICH SERVICES OFFER A CASH ENLISTMENT BONUS IN ADDITION TO THE BASIC NEW GI BILL?

Y039K - COAST GUARD

RAW DATA

COLS	LENGTH	SAS DATASET POSITION
0375-0376	2	177

FREQ	PERCENT	VALUE	MEANING
680	10.7	•	NO RESPONSE
5411	84.9	0	NOT MARKED
283	4.4	1	MARKED
6374	100.0	TOTALS	

LOCATIONS IN 1986 SURVEY

F.	JUNI 1013 IN	1900 3010	/ L 1
Α	В	С	D
Q113K	Q113K	Q113K	Q 96K

| TEM HISTORY | 1982 | 1983 | 1984 | 1985 | NA | NA | NA | NA |

WHICH SERVICES OFFER A CASH ENLISTMENT BONUS IN ADDITION TO THE BASIC NEW GI BILL?

YO39L - NONE OF THESE SERVICES

RAW DATA

COLS	LENGTH	SAS DATASET POSITION
0377-0378	2	178

FREQ	PERCENT	VALUE	MEANING
680	10.7		NO RESPONSE
39	.6	Α	MULTIPLE RESPONSE ERROR
5363	84.1	0	NOT MARKED
292	4.6	1	MARKED
6374	100.0	TOTALS	

LOCATIONS IN 1986 SURVEY

A	В	C	D	
01131	01131	01131	0 961	

1982	1983	1984	1985
NA	NA	NA	NA

WHICH SERVICES OFFER AN EXTRA EDUCATIONAL BONUS IN ADDITION TO THE BASIC NEW GI BILL?

YO37A - ARMY (REGULAR ACTIVE DUTY)

RAW DATA

COLS	LENGTH	SAS DATASET POSITION
0379-0380	2	179

FREQ	PERCENT	VALUE	MEANING
1406	22.1		NO RESPONSE
2762	43.3	0	NOT MARKED
2206	34.6	1	MARKED
6374	100.0	TOTALS	

LOCATIONS IN 1986 SURVEY

	Α	В	С	D
Q	111A	Q111A	Q111A	Q 97A

| TEM HISTORY | 1982 | 1983 | 1984 | 1985 | NA | NA | NA | NA |

WHICH SERVICES OFFER AN EXTRA EDUCATIONAL BONUS IN ADDITION TO THE BASIC NEW G! BILL?

Y037B - ARMY RESERVE

SAS	DATASET	POS	IT	ION
	180			

FREQ	PERCENT	VALUE	MEANING
1406	22.1	•	NO RESPONSE
2860	44.9	0	NOT MARKED
2108	33.1	1	MARKED
6374	100.1	TOTALS	

PERCENT TOTAL DOES NOT = 100 DUE TO ROUNDING ERROR.

LOCATIONS IN 1986 SURVEY

A	В	С	D	
Q111B	Q111B	Q111B	Q 97B	

1982	1983	1984	1985
NA	NA	NA	NA

WHICH SERVICES OFFER AN EXTRA EDUCATIONAL BONUS IN ADDITION TO THE BASIC NEW GI BILL?

YO37C - ARMY NATIONAL GUARD

RAW DATA

COLS	LENGTH	SAS DATASET POSITION
0383-0384 2		181

FREQ	PERCENT	VALUE	MEANING
1406	22.1	•	NO RESPONSE
2418	37.9	0	NOT MARKED
2550	40.0	1	MARKED
6374	100.0	TOTALS	

LOCATIONS IN 1986 SURVEY

	EUGRITURO IN 1300 GURVET					
1	Α	В	C	D		
	01110	01110	01110	0 970		

| TEM HISTORY | 1982 | 1983 | 1984 | 1985 | NA | NA | NA | NA

WHICH SERVICES OFFER AN EXTRA EDUCATIONAL BONUS IN ADDITION TO THE BASIC NEW GI BILL?

YO37D - AIR FORCE (REGULAR ACTIVE DUTY)

	RAW DA	ATA
٦	COLS	LENGTH
	0385-0386	2

SAS	DATASET	POSITION
	182	

FREQ	PERCENT	VALUE	MEANING
1406	22.1		NO RESPONSE
4454	69.9	0	NOT MARKED
514	8.1	1	MARKED
6374	100.1	TOTALS	

PERCENT TOTAL DOES NOT = 100 DUE TO ROUNDING ERROR.

LOCATIONS IN 1084 SUBVEY

	LUCATIONS IN 1906 SURVET					
T	A	В	С	D		
1	QIIID	Q111D	Q111D	Q 970		

		ITEM H	ISTORY	
1	1982	1983	1984	1985
	NA	NA	NA	NA

WHICH SERVICES OFFER AN EXTRA EDUCATIONAL BONUS IN ADDITION TO THE BASIC NEW GI BILL?

Y037E - A!R FORCE RESERVE

RAW DA	ATA
COLS	LENG
0387-0388	2

SAS	DATASET	POSITION
	183	

FREQ	PERCENT	VALUE	MEANING
1406	22.1	•	NO RESPONSE
4608	72.3	0	NOT MARKED
360	5.6	1	MARKED
6374	100.0	TOTALS	

LOCATIONS IN 1986 SURVEY

EGONTIONS IN 1500 SOUVE					
Α	В	С	D		
QIIIE	Q111E	QIIIE	Q 97E		

17EM HISTORY 1982 1983 1984 1985 NA NA NA NA

WHICH SERVICES OFFER AN EXTRA EDUCATIONAL BONUS IN ADDITION TO THE BASIC NEW GI BILL?

YO37F - AIR NATIONAL GUARD

RAW DATA

COLS	LENGTH	SAS DATASET POSITION
0389-0390	2	184

FREQ	PERCENT	VALUE	MEANING
1406	22.1		NO RESPONSE
4572	71.7	0	NOT MARKED
396	6.2	1	MARKED
6374	100.0	TOTALS	

LOCATIONS IN 1986 SURVEY

Α	В	С	D
QIIIF	Q111F	Q111F	Q 97F

٦	1982	1983	1984	1985
	NA	NA	NA	NA

WHICH SERVICES OFFER AN EXTRA EDUCATIONAL BONUS IN ADDITION TO THE BASIC NEW GI BILL?

Y037G - NAVY (REGULAR ACTIVE DUTY)

RAW DATA

COLS	LENGTH
0391-0392	2

SAS	DATASET	POSITION
-	185	

FREQ	PERCENT	VALUE	MEANING
1406	22.1	•	NO RESPONSE
4488	70.4	0	NOT MARKED
480	7.5	1	MARKED
6374	100.0	TOTALS	

LOCATIONS IN 1986 SURVEY

A -	D	700 00	1 6
A	D	L	U
Q111G	Q111G	Q111G	Q 97G

1982	1983	1984	1985
NA	NA	NA	NA

WHICH SERVICES OFFER AN EXTRA EDUCATIONAL BONUS IN ADDITION TO THE BASIC NEW GI BILL?

YO37H - NAVY RESERVE

RAW DATA

COLS	LENGTH	S
0393-0394	2	

SAS	DATASET	POSITION
	186	

FREQ	PERCENT	VALUE	MEANING
1406	22.1		NO RESPONSE
4649	72.9	0	NOT MARKED
319	5.0	1	MARKED
6374	100.0	TOTALS	

LOCATIONS IN 1986 SURVEY

A	В	C	D
Q111H	Q111H	QIIIH	Q 97H

1982	1983	1984	1985
NA	NA	NA	NA

WHICH SERVICES OFFER AN EXTRA EDUCATIONAL BONUS IN ADDITION TO THE BASIC NEW GI BILL?

Y0371 - MARINE CORPS (REGULAR ACTIVE DUTY)

RAW DATA

COLS	LENGTH	SAS DATASET POSITION
0395-0396	2	187

FREQ	PERCENT	VALUE	MEANING
1406	22.1		NO RESPONSE
4557	71.5	0	NOT MARKED
411	6.4	1	MARKED
6374	100.0	TOTALS	

LOCATIONS IN 1986 SURVEY

A	В	С	D
01111	01111	01111	0 971

WHICH SERVICES OFFER AN EXTRA EDUCATIONAL BONUS IN ADDITION TO THE BASIC NEW GI BILL?

YO37J - MARINE CORPS RESERVE

RAW DATA				
COLS	LENGTH			
0397-0398	2			

SAS	DATASET	POSITION
-	188	

FREQ	PERCENT	VALUE	MEANING
1406	22.1		NO RESPONSE
4663	73.2	0	NOT MARKED
305	4.8	1	MARKED
6374	100.1	TOTALS	

PERCENT TOTAL DOES NOT = 100 DUE TO ROUNDING ERROR.

LOCATIONS IN 1986 SURVEY

Α	В	C	D
QIIIJ	QIIIJ	QIIIJ	Q 97J

1982	1983	1984	1985
NA	NA	NA	NA

WHICH SERVICES OFFER AN EXTRA EDUCATIONAL BONUS IN ADDITION TO THE BASIC NEW GI BILL?

Y037K - COAST GUARD

RAW DATA

COLS	LENGTH
0399-0400	2

SAS	DATASET	POSITION
	189	

FREQ	PERCENT	VALUE	MEANING
1406	22.1		NO RESPONSE
4800	75.3	0	NOT MARKED
168	2.6	1	MARKED
6374	100.0	TOTALS	

LOCATIONS IN 1986 SURVEY

Α	В	С	D			
Q111K	QIIIK	Q111K	Q 97K			

1982	1983	1984	1985
NA	NA	NA	NA

WHICH SERVICES OFFER AN EXTRA EDUCATIONAL BONUS IN ADDITION TO THE BASIC NEW GI BILL?

YO37L - NONE OF THESE SERVICES

RAW DA	ATA
COLS	LENGT
0401-0402	2

SAS	DATASET	POSIT	ION
	190		

FREQ	PERCENT	VALUE	MEANING
1406	22.1	•	NO RESPONSE
46	.7	Α	MULTIPLE RESPONSE ERROR
4268	67.0	0	NOT MARKED
654	10.3	1	MARKED
6374	100.1	TOTALS	

PERCENT TOTAL DOES NOT = 100 DUE TO ROUNDING ERROR.

LOCATIONS IN 1986 SURVEY

A	В	C	D
QIIIL	QIIIL	QIIIL	Q 97L

1982	1983	1984	1985
NA	NA	NA	NA

Y029A - HAVE YOU EVER HEARD OF THE ARMY RESERVE OFFICER TRAINING CORPS (ROTC)?

RAW DA	ATA
COLS	LENGTH
0403-0404	2

SAS	DATASET	POSITION
	191	

FREQ	PERCENT	VALUE	MEANING
63	1.0		NO RESPONSE
1		Α	MULTIPLE RESPONSE ERROR
188	2.9	L	INVAL!D SKIP
160	2.5	M	IMPLIED CONTINUATION
4694	73.6	1	YES
1268	19.9	2	NO - GO TO QUESTION #104
6374	99.9	TOTALS	

PERCENT TOTAL DOES NOT = 100 DUE TO ROUNDING ERROR.

LOCATIONS IN 1986 SURVEY

A	В	С	D
Q 99	Q 99	Q 99	Q 98

1982	1983	1984	1985
NA	NA	NA	NA

Y029B - WHEN DID YOU FIRST HEAR ABOUT THE ARMY ROTC COLLEGE PROGRAM?

RAW DATA

COLS	LENGTH	SAS DATASET POSITION
0405-0406	2	192

FREQ	PERCENT	VALUE	MEANING
292	4.6		NO RESPONSE
11	.2	A	MULTIPLE RESPONSE ERROR
1899	29.8	1	FRESHMAN YEAR OF HIGH SCHOOL OR EARLIER
646	10.1	2	SOPHOMORE YEAR OF HIGH SCHOOL
828	13.0	3	JUNIOR YEAR OF HIGH SCHOOL
470	7.4	4	SENIOR YEAR OF HIGH SCHOOL
333	5.2	5	IN COLLEGE
627	9.8	6	OTHER
1268	19.9	8	NEVER HEARD OF ROTC: VALID SKIP
6374	100.0	TOTALS	

LOCATIONS IN 1986 SURVEY

A	В	C	D
Q100	Q100	Q100	Q 99

1982	1983	1984	1985
NA	NA	NA	NA

HOW DID YOU LEARN ABOUT THE ARMY ROTC COLLEGE PROGRAM?

YO3OA - (IMPUTED) NEVER HEARD OF ROTC: VALID SKIP

RAW DATA

COLS	LENGTH
0407-0408	2

SAS	DATASET	POSITION
	193	

FREQ	PERCENT	VALUE	MEANING
291	4.6		NO RESPONSE
4815	75.5	0	NOT MARKED
1268	19.9	1	MARKED
6374	100.0	TOTALS	

LOCATIONS IN 1986 SURVEY

T	A	В	С	D
	Q101A	Q101A	Q101A	Q100A

1982	1983	1984	1985
NA	NA	NA	NA

HOW DID YOU LEARN ABOUT THE ARMY ROTC COLLEGE PROGRAM?

Y030B - PARENTS

RAW DATA

COLS	LENGTH
0409-0410	2

SAS	DATASET	POSITION
	194	

FREQ	PERCENT	VALUE	MEANING
291	4.6	•	NO RESPONSE
5404	84.8	0	NOT MARKED
679	10.7	1	MARKED
6374	100.1	TOTALS	

PERCENT TOTAL DOES NOT = 100 DUE TO ROUNDING ERROR.

LOCATIONS IN 1986 SURVEY

			. , , , , , , , , , , , , , , , , , , ,	
1	Α	В	С	D
	Q101B	Q101B	Q101B	Q100B

1982	1983	1984	1985
NA	NA	NA	NA

HOW DID YOU LEARN ABOUT THE ARMY ROTC COLLEGE PROGRAM?

YO30C - FAMILY

RAW DATA

COLS	LENGTH	
0411-0412	2	

SAS	DATASET	POSITION
	195	

FREQ	PERCENT	VALUE	MEANING
291	4.6		NO RESPONSE
5435	85.3	0	NOT MARKED
648	10.2	1 _	MARKED
6374	100.1	TOTALS	

PERCENT TOTAL DOES NOT = 100 DUE TO ROUNDING ERROR.

LOCATIONS IN 1986 SURVEY

	2001110110					
•	Α	В	С	D		
	Q101C	Q101C	Q101C	Q100C		

1982	1983	1984	1985	Ī
NA NA	NA NA	NA NA	NA NA	l

HOW DID YOU LEARN ABOUT THE ARMY ROTC COLLEGE PROGRAM?

YO3OD - FRIENDS WITH ARMY ROTC COLLEGE EXPERIENCE

RAW DATA

COLS	LENGTH
0413-0414	2

SAS	DATASET	POSITION
	196	

FREQ	PERCENT	VALUE	MEANING
291	4.6	•	NO RESPONSE
4970	78.0	0	NOT MARKED
1113	17.5	1	MARKED
6374	100.1	TOTALS	

PERCENT TOTAL DOES NOT = 100 DUE TO ROUNDING ERROR.

LOCATIONS IN 1986 SURVEY

Α	В	C	D
Q101D	Q101D	Q101D	Q100D

1982	1983	1984	1985
NA	NA	NA	NA

HOW DID YOU LEARN ABOUT THE ARMY ROTC COLLEGE PROGRAM?

YO30E - FRIENDS WITH OTHER ARMY EXPERIENCE

	RAW DATA				
Τ	COLS	LENGTH			
	0415-0416	2			

SAS	DATASET	POSITION
	197	

FREQ	PERCENT	VALUE	MEANING
291	4.6		NO RESPONSE
5474	85.9	0	NOT MARKED
609	9.6	- 1	MARKED
6374	100.1	TOTALS	

PERCENT TOTAL DOES NOT = 100 DUE TO ROUNDING ERROR.

LOCATIONS IN 1986 SURVEY

Α	В	С	D
Q101E	Q101E	Q101E	Q100E

1982	1983	1984	1985
NA	NA	NA	NA

HOW DID YOU LEARN ABOUT THE ARMY ROTC COLLEGE PROGRAM?

YO3OF - FRIENDS WITH OTHER MILITARY EXPERIENCE

RAW DATA

COLS	LENGTH	SAS DATASET POSITION
0417-0418	2	198

FREQ	PERCENT	VALUE	MEANING
291	4.6	•	NO RESPONSE
5514	86.5	0	NOT MARKED
569	8.9	1	MARKED
6374	100.0	TOTALS	

LOCATIONS IN 1986 SURVEY

ECONTIONS IN 1300 BORVET						
Α	В	С	D	_		
Q101F	Q101F	Q101F	Q100F	-		

HOW DID YOU LEARN ABOUT THE ARMY ROTC COLLEGE PROGRAM?

YO3OG - FRIENDS WITH NO MILITARY EXPERIENCE

RAW DA	ATA	
COLS	LENGTH	
0419-0420	2	

SAS	DATASET	POSITION
	199	

FREQ	PERCENT	VALUE	MEANING
291	4.6		NO RESPONSE
5554	87.1	0	NOT MARKED
529	8.3	1	MARKED
6374	100.0	TOTALS	

LOCATIONS IN 1986 SURVEY

A B C D				
Q101G	Q101G	Q101G	Q100G	

1982	1983	1984	1985
NA	NA	NA	NA

HOW DID YOU LEARN ABOUT THE ARMY ROTC COLLEGE PROGRAM?

YO30H - ARMY RECRUITER

RAW DATA

COLS	LENGTH	SAS DATASET POSITION
0421-0422	2	200

FREQ	PERCENT	VALUE	MEANING
291	4.6		NO RESPONSE
4882	76.6	0	NOT MARKED
1201	18.8	1	MARKED
6374	100.0	TOTALS	

LOCATIONS IN 1986 SURVEY

A	В	С	D	
Q101H	Q101H	Q101H	Q100H	

ITEM HISTORY						
1982	1983	1984	1985	T		
NA	NA	NA	NA	ı		

HOW DID YOU LEARN ABOUT THE ARMY ROTC COLLEGE PROGRAM?

Y0301 - JR. ROTC

RAW DATA

| COLS | LENGTH |
| 0423-0424 | 2

SAS	DATASET	POSITION
	201	

FREQ	PERCENT	VALUE	MEANING
291	4.6		NO RESPONSE
5438	85.3	0	NOT MARKED
645	10.1	1	MARKED
6374	100.0	TOTALS	

LOCATIONS IN 1986 SURVEY

Α	В	С	D
Q1011	Q1011	Q1011	Q1001

HOW DID YOU LEARN ABOUT THE ARMY ROTC COLLEGE PROGRAM?

YO30J - HIGH SCHOOL COACH

RAW DATA

COLS	LENGTH	SAS	DATASET	POSITION
0425-0426	2		202	

FREQ	PERCENT	VALUE	MEANING
291	4.6	•	NO RESPONSE
5971	93.7	0	NOT MARKED
112	1.8	11_	MARKED
6374	100.1	TOTALS	

PERCENT TOTAL DOES NOT = 100 DUE TO ROUNDING ERROR.

LOCATIONS IN 1986 SURVEY

Α	В	С	D
Q101J	01017	Ø1017	Q100J

1982	1983	1984	1985
NA	NA	NA	NA

HOW DID YOU LEARN ABOUT THE ARMY ROTC COLLEGE PROGRAM?

YO3OK - HIGH SCHOOL TEACHER

RAW DATA

COLS LENGTH

0427-0428 2

SAS DATASET POSITION 203

FREQ	PERCENT	VALUE	MEANING
291	4.6		NO RESPONSE
5716	89.7	0	NOT MARKED
367	5.8	1	MARKED
6374	100.1	TOTALS	

PERCENT TOTAL DOES NOT = 100 DUE TO ROUNDING ERROR.

LOCATIONS IN 1986 SURVEY

1	A	В	С	D
	Q101K	Q101K	Q101K	Q100K

HOW DID YOU LEARN ABOUT THE ARMY ROTC COLLEGE PROGRAM?

YO3OL - HIGH SCHOOL COUNSELOR

RAW DA	ATA
COLS	LENGTH
0429-0430	2

SAS	DATASET	POSITION
	204	

FREQ	PERCENT	VALUE	MEANING
291	4.6		NO RESPONSE
5224	82.0	0	NOT MARKED
859	13.5	1	MARKED
6374	100.1	TOTALS	

PERCENT TOTAL DOES NOT = 100 DUE TO ROUNDING ERROR.

LOCATIONS IN 1986 SURVEY

20011110110 111 1900 0011121					
Α	В	С	D		
Q101L	Q101L	Q101L	Q100L		

		ITEM H	ISTORY	
٦	1982	1983	1984	1985
	NA	NA	NA	NA

HOW DID YOU LEARN ABOUT THE ARMY ROTC COLLEGE PROGRAM?

YO3OM - POSTERS OR OTHER PROMOTIONAL MATERIALS AT HIGH SCHOOL

RAW DATA COLS | LENGTH 0431-0432 | 2

SAS	DATASET	POSITION
	205	

FREQ	PERCENT	VALUE	MEANING
291	4.6		NO RESPONSE
5116	80.3	0	NOT MARKED
967	15.2	1	MARKED
6374	100.1	TOTALS	

PERCENT TOTAL DOES NOT = 100 DUE TO ROUNDING ERROR.

LOCATIONS IN 1986 SURVEY

E00////0//0 ///			, , , , , , , , , , , , , , , , ,	1,000 00111121		
	Α	В	С	D		
	Q101M	Q101M	Q101M	Q100M		

 1982 1983		1984	1985	
NA	NA	NA	NA	

HOW DID YOU LEARN ABOUT THE ARMY ROTC COLLEGE PROGRAM?

YO3ON - POSTERS OR OTHER PROMOTIONAL MATERIALS AT COLLEGE

RAW DATA

COLS	LENGTH
0433-0434	2

SAS	DATASET	POSITION
	206	

FREQ	PERCENT	VALUE	MEANING
291	4.6		NO RESPONSE
5745	90.1	0	NOT MARKED
338	5.3	1	MARKED
6374	100.0	TOTALS	

LOCATIONS IN 1986 SURVEY

T A	В	C	D
QIOIN	Q101N	QIOIN	Q100N

1982	1983	1984	1985
NA	NA	NA	NA

HOW DID YOU LEARN ABOUT THE ARMY ROTC COLLEGE PROGRAM?

Y0300 - TELEVISION, RADIO, OR MAGAZINES

RAW DATA COLS LENGTH 0435-0436

SAS	DATASET	POSITION
	207	

FRE	Q	PERCENT	VALUE	MEANING
2	91	4.6	•	NO RESPONSE
49	78	78.1	0	NOT MARKED
110	05	17.3	l	MARKED
63	74	100.0	TOTALS	

LOCATIONS IN 1986 SURVEY

20011110110 111 1900 001111					
A	В	С	D		
Q1010	Q1010	Q1010	Q1000		

1982	1983	1984	1985
NA	NA	NA	NA

HOW DID YOU LEARN ABOUT THE ARMY ROTC COLLEGE PROGRAM?

YO30P - A LETTER IN THE MAIL

RAW DATA

COLS	LENGTH	SAS DATASET POSITION
0437-0438	2	208

FREQ	PERCENT	VALUE	MEANING
291	4.6		NO RESPONSE
5322	83.5	0	NOT MARKED
761	11.9	1	MARKED
6374	100.0	TOTALS	

LOCATIONS IN 1986 SURVEY

A	В	С	D
101P 0	OIP	0101P	0100P

1982	1983	1984	1985
NA	NA	NA	NA

HOW DID YOU LEARN ABOUT THE ARMY ROTC COLLEGE PROGRAM?

Y030Q - OTHER

RAW DATA

COLS	LENGTH
0439-0440	2

SAS	DATASET	POSITI	ON
	209		

FREQ	PERCENT	VALUE	MEANING	
291	4.6		NO RESPONSE	
5357	84.0	0	NOT MARKED	
726	11.4	1	MARKED	
6374	100.0	TOTALS		

LOCATIONS IN 1986 SURVEY

		.,,,,,,,,,,,,,,,,,,,,,,,,,,,,,,,,,,,,,,	
A	В	C	D
Q101Q	Q101Q	Q101Q	Q100Q

1982	1983	1984	1985
NA	NA	NA	NA

YO31 - ARE YOU AWARE OF THE SCHOLARSHIPS AWARDED FOR PARTICIPATION IN THE ARMY ROTC COLLEGE PROGRAM?

| RAW DATA | COLS | LENGTH | 0441-0442 | 2

SAS	DATASET	POSITION
	210	

FREQ	PERCENT	VALUE	MEANING
189	3.0		NO RESPONSE
166	2.6	L	INVALID SKIP
62	1.0	М	IMPLIED CONTINUATION
2083	32.7	1	YES
2606	40.9	2	NO - GO TO QUESTION #103
1268	19.9	8	NEVER HEARD OF ROTC: VALID SKIP
6374	100.1	TOTALS	

PERCENT TOTAL DOES NOT = 100 DUE TO ROUNDING ERROR.

LOCATIONS IN 1986 SURVEY

Α	В	С	D	П
Q102 Q102		Q102	Q101	

1982	1983	1984	1985
NA	NA	NA	NA

HOW DID YOU BECOME AWARE OF THE ARMY ROTC COLLEGE SCHOLARSHIP PROGRAMS?

YO32A - IMPUTED

RAW DATA

COLS	LENGTH
0443-0444	2

SAS	DATASET	POSITION
	211	

FREQ	PERCENT	VALUE	MEANING
219	3.4		NO RESPONSE
2281	35.8	0	YES HEARD OF ROTC COLLEGE SCHOLARSHIP PROGRAM
3874	60.8	1	YES HEARD OF ROTC COLLEGE SCHOLARSHIP PROGRAM NEVER HEARD OF ROTC OR SCHOLARSHIPS
6374	100.0	TOTALS	

LOCATIONS IN 1986 SURVEY

1	Α	В	C	D	
	Q103A	Q103A	Q103A	Q102A	

1982 1983		1984	1985	
NA	NA	NA	NA 3	

HOW DID YOU BECOME AWARE OF THE ARMY ROTC COLLEGE SCHOLARSHIP PROGRAMS?

YO32B - PARENTS

SAS	DATASET	POSITION
	212	

FREQ	PERCENT	VALUE	MEANING
219	3.4	•	NO RESPONSE
5840	91.6	0	NOT MARKED
315	4.9	1	MARKED
6374	99.9	TOTALS	

PERCENT TOTAL DOES NOT = 100 DUE TO ROUNDING ERROR.

LOCATIONS IN 1986 SURVEY

Α	В	С	D	
Q103B	Q103B	Q103B	Q102B	

1982	1983	1984	1985
NA	NA	NA	NA

HOW DID YOU BECOME AWARE OF THE ARMY ROTC COLLEGE SCHOLARSHIP PROGRAMS? Y032C - FAMILY

RAW DA	ATA
COLS	LENGTH
0447-0448	2

SAS	DATASET	POSITION
	213	

FREQ	PERCENT	VALUE	MEANING
219	3.4	•	NO RESPONSE
5885	92.3	0	NOT MARKED
270	4.2	1	MARKED
6374	99.9	TOTALS	

PERCENT TOTAL DOES NOT = 100 DUE TO ROUNDING ERROR.

LOCATIONS IN 1986 SURVEY

		JUNITURS II	1 1900 301	V L 1	
7	A	В	С	D	
	Q103C	Q103C	Q103C	Q102C	

ITEM HISTORY 1982 1983 1984 1985 NA

HOW DID YOU BECOME AWARE OF THE ARMY ROTC COLLEGE SCHOLARSHIP PROGRAMS? Y032D - FRIENDS WITH ARMY ROTC COLLEGE EXPERIENCE

RAW DATA		
COLS	LENGTH	
0449-0450	2	

SAS	DATASET	POSITION
	214	

FREQ	PERCENT	VALUE	MEANING
219	3.4	•	NO RESPONSE
5567	87.3	0	NOT MARKED
588	9.2	1	MARKED
6374	99.9	TOTALS	

PERCENT TOTAL DOES NOT = 100 DUE TO ROUNDING ERROR.

LOCATIONS IN 1986 SURVEY ITEM HISTORY

A	В	С	D
Q103D	Q103D	Q103D	Q102D

1	1982	1983	1984	1985
	NA	NA	NA	NA

HOW DID YOU BECOME AWARE OF THE ARMY ROTC COLLEGE SCHOLARSHIP PROGRAMS?

YO32E - FRIENDS WITH OTHER ARMY EXPERIENCE

RAW DATA | COLS | LENGTH | | 0451-0452 | 2

SAS	DATASET	POSITION
	215	

FREQ	PERCENT	VALUE	MEANING
219	3.4	•	NO RESPONSE
5921	92.9	0	NOT MARKED
234	3.7	1	MARKED
6374	100.0	TOTALS	

LOCATIONS IN 1986 SURVEY

A	В	C	D
Q103E	Q103E	Q103E	Q102E

HOW DID YOU BECOME AWARE OF THE ARMY ROTC COLLEGE SCHOLARSHIP PROGRAMS?

Y032F - FRIENDS WITH OTHER MILITARY EXPERIENCE

RAW DA	ATA
COLS	LENGTH
0453-0454	2

SAS	DATASET	POSITION
	216	

FREQ	PERCENT	VALUE	MEANING
219	3.4		NO RESPONSE
5956	93.4	0	NOT MARKED
199	3.1	1	MARKED
6374	99.9	TOTALS	

PERCENT TOTAL DOES NOT = 100 DUE TO ROUNDING ERROR.

LOCATIONS IN 1986 SURVEY

Α	В	С	D
103F	Q103F	Q103F	Q102F
	A 103F	A B 103F Q103F	A B C 103F Q103F Q103F

| TEM HISTORY

1982	1983	1984	1985
NA	NA	NA	NA

HOW DID YOU BECOME AWARE OF THE ARMY ROTC COLLEGE SCHOLARSHIP PROGRAMS?

YO32G - FRIENDS WITH NO MILITARY EXPERIENCE

	RAW DA	ATA
1	COLS	LENGTH
	0455-0456	2

SAS	DATASET	POSITION
	217	

FREQ	PERCENT	VALUE	MEANING
219	3.4		NO RESPONSE
5993	94.0	0	NOT MARKED
162	2.5	1	MARKED
6374	99.9	TOTALS	

PERCENT TOTAL DOES NOT = 100 DUE TO ROUNDING ERROR.

LOCATIONS IN 1986 SURVEY

	EGONTIONS IN 1900 CONTEN						
7	Α	В	С	D	Ţ		
	Q103G	Q103G	Q103G	Q102G	I		

	ITEM H	ISTORY	
1982	1983	1984	1985
NA	NA	NA	NA

HOW DID YOU BECOME AWARE OF THE ARMY ROTC COLLEGE SCHOLARSHIP PROGRAMS?

YO32H - ARMY RECRUITER

RAW DA	ATA
COLS	LENGTH
57-0458	2

SAS	DATASET	POSITION
	218	

FREQ	PERCENT	VALUE	MEANING
219	3.4	•	NO RESPONSE
5427	85.1	0	NOT MARKED
728	11.4	1	MARKED
6374	99.9	TOTALS	

PERCENT TOTAL DOES NOT = 100 DUE TO ROUNDING ERROR.

LOCATIONS IN 1986 SURVEY

A	В	C	C D	
Q103H	Q103H	Q103H	Q102H	

HOW DID YOU BECOME AWARE OF THE ARMY ROTC COLLEGE SCHOLARSHIP PROGRAMS?

Y032! - JR. ROTC

RAW DATA

COLS	LENGTH
0459-0460	2

SAS	DATASET	POSITION
	219	

FREQ	PERCENT	VALUE	MEANING
219	3.4		NO RESPONSE
5804	91.1	0	NOT MARKED
351	5.5		MARKED
6374	100.0	TOTALS	

LOCATIONS IN 1986 SURVEY

	200000000000000000000000000000000000000						
ì	Α	В	С	D			
	Q1031	Q1031	Q1031	Q1021			

ITEM HISTORY 2 11983 | 11984 | 11985

1982	1983	1984	1985
NA	NA	NA	NA

HOW DID YOU BECOME AWARE OF THE ARMY ROTC COLLEGE SCHOLARSHIP PROGRAMS?

Y032J - HIGH SCHOOL COACH

RAW DA	NTA
COLS	LENGTH
0461-0462	2

SAS	DATASET	POSITION
	220	

FREQ	PERCENT	VALUE	MEANING	
219	3.4		NO RESPONSE	
6113	95.9	0	NOT MARKED	
42	.7	1	MARKED	
6374	100.0	TOTALS		

LOCATIONS IN 1986 SURVEY

	ECCATIONS IN 1986 SURVEY			
A	В	С	D	
Q103J	Q103J	Q103J	Q102J	

HOW DID YOU BECOME AWARE OF THE ARMY ROTC COLLEGE SCHOLARSHIP PROGRAMS?

Y032K - HIGH SCHOOL TEACHER

| COLS | LENGTH | 0463-0464 | 2

SAS DATASET POSITION
221

FREQ	PERCENT	VALUE	MEANING
219	3.4		NO RESPONSE
5983	93.9	0	NOT MARKED
172	2.7	1	MARKED
6374	100.0	TOTALS	

LOCATIONS IN 1986 SURVEY

Α	В	С	D
Q103K	Q103K	Q103K	Q102K

HOW DID YOU BECOME AWARE OF THE ARMY ROTC COLLEGE SCHOLARSHIP PROGRAMS?

Y032L - HIGH SCHOOL COUNSELOR

SAS	DATASET	POSITION
	222	

FREQ	PERCENT	VALUE	MEANING
219	3.4		NO RESPONSE
5699	89.4	0	NOT MARKED
456	7.2	1	MARKED
6374	100.0	TOTALS	

LOCATIONS IN 1986 SURVEY

Α	В	С	D
Q103L	Q103L	Q103L	Q102L

HOW DID YOU BECOME AWARE OF THE ARMY ROTC COLLEGE SCHOLARSHIP PROGRAMS?

YO32M - POSTERS OR OTHER PROMOTIONAL MATERIALS AT HIGH SCHOOL

RAW DA	ATA
COLS	LENGTH
0467-0468	2

SAS	DATASET	POSITION
	223	

FREQ	PERCENT	VALUE	MEANING
219	3.4	•	NO RESPONSE
5764	90.4	0	NOT MARKED
391	6.1	1	MARKED
6374	99.9	TOTALS	

PERCENT TOTAL DOES NOT = 100 DUE TO ROUNDING ERROR.

LOCATIONS IN 1986 SURVEY

A	В	С	D
Q103M	Q103M	Q103M	Q102M

| TEM HISTORY | 1982 | 1983 | 1984 | 1985 |

HOW DID YOU BECOME AWARE OF THE ARMY ROTC COLLEGE SCHOLARSHIP PROGRAMS?

YO32N - POSTERS OR OTHER PROMOTIONAL MATERIALS AT COLLEGE

RAW DATA COLS | LENGTH 0469-0470 | 2

SAS	DATASET	POSITION
	224	

FREQ	PERCENT	VALUE	MEANING
219	3.4	•	NO RESPONSE
5967	93.6	0	NOT MARKED
188	2.9	1	MARKED
6374	99.9	TOTALS	

PERCENT TOTAL DOES NOT = 100 DUE TO ROUNDING ERROR.

LOCATIONS IN 1986 SURVEY

Α	В	С	D
Q103N	Q103N	Q103N	Q102N

		ISTORY	
1982	1983	1984	1985
NA	NA	NA	NA

HOW DID YOU BECOME AWARE OF THE ARMY ROTC COLLEGE SCHOLARSHIP PROGRAMS?

Y0320 - TELEVISION, RADIO, OR MAGAZINES

RAW DA	ATA
COLS	LENGTH
0471-0472	2

SAS	DATASET	POSITION
	225	

FREQ	PERCENT	VALUE	MEANING
215	3.4		NO RESPONSE
5793	90.9	0	NOT MARKED
362	5.7	1	MARKED
6374	100.0	TOTALS	

LOCATIONS IN 1986 SURVEY

A	В	C	D	
Q1030	Q1030	Q1030	Q1020	

HOW DID YOU BECOME AWARE OF THE ARMY ROTC COLLEGE SCHOLARSHIP PROGRAMS?

YO32P - A LETTER IN THE MAIL

RAW DATA

COLS	LENGTH	SAS DATASET POSITION
0473-0474	2	226

FREQ	PERCENT	VALUE	MEANING
219	3.4		NO RESPONSE
5728	89.9	0	NOT MARKED
427	6.7	1	MARKED
6374	100.0	TOTALS	

LOCATIONS IN 1986 SURVEY

			<u> </u>
Α	В	С	D
Q103P	Q103P	Q103P	Q102P

1982	1983	1984	1985
NA	NA	NA	NA

HOW DID YOU BECOME AWARE OF THE ARMY ROTC COLLEGE SCHOLARSHIP PROGRAMS?

Y032Q - OTHER

	RAW DA	ATA
1	COLS	LENGTH
	0475-0476	2

SAS	DATASET	POSITION
	227	

FREQ	PERCENT	VALUE	MEANING
219	3.4	•	NO RESPONSE
5803	91.0	0	NOT MARKED
352	5.5	1	MARKED
6374	99.9	TOTALS	

PERCENT TOTAL DOES NOT = 100 DUE TO ROUNDING ERROR.

LOCATIONS IN 1986 SURVEY

A	В	C	D
Q103Q	Q103Q	Q103Q	Q102Q

LIEM HISTORY					
-	1982	1983	1984	1985	
	NA	NA	NA	NA	

ARE YOU INTERESTED IN THE ARMY ROTC COLLEGE PROGRAM?

Y033 - ARE YOU INTERESTED IN THE ARMY ROTC COLLEGE PROGRAM?

RAW DA	ATA			
COLS	LENGTH	SAS	DATASET	POSI
0477-0478	2		228	

FREQ	PERCENT	VALUE	MEANING
155	2.4	•	NO RESPONSE
50	.8	L	INVALID SKIP
19	.3	M	IMPLIED CONTINUATION
2586	40.6	0	YES, INTERESTED
2296	36.0	1	NO, NOT INTERESTED - GO TO QUESTION #104
1268	19.9	8	NEVER HEARD OF ROTC: VALID SKIP
6374	100.0	TOTALS	

	LOCATIONS IN 1986 SURVEY					
1	Α	В	С	D		
	Q104A	Q104A	Q104A	Q103A		

	ITEM H	ISTORY	
1982	1983	1984	1985
NA	NA	NA	NA

ARE YOU INTERESTED IN THE ARMY ROTC COLLEGE PROGRAM?

YES, BECAUSE:

YO34A - IMPUTED VALUE

RAW DATA

COLS	LENGTH
0479-0480	2

SAS	DATASET	POSITION
	229	

FREQ	PERCENT	VALUE	MEANING
207	3.2	T•	NO RESPONSE
2603	40.8	0	INTERESTED
3564	55.9	1	NEVER HEARD OF ROTC OR NEVER HEARD OF SCHOLARSHIPS: VALID SKIP
6374	99.9	TOTALS	

PERCENT TOTAL DOES NOT = 100 DUE TO ROUNDING ERROR.

LOCATIONS IN 1986 SURVEY

Α	В	С	D
Q104B01	Q104B01	Q104B01	Q103B01

1982	1983	1984	1985
NA	NA	NA	NA

ARE YOU INTERESTED IN THE ARMY ROTC COLLEGE PROGRAM?

YES, BECAUSE:

Y034B - IT OFFERS A GUARANTEED FULL-TIME JOB AFTER GRADUATION FROM COLLEGE.

RAW DATA

COLS | LENGTH |
0481-0482 | 2

SAS	DATASET	POSITION
	230	

FREQ	PERCENT	VALUE	MEANING
207	3.2		NO RESPONSE
5332	83.7	0	NOT MARKED
835	13.1	11	MARKED
6374	100.0	TOTALS	

LOCATIONS IN 1986 SURVEY

A	В	С	D			
Q104B02	Q104B02	Q104B02	Q103B02			

| TEM HISTORY | 1982 | 1983 | 1984 | 1985 | NA | NA | NA | NA |

ARE YOU INTERESTED IN THE ARMY ROTC COLLEGE PROGRAM?

YES, BECAUSE:

- IT OFFERS A GUARANTEED PART-TIME JOB AFTER GRADUATING Y034C FROM COLLEGE.

RAW	DATA
COLS	LENGTH
0483-048	4 2

SAS	DATASET	POSITION
	231	

FREQ	PERCENT	VALUE	MEANING
207	3.2		NO RESPONSE
5598	87.8	0	NOT MARKED
569	8.9	1	MARKED
6374	99.9	TOTALS	

PERCENT TOTAL DOES NOT = 100 DUE TO ROUNDING ERROR.

A	В	С	D
Q104B03	Q104B03	Q104B03	0103B03

		LIEW H	ISTORY	
1	1982	1983	1984	1985
	NA	NA	NA	NA

ARE YOU INTERESTED IN THE ARMY ROTC COLLEGE PROGRAM?

YES, BECAUSE:

YO34D - I WANT TO BE AN ARMY OFFICER.

RAW DATA

COLS LENGTH	SAS DATASET POSITION
0485-0486 2	232

FREQ	PERCENT	VALUE	MEANING
207	3.2		NO RESPONSE
4349	68.2	0	NOT MARKED
1818	28.5	1	MARKED
6374	99.9	TOTALS	

PERCENT TOTAL DOES NOT = 100 DUE TO ROUNDING ERROR.

LOCATIONS IN 1986 SURVEY

_			. 700 00	
	A	В	С	D
	Q104B04	Q104B04	Q104B04	Q103B04

1982	11983	11984	1985	•
NA	NA	NA	NA	

ARE YOU INTERESTED IN THE ARMY ROTC COLLEGE PROGRAM?

YES, BECAUSE:

YO34E - IT OFFERS THE CHANCE TO ENRICH MY COLLEGE EXPERIENCE.

RAW DATA

COLS	LENGTH
0487-0488	2

SAS	DATASET	POSITION
	233	

FREQ	PERCENT	VALUE	MEANING
207	3.2	•	NO RESPONSE
5320	83.5	0	NOT MARKED
847	13.3	1:	MARKED
6374	100.0	TOTALS	

LOCATIONS IN 1986 SURVEY

Α	В	С	D
Q104B05	Q104B05	Q104B05	Q103B05

| TEM HISTORY | 1982 | 1983 | 1984 | 1985 | NA | NA | NA | NA |

ARE YOU INTERESTED IN THE ARMY ROTC COLLEGE PROGRAM?

YES, BECAUSE:

Y034F - IT OFFERS AN OPPORTUNITY TO BE PART OF AN ELITE GROUP OF OFFICERS.

RAW DA	ATA
COLS	LENGTH
0489-0490	2

SAS	DATASET	POSITION
	234	

FREQ	PERCENT	VALUE	MEANING
207	3.2	•	NO RESPONSE
5324	83.5	0	NOT MARKED
843	13.2	1	MARKED
6374	99.9	TOTALS	· · · · · · · · · · · · · · · · · · ·

PERCENT TOTAL DOES NOT = 100 DUE TO ROUNDING ERROR.

LOCATIONS IN 1986 SURVEY

			. , 0 0 0 0	
T	Α	В	С	D
1	Q104B06	Q104B06	Q104B06	Q103B06

| TEM HISTORY | 1982 | 1983 | 1984 | 1985 | NA | NA | NA | NA |

ARE YOU INTERESTED IN THE ARMY ROTC COLLEGE PROGRAM?

YES, BECAUSE:

Y034G - IT OFFERS LEADERSHIP AND MANAGEMENT SKILLS THAT WILL ENHANCE MY CIVILIAN CAREER.

RAW DATA

| COLS | LENGTH
| 0491-0492 | 2

SAS	DATASET	POSITION
	235	

FREQ	PERCENT	VALUE	MEANING
207	3.2		NO RESPONSE
4978	78.1	0	NOT MARKED
1189	18.7	1	MARKED
6374	100.0	TOTALS	

			. 300 00	
	Α	В	C	D
ı	Q104B07	Q104B07	Q104B07	Q103B07

		ITEM H	ISTORY	
-	1982	1983	1984	1985
	NA	NA	NA	NA

ARE YOU INTERESTED IN THE ARMY ROTC COLLEGE PROGRAM?

YES, BECAUSE:

YO34H - OF OTHER REASONS.

RAW DATA

COLS | LENGTH

0493-0494 | 2

SAS	DATASET	POSITION
	236	

FREQ	PERCENT	VALUE	MEANING
207	3.2		NO RESPONSE
5380	84.4	0	NOT MARKED
787	12.3	1	MARKED
6374	99.9	TOTALS	

PERCENT TOTAL DOES NOT = 100 DUE TO ROUNDING ERROR.

LOCATIONS IN 1986 SURVEY

Α	В	С	D
Q104B08	Q104B08	Q104B08	Q103B08

1982	1983	1984	1985
NA	NA	NA	NA

DID YOU TALK TO A RECRUITER FOR ANOTHER SERVICE AFTER YOU SIGNED YOUR ENLISTMENT CONTRACT?

Y051A - NO - GO TO QUESTION #105

	RAW DA	ATA
1	COLS	LENGTH
	0495-0496	2

SAS	DATASET	POSITION
	237	

FREQ	PERCENT	VALUE	MEANING
86	1.3		NO RESPONSE
40	.6	L	INVALID SKIP
47	.7	M	IMPLIED CONTINUATION
1134	17.8	0	YES
5067	79.5		NO
6374	99.9	TOTALS	

PERCENT TOTAL DOES NOT = 100 DUE TO ROUNDING ERROR.

LOCATIONS IN 1986 SURVEY

A B C D

Q128A Q128A Q128A Q104A

| TEM HISTORY | 1982 | 1983 | 1984 | 1985 | NA | NA | NA | NA |

DID YOU TALK TO A RECRUITER FOR ANOTHER SERVICE AFTER YOU SIGNED YOUR ENLISTMENT CONTRACT?

YES - WHICH SERVICE?

YO51L - ARMY (REGULAR ACTIVE DUTY)

RAW DATA

COLS | LENGTH

0497-0498 | 2

SAS	DATASET	POSITION
	238	

FREQ	PERCENT	VALUE	MEANING
104	1.6		NO RESPONSE
5815	91.2	0	NOT MARKED
455	7.1	1	MARKED
6374	99.9	TOTALS	

PERCENT TOTAL DOES NOT = 100 DUE TO ROUNDING ERROR.

 | TEM HISTORY | 1982 | 1983 | 1984 | 1985 | NA | NA | NA | NA |

DID YOU TALK TO A RECRUITER FOR ANOTHER SERVICE AFTER YOU SIGNED YOUR ENLISTMENT CONTRACT?

YES - WHICH SERVICE?

YO51B - ARMY RESERVE

RAW DA	ATA
COLS	LENGTH
0499-0500	2

SAS	DATASET	POSITI	ON
	239		

FREQ	PERCENT	VALUE	MEANING
104	1.6	•	NO RESPONSE
6155	96.6	0	NOT MARKED
115	1.8	1	MARKED
6374	100.0	TOTALS	

LOCATIONS IN 1986 SURVEY

_				
1	A	В	С	D
	Q128B01	Q128B01	Q128B01	Q104B02

ITEM HISTORY 1983 11984 11985 1982

DID YOU TALK TO A RECRUITER FOR ANOTHER SERVICE AFTER YOU SIGNED YOUR ENLISTMENT CONTRACT?

YES - WHICH SERVICE?

YO51C - ARMY NATIONAL GUARD

RAW DATA

COLS	LENGTH
0501-0502	2

SAS	DATASET	POSITION
	240	

FREQ	PERCENT	VALUE	MEANING
104	1.6	•	NO RESPONSE
6151	96.5	0	NOT MARKED
119	1.9	1	MARKED
6374	100.0	TOTALS	

LOCATIONS IN 1986 SURVEY

A	В	C	D
Q128B02	Q128B02	Q128B02	Q104B03

1982	1983	1984	1985
NA	NA	NA	NA

DID YOU TALK TO A RECRUITER FOR ANOTHER SERVICE AFTER YOU SIGNED YOUR ENLISTMENT CONTRACT?

YES - WHICH SERVICE?

YO51D - AIR FORCE (REGULAR ACTIVE DUTY)

RAW DA	ATA
COLS	LENGTH
0503-0504	2

SAS	DATASET	POSITION
	241	

FREQ	PERCENT	VALUE	MEANING
104	1.6		NO RESPONSE
6003	94.2	0	NOT MARKED
267	4.2	1	MARKED
6374	100.0	TOTALS	

A	В	С	D
Q128B03	Q128B03	Q128B03	Q104B04

	IIEM H	ISTURY	
1982	1983	1984	1985
NA	NA	NA	NA

DID YOU TALK TO A RECRUITER FOR ANOTHER SERVICE AFTER YOU SIGNED YOUR ENLISTMENT CONTRACT?

YES - WHICH SERVICE?

YO51E - AIR FORCE RESERVE

RAW DATA

| COLS | LENGTH |
| 0505-0506 | 2

SAS	DATASET	POSITION
	242	

FREQ	PERCENT	VALUE	MEANING
104	1.6	•	NO RESPONSE
6166	96.7	0	NOT MARKED
104	1.6	11	MARKED
6374	99.9	TOTALS	

PERCENT TOTAL DOES NOT = 100 DUE TO ROUNDING ERROR.

LOCATIONS IN 1986 SURVEY

Α	В	С	D
Q128B04	Q128B04	Q128B04	Q104B05

DID YOU TALK TO A RECRUITER FOR ANOTHER SERVICE AFTER YOU SIGNED YOUR ENLISTMENT CONTRACT?

YES - WHICH SERVICE?

YO51F - AIR NATIONAL GUARD

RAW DA	ATA	
COLS	LENGTH	
0507-0508	2	

SAS	DATASET	POSITION
	243	

FREQ	PERCENT	VALUE	MEANING
104	1.6		NO RESPONSE
6192	97.1	0	NOT MARKED
78	1.2	1	MARKED
6374	99.9	TOTALS	

PERCENT TOTAL DOES NOT = 100 DUE TO ROUNDING ERROR.

	A	В	С	D
Ql	28B05	Q128B05	Q128B05	Q104B06

ITEM	HISTORY	1

1982	1983	1984	1985
NA	NA	NA	NA

DID YOU TALK TO A RECRUITER FOR ANOTHER SERVICE AFTER YOU SIGNED YOUR ENLISTMENT CONTRACT?

YES - WHICH SERVICE?

YO51G - NAVY (REGULAR ACTIVE DUTY)

	RAW.	D/	ATA
T	COLS		LENGTH
ō	509-05	0	2

SAS	DATASET	POSITION
	244	

FREQ	PERCENT	VALUE	MEANING
104	1.6		NO RESPONSE
5994	94.0	0	NOT MARKED
276	4.3	1	MARKED
6374	99.9	TOTALS	

PERCENT TOTAL DOES NOT = 100 DUE TO ROUNDING ERROR.

Τ	Α	В	С	D
\perp	Q128B06	Q128B06	Q128B06	Q104B07

		ITEM H	ISTORY	
	1982	1983	1984	1985
_	NA	NA	NA	NA

DID YOU TALK TO A RECRUITER FOR ANOTHER SERVICE AFTER YOU SIGNED YOUR ENLISTMENT CONTRACT?

YES - WHICH SERVICE?

YO51H - NAVY RESERVE

RAW DATA

COLS	LENGTH
0511-0512	2

SAS	DATASET	POSITION
	245	

FREQ	PERCENT	VALUE	MEANING
104	1.6		NO RESPONSE
6177	96.9	0	NOT MARKED
93	1.5	1	MARKED
6374	100.0	TOTALS	

-	10011110110 111 1900 00111111					
Ī	A	В	С	D		
	Q128B07	Q128B07	Q128B07	Q104B08		

		ITEM H	STORY	
1	1982	1983	1984	1985
į	NA	NA	NA	NA

DID YOU TALK TO A RECRUITER FOR ANOTHER SERVICE AFTER YOU SIGNED YOUR ENLISTMENT CONTRACT?

YES - WHICH SERVICE?

YO511 - MARINE CORPS (REGULAR ACTIVE DUTY)

RAW DA			
COLS	LENGTH		
513-0514			

SAS	DATASET	POSITION
	246	

FREQ	PERCENT	VALUE	MEANING
104	1.6		NO RESPONSE
5963	93.6	0	NOT MARKED
307	4.8	1	MARKED
6374	100.0	TOTALS	

LOCATIONS IN 1986 SURVEY

T	Α	В	С	D
1	Q128B08	Q128B08	Q128B08	Q104B09

1982	1983	1984	1985
NA	NA	NA	NA

DID YOU TALK TO A RECRUITER FOR ANOTHER SERVICE AFTER YOU SIGNED YOUR ENLISTMENT CONTRACT?

YES - WHICH SERVICE?

YO51J - MARINE CORPS RESERVE

	RAW D	ATA
T		LENGTH
10	0515-0516	2

SAS	DATASET	POSITION
	247	

FREQ	PERCENT	VALUE	MEANING
104	1.6		NO RESPONSE
6175	96.9	0	NOT MARKED
95	1.5	1	MARKED
6374	100.0	TOTALS	

ECONTIONS IN 1300 CONVET						
	À	В	С	D	ĺ	
	Q128B09	Q128B09	Q128B09	Q104B10		

		ISTURT	
1982	1983	1984	1985
NA	NA	NA	NA

T062

- IF YOU WERE NOT ELIGIBLE TO ENLIST IN ANY SERVICE. WHAT DO YOU THINK YOU WOULD BE DOING IN THE NEXT TWELVE MONTHS?

RAW D	ATA	
COLS	LENGTH	TS
0517-0518	3 2	-

SAS	DATASET	POSITION
	248	

FREQ	PERCENT	VALUE	MEANING
109	1.7	•	NO RESPONSE
545	8.6	A	MULTIPLE RESPONSE ERROR
2357	37.0	1	WORKING
549	8.6	2	LOOKING FOR WORK
2595	40.7	3	GOING TO SCHOOL
193	3.0	4	TAKING A BREAK, TRAVELING, ETC.
26	. 4	5	BEING A FULL-TIME HOMEMAKER
6374	100.0	TOTALS	

LOCATIONS IN 1986 SURVEY

A	В	С	D
Q129	Q129	Q129	Q105

ITEM HISTORY 1982 | 1983 | 1984 | 1985

- IF YOU WERE NOT GOING INTO THE MILITARY, HOW EASY OR DIFFICULT WOULD IT BE FOR YOU TO GET A FULL-TIME JOB IN THE AREA WHERE YOU LIVE?

RAW DATA

| COLS | LENGTH | 0519-0520 | 2

SAS	DATASET	POSITION
	249	

FREQ	PERCENT	VALUE	MEANING
97	1.5		NO RESPONSE
9	.1	Α	MULTIPLE RESPONSE ERROR
2539	39.8	1	NOT DIFFICULT AT ALL
2127	33.4	2	SOMEWHAT DIFFICULT
758	11.9	3	VERY DIFFICULT
388	6.1	4	ALMOST IMPOSSIBLE
456	7.2	8	I DON'T KNOW
6374	100.0	TOTALS	

LOCATIONS IN 1986 SURVEY

	<u>-</u>	OCKITORS IN	1 1 900 301	V L I	
Ī	Α	В	С	D	П
	Q130	Q130	Q130	Q106	

| TEM HISTORY | 1982 | 1983 | 1984 | 1985 | | NA | NA | NA | NA

Y130 - IF YOU WERE NOT GOING INTO THE MILITARY, HOW EASY OR DIFFICULT WOULD IT BE FOR YOU TO GET A PART-TIME JOB IN THE AREA WHERE YOU LIVE?

RAW DATA

COLS | LENGTH

0521-0522 | 2

SAS	DATASET	POS	IT	ION
	250			

FREQ	PERCENT	VALUE	MEANING
93	1.5	•	NO RESPONSE
2		A	MULTIPLE RESPONSE ERROR
4135	64.9	1	NOT DIFFICULT AT ALL
1641	25.7	2	SOMEWHAT DIFFICULT
410	6.4	3	VERY DIFFICULT
93	1.5	4	ALMOST IMPOSSIBLE
6374	100.0	TOTALS	

LOCATIONS IN 1986 SURVEY

Α	В	С	D
			Q107

T530 - IF A GOOD FRIEND OF YOURS ASKED YOUR ADVICE ABOUT SEEING A MILITARY RECRUITER, WOULD YOU SAY IT WAS:

SAS	DATASET	POSITION
	251	

FREQ	PERCENT	VALUE	MEANING
103	1.6	•	NO RESPONSE
44	.7	Α	MULTIPLE RESPONSE ERROR
262	4.1	1	A WASTE OF TIME
2369	37.2	2	UP TO HIM OR HER
3596	56.4	3	A GOOD IDEA
6374	100.0	TOTALS	

LOCATIONS IN 1986 SURVEY

A	В	C	l D
Q135	Q135	Q135	Q108

| ITEM HISTORY | 1982 | 1983 | 1984 | 1985

1982	1983	1984	1985
NA	NA	NA	NA

TO51A - DID YOU RECEIVE MILITARY RECRUITING LITERATURE IN THE MAIL WITHOUT ASKING FOR IT?

RAW DATA

COLS	LENGTH	SAS DATASET POSITION
0525-0526 2		252

FREQ	PERCENT	VALUE	MEANING
83	1.3		NO RESPONSE
50	.8	L	INVALID SKIP
49	.8	M	IMPLIED CONTINUATION
3576	56.1	0	YES
2616	41.0		NO - GO TO QUESTION #110
6374	100.0	TOTALS	

LOCATIONS IN 1986 SURVEY

A	В	С	D	T
Q136A	Q136A	Q136A	Q109A	

| TEM HISTORY | 1982 | 1983 | 1984 | 1985 | NA | NA | CHN* | CHN* |

DID YOU RECEIVE MILITARY RECRUITING LITERATURE IN THE MAIL WITHOUT ASKING FOR IT?

FOR WHICH SERVICE(S) DID YOU RECEIVE LITERATURE WITHOUT ASKING FOR IT?

TO51B - ARMY (REGULAR ACTIVE DUTY)

RAW DATA | COLS | LENGTH | | 0527-0528 | 2

SAS	DATASET	POSITION
	253	

FREQ	PERCENT	VALUE	MEANING
118	1.9	•	NO RESPONSE
3680	57.7	0	NOT MARKED
2576	40.4	1	MARKED
6374	100.0	TOTALS	

T	Α	В	С	D
	Q136B01	Q136B01	Q136B01	Q109B01

ITEM HISTORY					
1982	1983	1984	1985		
NΑ	NΔ	CHNX	CHNV		

DID YOU RECEIVE MILITARY RECRUITING LITERATURE IN THE MAIL WITHOUT ASKING FOR IT?

FOR WHICH SERVICE(S) DID YOU RECEIVE LITERATURE WITHOUT ASKING FOR IT?

TO51C - ARMY RESERVE

RAW DATA

COLS	LENGTH	SAS DATASET POSITION
0529-0530	2	254

FREQ	PERCENT	VALUE	MEANING
118	1.9	•	NO RESPONSE
4492	70.5	0	NOT MARKED
1764	27.7	1	MARKED
6374	100.1	TOTALS	

PERCENT TOTAL DOES NOT = 100 DUE TO ROUNDING ERROR.

LOCATIONS IN 1986 SURVEY

Α	В	С	D
Q136B02	Q136B02	Q136B02	Q109B02

1982	1983	1984	1985
NA	NA	CHN*	CHN^

DID YOU RECEIVE MILITARY RECRUITING LITERATURE IN THE MAIL WITHOUT ASKING FOR IT?

FOR WHICH SERVICE (S) DID YOU RECEIVE LITERATURE WITHOUT ASKING FOR IT?

TO51D - ARMY NATIONAL GUARD

RAW DA	ATA
	LENGTH
0531-0532	2

SAS	DATASET	POSITION
	255	

FREQ	PERCENT	VALUE	MEANING
118	1.9		NO RESPONSE
4817	75.6	0	NOT MARKED
1439	22.6	1	MARKED
6374	100.1	TOTALS	

PERCENT TOTAL DOES NOT = 100 DUE TO ROUNDING ERROR.

LOCATIONS IN 1986 SURVEY

A	В	С	D	
Q136B03	Q136B03	Q136B03	Q109B03	

1982	1983	1984	1985
NA	NA	CHN*	CHN^

DID YOU RECEIVE MILITARY RECRUITING LITERATURE IN THE MAIL WITHOUT ASKING FOR IT?

FOR WHICH SERVICE(S) DID YOU RECEIVE LITERATURE WITHOUT ASKING FOR IT?

TO51E - AIR FORCE (REGULAR ACTIVE DUTY)

	RAW DA	ATA
	COLS	LENGTH
į	0533-0534	2

SAS	DATASET	POSITION
	256	

F	REQ	PERCENT	VALUE	MEANING
_	118	1.9	•	NO RESPONSE
	4200	65.9	0	NOT MARKED
	2056	32.3	1	MARKED
_	6374	100.1	TOTALS	

PERCENT TOTAL DOES NOT = 100 DUE TO ROUNDING ERROR.

A	В	С	D
Q136B04	Q136B04	Q136B04	Q109B04

	I I EM H	ISTURT		
1982	1983	1984	1985	I
NA	NA	CHN*	CHN^	l

DID YOU RECEIVE MILITARY RECRUITING LITERATURE IN THE MAIL WITHOUT ASKING FOR IT?

FOR WHICH SERVICE(S) DID YOU RECEIVE LITERATURE WITHOUT ASKING FOR IT?

TO51F - AIR FORCE RESERVE

RAW DATA COLS | LENGTH |

COLS	LENGTH
0535-0536	2

SAS	DATASET	POSITION
	257	

FREQ	PERCENT	VALUE	MEANING
118	1.9	•	NO RESPONSE
5572	87.4	0	NOT MARKED
684	10.7	1	MARKED
6374	100.0	TOTALS	

LOCATIONS IN 1986 SURVEY

A	В	С	D
Q136B05	Q136B05	Q136B05	Q109B05

1982	1983	1984	1985
NA	NA	CHN*	CHN^

DID YOU RECEIVE MILITARY RECRUITING LITERATURE IN THE MAIL WITHOUT ASKING FOR IT?

FOR WHICH SERVICE(S) DID YOU RECEIVE LITERATURE WITHOUT ASKING FOR IT?

TO51G - AIR NATIONAL GUARD

_	RAW DA	ATA
٦	COLS	LENGTH
	0537-0538	2

SAS	DATASET	POSITION
	258	

FREQ	PERCENT	VALUE	MEANING
118	1.9		NO RESPONSE
5793	90.9	0	NOT MARKED
463	7.3	1	MARKED
6374	100.1	TOTALS	——————————————————————————————————————

PERCENT TOTAL DOES NOT = 100 DUE TO ROUNDING ERROR.

_				
Α		В	С	D
	Q136B06	Q136B06	Q136B06	Q109B06

TIEM HISTORY				
1982	1983	1984	1985	Ī
NA	NA	CHN*	CHN^	l

DID YOU RECEIVE MILITARY RECRUITING LITERATURE IN THE MAIL WITHOUT ASKING FOR IT?

FOR WHICH SERVICE(S) DID YOU RECEIVE LITERATURE WITHOUT ASKING FOR IT?

TO51H - NAVY (REGULAR ACTIVE DUTY)

RAW DATA | COLS | LENGTH | | 0539-0540 | 2

SAS	DATASET	POSITION
	259	

FREQ	PERCENT	VALUE	MEANING
118	1.9		NO RESPONSE
4239	66.5	0	NOT MARKED
2017	31.6	1	MARKED
6374	100.0	TOTALS	

A	В	С	D
Q136B07	Q136B07	Q136B07	Q109B07

		I LEM H	ISTORY		
•	1982	1983	1984	1985	Ī
	NA	NA	CHN*	CHN^	l

DID YOU RECEIVE MILITARY RECRUITING LITERATURE IN THE MAIL WITHOUT ASKING FOR IT?

FOR WHICH SERVICE (S) DID YOU RECEIVE LITERATURE WITHOUT ASKING FOR IT?

TO511 - NAVY RESERVE

RAW DATA

COLS	LENGTH	SAS DATASET POSIT
0541-0542	2	260

FREQ	PERCENT	VALUE	MEANING
118	1.9	•	NO RESPONSE
5570	87.4	0	NOT MARKED
686	10.8	1	MARKED
6374	100.1	TOTALS	

PERCENT TOTAL DOES NOT = 100 DUE TO ROUNDING ERROR.

LOCATIONS IN 1986 SURVEY

Α	В	C	D
Q136B08	Q136B08	Q136B08	Q109B08

1982	1983	1984	1985
NA	NA	CHN*	CHN^

DID YOU RECEIVE MILITARY RECRUITING LITERATURE IN THE MAIL WITHOUT ASKING FOR IT?

FOR WHICH SERVICE(S) DID YOU RECEIVE LITERATURE WITHOUT ASKING FOR IT?

TO51J - MARINE CORPS (REGULAR ACTIVE DUTY)

RAW DATA COLS | LENGT

0543-0544

NGTH	SAS DATASET POSITION
2	261

FREQ	PERCENT	VALUE	MEANING
118	1.9		NO RESPONSE
4193	65.8	0	NOT MARKED
2063	32.4	1	MARKED
6374	100.1	TOTALS	

PERCENT TOTAL DOES NOT = 100 DUE TO ROUNDING ERROR.

LOCATIONS IN 1986 SURVEY

200				
•	Α	В	С	D
	Q136B09	Q136B09	Q136B09	Q109B09

1982	1983	1984	1985
NA	NA	CHN*	CHN^

DID YOU RECEIVE MILITARY RECRUITING LITERATURE IN THE MAIL WITHOUT ASKING FOR IT?

FOR WHICH SERVICE(S) DID YOU RECEIVE LITERATURE WITHOUT ASKING FOR IT?

TO51K - MARINE CORPS RESERVE

RAW DATA

COLS	LENGTH	SAS
0545-0546	2	

 2/2	
262	

FREQ	PERCENT	VALUE	MEANING
118	1.9		NO RESPONSE
5571	87.4	0	NOT MARKED
685	10.7	1	MARKED
6374	100.0	TOTALS	

LOCATIONS IN 1986 SURVEY

Α	В	С	D
Q136B10	0136B10	0136B10	0109B10

1982	1983	1984	1985
NA	NA	CHN*	CHN^

DID YOU RECEIVE MILITARY RECRUITING LITERATURE IN THE MAIL WITHOUT ASKING FOR IT?

FOR WHICH SERVICE (S) DID YOU RECEIVE LITERATURE WITHOUT ASKING FOR IT? TO51L - COAST GUARD

RAW DA	ATA		
COLS	LENGTH		
547-0548			

SAS	DATASET	POSITION
	263	

FREQ	PERCENT	VALUE	MEANING
118	1.9	•	NO RESPONSE
5726	89.8	0	NOT MARKED
530	8.3	1	MARKED
6374	100.0	TOTALS	

LOCATIONS IN 1986 SURVEY

LOCATIONS IN 1300 SORVET					
1	A	В	С	D	ĺ
	Q136B11	Q136B11	Q136B11	Q109B11	

ITEM HISTORY 1982 1983 1984 1985 NA NA NA NA

DID YOU RECEIVE MILITARY RECRUITING LITERATURE IN THE MAIL WITHOUT ASKING FOR IT?

FOR WHICH SERVICE(S) DID YOU RECEIVE LITERATURE WITHOUT ASKING FOR IT?

TO51M - ALL SERVICES TOGETHER

RAW DATA

COLS	LENGTH
0549-0550	2

SAS	DATASET	POSITION
	264	

FREQ	PERCENT	VALUE	MEANING
118	1.9	•	NO RESPONSE
5816	91.2	0	NOT MARKED
440	6.9	1	MARKED
6374	100.0	TOTALS	

LOCATIONS IN 1986 SURVEY

T	A	В	C	D
	Q136B12	Q136B12	Q136B12	Q109B12

1982	1983	1984	1985
NA	NA	CHN*	CHN^

DO YOU REMEMBER SEEING, HEARING, OR RECEIVING (BEFORE YOU ENLISTED) ANY ADVERTISING OR PROMOTIONAL MATERIALS FROM ALL THE MILITARY SERVICES TOGETHER?

X110J - NO - GO TO QUESTION #111

RAW DATA

COLS	LENGTH	
0551-0552	2	

SAS	DATASET	POS	ΙT	ION
	265			

FREQ	PERCENT	VALUE	MEANING
127	2.0		NO RESPONSE
30	.5	A	MULTIPLE RESPONSE ERROR
4120	64.6	0	NOT MARKED
2097	32.9	1	MARKED
6374	100.0	TOTALS	

LOCATIONS IN 1986 SURVEY

T	Α	В	С	D
ı	Q137A	Q137A	Q137A	Q110A

ITEM HISTORY 11983 | 1984 | 1985

1982 198		1984	1985
NA	CHN*	CHN*	NA

DO YOU REMEMBER SEEING, HEARING, OR RECEIVING (BEFORE YOU ENLISTED) ANY ADVERTISING OR PROMOTIONAL MATERIALS FROM ALL THE MILITARY SERVICES TOGETHER?

X110A - YES - ON TELEVISION

RAW DA	ATA
OLS	LENGTH
2-AFFL	1

SAS	DATASET	POSITION
	266	

FREQ	PERCENT	VALUE	MEANING
127	2.0		NO RESPONSE
2672	41.9	0	NOT MARKED
3575	56.1	1	MARKED
6374	100.0	TOTALS	

LOCATIONS IN 1986 SURVEY

Α	В	С	D
Q137B	Q137B	Q137B	Q110B

1982	1983	1984	1985	ľ
NA	CHN*	CHN*	NA	l

DO YOU REMEMBER SEEING, HEARING, OR RECEIVING (BEFORE YOU ENLISTED) ANY ADVERTISING OR PROMOTIONAL MATERIALS FROM ALL THE MILITARY SERVICES TOGETHER?

X110L - YES - IN MAGAZINES YOU SUBSCRIBE TO OR BUY

RAW D	ATA
COLS	LENGTH
0555-0556	2

SAS	DATASET	POSITION
	267	

FREQ	PERCENT	VALUE	ME AN I NG
127	2.0	•	NO RESPONSE
4310	67.6	0	NOT MARKED
1937	30.4	1	MARKED
6374	100.0	TOTALS	

Α	В	C	D
Q137C	Q137C	Q137C	Q110C

	IIEM H	ISTURT	386
1982	1983	1984	1985
NA	CHN^	CHN^	NA

DO YOU REMEMBER SEEING, HEARING, OR RECEIVING (BEFORE YOU ENLISTED) ANY ADVERTISING OR PROMOTIONAL MATERIALS FROM ALL THE MILITARY SERVICES TOGETHER?

X110M - YES - IN MAGAZINES YOU RECEIVED AT SCHOOL

RAW DA	ATA
COLS	LENGTH
0557-0558	2

SAS	DATASET	POSITION
	268	

FREQ	PERCENT	VALUE	MEANING
127	2.0		NO RESPONSE
4891	76.7	0	NOT MARKED
1356	21.3	1	MARKED
6374	100.0	TOTALS	

20011110110 111 1300 0011121				
A	В	С	D	
Q137D	Q137D	Q137D	Q110D	

	ITEM H	ISTORY	
1982	1983	1984	1985
NA	CHN^	CHN^	NA

DO YOU REMEMBER SEEING, HEARING, OR RECEIVING (BEFORE YOU ENLISTED) ANY ADVERTISING OR PROMOTIONAL MATERIALS FROM ALL THE MILITARY SERVICES TOGETHER?

X110C - YES - ON THE RADIO

RAW DA	ATA
COLS	LENGTH
0559-0560	2

SAS	DATASET	POSITION
	269	

FREQ	PERCENT	VALUE	MEANING
127	2.0		NO RESPONSE
4019	63.1	0	NOT MARKED
2228	35.0	1	MARKED
6374	100.1	TOTALS	

PERCENT TOTAL DOES NOT = 100 DUE TO ROUNDING ERROR.

A	В	С	D	
Q137E	Q137E	Q137E	Q110E	

		IIEM H	ISTURY	
•	1982	1983	1984	1985
	NA	CHN*	CHN*	NA

DO YOU REMEMBER SEEING, HEARING, OR RECEIVING (BEFORE YOU ENLISTED) ANY ADVERTISING OR PROMOTIONAL MATERIALS FROM ALL THE MILITARY SERVICES TOGETHER?

X110D - YES - IN THE HELP WANTED SECTION OF A NEWSPAPER

RAW DA	ATA
COLS	LENGTH
0561-0562	2

SAS	DATASET	POSITION
	270	

FREQ	PERCENT	VALUE	MEANING
127	2.0		NO RESPONSE
5771	90.5	0	NOT MARKED
476	7.5	1	MARKED
6374	100.0	TOTALS	

_			1,700 00.11121		
	A	В	C	D	
	Q137F	Q137F	Q137F	Q110F	

	ITEM HISTORY					
1	1982	1983	1984	1985	I	
Į	NA	CHN*	CHN*	NA	l	

DO YOU REMEMBER SEEING, HEARING, OR RECEIVING (BEFORE YOU ENLISTED) ANY ADVERTISING OR PROMOTIONAL MATERIALS FROM ALL THE MILITARY SERVICES TOGETHER?

X110E - YES - IN OTHER PARTS OF THE NEWSPAPER

RAW DA	ATA
COLS	LENGTH
0563-0564	2

SAS	DATASET	POSITION
	271	

FREQ	PERCENT	VALUE	MEANING
127	2.0	•	NO RESPONSE
5811	91.2	0	NOT MARKED
436	6.8	1	MARKED
6374	100.0	TOTALS	

LOCATIONS IN 1986 SURVEY

A	В	С	D	
Q137G	Q137G	Q137G	Q110G	

| TEM HISTORY | 1982 | 1983 | 1984 | 1985 | NA | CHN* | CHN* | NA

DO YOU REMEMBER SEEING, HEARING, OR RECEIVING (BEFORE YOU ENLISTED) ANY ADVERTISING OR PROMOTIONAL MATERIALS FROM ALL THE MILITARY SERVICES TOGETHER?

X110F - YES - IN THE MAIL

RAW D	ATA
COLS	LENGTH
E-DEKK	2

SAS	DATASET	POSITION
	272	

FREQ	PERCENT	VALUE	MEANING
127	2.0	•	NO RESPONSE
4782	75.0	0	NOT MARKED
1465	23.0	1	MARKED
6374	100.0	TOTALS	

Α	В	С	D
Q137H	Q137H	Q137H	Q110H

ITEM HISTORY					
1982	1983	1984	1985		
NA	CHN*	CHN*	NA		

DO YOU REMEMBER SEEING, HEARING, OR RECEIVING (BEFORE YOU ENLISTED) ANY ADVERTISING OR PROMOTIONAL MATERIALS FROM ALL THE MILITARY SERVICES TOGETHER?

X110G - YES - IN AN ARMY RECRUITING STATION

RAW DATA			
COLS	LENGTH		
567-0568	2		

SAS	DATASET	POSITION
	273	

FREQ	PERCENT	VALUE	MEANING
127	2.0		NO RESPONSE
5197	81.5	0	NOT MARKED
1050	16.5	1	MARKED
6374	100.0	TOTALS	

LOCATIONS IN 1986 SURVEY

A	В	С	D
Q1371	Q1371	Q1371	Q1101

| TEM HISTORY | 1982 | 1983 | 1984 | 1985 | NA | CHN* | CHN* | NA |

DO YOU REMEMBER SEEING, HEARING, OR RECEIVING (BEFORE YOU ENLISTED) ANY ADVERTISING OR PROMOTIONAL MATERIALS FROM ALL THE MILITARY SERVICES TOGETHER?

XIIOH - YES - AT SCHOOL

RAW DA	ATA
COLS	LENGTH
0569-0570	2

SAS	DATASET	POSITION
	274	

FREQ	PERCENT	VALUE	MEANING
127	2.0		NO RESPONSE
4615	72.4	0	NOT MARKED
1632	25.6	1	MARKED
6374	100.0	TOTALS	

LOCATIONS IN 1986 SURVEY

	EUCKTIONS IN 1900 SORVET								
Ī	Α	В	С	D					
	Q137J	Q137J	Q137J	Q110J					

ITEM HISTORY 1982 1983 1984 1985 NA CHN* CHN* NA

DO YOU REMEMBER SEEING, HEARING, OR RECEIVING (BEFORE YOU ENLISTED) ANY ADVERTISING OR PROMOTIONAL MATERIALS FROM ALL THE MILITARY SERVICES TOGETHER?

X1101 - YES - FROM A FRIEND

RAW DATA COLS LENGTH 0571-0572

SAS	DATAS	ET	POS	ITI	ON
	2	75			

FREQ	PERCENT	VALUE	MEANING
127	2.0		NO RESPONSE
5279	82.8	0	NOT MARKED
968	15.2	1	MARKED
6374	100.0	TOTALS	

LOCATIONS IN 1986 SURVEY

1	A	В	C	D
	Q137K	Q137K	Q137K	Q110K

ITEM HISTORY 1982 1983 1984 1985 CHN* CHN*

NA

DO YOU REMEMBER SEEING, HEARING, OR RECEIVING (BEFORE YOU ENLISTED) ANY ADVERTISING OR PROMOTIONAL MATERIALS FROM ALL THE MILITARY SERVICES TOGETHER?

X110K - YES - BUT NONE OF THE ABOVE

RAW DA	ATA
COLS	LENGTH
0573-0574	2

SAS	DATASET	POSITION
	276	

FREQ	PERCENT	VALUE	MEANING
127	2.0		NO RESPONSE
6161	96.7	0	NOT MARKED
86	1.3	1	MARKED
6374	100.0	TOTALS	

LOCATIONS IN 1900 SURVET							
Ī	Α	В	С	D	ľ		
	Q137L	Q137L	Q137L	Q110L	ı		

		ISTORY	
1982	1983	1984	1985
NA	NA	NA	NA

DO YOU REMEMBER SEEING, HEARING, OR RECEIVING ANY AIR FORCE ADVERTISING OR PROMOTIONAL MATERIALS BEFORE YOU ENLISTED?

XIIIJ - NO - GO TO QUESTION #112

RAW DATA

COLS	LENGTH
0575-0576	2

SAS	DATASET	POSITION
	277	

FREQ	PERCENT	VALUE	MEANING
102	1.6		NO RESPONSE
62	1.0	A	MULTIPLE RESPONSE ERROR
4360	68.4	0	NOT MARKED
1850	29.0	1	MARKED
6374	100.0	TOTALS	

LOCATIONS IN 1986 SURVEY

	100000000000000000000000000000000000000						
1	A	В	С	D			
	Q138A	Q138A	Q138A	Q111A			

1982	1983	1984	1985
NA	CHN*	CHN*	NA

DO YOU REMEMBER SEEING, HEARING, OR RECEIVING ANY AIR FORCE ADVERTISING OR PROMOTIONAL MATERIALS BEFORE YOU ENLISTED?

X111A - YES - ON TELEVISION

RAW DATA

COLS | LENGTH

0577-0578 | 2

SAS	DATASET	POSITION
	278	

FREQ	PERCENT	VALUE	MEANING
102	1.6	•	NO RESPONSE
2760	43.3	0	NOT MARKED
3512	55.1	1_	MARKED
6374	100.0	TOTALS	

LOCATIONS IN 1986 SURVEY

Α	В	С	D
Q138B Q138B		Q138B	Q111B

| TEM HISTORY | 1982 | 1983 | 1984 | 1985 | NA | CHN* | CHN* | NA

DO YOU REMEMBER SEEING, HEARING, OR RECEIVING ANY AIR FORCE ADVERTISING OR PROMOTIONAL MATERIALS BEFORE YOU ENLISTED?

XIIIL - YES - IN MAGAZINES YOU SUBSCRIBE TO OR BUY

RAW DATA

COLS	LENGTH	SAS DATASET POSITI
0579-0580	2	279

FREQ	PERCENT	VALUE	MEANING
102	1.6	•	NO RESPONSE
4177	65.5	0	NOT MARKED
2095	32.9	1	MARKED
6374	100.0	TOTALS	

LOCATIONS IN 1986 SURVEY

A	A B		D
Q138C	Q138C	Q138C	Q111C

1982	1983	1984	1985
NA	CHN^	CHN^	NA

DO YOU REMEMBER SEEING, HEARING, OR RECEIVING ANY AIR FORCE ADVERTISING OR PROMOTIONAL MATERIALS BEFORE YOU ENLISTED?

X111M - YES - IN MAGAZINES YOU RECEIVED AT SCHOOL

RAW DATA

COLS	LENGTH	SAS DATASET POSITION
0581-0582	2	280

FREQ	PERCENT	VALUE	MEANING
102	1.6		NO RESPONSE
4786	75.1	0	NOT MARKED
1486	23.3	1	MARKED
6374	100.0	TOTALS	

LOCATIONS IN 1986 SURVEY

	2007/110/10 11/1900 00/1/21				
Τ	Α	В	С	D	
	Q138D	Q138D	Q138D	Q111D	

1982	1983	1984	1985
NA	CHN^	CHN^	NA

DO YOU REMEMBER SEEING, HEARING, OR RECEIVING ANY AIR FORCE ADVERTISING OR PROMOTIONAL MATERIALS BEFORE YOU ENLISTED?

X111C - YES - ON THE RADIO

RAW DATA

COLS	LENGTH
0583-0584	2

SAS	DATASET	POSITION
	281	

FREQ	PERCENT	VALUE	MEANING
102	1.6	•	NO RESPONSE
4362	68.4	0	NOT MARKED
1910	30.0	1	MARKED
6374	100.0	TOTALS	

A	В	С	D
Q138E	Q138E	Q138E	Q111E

IIEM	п	2 I OK	
198	3	1984	1985

1982	1983	1984	1985
NA	CHN*	CHN*	NA

DO YOU REMEMBER SEEING, HEARING, OR RECEIVING ANY AIR FORCE ADVERTISING OR PROMOTIONAL MATERIALS BEFORE YOU ENLISTED?

X111D - YES - IN THE HELP WANTED SECTION OF A NEWSPAPER

RAW DATA | COLS | LENGTH | 0585-0586 | 2

SAS	DATASET	POSITION
	282	

FREQ	PERCENT	VALUE	MEANING
102	1.6	•	NO RESPONSE
5992	94.0	0	NOT MARKED
280	4.4	1	MARKED
6374	100.0	TOTALS	

LOCATIONS IN 1986 SURVEY

A	В	С	D
Q138F	Q138F	Q138F	QIIIF

1982 1983 1984 1985 NA CHN* CHN* NA

DO YOU REMEMBER SEEING, HEARING, OR RECEIVING ANY AIR FORCE ADVERTISING OR PROMOTIONAL MATERIALS BEFORE YOU ENLISTED?

X111E - YES - IN OTHER PARTS OF THE NEWSPAPER

RAW DATA

COLS	LENGTH	1	Si
0587-0588	2		

SAS	DATASET	POSITION
	283	

FREQ	PERCENT	VALUE	MEANING
102	1.6		NO RESPONSE
5923	92.9	0	NOT MARKED
349	5.5	1	MARKED
6374	100.0	TOTALS	

A	В	С	D
Q138G	Q138G	Q138G	Q111G

ΙT	FM	H	IST	ORY	
				U 1 1	

	11211 11101011			
1	1982	1983	1984	1985
	NA	CHN*		

DO YOU REMEMBER SEEING, HEARING, OR RECEIVING ANY AIR FORCE ADVERTISING OR PROMOTIONAL MATERIALS BEFORE YOU ENLISTED?

X111F - YES - IN THE MAIL

RAW DATA

COLS	LENGTH	SAS DATASET POSITION
0589-0590	2	284

FREQ	PERCENT	VALUE	MEANING
102	1.6	•	NO RESPONSE
4031	63.2	0	NOT MARKED
2241	35.2	1 -	MARKED
6374	100.0	TOTALS	

LOCATIONS IN 1986 SURVEY

A	В	C	D
Q138H	Q138H	Q138H	Q111H

1982	1983	1984	1985
NA	CHN*	CHN*	NA

DO YOU REMEMBER SEEING, HEARING, OR RECEIVING ANY AIR FORCE ADVERTISING OR PROMOTIONAL MATERIALS BEFORE YOU ENLISTED?

X111G - YES - IN AN AIR FORCE RECRUITING STATION

RAW DATA
| COLS | LENGTH |
| 0591-0592 | 2

SAS	DATASET	POSITION
	285	

FREQ	PERCENT	VALUE	MEANING
102	1.6		NO RESPONSE
5646	88.6	0	NOT MARKED
626	9.8	1	MARKED
6374	100.0	TOTALS	

 | TEM HISTORY | 1982 | 1983 | 1984 | 1985 | NA | CHN* | CHN* | NA

DO YOU REMEMBER SEEING, HEARING, OR RECEIVING ANY AIR FORCE ADVERTISING OR PROMOTIONAL MATERIALS BEFORE YOU ENLISTED?

X111H - YES - AT SCHOOL

RAW DATA

COLS	LENGTH
0593-0594	2

SAS	DATASET	POSITION
	286	

FI	REQ	FERTENT	VALUE	MEANING
_	102	1.6		NO RESPONSE
	4588	72.0	0	NOT MARKED
	1684	26.4	1	MARKED
	6374	100.0	TOTALS	

LOCATIONS IN 1986 SURVEY

TA	l D	1 700 301	I n
		<u> </u>	U
Q138J	Q138J	Q138J	QIIIJ

1982	1983	1984	1985
NA	CHN*	CHN*	NA

DO YOU REMEMBER SEEING, HEARING, OR RECEIVING ANY AIR FORCE ADVERTISING OR PROMOTIONAL MATERIALS BEFORE YOU ENLISTED?

X1111 - YES - FROM A FRIEND

RAW DATA

COLS	LENGTH	SAS DATASET POSITION
0595-0596	2	287

FREQ	PERCENT	VALUE	MEANING
102	1.6	•	NO RESPONSE
5383	84.5	0	NOT MARKED
889	13.9	1	MARKED
6374	100.0	TOTALS	

LOCATIONS IN 1986 SURVEY

A	В	С	C D	
Q138K	Q138K	Q138K	Q111K	

| TEM HISTORY | 1982 | 1983 | 1984 | 1985 | NA | CHN* | CHN* | NA

DO YOU REMEMBER SEEING, HEARING, OR RECEIVING ANY AIR FORCE ADVERTISING OR PROMOTIONAL MATERIALS BEFORE YOU ENLISTED?

X111K - YES - BUT NONE OF THE ABOVE

RAW DA	ATA
COLS	LENGTH
597-0598	2

SAS	DATASET	POSITION
	288	

FREQ	PERCENT	VALUE	MEANING
102	1.6		NO RESPONSE
6172	96.8	0	NOT MARKED
100	1.6	1	MARKED
6374	100.0	TOTALS	

LOCATIONS IN 1986 SURVEY

		·	
A	В	C	D
Q138L	Q138L	Q138L	QIIIL

1982	1983	83 1984 19	
NA	NA	NA	NA

DO YOU REMEMBER SEEING, HEARING, OR RECEIVING ANY NAVY ADVERTISING OR PROMOTIONAL MATERIALS BEFORE YOU ENLISTED?

X112J - NO - GO TO QUESTION #113

RAW DATA COLS | LENGTH 0599-0600 | 2

SAS	DATASET	POSITION
	289	

FREQ	PERCENT	VALUE	MEANING
115	1.8		NO RESPONSE
62	1.0	Α	MULTIPLE RESPONSE ERROR
4263	66.9	0	NOT MARKED
1934	30.3	1	MARKED
6374	100.0	TOTALS	

	-	30/11/10/10 11	, , 00 001.	· • ·
•	A	В	С	D
	Q139A	Q139A	Q139A	Q112A

	ITEM H	ISTORY	
1982	1983	1984	1985
NA	CHN*	CHN*	NA

DO YOU REMEMBER SEEING, HEARING, OR RECEIVING ANY NAVY ADVERTISING OR PROMOTIONAL MATERIALS BEFORE YOU ENLISTED?

X112A - YES - ON TELEVISION

RAW DATA

COLS	LENGTH	SAS DATASET POSITIO
0601-0602	2	290

FREQ	PERCENT	VALUE	MEANING
115	1.8		NO RESPONSE
2883	45.2	0	NOT MARKED
3376	53.0	1	MARKED
6374	100.0	TOTALS	

LOCATIONS IN 1986 SURVEY

Α	В	С	D
Q139B	Q139B	Q139B	Q112B

| TEM HISTORY | 1982 | 1983 | 1984 | 1985

DO YOU REMEMBER SEEING, HEARING, OR RECEIVING ANY NAVY ADVERTISING OR PROMOTIONAL MATERIALS BEFORE YOU ENLISTED?

X112L - YES - IN MAGAZINES YOU SUBSCRIBE TO OR BUY

RAW DA	ATA
COLS	LENGTH
0603-0604	2

SAS	DATASET	POSITION
	291	

FREQ	PERCENT	VALUE	MEANING
115	1.8		NO RESPONSE
4410	69.2	0	NOT MARKED
1849	29.0	1	MARKED
6374	100.0	TOTALS	

T	Α	В	C	D
1	Q139C	Q139C	Q139C	Q112C

		IIEM H	ISTURT	21.1-626
1	1982	1983	1984	1985
	NA	CHN^	CHN^	NA

DO YOU REMEMBER SEEING, HEARING, OR RECEIVING ANY NAVY ADVERTISING OR PROMOTIONAL MATERIALS BEFORE YOU ENLISTED?

X112M - YES - IN MAGAZINES YOU RECEIVED AT SCHOOL

RAW DATA

COLS	LENGTH	SAS DATASET POSITION
0605-0606	2	292

FREQ	PERCENT	VALUE	MEANING
115	1.8	•	NO RESPONSE
4975	78.1	0	NOT MARKED
1284	20.1	1	MARKED
6374	100.0	TOTALS	

LOCATIONS IN 1986 SURVEY

A	В	С	D
Q139D	Q139D	Q139D	Q112D

7	1982	1983	1984	1985	T
	NA	CHN^	CHN^	NA	١

DO YOU REMEMBER SEEING, HEARING, OR RECEIVING ANY NAVY ADVERTISING OR PROMOTIONAL MATERIALS BEFORE YOU ENLISTED?

X112t - YES - ON THE RADIO

	RAW D	ATA
Ī	COLS	LENGTH
	0607-0608	

SAS	DATASET	POSITION
	293	

FREQ	PERCENT	VALUE	MEANING
115	1.8		NO RESPONSE
4550	71.4	0	NOT MARKED
1709	26.8	1	MARKED
6374	100.0	TOTALS	

	20071170110 110	1200 0011	-
Α	В	C	D
Q139E	Q139E	Q139E	Q112E

	ITEM H	ISTORY	
1982	1983	1984	1985
NA	CHN*	CHN*	NA

DO YOU REMEMBER SEEING, HEARING, OR RECEIVING ANY NAVY ADVERTISING OR PROMOTIONAL MATERIALS BEFORE YOU ENLISTED?

X112D - YES - IN THE HELP WANTED SECTION OF A NEWSPAPER

RAW DATA

COLS | LENGTH

0609-0610 | 2

SAS	DATASET	POSITION
	294	

FREQ	PERCENT	VALUE	MEANING
115	1.8	•	NO RESPONSE
5989	94.0	0	NOT MARKED
270	4.2	1	MARKED
6374	100.0	TOTALS	

EUCKITONS IN 1900 SURVET			
Α	В	С	D
Q139F	Q139F	Q139F	Q112F

		I I EM H	ISTORY	
٦	1982	1983	1984	1985
	NA	CHN*	CHN*	NA

DO YOU REMEMBER SEEING, HEARING, OR RECEIVING ANY NAVY ADVERTISING OR PROMOTIONAL MATERIALS BEFORE YOU ENLISTED?

X112E - YES - IN OTHER PARTS OF THE NEWSPAPER

RAW	DATA	
OLS	LEN	ĺ

COLS	LENGTH	SAS DATASET POSITION
0611-0612	2	295

FREQ	PERCENT	VALUE	MEANING	
115	1.8		NO RESPONSE	
5971	93.7	0	NOT MARKED	
288	4.5	1	MARKED	
6374	100.0	TOTALS		

LOCATIONS IN 1986 SURVEY

Α	В	С	D
Q139G	Q139G	Q139G	Q112G

1982	1983	1984	1985
NA	CHN*	CHN*	NA

DO YOU REMEMBER SEEING, HEARING, OR RECEIVING ANY NAVY ADVERTISING OR PROMOTIONAL MATERIALS BEFORE YOU ENLISTED?

X112F - YES - IN THE MAIL

RAW DA	ATA
COLS	LENGTH
0613-0614	2

SAS	DATASET	POSITION
	296	

FREQ	PERCENT	VALUE	MEANING
115	1.8		NO RESPONSE
4168	65.4	0	NOT MARKED
2091	32.8	1	MARKED
6374	100.0	TOTALS	

Α	В	С	D
Q139H	Q139H	Q139H	Q112H

	ITEM H	ISTORY		
1982	1983	1984	1985	ľ
NA	CHN*	CHN*	NA	l

DO YOU REMEMBER SEEING, HEARING, OR RECEIVING ANY NAVY ADVERTISING OR PROMOTIONAL MATERIALS BEFORE YOU ENLISTED?

X112G - YES - IN A NAVY RECRUITING STATION

	RAW DA	ATA
1	COLS	LENGTH
	0615-0616	2

SAS	DATASET	POSITION
	297	

FREQ	PERCENT	VALUE	MEANING
115	1.8	•	NO RESPONSE
5653	88.7	0	NOT MARKED
606	9.5	1	MARKED
6374	100.0	TOTALS	

A	В	С	D
Q1391	Q1391	Q1391	Q1121

I I EM HISTURY				
1982	1983	1984	1985	
NA	CHN*	CHN*	NA	

DO YOU REMEMBER SEEING, HEARING, OR RECEIVING ANY NAVY ADVERTISING OR PROMOTIONAL MATERIALS BEFORE YOU ENLISTED?

X112H - YES - AT SCHOOL

SAS	DATASET	POSITION
	298	

FREQ	PERCENT	VALUE	MEANING
115	1.8		NO RESPONSE
4771	74.9	0	NOT MARKED
1488	23.3	1	MARKED
6374	100.0	TOTALS	

LOCATIONS IN 1986 SURVEY

ECCATIONS IN 1900 SORVET				V 🗠 1
1	A	В	С	D
	Q139J	Q139J	Q139J	Q112J

| TEM HISTORY | 1982 | 1983 | 1984 | 1985 | NA | CHN* | CHN* | NA

DO YOU REMEMBER SEEING, HEARING, OR RECEIVING ANY NAVY ADVERTISING OR PROMOTIONAL MATERIALS BEFORE YOU ENLISTED?

X1121 - YES - FROM A FRIEND

	RAW D	ATA
	COLS	LENGTH
06	19-0620	2

SAS	DATASET	POSITION
	299	

FREQ	PERCENT	VALUE	MEANING
115	1.8		NO RESPONSE
5423	85.1	0	NOT MARKED
836	13.1	1	MARKED
6374	100.0	TOTALS	

T	Α	В	C	D
1	Q139K	Q139K	Q139K	Q112K

	ITEM H	ISTORY	
1982	1983	1984	1985
NA	CHN*	CHN*	NA

DO YOU REMEMBER SEEING, HEARING, OR RECEIVING ANY NAVY ADVERTISING OR PROMOTIONAL MATERIALS BEFORE YOU ENLISTED?

X112K - YES - BUT NONE OF THE ABOVE

RAW DATA			
COLS	LENGTH		
0621-0622	2		

SAS	DATASET	POSITION
	300	

FREQ	PERCENT	VALUE	MEANING
115	1.8	•	NO RESPONSE
6121	96.0	0	NOT MARKED
138	2.2	1	MARKED
6374	100.0	TOTALS	

A	B	С	D
Q139L	Q139L	Q139L	Q112L

	I I EM H	ISIUKI	
1982	1983	1984	1985
NA	NA	NA	NA

DO YOU REMEMBER SEEING, HEARING, OR RECEIVING ANY MARINE CORPS ADVERTISING OR PROMOTIONAL MATERIALS BEFORE YOU ENLISTED?

X113J - NO - GO TO QUESTION #114

RAW DA	ATA
COLS	LENGTH
0623-0624	2

SAS	DATASET	POSITION
	301	

FREQ	PERCENT	VALUE	MEANING
124	1.9		NO RESPONSE
55	.9	A	MULTIPLE RESPONSE ERROR
4448	69.8	0	NOT MARKED
1747	27.4	Ī.	MARKED
6374	100.0	TOTALS	

	LO	CATIONS IN	1986 SURV	EY	
,	A	В	С	D	Т
	Q140A	Q140A	Q140A	Q113A	-

		I LEM H	STURY	
•	1982			
	NA	CHN*	CHN*	NA

DO YOU REMEMBER SEEING, HEARING, OR RECEIVING ANY MARINE CORPS ADVERTISING OR PROMOTIONAL MATERIALS BEFORE YOU ENLISTED?

X113A - YES - ON TELEVISION

RAW DATA

COLS | LENGTH

0625-0626 | 2

SAS	DATASET	POSITION
	302	

FREC)	PERCENT	VALUE	MEANING
12	24	1.9		NO RESPONSE
268	31	42.1	0	NOT MARKED
356	59	56.0	1	MARKED
637	74	100.0	TOTALS	

LOCATIONS IN 1986 SURVEY

LU	CALLONS IN	1 1 300 30K	V L 1	
Α	В	С	D	Ī
Q140B	Q140B	Q140B	Q113B	l

1982	1983	1984	1985
NA	CHN*	CHN*	NA

DO YOU REMEMBER SEEING, HEARING, OR RECEIVING ANY MARINE CORPS ADVERTISING OR PROMOTIONAL MATERIALS BEFORE YOU ENLISTED?

X113L - YES - IN MAGAZINES YOU SUBSCRIBE TO OR BUY

	RAW DA	ATA
•	COLS	LENGTH
	0627-0628	2

SAS	DATASET	POSITION
	303	

FREQ	PERCENT	VALUE	MEANING
124	1.9		NO RESPONSE
4329	67.9	0	NOT MARKED
1921	30.1	1	MARKED
6374	99.9	TOTALS	

PERCENT TOTAL DOES NOT = 100 DUE TO ROUNDING ERROR.

	L	JUNITURS II	1 1300 30K	A L 1
•	Α	В	С	D
	Q140C	Q140C	Q140C	Q113C

	I I EM H	ISTURY	
1982	1983	1984	1985
NA	CHN^	CHN^	NA

DO YOU REMEMBER SEEING, HEARING, OR RECEIVING ANY MARINE CORPS ADVERTISING OR PROMOTIONAL MATERIALS BEFORE YOU ENLISTED?

X113M - YES - IN MAGAZINES YOU RECEIVED AT SCHOOL

SAS	DATASET	POSITION
	304	

FREQ	PERCENT	VALUE	MEANING
124	1.9	•	NO RESPONSE
4914	77.1	0	NOT MARKED
1336	21.0	1	MARKED
6374	100.0	TOTALS	

LOCATIONS IN 1986 SURVEY

201	SALLONS III	1700 301111	• •
A	В	C	D
Q140D	Q140D	Q140D	Q113D

| TEM HISTORY | 1982 | 1983 | 1984 | 1985 | NA | CHN^ | CHN^ | NA

DO YOU REMEMBER SEEING, HEARING, OR RECEIVING ANY MARINE CORPS ADVERTISING OR PROMOTIONAL MATERIALS BEFORE YOU ENLISTED?

X113C - YES - ON THE RADIO

RAW DA	ATA
COLS	LENGTH
0631-0632	2

SAS	DATASET	POSITION
	305	

FREQ	PERCENT	VALUE	MEANING
124	1.9	•	NO RESPONSE
4557	71.5	0	NOT MARKED
1693	26.6	1	MARKED
6374	100.0	TOTALS	

_	200011000 10 1300 000001					
	Α	В	С	D		
	Q140E	Q140E	Q140E	Q113E		

	TIEM HISTORY						
1	1982	1983	1984	1985			
	NA	CHN*	CHN*	NA			

DO YOU REMEMBER SEEING, HEARING, OR RECEIVING ANY MARINE CORPS ADVERTISING OR PROMOTIONAL MATERIALS BEFORE YOU ENLISTED?

X113D - YES - IN THE HELP WANTED SECTION OF A NEWSPAPER

RAW DA	ATA
COLS	LENGTH
0633-0634	2

SAS	DATASET	POSITION
	306	-

FREQ	PERCENT	VALUE	MEANING
124	1.9	•	NO RESPONSE
6027	94.6	0	NOT MARKED
223	3.5	1	MARKED
6374	100.0	TOTALS	

A	В	С	D
2140F	Q140F	Q140F	Q113F

TIEM HISTURY					
1982	1983	1984	1985		
NA	CHN*	CHN*	NA		

DO YOU REMEMBER SEEING, HEARING, OR RECEIVING ANY MARINE CORPS ADVERTISING OR PROMOTIONAL MATERIALS BEFORE YOU ENLISTED?

X113E - YES - IN OTHER PARTS OF THE NEWSPAPER

RAW DATA

COLS	LENGTH	SAS DATASET POSITION
0635-0636	2	307

FREQ	PERCENT	VALUE	MEANING
124	1.9	•	NO RESPONSE
5971	93.7	0	NOT MARKED
279	4.4		MARKED
6374	100.0	TOTALS	

LOCATIONS IN 1986 SURVEY

A	В	C	D
0140G	0140G	0140G	0113G

ITEM HISTORY

1982	1983	1984	1985
NA	CHN*	CHN*	NA

DO YOU REMEMBER SEEING, HEARING, OR RECEIVING ANY MARINE CORPS ADVERTISING OR PROMOTIONAL MATERIALS BEFORE YOU ENLISTED?

X113F - YES - IN THE MAIL

RAW DATA COLS LENGTH 0637-0638 2

A

SAS	DATASET	POSITION
	308	

FREQ	PERCENT	VALUE	MEANING
124	1.9		NO RESPONSE
4101	64.3	0	NOT MARKED
2149	33.7	1	MARKED
6374	99.9	TOTALS	

PERCENT TOTAL DOES NOT = 100 DUE TO ROUNDING ERROR.

LOCATIONS IN 1986 SURVEY В D Q140H Q140H Q140H Q113H

ITEM HISTORY 1982 1983 1984 1985 NA CHN* CHN* NA

DO YOU REMEMBER SEEING, HEARING, OR RECEIVING ANY MARINE CORPS ADVERTISING OR PROMOTIONAL MATERIALS BEFORE YOU ENLISTED?

X113G - YES - IN 4 MARINE CORPS RECRUITING STATION

RAW DA	ATA
COLS	LENGTH
0639-0640	2

SAS	DATASET	POSITION
	309	

FREQ	PERCENT	VALUE	MEANING	
124	1.9	•	NO RESPONSE	
5606	88.0	0	NOT MARKED	
644	10.1	1	MARKED	
6374	100.0	TOTALS		

LOCATIONS IN 1986 SURVEY

ECONTIONS IN			1 1 700 301	V = 1
	A	В	C	D
	Q1401	Q1401	Q1401	Q1131

ITEM HISTORY

1982	1983	1984	1985
NA	CHN*	CHN*	NA

DO YOU REMEMBER SEEING, HEARING, OR RECEIVING ANY MARINE CORPS ADVERTISING OR PROMOTIONAL MATERIALS BEFORE YOU ENLISTED?

X113H - YES - AT SCHOOL

RAW DATA
COLS | LENGTH

0641-0642

SAS	DATASET	POSITION
	310	

FREQ	PERCENT	VALUE	MEANING
124	1.9		NO RESPONSE
4736	74.3	0	NOT MARKED
1514	23.8	1	MARKED
6374	100.0	TOTALS	

LOCATIONS IN 1986 SURVEY

I	A	В	С	D
	Q140J	Q140J	Q140J	Q113J

DO YOU REMEMBER SEEING, HEARING, OR RECEIVING ANY MARINE CORPS ADVERTISING OR PROMOTIONAL MATERIALS BEFORE YOU ENLISTED?

X1131 - YES - FROM A FRIEND

RAW DA	ATA
COLS	LENGTH
0643-0644	2

SAS	DATASET	POSITION
	311	

FREQ	PERCENT	VALUE	MEANING
124	1.9		NO RESPONSE
5266	82.6	0	NOT MARKED
984	15.4	1	MARKED
6374	99.9	TOTALS	

PERCENT TOTAL DOES NOT = 100 DUE TO ROUNDING ERROR.

Α	В	С	D
Q140K	Q140K	Q140K	Q113K

	ITEM H	STORY	
1982	1983	1984	1985
NA	CHN*	CHN*	NA

DO YOU REMEMBER SEEING, HEARING, OR RECEIVING ANY MARINE CORPS ADVERTISING OR PROMOTIONAL MATERIALS BEFORE YOU ENLISTED?

X113K - YES - BUT NONE OF THE ABOVE

RAW DA	ATA
COLS	LENGTH
CLE-OCLC	

SAS	DATASET	POSITION
	312	

FREQ	PERCENT	VALUE	MEANING
124	1.9	•	NO RESPONSE
6105	95.8	0	NOT MARKED
145	2.3	1	MARKED
6374	100.0	TOTALS	

LOCATIONS IN 1986 SURVEY

Α	В	С	D
Q140L	Q140L	Q140L	Q113L

| TEM HISTORY | 1982 | 1983 | 1984 | 1985 | | NA | NA | NA | NA

DO YOU REMEMBER SEEING, HEARING, OR RECEIVING ANY ARMY ADVERTISING OR PROMOTIONAL MATERIALS BEFORE YOU ENLISTED?

X114J - NO - GO TO QUESTION #117

RAW DATA
COLS | LENGTH |

0647-0648 2

SAS	DATASET	POSITION
	313	

FREQ	PERCENT	VALUE	MEANING
126	2.0		NO RESPONSE
169	2.7	Α	MULTIPLE RESPONSE ERROR
5447	85.5	0	NOT MARKED
632	9.9	1	MARKED
6374	100.1	TOTALS	

PERCENT TOTAL DOES NOT = 100 DUE TO ROUNDING ERROR.

LOCATIONS IN 1986 SURVEY

T A	В	C	D
Q141A	Q141A	Q141A	Q114A

ITEM HISTORY

1982	1983	1984	1985
NA	CHN*	CHN*	NA

DO YOU REMEMBER SEEING, HEARING, OR RECEIVING ANY ARMY ADVERTISING OR PROMOTIONAL MATERIALS BEFORE YOU ENLISTED?

X114A - YES - ON TELEVISION

RAW DA	ATA
COLS	LENGTH
0649-0650	2

SAS	DATASET	POSITION
	314	

FREQ	PERCENT	VALUE	MEANING
126	2.0	•	NO RESPONSE
1616	25.4	0	NOT MARKED
4632	72.7	1	MARKED
6374	100.1	TOTALS	

PERCENT TOTAL DOES NOT = 100 DUE TO ROUNDING ERROR.

		ITEM H	ISTORY	
٦	1982	1983	1984	1985
	NA	CHN*	CHN*	NA

DO YOU REMEMBER SEEING, HEARING, OR RECEIVING ANY ARMY ADVERTISING OR PROMOTIONAL MATERIALS BEFORE YOU ENLISTED?

X114L - YES - IN MAGAZINES YOU SUBSCRIBE TO OR BUY

RAW DATA

COLS	LENGTH	1	S
0651-0652	2		

SAS	DATASET	POS	IT	ION
	315			

FREQ	PERCENT	VALUE	MEANING
126	2.0		NO RESPONSE
3323	52.1	0	NOT MARKED
2925	45.9	1	MARKED
6374	100.0	TOTALS	

EDUATIONS IN 1900 SORVET						
•	A	В	С	D	Ī	
	Q141C	Q141C	Q141C	Q114C	l	

	ITEM H	ISTORY	
1982	1983	1984	1985
NA	CHN^	CHN^	NA

DO YOU REMEMBER SEEING, HEARING, OR RECEIVING ANY ARMY ADVERTISING OR PROMOTIONAL MATERIALS BEFORE YOU ENLISTED?

X114M - YES - IN MAGAZINES YOU RECEIVED AT SCHOOL

RAW DATA

COLS | LENGTH

0653-0654 | 2

SAS	DATASET	POSITION
	316	

FREQ	PERCENT	VALUE	MEANING
126	2.0	•	NO RESPONSE
4031	63.2	0	NOT MARKED
2217	34.8	1	MARKED
6374	100.0	TOTALS	

LOCATIONS IN 1986 SURVEY

		JOHN TONO TI	1 1000 00111	Q114D	
-	Α	В	С	D	_
	Q141D	Q141D	Q141D	Q114D	_

| TEM HISTORY | 1982 | 1983 | 1984 | 1985 | NA | CHN^ | CHN^ | NA

DO YOU REMEMBER SEEING, HEARING, OR RECEIVING ANY ARMY ADVERTISING OR PROMOTIONAL MATERIALS BEFORE YOU ENLISTED?

X114C - YES - ON THE RADIO

	RAW DA	ATA
•	COLS	LENGTH
	0655-0656	2

SAS	DATASET	POSITION
	317	

FREQ	PERCENT	VALUE	MEANING
126	2.0	•	NO RESPONSE
3108	48.8	0	NOT MARKED
3140	49.3	1	MARKED
6374	100.1	TOTALS	

PERCENT TOTAL DOES NOT = 100 DUE TO ROUNDING ERROR.

Τ	A	В	С	D
Ţ	Q141E	Q141E	Q141E	Q114E

	I I EW H	ISTURT	
1982	1983	1984	1985
NA	CHN*	CHN*	NA

DO YOU REMEMBER SEEING, HEARING, OR RECEIVING ANY ARMY ADVERTISING OR PROMOTIONAL MATERIALS BEFORE YOU ENLISTED?

X114D - YES - IN THE HELP WANTED SECTION OF A NEWSPAPER

RAW DATA		
COLS	LENGTH	
0657-0658	2	

SAS	DATASET	POSITION
	318	

FREQ	PERCENT	VALUE	MEANING
126	2.0		NO RESPONSE
5530	86.8	0	NOT MARKED
718	11.3	1	MARKED
5374	100.1	TOTALS	

PERCENT TOTAL DOES NOT = 100 DUE TO ROUNDING ERROR.

A	В	C	D
Q141F	Q141F	Q141F	Q114F

_		I I EM H	STURT	
	1982	1983	1984	1985
	NA	CHN*	CHN*	NA

DO YOU REMEMBER SEEING, HEARING, OR RECEIVING ANY ARMY ADVERTISING OR PROMOTIONAL MATERIALS BEFORE YOU ENLISTED?

X114E - YES - IN OTHER PARTS OF THE NEWSPAPER

RAW DATA		
COLS	LENGTH	
0659-0660	2	

SAS	DATASET	POSITION
	319	

FREQ	PERCENT	VALUE	MEANING
126	2.0		NO RESPONSE
5589	87.7	0	NOT MARKED
659	10.3	1	MARKED
6374	100.0	TOTALS	

Α	В	С	D
Q141G	Q141G	Q141G	Q114G

		IIEM H	ISIUKT		
•	1982	1983	1984	1985	I
	NA	CHN*	CHN*	NA	l

DO YOU REMEMBER SEEING, HEARING, OR RECEIVING ANY ARMY ADVERTISING OR PROMOTIONAL MATERIALS BEFORE YOU ENLISTED?

X114F - YES - IN THE MAIL

RAW DATA

COLS | LENGTH

0661-0662 | 2

SAS	DATASET	POSITION
	320	

FREQ	PERCENT	VALUE	MEANING
126	2.0		NO RESPONSE
3249	51.0	0	NOT MARKED
2999	47.1		MARKED
6374	100.1	TOTALS	

PERCENT TOTAL DOES NOT = 100 DUE TO ROUNDING ERROR.

LOCATIONS IN 1986 SURVEY

A	В	C	D
Q141H	Q141H	Q141H	Q114H

| TEM HISTORY | 1982 | 1983 | 1984 | 1985 | | NA | CHN* | CHN* | NA

DO YOU REMEMBER SEEING, HEARING, OR RECEIVING ANY ARMY ADVERTISING OR PROMOTIONAL MATERIALS BEFORE YOU ENLISTED?

X114G - YES - IN AN ARMY RECRUITING STATION

	RAW [DATA
	COLS	LENGTH
06	63-0664	+ 2

SAS	DATASET	POSITION
	321	

FREQ	PERCENT	VALUE	MEANING
126	2.0		NO RESPONSE
4004	62.8	0	NOT MARKED
2244	35.2	1	MARKED
6374	100.0	TOTALS	

A	В	С	D
Q1411	Q1411	Q1411	Q1141

	ILEM HISTORY		
1982	1983	1984	1985
NA	CHN*	CHN*	NA

DO YOU REMEMBER SEEING, HEARING, OR RECEIVING ANY ARMY ADVERTISING OR PROMOTIONAL MATERIALS BEFORE YOU ENLISTED?

X114H - YES - AT SCHOOL

RAW	DATA

COLS	LENGTH	SAS DATASET POSITION
0665-0666	2	322

FREQ	PERCENT	VALUE	MEANING
126	2.0	•	NO RESPONSE
3580	56.2	0	NOT MARKED
2668	41.9	1	MARKED
6374	100.1	TOTALS	

PERCENT TOTAL DOES NOT = 100 DUE TO ROUNDING ERROR.

LOCATIONS IN 1986 SURVEY

Τ	Α	В	C	D
1	Q141J	Q141J	Q141J	Q114J

ITEM HISTORY

1982	1983	1984	1985	
NA	CHN*	CHN*	NA	

DO YOU REMEMBER SEEING, HEARING, OR RECEIVING ANY ARMY ADVERTISING OR PROMOTIONAL MATERIALS BEFORE YOU ENLISTED?

X1141 - YES - FROM A FRIEND

RAW DA	ATA
COLS	LENGTH
0667-0668	2

SAS	DATASE	T POS	ITION
	32	3	

FREQ	PERCENT	VALUE	MEANING
126	2.0	•	NO RESPONSE
4287	67.3	0	NOT MARKED
1961	30.8	11_	MARKED
6374	100.1	TOTALS	

PERCENT TOTAL DOES NOT = 100 DUE TO ROUNDING ERROR.

A	В	С	D
Q141K	Q141K	Q141K	Q114K

	I I EM H	ISTURT	
1982	1983	1984	1985
NA	CHN*	CHN*	NA

DO YOU REMEMBER SEEING, HEARING, OR RECEIVING ANY ARMY ADVERTISING OR PROMOTIONAL MATERIALS BEFORE YOU ENLISTED?

X114K - YES - BUT NONE OF THE ABOVE

	RAW DATA		
1		LENGTH	
	0669-0670	2	

SAS	DATASET	POSITION
	324	

FREQ	PERCENT	VALUE	MEANING
126	2.0		NO RESPONSE
6098	95.7	0	NOT MARKED
150	2.4	1	MARKED
6374	100.1	TOTALS	

PERCENT TOTAL DOES NOT = 100 DUE TO ROUNDING ERROR.

2001110110 111 1300 0011121				
Α	В	C	D	
0141L	0141L	0141L	0114L	

	ITEM H	ISTORY	
1982	1983	1984	1985
NA	NA	NA	NA

Y061 - DID YOU EVER RESPOND TO ANY OF THESE ARMY ADVERTISEMENTS?

RAW DATA

| COLS | LENGTH |
| 0671-0672 | 2

SAS	DATASET	POSITION
	225	

FREQ	PERCENT	VALUE	MEANING
137	2.1	•	NO RESPONSE
3		A	MULTIPLE RESPONSE ERROR
278	4.4	L	INVALID SKIP
55	.9	M	IMPLIED CONTINUATION
3217	50.5	1	NO - GO TO QUESTION #117
2491	39.1	2	YES
193	3.0	8	NO ARMY ADS REMEMBERED: VALID SKIP
6374	100.0	TOTALS	

LOCATIONS IN 1986 SURVEY

LUCATIONS IN 1906 SURVET						
	A	В	С	D		
	Q142	Q142	Q142	Q115A		

| TEM HISTORY | 1982 | 1983 | 1984 | 1985 | NA | NA | NA | NA |

HOW DID YOU RESPOND TO THESE ADVERTISEMENTS?

X115D - IMPUTED

RAW DATA

COLS	LENGTH	SAS DATASET POSITION
0673-0674	2	326

FREQ	PERCENT	VALUE	MEANING	
153	2.4		NO RESPONSE	•
2811	44.1	0	DID RESPOND	
3410	53.5	1	EITHER NOT REMEMBERED OR NOT RESPONDED	TO:
6374	100.0	TOTALS		-

LOCATIONS IN 1986 SURVEY

A	В	С	D	T
Q143A	Q143A	Q143A	Q116D	_

ITEM HISTORY

1982	1983	1984	1985
CHN^	CHN^	CHN^	NA

HOW DID YOU RESPOND TO THESE ADVERTISEMENTS?

X115A - BY SENDING IN A CARD

RAW DATA				
COLS	LENGTH			
0675-0676	2			

SAS	DATASET	POSITION
	327	

FREQ	PERCENT	VALUE	MEANING
153	2.4	•	NO RESPONSE
4611	72.3	0	NOT MARKED
1610	25.3	1	MARKED
6374	100.0	TOTALS	

_							
	A	В	С	D			
	Q143B	Q143B	Q143B	Q116A			

	ITEM H	ISTORY	
1982	1983	1984	1985
CHN^	CHN^	CHN^	NA

HOW DID YOU RESPOND TO THESE ADVERTISEMENTS?

X115B - BY CALLING A TOLL-FREE NUMBER

RAW DA	ATA
COLS	LENGTH
0677-0678	2

SAS	DATASET	POSITION		
	328			

FF	REQ	PERCENT	VALUE	MEANING
	153	2.4		NO RESPONSE
5	5943	93.2	0	NOT MARKED
	278	4.4	1	MARKED
- 6	374	100.0	TOTALS	

Α	В	С	D
Q143C	Q143C	Q143C	Q116B

	ITEM HI	STORY	
1982	1983	1984	1985
CHN^	CHN^	CHN^	NA

HOW DID YOU RESPOND TO THESE ADVERTISEMENTS?

X115C - BY CONTACTING AN ARMY RECRUITER

_	RAW DA	ATA
	COLS	LENGTH
	0679-0680	

SAS	DATASET	POSITION
U+ 2-	329	

FREQ	PERCENT	VALUE	MEANING
153	2.4	•	NO RESPONSE
4995	78.4	0	NOT MARKED
1226	19.2	1	MARKED
6374	100.0	TOTALS	

ECCATIONS IN 1300 SCHIEF				
•	Α	В	C	D
	Q143D	Q143D	Q143D	Q116C

		ITEM H	ISTORY	
1	1982	1983	1984	1985
	CHN^	CHN^	CHN^	NA

HOW DID YOU RESPOND TO THESE ADVERTISEMENTS?

X115E - NONE OF THE ABOVE

P.AW DA	ATA
COLS	LENGTH
0681-0682	2

SAS	DATASET	POSITION
	330	

FREQ	PERCENT	VALUE	MEANING
153	2.4		NO RESPONSE
4	.1	A	MULTIPLE RESPONSE ERROR
5886	92.3	0	NOT MARKED
331	5.2	1	MARKED
6374	100.0	TOTALS	

LOCATIONS IN 1986 SURVEY

_		JUNITURS 11	1 1700 301	V E 1
1	Α	В	С	D
	Q143E	Q143E	Q143E	Q116E

ITEM HISTORY

1	1982	1983	1984	1985
	CHN^	CHN^	CHN^	NA

WHAT TYPE OF RADIO DO YOU LISTEN TO?

X140A - I DON'T REGULARLY LISTEN TO RADIO - GO TO QUESTION #122

RAW DA	ATA
OLS	LENGTH
13-0684	2

SAS	DATASET	POSITION
	331	

FREQ	PERCENT	VALUE	MEANING
100	1.6		NO RESPONSE
107	1.7	A	MULTIPLE RESPONSE ERROR
5917	92.8	0	NOT MARKED
250	3.9	1	MARKED
6374	100.0	TOTALS	

A B		ВС	
Q144A	Q144A	Q144A	Q117A

	0.5	ITEM H	ISTORY	
٦	1982	1983	1984	1985
į	NA	CHN*	NA	NA

WHAT TYPE OF RADIO DO YOU LISTEN TO?

X140B - FM AT HOME

RAW DATA		
COLS	LENGTH	•
0685-0686	2	

SAS	DATASET	POSITION
	332	

FREQ	PERCENT	VALUE	MEANING
100	1.6		NO RESPONSE
5284	82.9	0	NOT MARKED
990	15.5	-1-	MARKED
6374	100.0	TOTALS	

LOCATIONS IN 1986 SURVEY

	ECCATIONS IN 1906 SURVEY				
•	Α	В	С	D	
	Q144B	Q144B	Q144B	Q117B	

17EM HISTORY
1982 1983 1984 1985
NA CHN* NA NA

WHAT TYPE OF RADIO DO YOU LISTEN TO?

X140C - FM/STEREO AT HOME

	RAW	DA	ATA
	COLS		LENGTH
06	87-068	38	2

1	SAS	DATASET	POSITION
		333	

FREQ	PERCENT	VALUE	MEANING
100	1.6		NO RESPONSE
2109	33.1	0	NOT MARKED
4165	65.3	1	MARKED
6374	100.0	TOTALS	

Α	В	С	D
Q144C	Q144C	Q144C	Q117C

	ITEM H	ISTORY	
1982	1983	1984	1985
NA	CHN*	NA	NA

WHAT TYPE OF RADIO DO YOU LISTEN TO?

X140D - AM AT HOME

RAW DATA
COLS | LENGTH

COLS	LENGTH	SAS DATASET POSITION
0689-0690	2	334

FREQ	PERCENT	VALUE	MEANING
100	1.6		NO RESPONSE
6070	95.2	0	NOT MARKED
204	3.2	1	MARKED
6374	100.0	TOTALS	

LOCATIONS IN 1986 SURVEY

200/110/10 11/ 1900 00/121				
A	В	C	D	
Q144D	Q144D	Q144D	Q117D	

ITEM HISTORY

1982	1983	1984	1985
NA	CHN*	NA	NA

WHAT TYPE OF RADIO DO YOU LISTEN TO?

X140K - AM/STEREO AT HOME

RAW DA	ATA
COLS	LENGTH
0691-0692	2

SAS	DATASET	POS	ITI	ON
	335			

FREQ	PERCENT	VALUE	MEANING
100	1.6		NO RESPONSE
6117	96.0	0	NOT MARKED
157	2.5	1	MARKED
6374	100.1	TOTALS	

PERCENT TOTAL DOES NOT = 100 DUE TO ROUNDING ERROR.

A	В	С	D
Q144E	Q144E	Q144E	Q117E

	ITEM HISTORY						
1982	1983	1984	1985				
NA	NA	NA	NA				

WHAT TYPE OF RADIO DO YOU LISTEN TO?

X140E - FM IN THE CAR

RAW DA	ATA
COLS	LENGTH
0693-0694	2

SAS	DATASET	POSITION
	336	

FREQ	PERCENT	VALUE	MEANING
100	1.6		NO RESPONSE
5628	88.3	0	NOT MARKED
646	10.1	1	MARKED
6374	100.0	TOTALS	

LOCATIONS IN 1986 SURVEY

A	В	С	D
Q144F	Q144F	Q144F	Q117F

		I EM H	ISTURY	
198	2	1983	1984	1985
NA		CHN*	NA	NA

WHAT TYPE OF RADIO DO YOU LISTEN TO?

X140F - FM/STEREO IN THE CAR

RAW DA	ATA
COLS	LENGTH
0695-0696	2

SAS	DATASET	POSITION
	337	

FREQ	PERCENT	VALUE	MEANING
100	1.6		NO RESPONSE
3352	52.6	0	NOT MARKED
2922	45.8	1	MARKED
6374	100.0	TOTALS	

LOCATIONS IN 1986 SURVEY

_		OAT TOILS	1700 001111	
Ī	A	В	С	D
	Q144G	Q144G	Q144G	Q117G

	ITEM H	ISTORY	
1982	1983	1984	1985
NA	CHN*	NA	NA

WHAT TYPE OF RADIO DO YOU LISTEN TO?

X140G - AM IN THE CAR

RAW DA	ATA
COLS	LENGTH
0697-0698	2

SAS	DATASET	POSITION
	338	

FREQ	PERCENT	VALUE	MEANING
100	1.6		NO RESPONSE
6056	95.0	0	NOT MARKED
218	3.4	1	MARKED
6374	100.0	TOTALS	

LOCATIONS IN 1986 SURVEY ITEM HISTORY

_		JUNITURE II	1 1700 30K	7 L 1	\neg
	Α	В	С	D	Ī
	Q144H	Q144H	Q144H	Q117H	l

1982	1983	1984	1985
NA	CHN*	NA	NA

WHAT TYPE OF RADIO DO YOU LISTEN TO?

X140L - AM/STEREO IN THE CAR

	RAW DA	ATA:
1	COLS	LENGTH
	0699-0700	2

SAS	DATASET	POSITION
	339	

FREQ	PERCENT	VALUE	MEANING
100	1.6		NO RESPONSE
6126	96.1	0	NOT MARKED
148	2.3	1	MARKED
6374	100.0	TOTALS	

LOCATIONS IN 1986 SURVEY

2007110110 111 1300 0011121							
Α	В	C	D				
Q1441	Q1441	Q1441	Q1171				

	ITEM H	ISTORY		
1982	1983	1984	1985	Ī
NΔ	NA	NA	NΔ	ı

WHEN DO YOU REGULARLY LISTEN TO THE RADIO DURING THE WEEK-MONDAYS THROUGH FRIDAYS?

T221A - MORNING - 6 AM TO 10 AM

RAW DA	ATA
COLS	LENGTH
0701-0702	2

SAS	DATASET	POSITION
	340	

	FREQ	PERCENT	VALUE	MEANING
•	179	2.8	•	NO RESPONSE
	3827	60.0	0	NOT MARKED
	2368	37.2	1	MARKED
•	6374	100.0	TOTALS	

LOCATIONS IN 1986 SURVEY

ECONTIONS IN 1500 SORVET								
T	Α	В	С	D				
1				Q118A				

	IIEM H	ISTURY	
1982	1983	1984	1985
NA	NA	CHN^	NA

WHEN DO YOU REGULARLY LISTEN TO THE RADIO DURING THE WEEK-MONDAYS THROUGH FRIDAYS?

T221B - DAYTIME - 10 AM TO 3 PM

RAW DATA COLS LENGTH 0703-0704

SAS	DATASET	POSITION
	341	

FREQ	PERCENT	VALUE	MEANING
179	2.8	•	NO RESPONSE
4528	71.0	0	NOT MARKED
1667	26.2	1	MARKED
6374	100.0	TOTALS	

LOCATIONS IN 1986 SURVEY

Α	В	С	D
			Q118B

1982	1983	1984	1985
NA	NA	CHN^	NA

WHEN DO YOU REGULARLY LISTEN TO THE RADIO DURING THE WEEK-MONDAYS THROUGH FRIDAYS?

T221C - LATE AFTERNOON - 3 PM TO 7 PM

RAW DATA

| COLS | LENGTH
| 0705-0706 | 2

SAS	DATASET	POSITION
	342	

FREQ	PERCENT	VALUE	MEANING
179	2.8	•	NO RESPONSE
3157	49.5	0	NOT MARKED
3038	47.7	1	MARKED
6374	100.0	TOTALS	

LOCATIONS IN 1986 SURVEY

Α	В	C	D
			Q118C

1982	1983	1984	1985
NA	NA	CHN^	NA

WHEN DO YOU REGULARLY LISTEN TO THE RADIO DURING THE WEEK-MONDAYS THROUGH FRIDAYS?

T221D - EVENINGS - 7 PM TO MIDNIGHT

RAW DA	ATA
COLS	LENGTH
0707-0708	2

SAS	DATASET	POS	IT	ION
	343			

FREQ	PERCENT	VALUE	MEANING
179	2.8	•	NO RESPONSE
2272	35.6	0	NOT MARKED
3923	61.5	1_	MARKED
6374	99.9	TOTALS	

PERCENT TOTAL DOES NOT = 100 DUE TO ROUNDING ERROR.

LOCATIONS IN 1986 SURVEY

Α	В	С	D
			Q118D

1982	1983	1984	1985	
NA	NA	CHN^	NA	

WHEN DO YOU REGULARLY LISTEN TO THE RADIO DURING THE WEEK-MONDAYS THROUGH FRIDAYS?

T221E - OVERNIGHT - MIDNIGHT TO 6 AM

RAW DATA

COLS LENGTH	SAS DATASET POSITION
0709-0710 2	344

FREQ	PERCENT	VALUE	MEANING
179	2.8		NO RESPONSE
4795	75.2	0	NOT MARKED
1400	22.0	1	MARKED
6374	100.0	TOTALS	

LOCATIONS IN 1986 SURVEY

	201	DATIONS	 700 0011	761
T	Α	В	C	D
				Q118E

1982	1983	1984	1985
NA	NA	CHN^	NA

WHEN DO YOU REGULARLY LISTEN TO THE RADIO DURING THE WEEK-MONDAYS THROUGH FRIDAYS?

T221F - I DON'T REGULARLY LISTEN TO THE RADIO DURING THE WEEK

RAW D	ATA	
COLS	LENGTH	SAS DATASET POSITION
0711-0712	2	345

FREQ	PERCENT	VALUE	MEANING
179	2.8		NO RESPONSE
29	.5	A	MULTIPLE RESPONSE ERROR
5844	91.7	0	NOT MARKED
322	5.1	1	MARKED
6374	100.1	TOTALS	

PERCENT TOTAL DOES NOT = 100 DUE TO ROUNDING ERROR.

LOCATIONS IN 1986 SURVEY				
Α	В	С	D	
			Q118F	

		ITEM H	ISTORY	
1	1982	1983	1984	1985
	NA	NA	CHN^	NA

WHEN DO YOU REGULARLY LISTEN TO THE RADIO DURING THE WEEK-MONDAYS THROUGH FRIDAYS?

T221G - IMPUTED

SAS	DATASET	POSITION
	346	

FREQ	PERCENT	VALUE	MEANING
179	2.8		NO RESPONSE
5945	93.3	0	REGULARLY LISTEN TO RADIO
250	3.9	1	I DON'T REGULARLY LISTEN TO RADIO: VALID SKI
6374	100.0	TOTALS	

LOCATIONS IN 1986 SURVEY

	5777 6775		5
A	В	L	U
			01186
			Doily

17EM HISTORY
1982 1983 1984 1985
NA NA CHN^ NA

WHEN DO YOU REGULARLY LISTEN TO THE RADIO DURING THE WEEKEND-SATURDAYS AND SUNDAYS?

T222A - MORNINGS - 6 AM TO 10 AM

RAW DATA

| COLS | LENGTH | 0715-0716 | 2

SAS	DATASET	POSITION
	347	

FREQ	PERCENT	VALUE	MEANING
129	2.0		NO RESPONSE
4486	70.4	0	NOT MARKED
1759	27.6	1	MARKED
6374	100.0	TOTALS	

LOCATIONS IN 1986 SURVEY

EUCHTTONS THE 1900 SORVET				
Α	В	С	D	ĺ
			Q119A	l

| TEM HISTORY | 1982 | 1983 | 1984 | 1985 | NA | NA | CHN^ | NA

WHEN DO YOU REGULARLY LISTEN TO THE RADIO DURING THE WEEKEND-SATURDAYS AND SUNDAYS?

T222B - DAYTIME - 10 AM TO 3 PM

RAW D	ATA
COLS	LENGTH
717-0718	2

SAS	DATASET	POSITION
	348	

FREQ	PERCENT	VALUE	MEANING
129	2.0		NO RESPONSE
3510	55.1	0	NOT MARKED
2735	42.9	1	MARKED
6374	100.0	TOTALS	

LOCATIONS IN 1986 SURVEY

	EUCATIONS IN 1906 SURVET				
A	В	С	D		
			Q119B		

	ITEM H	ISTORY	
1982	1983	1984	1985
NA	NA	CHN^	NA

WHEN DO YOU REGULARLY LISTEN TO THE RADIO DURING THE WEEKEND-SATURDAYS AND SUNDAYS?

T222C - LATE AFTERNOON - 3 PM TO 7 PM

RAW DATA

COLS	LENGTH	SAS DATASET POSITION
0719-0720	2	349

FREQ	PERCENT	VALUE	MEANING
129	2.0		NO RESPONSE
3280	51.5	0	NOT MARKED
2965	46.5	1	MARKED
6374	100.0	TOTALS	

LOCATIONS IN 1986 SURVEY

A	В	C	D
·			Q119C

1	1982	1983	1984	1985
	NA	NA	CHN^	NA

WHEN DO YOU REGULARLY LISTEN TO THE RADIO DURING THE WEEKEND-SATURDAYS AND SUNDAYS?

T222D - EVENINGS - 7 PM TO MIDNIGHT

RAW DATA

COLS	LENGTH	SAS DATASET POSITION
0721-0722	2	350

FREQ	PERCENT	VALUE	MEANING
129	2.0	•	NO RESPONSE
2345	36.8	0	NOT MARKED
3900	61.2	1	MARKED
6374	100.0	TOTALS	

LOCATIONS IN 1986 SURVEY

Α	В	С	D
			Q119D

1982	1983	1984	1985
NA	NA	CHN^	NA

WHEN DO YOU REGULARLY LISTEN TO THE RADIO DURING THE WEEKEND-SATURDAYS AND SUNDAYS?

T222E - OVERNIGHT - MIDNIGHT TO 6 AM

RAW DATA

COLS	LENGTH
0723-0724	2

SAS	DATASET	POSITION
	351	

FREQ	PERCENT	VALUE	MEANING
129	2.0		NO RESPONSE
4410	69.2	0	NOT MARKED
1835	28.8	1	MARKED
6374	100.0	TOTALS	

LOCATIONS IN 1986 SURVEY

Α	В	С	D
			Q119E

1982	1983	1984	1985
NA	NA	CHN^	NA

WHEN DO YOU REGULARLY LISTEN TO THE RADIO DURING THE WEEKEND-SATURDAYS AND SUNDAYS?

T222F - I DON'T REGULARLY LISTEN TO THE RADIO DURING THE WEEKEND

RAW DATA
| COLS | LENGTH | 0725-0726 | 2

SAS	DATASET	POSITION
	352	

FREQ	PERCENT	VALUE	MEANING
129	2.0	•	NO RESPONSE
30	.5	A	MULTIPLE RESPONSE ERROR
5696	89.4	0	NOT MARKED
519	8.1	1	MARKED
6374	100.0	TOTALS	

LOCATIONS IN 1986 SURVEY

Α	В	С	D
			Q119F

1982	1983	1984	1985
NA	NA	CHN^	NA

WHEN DO YOU REGULARLY LISTEN TO THE RADIO DURING THE WEEKEND-SATURDAYS AND SUNDAYS?

T222G - IMPUTED

RAW DA	ATA
COLS	LENGTH
0727-0728	2

SAS	DATASET	POSITION
	353	

FREQ	PERCENT	VALUE	MEANING
129	2.0	•	NO RESPONSE
5995	94.1	0	REGULARLY LISTEN TO RADIO
250	3.9	1	I DON'T REGULARLY LISTEN TO RADIO: VALID SKIP
6374	100.0	TOTALS	

A B C D Q119G

		ITEM H	ISTORY	
1	1982	1983	1984	1985
	NA	NA	CHN^	NA

T691 - WHAT IS THE AVERAGE NUMBER OF HOURS PER WEEK THAT YOU SPEND LISTENING TO RADIO?

RAW DATA

| COLS | LENGTH |
| 0729-0730 | 2

SAS	DATASET	POSITION
	354	

FREQ	PERCENT	VALUE	MEANING
123	1.9	•	NO RESPONSE
9	.1	A	MULTIPLE RESPONSE ERROR
399	6.3	1	2 HOURS OR LESS PER WEEK
892	14.0	2	3 TO 5 HOURS PER WEEK
1209	19.0	3	6 TO 10 HOURS PER WEEK
927	14.5	4	11 TO 15 HOURS PER WEEK
778	12.2	5	16 TO 20 HOURS PER WEEK
1787	28.0	6	MORE THAN 20 HOURS PER WEEK
250	3.9	8	I DON'T REGULARLY LISTEN TO RADIO: VALID SKIP
6374	99.9	TOTALS	

PERCENT TOTAL DOES NOT = 100 DUE TO ROUNDING ERROR.

LOCATIONS IN 1986 SURVEY

_	LU	CALLORS II	1 1900 301	V L 1
7	A	В	С	D
1				Q120

DO YOU LISTEN TO ANY OF THE FOLLOWING RADIO PROGRAMS OR PROGRAMMING TYPES?

T225 - KING BISCUIT HOUR

	RAW DA	ATA
	COLS	LENGTH
-	0731-0732	2

SAS	DATASET	POSITION
	355	

FREQ	PERCENT	VALUE	MEANING
775	12.2	•	NO RESPONSE
136	2.1	1	REGULARLY TUNE IN THE RADIO TO HEAR IT
474	7.4	2	SOMETIMES HEAR IT-I LISTEN IF IT HAPPENS TO
			BE ON WHEN I TURN ON THE RADIO
391	6.1	3	HAVE LISTENED TO IT ONCE OR TWICE
4348	68.2	4	HAVE NEVER LISTENED TO IT
250	3.9	8	I DON'T REGULARLY LISTEN TO RADIO: VALID SKIP
6374	99.9	TOTALS	

PERCENT TOTAL DOES NOT = 100 DUE TO ROUNDING ERROR.

LOCATIONS IN 1986 SURVEY

	011110110 111	1,700 0011	V
A	В	C	D
			Q121A

		ITEM H	ISTORY	
Ţ	1982	1983	1984	1985
	NA	NA	CHN^	NA

DO YOU LISTEN TO ANY OF THE FOLLOWING RADIO PROGRAMS OR PROGRAMMING TYPES?

T673 - ROCK QUIZ/STAR QUIZ

RAW DATA			
COLS	LENGTH		
733-0734	2		

SAS	DATASET	POSITION
	356	

FREQ	PERCENT	VALUE	MEANING
846	13.3	-	NO RESPONSE
5	.1	A	MULTIPLE RESPONSE ERROR
139	2.2	1	REGULARLY TUNE IN THE RADIO TO HEAR IT
530	8.3	2	SOMETIMES HEAR IT-I LISTEN IF IT HAPPENS TO
			BE ON WHEN I TURN ON THE RADIO
519	8.1	3	HAVE LISTENED TO IT ONCE OR TWICE
4085	64.1	4	HAVE NEVER LISTENED TO IT
250	3.9	8	I DON'T REGULARLY LISTEN TO RADIO: VALID SKIP
6374	100.0	TOTALS	

LOCATIONS IN 1986 SURVEY

	EUGATIONO I	N 1900 OOK	7 5 1
Α	В	С	D
			Q121B

	ITEM H	ISTURY		
1982	1983	1984	1985	Ī
NA	NA	NA	NA	I

DO YOU LISTEN TO ANY OF THE FOLLOWING RADIO PROGRAMS OR PROGRAMMING TYPES?

T674 - COAST-TO-COAST

RAW DATA

| COLS | LENGTH |
| 0735-0736 | 2

SAS	DATASET	POSITION
	357	

FREQ	PERCENT	VALUE	MEANING
757	11.9	•	NO RESPONSE
8	.1	_ A	MULTIPLE RESPONSE ERROR
495	7.8	1	REGULARLY TUNE IN THE RADIO TO HEAR IT
1223	19.2	2	SOMETIMES HEAR IT-I LISTEN IF IT HAPPENS TO
			BE ON WHEN I TURN ON THE RADIO
636	10.0	3	HAVE LISTENED TO IT ONCE OR TWICE
3005	47.1	4	HAVE NEVER LISTENED TO IT
250	3.9	8	I DON'T REGULARLY LISTEN TO RADIO: VALID SKIP
6374	100.0	TOTALS	

LOCATIONS IN 1986 SURVEY

B C D

Q121C

| TEM HISTORY | 1982 | 1983 | 1984 | 1985 | NA | NA | NA | NA |

DO YOU LISTEN TO ANY OF THE FOLLOWING RADIO PROGRAMS OR PROGRAMMING TYPES?

T675 - WALT LOVE'S COUNTDOWN

	RAW DA	ATA	
•	COLS	LENGTH	
	0737-0738	2	

SAS	DATASET	POSITION
	358	

FREQ	PERCENT	VALUE	MEANING
863	13.5		NO RESPONSE
3		A	MULTIPLE RESPONSE ERROR
171	2.7	1	REGULARLY TUNE IN THE RADIO TO HEAR IT
250	3.9	2	SOMETIMES HEAR IT-I LISTEN IF IT HAPPENS TO
			BE ON WHEN I TURN ON THE RADIO
164	2.6	3	HAVE LISTENED TO IT ONCE OR TWICE
4673	73.3	4	HAVE NEVER LISTENED TO IT
250	3.9	8	I DON'T REGULARLY LISTEN TO RADIO: VALID SKIP
6374	99.9	TOTALS	

PERCENT TOTAL DOES NOT = 100 DUE TO ROUNDING ERROR.

	ITEM H	ISTORY	
1982	1983	1984	1985
NA	NA	NA	NA

DO YOU LISTEN TO ANY OF THE FOLLOWING RADIO PROGRAMS OR PROGRAMMING TYPES?

T228 - ROCKLINE

RAW DA	ATA
COLS	LENGTH
0739-0740	2

SAS	DATASET	POSITION
	359	

FREQ	PERCENT	VALUE	MEANING
731	11.5		NO RESPONSE
2	1	Α	MULTIPLE RESPONSE ERROR
621	9.7	1	REGULARLY TUNE IN THE RADIO TO HEAR IT
1049	16.5	2	SOMETIMES HEAR IT-I LISTEN IF IT HAPPENS TO
			BE ON WHEN I TURN ON THE RADIO
638	10.0	3	HAVE LISTENED TO IT ONCE OR TWICE
3083	48.4	4	HAVE NEVER LISTENED TO IT
250	3.9	8	I DON'T REGULARLY LISTEN TO RADIO: VALID SKIP
6374	100.0	TOTALS	

LUCATIONS	IN	1300 20H	VET
В		С	D

		ITEM H	ISTORY	ORY		
•	1982	1983	1984	1985	Ī	
	NA	NA	CHN^	NA	l	

DO YOU LISTEN TO ANY OF THE FOLLOWING RADIO PROGRAMS OR PROGRAMMING TYPES?

T227 - METAL SHOP

RAW DATA

| COLS | LENGTH | 0741-0742 | 2

SAS	DATASET	POSITION
	360	

FREQ	PERCENT	VALUE	MEANING
778	12.2	•	NO RESPONSE
8	.1	. A	MULTIPLE RESPONSE ERROR
647	10.2	1	REGULARLY TUNE IN THE RADIO TO HEAR IT
616	9.7	2	SOMETIMES HEAR IT-I LISTEN IF IT HAPPENS TO
			BE ON WHEN I TURN ON THE RADIO
443	7.0	3	HAVE LISTENED TO IT ONCE OR TWICE
3632	57.0	4	HAVE NEVER LISTENED TO IT
250	3.9	8	I DON'T REGULARLY LISTEN TO RADIO: VALID SKIP
6374	100.1	TOTALS	

PERCENT TOTAL DOES NOT = 100 DUE TO ROUNDING ERROR.

LOCATIONS IN 1986 SURVEY

A B C I D

| TEM HISTORY | 1982 | 1983 | 1984 | 1985

DO YOU LISTEN TO ANY OF THE FOLLOWING RADIO PROGRAMS OR PROGRAMMING TYPES?

T226 - AMERICA'S TOP 40 (CASEY KASEM)

RAW DATA
| COLS | LENGTH | 0743-0744 | 2

SAS	DATASET	POSITION
	361	

FREQ	PERCENT	VALUE	MEANING
370	5.8	•	NO RESPONSE
12	.2	A	MULTIPLE RESPONSE ERROR
1910	30.0	1	REGULARLY TUNE IN THE RADIO TO HEAR IT
2558	40.1	2	SOMETIMES HEAR IT-1 LISTEN IF IT HAPPENS TO
			BE ON WHEN I TURN ON THE RADIO
690	10.8	3	HAVE LISTENED TO IT ONCE OR TWICE
584	9.2	4	HAVE NEVER LISTENED TO IT
250	3.9	8	I DON'T REGULARLY LISTEN TO RADIO: VALID SKIP
6374	100.0	TOTALS	

 | TEM HISTORY | 1982 | 1983 | 1984 | 1985 | NA | NA | CHN^ | NA |

DO YOU LISTEN TO ANY OF THE FOLLOWING RADIO PROGRAMS OR PROGRAMMING TYPES?

T671 - OFF THE RECORD (MARY TURNER)

RAW DATA COLS LENGTH 0745-0746 2

SAS	DATASET	POSITION
	362	

FREQ	PERCENT	VALUE	MEANING
875	13.7	•	NO RESPONSE
4	.1	Α	MULTIPLE RESPONSE ERROR
195	3.1	1	REGULARLY TUNE IN THE RADIO TO HEAR IT
432	6.8	2	SOMETIMES HEAR IT-1 LISTEN IF IT HAPPENS TO
	1	_	BE ON WHEN I TURN ON THE RADIO
444	7.0	3	HAVE LISTENED TO IT ONCE OR TWICE
4174	65.5	4	HAVE NEVER LISTENED TO IT
250	3.9	8	I DON'T REGULARLY LISTEN TO RADIO: VALID SKIP
6374	100.1	TOTALS	

PERCENT TOTAL DOES NOT = 100 DUE TO ROUNDING ERROR.

LOCATIONS IN 1986 SURVEY ITEM HISTORY

Α	В	С	D	
			Q121H	

1982	1983	1984	1985
NA	NA	NA	NA

DO YOU LISTEN TO ANY OF THE FOLLOWING RADIO PROGRAMS OR PROGRAMMING TYPES?

T672 - RICK DEES TOP 40

RAW DA	ATA
COLS	LENGTH
0747-0748	2

SAS	DATASET	POSITION
	363	

FREQ	PERCENT	VALUE	MEANING
585	9.2		NO RESPONSE
13	.2	A	MULTIPLE RESPONSE ERROR
1260	19.8	1	REGULARLY TUNE IN THE RADIO TO HEAR IT
1552	24.3	2	SOMETIMES HEAR IT-I LISTEN IF IT HAPPENS TO
			BE ON WHEN I TURN ON THE RADIO
591	9.3	3	HAVE LISTENED TO IT ONCE OR TWICE
2123	33.3	4	HAVE NEVER LISTENED TO IT
250	3.9	8	I DON'T REGULARLY LISTEN TO RADIO: VALID SKIP
6374	100.0	TOTALS	

	LUCATIONS	I N	1986	SUKAF	Y	
A	В		С		D	T
					01211	1

ITEM HISTORY						
1982	1983	1984	1985	ľ		
NA	NA	NA	NA	l		

DO YOU LISTEN TO ANY OF THE FOLLOWING RADIO PROGRAMS OR PROGRAMMING TYPES?

YO62 - LIVE AT THE APOLLO

RAW DA	ATA
COLS	LENGTH
0749-0750	2

SAS	DATASET	POSITION
	364	

FREQ	PERCENT	VALUE	ME AN I NG
881	13.8		NO RESPONSE
1		A	MULTIPLE RESPONSE ERROR
121	1.9	1	REGULARLY TUNE IN THE RADIO TO HEAR IT
285	4.5	2	SOMETIMES HEAR IT-I LISTEN IF IT HAPPENS TO
			BE ON WHEN I TURN ON THE RADIO
519	8.1	3	HAVE LISTENED TO IT ONCE OR TWICE
4317	67.7	4	HAVE NEVER LISTENED TO IT
250	3.9	8	I DON'T REGULARLY LISTEN TO RADIO: VALID SKIP
6374	99.9	TOTALS	

PERCENT TOTAL DOES NOT = 100 DUE TO ROUNDING ERROR.

LOCATIONS IN 1986 SURVEY

A B C D

Q148J Q148J Q148J Q121J

ITEM HISTORY					
1982	1983	1984	1985		
NA	NA	NA	NA		

DO YOU LISTEN TO ANY OF THE FOLLOWING RADIO PROGRAMS OR PROGRAMMING TYPES?

T678 - ROCK OVER LONDON

	RAW DA	ATA
1	COLS	LENGTH
	0751-0752	2

SAS	DATASET	POSITION
	365	

FREQ	PERCENT	VALUE	MEANING
847	13.3		NO RESPONSE
1	A 2504 1 1 1 1	A	MULTIPLE RESPONSE ERROR
195	3.1	1	REGULARLY TUNE IN THE RADIO TO HEAR IT
439	6.9	2	SOMETIMES HEAR IT-I LISTEN IF IT HAPPENS TO
			BE ON WHEN I TURN ON THE RADIO
473	7.4	3	HAVE LISTENED TO IT ONCE OR TWICE
4169	65.4	4	HAVE NEVER LISTENED TO IT
250	3.9	8	I DON'T REGULARLY LISTEN TO RADIO: VALID SKIP
6374	100.0	TOTALS	

LO	CATIONS I	N 1986 SU	RVEY	
Α	В	С	D	
			0121K	

		ITEM H	ISTORY	
	1982	1983	1984	1985
ļ	NA	NA	NA	NA

DO YOU LISTEN TO ANY OF THE FOLLOWING RADIO PROGRAMS OR PROGRAMMING TYPES?

T679 - STREET BEAT (BARNETT ROBBINS)

RAW DATA

COLS	LENGTH	SAS DATASET POSITION
0753-0754	2	366

FREQ	PERCENT	VALUE	MEANING
914	14.3		NO RESPONSE
5	.1	A	MULTIPLE RESPONSE ERROR
140	2.2	1	REGULARLY TUNE IN THE RADIO TO HEAR IT
235	3.7	2	SOMETIMES HEAR IT-I LISTEN IF IT HAPPENS TO
			BE ON WHEN I TURN ON THE RADIO
313	4.9	3	HAVE LISTENED TO IT ONCE OR TWICE
4517	70.9	4	HAVE NEVER LISTENED TO IT
250	3.9	8	I DON'T REGULARLY LISTEN TO RADIO: VALID SKIP
6374	100.0	TOTALS	

LOCATIONS IN 1986 SURVEY

_		ALIONS II	1 1900 30K	V L 1	
	Α	В	С	D	٦
	-			Q121L	-

1982	1983	1984	1985	
NA	NA	NA	NA	

DO YOU LISTEN TO ANY OF THE FOLLOWING RADIO PROGRAMS OR PROGRAMMING TYPES?

T680 - WESTWOOD ONE'S IN CONCERT

RAW DATA
| COLS | LENGTH | 0755-0756 | 2

SAS	DATASET	POSITION
	367	

FREQ	PERCENT	VALUE	MEANING
830	13.0		NO RESPONSE
5	.1	A	MULTIPLE RESPONSE ERROR
333	5.2	1	REGULARLY TUNE IN THE RADIO TO HEAR IT
461	7.2	2	SOMETIMES HEAR IT-1 LISTEN IF IT HAPPENS TO
			BE ON WHEN I TURN ON THE RADIO
331	5.2	3	HAVE LISTENED TO IT ONCE OR TWICE
4164	65.3	4	HAVE NEVER LISTENED TO IT
250	3.9	8	I DON'T REGULARLY LISTEN TO RADIO: VALID SKIP
6374	99.9	TOTALS	

PERCENT TOTAL DOES NOT = 100 DUE TO ROUNDING ERROR.

ITEM HISTORY						
1982	1983	1984	1985			
NA	NA	NA	NA			

DO YOU LISTEN TO ANY OF THE FOLLOWING RADIO PROGRAMS OR PROGRAMMING TYPES?

T681 - NBC SOURCE

RAW DA	ATA
COLS	LENGTH
0757-0758	2

SAS	DATASET	POSITION
	368	

FREQ	PERCENT	VALUE	ME AN I NG
886	13.9		NO RESPONSE
2		A:	MULTIPLE RESPONSE ERROR
163	2.6	l l	REGULARLY TUNE IN THE RADIO TO HEAR IT
400	6.3	2	SOMETIMES HEAR IT-1 LISTEN IF IT HAPPENS TO
			BE ON WHEN I TURN ON THE RADIO
506	7.9	3	HAVE LISTENED TO IT ONCE OR TWICE
4167	65.4	4	HAVE NEVER LISTENED TO IT
250	3.9	8	I DON'T REGULARLY LISTEN TO RADIO: VALID SKIP
6374	100.0	TOTALS	

LOCATIONS IN 1986 SURVEY

Α	В	С	D
· · · · · · · · · · · · · · · · · · ·			0121N

| TEM HISTORY | 1982 | 1983 | 1984 | 1985 | NA | NA | NA | NA |

T276 - WHAT TIME ZONE DID YOU LIVE IN WHEN YOU SIGNED YOUR CONTRACT?

RAW DATA

COLS	LENGTH
0759-0760	2

SAS	DATASET	POSITION
	369	

FREQ	PERCENT	VALUE	MEANING
121	1.9		NO RESPONSE
11	.2	A	MULTIPLE RESPONSE ERROR
2104	33.0	1	EASTERN
2692	42.2	2	CENTRAL
359	5.6	3	MOUNTAIN
503	7.9	4	PACIFIC
27	. 4	5	OTHER TIME ZONE (E.G., ALASKA)
557	8.7	8	I DON'T KNOW
6374	99.9	TOTALS	

PERCENT TOTAL DOES NOT = 100 DUE TO ROUNDING ERROR.

LOCATIONS IN 1986 SURVEY ITEM HISTORY

		, , , , , , , , , , , , , , , , ,	,		
A	В	С	D		
Q149	Q149	Q149	Q122		

1982	1983	1984	1985
NA	NA	YES+	YES*

X690 - WHAT IS THE AVERAGE NUMBER OF HOURS PER WEEK THAT YOU SPEND WATCHING TELEVISION?

RAW DATA
| COLS | LENGTH | 0761-0762 | 2

SAS	DATASET	POSITION
	370	

FREQ	PERCENT	VALUE	MEANING
68	1.1	•	NO RESPONSE
4	.1	Α	MULTIPLE RESPONSE ERROR
58	.9	L	INVALID SKIP
37	.6	М	IMPLIED CONTINUATION
516	8.1	1	2 HOURS OR LESS PER WEEK
1329	20.9	2	3 TO 5 HOURS PER WEEK
1703	26.7	3	6 TO 10 HOURS PER WEEK
1002	15.7	4	11 TO 15 HOURS PER WEEK
658	10.3	5	16 TO 20 HOURS PER WEEK
839	13.2	6	MORE THAN 20 HOURS PER WEEK
160	2.5	7	I DON'T WATCH ANY TELEVISION - GO TO Q #129
6374	100.1	TOTALS	

PERCENT TOTAL DOES NOT = 100 D.1E TO ROUNDING ERROR.

LOCATIONS IN 1986 SURVEY

	LUCATIONS	IN 1906 SUR	VET
Α	В	С	D
Q150	Q150	Q150	Q123

WHEN DO YOU REGULARLY WATCH TV DURING THE WEEK-MONDAYS THROUGH FRIDAYS?

X232A - MORNINGS - 6 AM TO 9 AM

RAW DATA

| COLS | LENGTH | 0763-0764 | 2

SAS DATASET POSITION

FREQ	PERCENT	VALUE	MEANING
150	2.4	•	NO RESPONSE
5630	88.3	0	NOT MARKED
594	9.3	1	MARKED
6374	100.0	TOTALS	

LOCATIONS IN 1986 SURVEY

E.	JUNITURS II	1 1900 3011	V L 1	
A	В	С	D	
Q151A	Q151A	Q151A	Q124A	

17EM HISTORY
1982 1983 1984 1985
NA NA CHN* CHN*

WHEN DO YOU REGULARLY WATCH TV DURING THE WEEK-MONDAYS THROUGH FRIDAYS?

X232B - DAYTIME - 9 AM TO 4 PM

RAW DATA

COLS	LENGTH
0765-0766	2

SAS	DATASET	POSITION
	372	

FREQ	PERCENT	VALUE	MEANING
150	2.4		NO RESPONSE
5191	81.4	0	NOT MARKED
1033	16.2	1	MARKED
6374	100.0	TOTALS	

LOCATIONS IN 1986 SURVEY

	UNIT 10110 11	1 1700 0011	· • ·
Α	В	С	D
Q151B	Q151B Q151B		Q124B

1982	1983	1984	1985
NA	NA	CHN*	CHN*

WHEN DO YOU REGULARLY WATCH TV DURING THE WEEK-MONDAYS THROUGH FRIDAYS?

X232C - LATE AFTERNOON - 4 PM TO 8 PM

RAW	DATA
COLS	LENGTH
0767-076	8 2

SAS	DATASET	POSITION
	373	

FREQ	PERCENT	VALUE	MEANING
150	2.4		NO RESPONSE
3927	61.6	0	NOT MARKED
2297	36.0	11	MARKED
6374	100.0	TOTALS	

LOCATIONS IN 1986 SURVEY

A	В	С	D
Q151C	Q151C	Q151C	Q124C

ITEM HISTORY 1982 1983 1984 1985				

WHEN DO YOU REGULARLY WATCH TV DURING THE WEEK-MONDAYS THROUGH FRIDAYS?

X232D - PRIME TIME - 8 PM TO 11 PM

| COLS | LENGTH | 0769-0770 | 2

SAS	DATASET	POSITION
	374	

FREQ	PERCENT	VALUE	MEANING
150	2.4		NO RESPONSE
2395	37.6	0	NOT MARKED
3829	60.1	1	MARKED
6374	100.1	TOTALS	

PERCENT TOTAL DOES NOT = 100 DUE TO ROUNDING ERROR.

LOCATIONS IN 1986 SURVEY

		JUNITURE II	1 1500 501	V E 1
1	Α	В	С	D
	Q151D	Q151D	Q151D	Q124D

| TEM HISTORY | 1982 | 1983 | 1984 | 1985 | NA | NA | CHN* | CHN* |

WHEN DO YOU REGULARLY WATCH TV DURING THE WEEK-MONDAYS THROUGH FRIDAYS?

X232E - LATE NIGHT - 11 PM TO 1 AM

RAW DATA

COLS | LENGTH

0771-0772 | 2

SAS	DATASET	POSITION
	375	

FREQ	PERCENT	VALUE	MEANING
150	2.4		NO RESPONSE
4454	69.9	0	NOT MARKED
1770	27.8	1	MARKED
6374	100.1	TOTALS	

PERCENT TOTAL DOES NOT = 100 DUE TO ROUNDING ERROR.

LOCATIONS IN 1986 SURVEY

Α	В	C	D
0151F	0151F	0151F	0124F
Q I J I L	QIJIL	I QIJIE	V 1271

	I I EM H	ISTURY	
1982	1983	1984	1985
NA	NA	CHN*	CHN*

WHEN DO YOU REGULARLY WATCH TV DURING THE WEEK-MONDAYS THROUGH FRIDAYS?

X232F - OVERNIGHT - 1 AM TO 6 AM

RAW	DAT	A
COLS	11	FNG

COLS LENGTH	SAS DATASET POSITION
0773-0774 2	376

FREQ	PERCENT	VALUE	MEANING
150	2.4		NO RESPONSE
5853	91.8	0	NOT MARKED
371	5.8	1	MARKED
6374	100.0	TOTALS	

LOCATIONS IN 1986 SURVEY

Α	В	С	D
Q151F	Q151F	Q151F	Q124F

1982	1983	1984	1985
NA	NA	CHN*	CHN*

WHEN DO YOU REGULARLY WATCH TV DURING THE WEEK-MONDAYS THROUGH FRIDAYS?

X232G - I DON'T REGULARLY WATCH TV DURING THE WEEK

RAW DATA
| COLS | LENGTH | 0775-0776 | 2

SAS	DATASET	POSITION
	377	

FREQ	PERCENT	VALUE	MEANING
150	2.4		NO RESPONSE
38	.6	A	MULTIPLE RESPONSE ERROR
5770	90.5	0	NOT MARKED
416	6.5	1	MARKED
6374	100.0	TOTALS	

LOCATIONS IN 1986 SURVEY

	EGGATTONS IN 1300 SORVET				
•	Α	В	С	D	Ī
	Q151G	Q151G	Q151G	Q124G	l

| TEM HISTORY | 1982 | 1983 | 1984 | 1985 | NA | NA | CHN^ | CHN^

WHEN DO YOU REGULARLY WATCH TV DURING THE WEEK-MONDAYS THROUGH FRIDAYS?

X232H - IMPUTED

RAW DA	ATA
COLS	LENGTH
0777-0778	2

SAS	DATASET	POSITION
	378	

FREQ	PERCENT	VALUE	MEANING
150	2.4	•	NO RESPONSE
6064	95.1	0	REGULARLY WATCH TV
160	2.5	1	DON'T REGULARLY WATCH TV: VALID SKIP
6374	100.0	TOTALS	

LOCATIONS IN 1986 SURVEY

Α	В	С	D
Q151H	Q151H	Q151H	Q124H

ITEM HISTORY			
1982	1983	1984	1985
NA	NA	CHN^	CHN^

WHEN DO YOU REGULARLY WATCH TV DURING THE WEEKEND-SATURDAYS AND SUNDAYS?

X233A - MORNINGS - 6 AM TO 9 AM

	RAW DA	ATA
T	COLS	LENGTH
	0779-0780	2

SAS	DATASET	POSITION
	379	

FREQ	PERCENT	VALUE	MEANING
153	2.4	•	NO RESPONSE
5103	80.1	0	NOT MARKED
1118	17.5	1	MARKED
6374	100.0	TOTALS	

LOCATIONS IN 1986 SURVEY

A	В	С	D
Q152A	Q152A	Q152A	Q125A

| TEM HISTORY | 1982 | 1983 | 1984 | 1985 | NA | NA | CHN* | CHN*

WHEN DO YOU REGULARLY WATCH TV DURING THE WEEKEND-SATURDAYS AND SUNDAYS?

X233B - DAYTIME - 9 AM TO 4 PM

	RAW DA	ATA
1	COLS	LENGTH
	0781-0782	2

SAS	DATASET	POSITION
	380	

FREQ	PERCENT	VALUE	MEANING
153	2.4	•	NO RESPONSE
4267	66.9	0	NOT MARKED
1954	30.7	1	MARKED
6374	100.0	TOTALS	

LOCATIONS IN 1986 SURVEY

Α	В	С	D	
Q152B	Q152B	Q152B	Q125B	

| TEM HISTORY | 1982 | 1983 | 1984 | 1985 | NA | CHN* | CHN* |

WHEN DO YOU REGULARLY WATCH TV DURING THE WEEKEND-SATURDAYS AND SUNDAYS?

X233C - LATE AFTERNOON - 4 PM TO 8 PM

RAW DATA

COLS	LENGTH
0783-0784	2

SAS	DATASET	POSITION
	381	

FREQ	PERCENT	VALUE	MEANING
153	2.4		NO RESPONSE
4549	71.4	0	NOT MARKED
1672	26.2	1	MARKED
6374	100.0	TOTALS	

LOCATIONS IN 1986 SURVEY

Α	В	С	D
Q152C	Q152C	Q152C	Q125C

1982	1983	1984	1985
NA	NA	CHN*	CHN*

WHEN DO YOU REGULARLY WATCH TV DURING THE WEEKEND-SATURDAYS AND SUNDAYS?

X233D - PRIME TIME - 8 PM TO 11 PM

RAW DATA

COLS	LENGTH
COLS 0785-0786	2

SAS	DATASET	POSITION
	382	

FREQ	PERCENT	VALUE	MEANING
153	2.4		NO RESPONSE
3625	56.9	0	NOT MARKED
2596	40.7	1	MARKED
6374	100.0	TOTALS	

LOCATIONS IN 1986 SURVEY

	EDURITORS IN 1300 SORVET						
•	A	В	C	D			
	Q152D	Q152D	Q152D	Q125D			

_					
	1982	1983	1984	1985	
	NA	NA	CHN*	CHN*	

WHEN DO YOU REGULARLY WATCH TV DURING THE WEEKEND-SATURDAYS AND SUNDAYS?

X233E - LATE NIGHT - 11 PM TO 1 AM

RAW DA	ATA
COLS	LENGTH
0787-0788	2

SAS	DATASET	POSITION
	383	

FREQ	PERCENT	VALUE	MEANING
153	2.4	•	NO RESPONSE
4079	64.0	0	NOT MARKED
2142	33.6	1	MARKED
6374	100.0	TOTALS	

	ITEM H	ISTORY	
1982	1983	1984	1985
NA	NA	CHN*	CHN*

WHEN DO YOU REGULARLY WATCH TV DURING THE WEEKEND-SATURDAYS AND SUNDAYS?

X233F - OVERNIGHT - 1 AM TO 6 AM

RAW DA	ATA
COLS	LENGTH
0789-0790	2

SAS	DATASET	POSITION
	384	

FREQ	PERCENT	VALUE	MEANING
153	2.4		NO RESPONSE
5514	86.5	0	NOT MARKED
707	11.1	1	MARKED
6374	100.0	TOTALS	

LOCATIONS IN 1986 SURVEY

A	В	C	D
Q152F	Q152F	Q152F	Q125F

ITEM HISTORY | 1982 | 1983 | 1984 | 1985

CHN*

CHN*

WHEN DO YOU REGULARLY WATCH TV DURING THE WEEKEND-SATURDAYS AND SUNDAYS?

X233G - I DON'T REGULARLY WATCH TV DURING THE WEEKEND

RAW DA	ATA
COLS	LENGTH
0791-0792	2

SAS	DATASET	POSITION
	385	

FREQ	PERCENT	VALUE	MEANING
153	2.4	•	NO RESPONSE
59	.9	A	MULTIPLE RESPONSE ERROR
5207	81.7	0	NOT MARKED
955	15.0	1	MARKED
6374	100.0	TOTALS	

LOCATIONS IN 1986 SURVEY

	JUNI 10113 II	1 1300 30K	V E 1
Α	В	C	D
Q152G	Q152G	Q152G	Q125G

1982	1983	1984	1985
NA	NA	CHN^	CHN^

WHEN DO YOU REGULARLY WATCH TV DURING THE WEEKEND-SATURDAYS AND SUNDAYS?

X233H - IMPUTED

RAW DATA

COLS	LENGTH	SA
0793-0794	2	

SAS	DATASET	POSITION
	386	

FREQ	PERCENT	VALUE	MEANING
153	2.4		NO RESPONSE
6061	95.1	0	REGULARLY WATCH TV
160	2.5	1	I DON'T REGULARLY WATCH TV: VALID SKIP
6374	100.0	TOTALS	

LOCATIONS IN 1986 SURVEY

Α	В		C D	
Q152H	Q152H	Q152H	Q125H	

1982	1983	1984	1985
NA	NA	CHN^	CHN^

DO YOU WATCH ANY OF THE FOLLOWING PROGRAMS OR PROGRAMMING TYPES ON REGULAR TV STATIONS?

X240 - SOLID GOLD

RAW DATA COLS LENGTH 0795-0796

SAS	DATASET	POSITION
	387	

FREQ	PERCENT	VALUE	MEANING
312	4.9	•	NO RESPONSE
3	= 1	A	MULTIPLE RESPONSE ERROR
520	8.2	1	REGULARLY
2564	40.2	2	SOMETIMES
1716	26.9	3	ONCE OR TWICE
1099	17.2	4	NEVER
160	2.5	8	I DON'T REGULARLY WATCH TV: VALID SKIP
6374	99.9	TOTALS	

PERCENT TOTAL DOES NOT = 100 DUE TO ROUNDING ERROR.

LOCATIONS IN 1986 SHRVEY

		CCALLONS II	1 1300 30K	A L 1	
1	A	В	С	D	
	Q153A	Q153A	Q153A	Q126A	

	IIEW H	ISTURT	
1982	1983	1984	1985
NA	NA	CHN^	CHN^

DO YOU WATCH ANY OF THE FOLLOWING PROGRAMS OR PROGRAMMING TYPES ON REGULAR TV STATIONS?

X241 - SOUL TRAIN

RAW DATA | COLS | LENGTH | 0797-0798 | 2

SAS	DATASET	POSITION
	388	

FREQ	PERCENT	VALUE	MEANING
392	6.1	•	NO RESPONSE
8	.1	A	MULTIPLE RESPONSE ERROR
619	9.7	1	REGULARLY
934	14.7	2	SOMETIMES
1253	19.7	3	ONCE OR TWICE
3008	47.2	4	NEVER
160	2.5	8	I DON'T REGULARLY WATCH TV: VALID SKIP
6374	100.0	TOTALS	

LOCATIONS IN 1986 SURVEY

	200717 . 0110 . 11		
Α	В	С	D
Q153B	Q153B	Q153B	Q126B

| TEM HISTORY | 1982 | 1983 | 1984 | 1985 | NA | NA | CHN^ | CHN^ |

DO YOU WATCH ANY OF THE FOLLOWING PROGRAMS OR PROGRAMMING TYPES ON REGULAR TV STATIONS?

X242 - AMERICAN BANDSTAND

RAW DA	ATA
COLS	LENGTH
0799-0800	2

SAS	DATASET	POSITION
	389	

FREQ	PERCENT	VALUE	MEANING
369	5.8		NO RESPONSE
21	.3	Α	MULTIPLE RESPONSE ERROR
386	6.1	1	REGULARLY
1860	29.2	2	SOMETIMES
1804	28.3	3	ONCE OR TWICE
1774	27.8	4	NEVER
160	2.5	8	I DON'T REGULARLY WATCH TV: VALID SKIP
6374	100.0	TOTALS	

LOCATIONS IN 1986 SURVEY

	LOUNT TONO	1 1700 0011	
A	В	С	D
Q153C	Q153C	Q153C	Q126C

W-12	ITEM H	ISTORY	
1982	1983	1984	1985
NA	NA	CHN^	CHN^

DO YOU WATCH ANY OF THE FOLLOWING PROGRAMS OR PROGRAMMING TYPES ON REGULAR TV STATIONS?

X243 - DANCE FEVER

RAW DA	ATA
	LENGTH
0801-0802	2.

SAS	DATASET	POSITION
	390	

FREQ	PERCENT	VALUE	MEANING
480	7.5		NO RESPONSE
22	.3	A	MULTIPLE RESPONSE ERROR
217	3.4	1	REGULARLY
1189	18.7	2	SOMETIMES
1725	27.1	3	ONCE OR TWICE
2581	40.5	4	NEVER
160	2.5	8	I DON'T REGULARLY WATCH TV: VALID SKIP
6374	100.0	TOTALS	

		ITEM H	STORY	
1	1982	1983	1984	1985
	NA	NA	CHN^	CHN^

DO YOU WATCH ANY OF THE FOLLOWING PROGRAMS OR PROGRAMMING TYPES ON REGULAR TV STATIONS?

X244 - MOVIES ON NETWORK TV

RAW DATA		
COLS	LENGTH	
0803-0804	2	

SAS	DATASET	POSITION
	391	

FREQ	PERCENT	VALUE	MEANING
421	6.6		NO RESPONSE
4	.1	Α	MULTIPLE RESPONSE ERROR
1422	22.3	1	REGULARLY
2860	44.9	2	SOMETIMES
671	10.5	3	ONCE OR TWICE
836	13.1	4	NEVER
160	2.5	8	I DON'T REGULARLY WATCH TV: VALID SKIP
6374	100.0	TOTALS	

LOCATIONS IN 1986 SURVEY

_		CALLOND II	1 1700 0011	V
	Α	В	C	D
	Q153E	Q153E	Q153E	Q126E

| TEM HISTORY | 1982 | 1983 | 1984 | 1985 | NA | CHN^ | CHN^ |

DO YOU WATCH ANY OF THE FOLLOWING PROGRAMS OR PROGRAMMING TYPES ON REGULAR TV STATIONS?

X755 - MUSIC VIDEOS (NOT INCLUDING CABLE TV)

RAW DATA

| COLS | LENGTH |
| 0805-0806 | 2

SAS	DATASET	POSITION
	392	

FREQ	PERCENT	VALUE	MEANING
361	5.7	•	NO RESPONSE
10	.2	Α	MULTIPLE RESPONSE ERROR
1359	21.3	1	REGULARLY
2314	36.3	2	SOMETIMES
1174	18.4	3	ONCE OR TWICE
996	15.6	4	NEVER
160	2.5	8	I DON'T REGULARLY WATCH TV: VALID SKIP
6374	100.0	TOTALS	

LOCATIONS IN 1986 SURVEY

A	В	С	D
Q153F	Q153F	Q153F	Q126F

1982	1983	1984	1985
NA	NA	NA	NA

DO YOU WATCH ANY OF THE FOLLOWING PROGRAMS OR PROGRAMMING TYPES ON REGULAR TV STATIONS?

X756 - EARLY/LATE NEWS

RAW DA	ATA
COLS	LENGTH
0807-0808	2

SAS	DATASET	POSITION
	393	

FREQ	PERCENT	VALUE	MEANING
435	6.8	•	NO RESPONSE
10	.2	Α	MULTIPLE RESPONSE ERROR
1412	22.2	1	REGULARLY
2209	34.7	2	SOMETIMES
1151	18.1	3	ONCE OR TWICE
997	15.6	4	NEVER
160	2.5	8	I DON'T REGULARLY WATCH TV: VALID SKIP
6374	100.1	TOTALS	

PERCENT TOTAL DOES NOT = 100 DUE TO ROUNDING ERROR.

LOCATIONS IN 1986 SURVEY

A	В	С	D
Q153G	Q153G	Q153G	Q126G

DO YOU WATCH ANY OF THE FOLLOWING PROGRAMS OR PROGRAMMING TYPES ON REGULAR TV STATIONS?

X757 - DAVID LETTERMAN SHOW

RAW DA	ATA
	LENGTH
0809-0810	2

SAS	DATASET	POS	ITI	ON
	394			

FREQ	PERCENT	VALUE	MEANING
392	6.1	•	NO RESPONSE
11	.2	Α	MULTIPLE RESPONSE ERROR
903	14.2	1	REGULARLY
1299	20.4	2	SOMETIMES
1301	20.4	3	ONCE OR TWICE
2308	36.2	4	NEVER
160	2.5	8	I DON'T REGULARLY WATCH TV: VALID SKIP
6374	100.0	TOTALS	

LOCATIONS IN 1986 SURVEY

200/// 10//0 11/ 1300 00///21						
Α	В	Ċ	D			
Q153H	Q153H	Q153H	Q126H			

| TEM HISTORY | 1982 | 1983 | 1984 | 1985 | NA | NA | CHN^

DO YOU WATCH ANY OF THE FOLLOWING PROGRAMS OR PROGRAMMING TYPES ON REGULAR TV STATIONS?

X248 - SOAP OPERAS

RAW DATA

| COLS | LENGTH | 0811-0812 | 2

SAS DATASET POSITION
395

FREQ	PERCENT	VALUE	MEANING
414	6.5		NO RESPONSE
8	.1	A	MULTIPLE RESPONSE ERROR
727	11.4	1	REGULARLY
1210	19.0	2	SOMETIMES
1166	18.3	3	ONCE OR TWICE
2689	42.2	4	NEVER
160	2.5	8	I DON'T REGULARLY WATCH TV: VALID SKIP
6374	100.0	TOTALS	

 | TEM HISTORY | 1982 | 1983 | 1984 | 1985 | NA | CHN^ | CHN^ |

DO YOU WATCH ANY OF THE FOLLOWING PROGRAMS OR PROGRAMMING TYPES ON REGULAR TV STATIONS?

X249 - PROFESSIONAL BOWLING

RAW DA	ATA
COLS	LENGTH
0813-0814	2

SAS	DATASET	POSITION
	396	

FREQ	PERCENT	VALUE	MEANING
488	7.7	•	NO RESPONSE
19	.3	(A)	MULTIPLE RESPONSE ERROR
138	2.2	1	REGULARLY
509	8.0	2	SOMETIMES
1262	19.8	3	ONCE OR TWICE
3798	59.6	4	NEVER
160	2.5	8	I DON'T REGULARLY WATCH TV: VALID SKIP
6374	100.1	TOTALS	

PERCENT TOTAL DOES NOT = 100 DUE TO ROUNDING ERROR.

LOCATIONS IN 1986 SURVEY

A B C D

Q153J Q153J Q153J Q126J

| TEM HISTORY | 1982 | 1983 | 1984 | 1985 | NA | CHN^ | CHN^ |

DO YOU WATCH ANY OF THE FOLLOWING PROGRAMS OR PROGRAMMING TYPES ON REGULAR TV STATIONS?

X250 - NFL FOOTBALL - REGULAR SEASON WEEKEND GAMES

RAW DATA
| COLS | LENGTH | 0815-0816 | 2

SAS DATASET POSITION
397

FREQ	PERCENT	VALUE	MEANING		
305	4.8	•	NO RESPONSE		
1		A	MULTIPLE RESPONSE ERROR		
2910	45.7	1	REGULARLY		
1501	23.5	2	SOMETIMES		
673	10.6	3	ONCE OR TWICE		
824	12.9	4	NEVER		
160	2.5	8	I DON'T REGULARLY WATCH TV: VALID SKIP		
6374	100.0	TOTALS			

LOCATIONS IN 1986 SURVEY

A B C D
Q153K Q153K Q153K Q126K

| TEM HISTORY | 1982 | 1983 | 1984 | 1985 | NA | NA | CHN^ | CHN^

DO YOU WATCH ANY OF THE FOLLOWING PROGRAMS OR PROGRAMMING TYPES ON REGULAR TV STATIONS?

X251 - NFL FOOTBALL - REGULAR SEASON MONDAY NIGHT (OR PRIME-TIME EVENING)

RAW DATA

COLS	LENGTH
0817-0818	2

SAS	DATASET	POSITION
	398	

FREQ	PERCENT	VALUE	MEANING
325	5.1		NO RESPONSE
2		Α	MULTIPLE RESPONSE ERROR
2744	43.0	1	REGULARLY
1430	22.4	2	SOMETIMES
732	11.5	3	ONCE OR TWICE
981	15.4	4	NEVER
160	2.5	8	I DON'T REGULARLY WATCH TV: VALID SKIP
6374	99.9	TOTALS	

PERCENT TOTAL DOES NOT = 100 DUE TO ROUNDING ERROR.

LOCATIONS IN 1986 SURVEY

Α	В	С	D
Q153L	Q153L	Q153L	Q126L

1982	1983	1984	1985
NA	NA	CHN^	CHN^

DO YOU WATCH ANY OF THE FOLLOWING PROGRAMS OR PROGRAMMING TYPES ON REGULAR TV STATIONS?

X252 - NFL PLAYOFFS

RAW DATA
COLS LENGTH
0819-0820 2

SAS	DATASET	POSITION
	399	

FREQ	PERCENT	VALUE	MEANING
335	5.3		NO RESPONSE
1		A	MULTIPLE RESPONSE ERROR
3407	53.5	1	REGULARLY
1095	17.2	2	SOMETIMES
557	8.7	3	ONCE OR TWICE
819	12.8	4	NEVER
160	2.5	8	I DON'T REGULARLY WATCH TV: VALID SKIP
6374	100.0	TOTALS	

LOCATIONS IN 1986 SURVEY

A	В	C	D		
Q153M	Q153M	Q153M	Q126M		

1982	1983	1984	1985
NA	NA	CHN^	CHN^

DO YOU WATCH ANY OF THE FOLLOWING PROGRAMS OR PROGRAMMING TYPES ON REGULAR TV STATIONS?

X253 - SUPERBOWL

RAW DATA

COLS	LENGTH
0821-0822	2

SAS	DATASET	POSITION
	400	

FREQ	PERCENT	VALUE	MEANING
332	5.2	•	NO RESPONSE
22	.3	Α	MULTIPLE RESPONSE ERROR
4151	65.1	1	REGULARLY
624	9.8	2	SOMETIMES
463	7.3	3	ONCE OR TWICE
622	9.8	4	NEVER
160	2.5	8	I DON'T REGULARLY WATCH TV: VALID SKIP
6374	100.0	TOTALS	

LOCATIONS IN 1986 SURVEY

A	В	C	D
Q153N	Q153N	Q153N	Q126N

1982	1983	1984	1985
NA	NA	CHN^	CHN^

DO YOU WATCH ANY OF THE FOLLOWING PROGRAMS OR PROGRAMMING TYPES ON REGULAR TV STATIONS?

Y063 - USFL FOOTBALL

RAW DATA

| COLS | LENGTH | 0823-0824 | 2

SAS	DATASET	POSITION
	401	

FREQ	PERCENT	VALUE	MEANING
472	7.4	•	NO RESPONSE
6	.1	A	MULTIPLE RESPONSE ERROR
710	11.1	1	REGULARLY
1279	20.1	2	SOMETIMES
1507	23.6	3	ONCE OR TWICE
2240	35.1	4	NEVER
160	2.5	8	I DON'T REGULARLY WATCH TV: VALID SKIP
6374	99.9	TOTALS	

PERCENT TOTAL DOES NOT = 100 DUE TO ROUNDING ERROR.

LOCATIONS IN 1986 SURVEY

Α	В	C	D
Q1530	Q1530	Q1530	Q1260

1982	1983	1984	1985
NA	NA	NA	NA

DO YOU WATCH ANY OF THE FOLLOWING PROGRAMS OR PROGRAMMING TYPES ON REGULAR TV STATIONS?

YO64 - NCAA BASKETBALL - REGULAR SEASON GAMES

	RAW DATA				
	COLS	LENGTH			
-	0825-0826	2			

SAS	DATASET	POSITION
	402	

FREQ	PERCENT	VALUE	MEANING
369	5.8	•	NO RESPONSE
1		. A	MULTIPLE RESPONSE ERROR
1561	24.5	1	REGULARLY
1379	21.6	2	SOMETIMES
1105	17.3	3	ONCE OR TWICE
1799	28.2	4	NEVER
160	2.5	8	I DON'T REGULARLY WATCH TV: VALID SKIP
6374	99.9	TOTALS	

PERCENT TOTAL DOES NOT = 100 DUE TO ROUNDING ERROR.

LOCATIONS IN 1986 SURVEY

Α	В	С	D
Q153P	Q153P	Q153P	Q126P

ITEM HISTORY 1982 1983 1984 1985 NA AK NA

DO YOU WATCH ANY OF THE FOLLOWING PROGRAMS OR PROGRAMMING TYPES ON REGULAR TV STATIONS?

YO65 - NCAA BASKETBALL PLAYOFFS

RAW DATA

COLS	LENGTH	SAS DATASET POSITION
0827-0828	2	403

FREQ	PERCENT	VALUE	MEANING
426	6.7		NO RESPONSE
2016	31.6	1	REGULARLY
1119	17.6	2	SOMETIMES
949	14.9	3	ONCE OR TWICE
1704	26.7	4	NEVER
160	2.5	8	I DON'T REGULARLY WATCH TV: VALID SKIP
6374	100.0	TOTALS	

LOCATIONS IN 1986 SURVEY

Ā	В	C	D		
Q153Q	Q153Q	Q153Q	Q126Q		

1982	1983	1984	1985
NA	NA	NA	NA

DO YOU WATCH ANY OF THE FOLLOWING PROGRAMS OR PROGRAMMING TYPES ON REGULAR TV STATIONS?

YO66 - NBA - REGULAR SEASON GAMES

RAW DATA

| COLS | LENGTH
| 0829-0830 | 2

SAS	DATASET	POS	ITION
	404		

FREQ	PERCENT	VALUE	MEANING
352	5.5		NO RESPONSE
1		Α	MULTIPLE RESPONSE ERROR
1541	24.2	1	REGULARLY
. 1441	22.6	2	SOMETIMES
1114	17.5	3	ONCE OR TWICE
1765	27.7	4	NEVER
160	2.5	8	I DON'T REGULARLY WATCH TV: VALID SKIP
6374	100.0	TOTALS	

LOCATIONS IN 1986 SURVEY

A	В	C	D
Q153R	Q153R	Q153R	Q126R

| TEM HISTORY | 1982 | 1983 | 1984 | 1985 | NA | NA | NA | NA |

DO YOU WATCH ANY OF THE FOLLOWING PROGRAMS OR PROGRAMMING TYPES ON REGULAR TV STATIONS?

Y067 - NBA PLAYOFFS

RAW DATA

COLS | LENGTH

0831-0832 | 2

SAS	DATASET	POSITION
	405	

FREQ	PERCENT	VALUE	MEANING
404	6.3		NO RESPONSE
14	.2	Α	MULTIPLE RESPONSE ERROR
2183	34.2	1	REGULARLY
1086	17.0	2	SOMETIMES
866	13.6	3	ONCE OR TWICE
1661	26.1	4	NEVER
160	2.5	8	I DON'T REGULARLY WATCH TV: VALID SKIP
6374	99.9	TOTALS	

PERCENT TOTAL DOES NOT = 100 DUE TO ROUNDING ERROR.

LOCATIONS IN 1986 SURVEY

	Α	В	C	D		
	Q153S	Q153S	Q153S	Q126S		

| TEM HISTORY | 1982 | 1983 | 1984 | 1985 | NA | NA | NA | NA

DO YOU WATCH ANY OF THE FOLLOWING PROGRAMS OR PROGRAMMING TYPES ON REGULAR TV STATIONS?

Y068 - NEWHART

RAW DATA

COLS	LENGTH
0833-0834	2

SAS	DATASET	POSITION
	406	

FREQ	PERCENT	VALUE	MEANING
464	7.3	•	NO RESPONSE
6	.1	Α	MULTIPLE RESPONSE ERROR
414	6.5	1	REGULARLY
1350	21.2	2	SOMETIMES
1664	26.1	3	ONCE OR TWICE
2316	36.3	4	NEVER
160	2.5	8	I DON'T REGULARLY WATCH TV: VALID SKIP
6374	100.0	TOTALS	

LOCATIONS IN 1986 SURVEY

	ECCATIONS IN 1900 SORVET							
	Α	В	С	D	T			
Q153T		Q153T	Q153T	Q126T				

1982	1983	1984	1985
NA	NA	NA	NA

DO YOU WATCH ANY OF THE FOLLOWING PROGRAMS OR PROGRAMMING TYPES ON **REGULAR TV STATIONS?**

Y069 - WHO'S THE BOSS

RAW DATA COLS LENGTH 0835-0836

SAS DATASET POSITION 407

FREQ	PERCENT	VALUE	MEANING
421	6.6		NO RESPONSE
6	.1	A	MULTIPLE RESPONSE ERROR
865	13.6	1	REGULARLY
1702	26.7	2	SOMETIMES
1482	23.3	3	ONCE OR TWICE
1738	27.3	4	NEVER
160	2.5	8	I DON'T REGULARLY WATCH TV: VALID SKIP
6374	100.1	TOTALS	

PERCENT TOTAL DOES NOT = 100 DUE TO ROUNDING ERROR.

LOCATIONS IN 1986 SURVEY

EOCATIONS IN 1906 SORVET							
Ì	A	В	С	D			
	Q153U	Q153U	Q153U	Q126U			

ITEM HISTORY 1982 1983 1984 1985 NA NA

DO YOU WATCH ANY OF THE FOLLOWING PROGRAMS OR PROGRAMMING TYPES ON REGULAR TV STATIONS?

Y070 - THE COSBY SHOW

RAW DATA
COLS | LENGTH

COLS	LENGTH	SAS DATASET POSITION
0837-0838	2	408

FREQ	PERCENT	VALUE	MEANING
304	4.8		NO RESPONSE
6	.1	Α	MULTIPLE RESPONSE ERROR
2730	42.8	1	REGULARLY
1709	26.8	2	SOMETIMES
830	13.0	3	ONCE OR TWICE
635	10.0	4	NEVER
160	2.5	8	! DON'T REGULARLY WATCH TV: VALID SKIP
6374	100.0	TOTALS	

LOCATIONS IN 1986 SURVEY

Α	В	С	D
Q153V	Q153V	Q153V	Q126V

| TEM HISTORY | 1982 | 1983 | 1984 | 1985 | NA | NA | NA | NA |

DO YOU WATCH ANY OF THE FOLLOWING PROGRAMS OR PROGRAMMING TYPES ON REGULAR TV STATIONS?

YO71 - FAMILY TIES

0839-0840

RAW DATA
COLS LENGTH

SAS	DATASET	POSITION
	409	

FREQ	PERCENT	VALUE	MEANING
344	5.4		NO RESPONSE
11	.2	A	MULTIPLE RESPONSE ERROR
2154	33.8	1	REGULARLY
2049	32.1	2	SOMETIMES
920	14.4	3	ONCE OR TWICE
736	11.5	4	NEVER
160	2.5	8	I DON'T REGULARLY WATCH TV: VALID SKIP
6374	99.9	TOTALS	

PERCENT TOTAL DOES NOT = 100 DUE TO ROUNDING ERROR.

LOCATIONS IN 1986 SURVEY

A	В	C	D
Q153W	Q153W	Q153W	Q126W

17EM HISTORY 1982 1983 1984 1985 NA NA NA NA

DO YOU WATCH ANY OF THE FOLLOWING PROGRAMS OR PROGRAMMING TYPES ON REGULAR TV STATIONS?

Y072 - CHEERS

RAW DA	ATA
COLS	LENGTH
0841-0842	2

SAS	DATASET	POSITION
	410	

FREQ	PERCENT	VALUE	MEANING
371	5.8		NO RESPONSE
7	.1	A	MULTIPLE RESPONSE ERROR
1395	21.9	1	REGULARLY
1823	28.6	2	SOMETIMES
1341	21.0	3	ONCE OR TWICE
1277	20.0	4	NEVER
160	2.5	8	I DON'T REGULARLY WATCH TV: VALID SKIP
6374	99.9	TOTALS	

PERCENT TOTAL DOES NOT = 100 DUE TO ROUNDING ERROR.

	I I EM H	ISTURT	
1982	1983	1984	1985
NA	NA	NA	NA

DO YOU WATCH ANY OF THE FOLLOWING PROGRAMS OR PROGRAMMING TYPES ON REGULAR TV STATIONS?

Y073 - NIGHT COURT

RAW DA	ATA
COLS	LENGTH
0843-0844	2

SAS	DATASET	POSITION
	411	

FREQ	PERCENT	VALUE	MEANING
385	6.0	•	NO RESPONSE
22	.3	Α	MULTIPLE RESPONSE ERROR
1285	20.2	1	REGULARLY
1667	26.2	2	SOMETIMES
1381	21.7	3	ONCE OR TWICE
1474	23.1	4	NEVER
160	2.5	8	I DON'T REGULARLY WATCH TV: VALID SKIP
6374	100.0	TOTALS	

LOCATIONS IN 1986 SURVEY

Α	В	С	D
Q153Y	Q153Y	Q153Y	Q126Y

	ITEM HISTORY				
•	1982	1983	1984	1985	
	NA	NA	NA	NA	

DO YOU WATCH ANY OF THE FOLLOWING PROGRAMS OR PROGRAMMING TYPES ON REGULAR TV STATIONS?

YO74 - GIMME A BREAK

RAW	DATA
OLS	LENGT

COLS LENGTH		AS	DATASET	POSITION
0845-0846 2			412	

FREQ	PERCENT	VALUE	MEANING
398	6.2		NO RESPONSE
9	.1	A	MULTIPLE RESPONSE ERROR
938	14.7	1	REGULARLY
1900	29.8	2	SOMETIMES
1591	25.0	3	ONCE OR TWICE
1378	21.6	4	NEVER
160	2.5	8	I DON'T REGULARLY WATCH TV: VALID SKIP
6374	99.9	TOTALS	

PERCENT TOTAL DOES NOT = 100 DUE TO ROUNDING ERROR.

LOCATIONS IN 1986 SURVEY

A	В	С	D
Q153Z	Q153Z	Q153Z	Q126Z

1982	1983	1984	1985
NA	NA	NA	NA

DO YOU WATCH ANY OF THE FOLLOWING PROGRAMS OR PROGRAMMING TYPES ON REGULAR TV STATIONS?

Y075 - CAGNEY AND LACEY

RAW DATA
| COLS | LENGTH | 0847-0848 | 2

SAS	DATASET	POSITION
	413	

FREQ	PERCENT	VALUE	MEANING
401	6.3	•	NO RESPONSE
8	.1	A	MULTIPLE RESPONSE ERROR
494	7 . 8	1	REGULARLY
1439	22.6	2	SOMETIMES
1850	29.0	3	ONCE OR TWICE
2022	31.7	4	NEVER
160	2.5	8	I DON'T REGULARLY WATCH TV: VALID SKIP
6374	100.0	TOTALS	

LOCATIONS IN 1986 SURVEY

Α	В	С	D
Q153AA	Q153AA	Q153AA	Q126AA

| TEM HISTORY | 1982 | 1983 | 1984 | 1985 | NA | NA | NA | NA |

DO YOU WATCH ANY OF THE FOLLOWING PROGRAMS OR PROGRAMMING TYPES ON **REGULAR TV STATIONS?**

Y076 - THE EQUALIZER

RAW DATA COLS LENGTH 0849-0850

SAS DATASET POSITION 414

FREQ	PERCENT	VALUE	MEANING
386	6.1		NO RESPONSE
16	.3	A	MULTIPLE RESPONSE ERROR
914	14.3	1	REGULARLY
1402	22.0	2	SOMETIMES
1448	22.7	3	ONCE OR TWICE
2048	32.1	4	NEVER
160	2.5	8	I DON'T REGULARLY WATCH TV: VALID SKIP
6374	100.0	TOTALS	

LOCATIONS IN 1986 SURVEY

	U 10110 111	1,000 00111	- '
Α	В	С	D
Q153AB	Q153AB	Q153AB	Q126AB

ITEM HISTORY 1982 1983 1984 1985 NA NA NA NA

DO YOU WATCH ANY OF THE FOLLOWING PROGRAMS OR PROGRAMMING TYPES ON REGULAR TV STATIONS?

YO77 - SIMON AND SIMON

RAW DATA

COLS | LENGTH

0851-0852 | 2

SAS	DATASET	POSITION
	415	

FREQ	PERCENT	VALUE	MEANING
378	5.9		NO RESPONSE
8	.1	Α	MULTIPLE RESPONSE ERROR
1177	18.5	1	REGULARLY
1983	31.1	2	SOMETIMES
1315	20.6	3	ONCE OR TWICE
1353	21.2	4	NEVER
160	2.5	8	I DON'T REGULARLY WATCH TV: VALID SKIP
6374	99.9	TOTALS	

PERCENT TOTAL DOES NOT = 100 DUE TO ROUNDING ERROR.

LOCATIONS IN 1986 SURVEY

Α	В	С	D
Q153AC	Q153AC	Q153AC	Q126AC

DO YOU WATCH ANY OF THE FOLLOWING PROGRAMS OR PROGRAMMING TYPES ON REGULAR TV STATIONS?

Y078 - HILL STREET BLUES

RAW DATA

COLS	LENGTH
0853-0854	2

SAS	DATASET	POSITION
	416	

FREQ	PERCENT	VALUE	MEANING
374	5.9	•	NO RESPONSE
14	.2	A	MULTIPLE RESPONSE ERROR
1203	18.9	1	REGULARLY
1812	28.4	2	SOMETIMES
1490	23.4	3	ONCE OR TWICE
1321	20.7	4	NEVER
160	2.5	8	I DON'T REGULARLY WATCH TV: VALID SKIP
6374	100.0	TOTALS	

LOCATIONS IN 1986 SURVEY

	OKITONS IN	1,000 30111	
A	В	C	D
Q153AD	Q153AD	Q153AD	Q126AD

1982	1983	1984	1985
NA	NA	NA	NA

DO YOU WATCH ANY OF THE FOLLOWING PROGRAMS OR PROGRAMMING TYPES ON REGULAR TV STATIONS?

Y079 - BLACKE'S MAGIC

RAW DATA

| COLS | LENGTH |
| 0855-0856 | 2

SAS DATASET POSITION
417

FREQ	PERCENT	VALUE	MEANING
433	6.8	•	NO RESPONSE
9	.1	A	MULTIPLE RESPONSE ERROR
375	5.9	1	REGULARLY
970	15.2	2	SOMETIMES
1427	22.4	3	ONCE OR TWICE
3000	47.1	4	NEVER
160	2.5	8	I DON'T REGULARLY WATCH TV: VALID SKIP
6374	100.0	TOTALS	

LOCATIONS IN 1986 SURVEY

		1,700 00.11	
A	В	С	D
Q153AE	Q153AE	Q153AE	Q126AE

| TEM HISTORY | 1982 | 1983 | 1984 | 1985 | NA | NA | NA | NA |

DO YOU WATCH ANY OF THE FOLLOWING PROGRAMS OR PROGRAMMING TYPES ON REGULAR TV STATIONS?

Y080 - MOONLIGHTING

RAW DATA

COLS	LENGTH	SAS DATASET POSITION
0857-0858	2	418

FREQ	PERCENT	VALUE	MEANING
389	6.1	•	NO RESPONSE
14	.2	Α.	MULTIPLE RESPONSE ERROR
1388	21.8	- 11	REGULARLY
1472	23.1	2	SOMETIMES
1214	19.0	3	ONCE OR TWICE
1737	27.3	4	NEVER
160	2.5	8	I DON'T REGULARLY WATCH TV: VALID SKIP
6374	100.0	TOTALS	

LOCATIONS IN 1986 SURVEY

Α	В	С	D
0153AF	0153AF	0153AF	0126AF

1982	1983	1984	1985
NA	NA	NA	NA

DO YOU WATCH ANY OF THE FOLLOWING PROGRAMS OR PROGRAMMING TYPES ON REGULAR TV STATIONS?

YO81 - MACGIVER

RAW DA	ATA
COLS	LENGTH
859-0860	2

SAS	DATASET	POSITION
	419	

FREQ	PERCENT	VALUE	MEANING
377	5.9	•	NO RESPONSE
6	1	Α	MULTIPLE RESPONSE ERROR
1299	20.4	1	REGULARLY
1409	22.1	2	SOMETIMES
1311	20.6	3	ONCE OR TWICE
1812	28.4	4	NEVER
160	2.5	8	I DON'T REGULARLY WATCH TV: VALID SKIP
6374	100.0	TOTALS	

LOCATIONS IN 1986 SURVEY

A	В	T C	[D
Q153AG	Q153AG	Q153AG	Q126AG

1982	1983	1984	1985
NA	NA	NA	NA

DO YOU WATCH ANY OF THE FOLLOWING PROGRAMS OR PROGRAMMING TYPES ON REGULAR TV STATIONS?

Y082 - STINGRAY

RAW DATA

| COLS | LENGTH |
| 0861-0862 | 2

SAS	DATASET	POS	ITI	ON
	420			

FREQ	PERCENT	VALUE	MEANING
392	6.1	•	NO RESPONSE
12	.2	Α	MULTIPLE RESPONSE ERROR
1065	16.7	1	REGULARLY
1126	17.7	2	SOMETIMES
1169	18.3	3	ONCE OR TWICE
2450	38.4	4	NEVER
160	2.5	8	I DON'T REGULARLY WATCH TV: VALID SKIP
6374	99.9	TOTALS	

PERCENT TOTAL DOES NOT = 100 DUE TO ROUNDING ERROR.

LOCATIONS IN 1986 SURVEY

A	В	С	D
Q153AH	Q153AH	Q153AH	Q126AH

DO YOU WATCH ANY OF THE FOLLOWING PROGRAMS OR PROGRAMMING TYPES ON REGULAR TV STATIONS?

Y083 - AIRWOLF

RAW DATA

| COLS | LENGTH |
| 0863-0864 | 2

SAS	DATASET	POSITION
	421	

FREQ	PERCENT	VALUE	MEANING
375	5.9		NO RESPONSE
10	.2	A⊺	MULTIPLE RESPONSE ERROR
1246	19.5	1	REGULARLY
1552	24.3	2	SOMETIMES
1360	21.3	3	ONCE OR TWICE
1671	26.2	4	NEVER
160	2.5	8	I DON'T REGULARLY WATCH TV: VALID SKIP
6374	99.9	TOTALS	

PERCENT TOTAL DOES NOT = 100 DUE TO ROUNDING ERROR.

LOCATIONS IN 1986 SURVEY

A B C D

Q153AI Q153AI Q153AI Q126AI

| TEM HISTORY | 1982 | 1983 | 1984 | 1985 | NA | NA | NA

DO YOU WATCH ANY OF THE FOLLOWING PROGRAMS OR PROGRAMMING TYPES ON REGULAR TV STATIONS?

YO84 - THE A-TEAM

RAW DATA

COLS	LENGTH	SAS DATASET POSITION
0865-0866	2	422

FREQ	PERCENT	VALUE	MEANING
372	5.8	•	NO RESPONSE
15	.2	Α	MULTIPLE RESPONSE ERROR
1172	18.4	1	REGULARLY
1867	29.3	2	SOMETIMES
1448	22.7	3	ONCE OR TWICE
1340	21.0	4	NEVER
160	2.5	8	I DON'T REGULARLY WATCH TV: VALID SKIP
6374	99.9	TOTALS	

PERCENT TOTAL DOES NOT = 100 DUE TO ROUNDING ERROR.

LOCATIONS IN 1986 SURVEY ITEM HISTORY

A	В	C	D
Q153AJ	Q153AJ	Q153AJ	Q126AJ

1982	1983	1984	1985
NA	NA	NA	NA

DO YOU WATCH ANY OF THE FOLLOWING PROGRAMS OR PROGRAMMING TYPES ON REGULAR TV STATIONS?

YO85 - HUNTER

RAW DATA
| COLS | LENGTH | 0867-0868 | 2

SAS DATASET POSITION 423

FREQ	PERCENT	VALUE	MEANING
438	6.9	•	NO RESPONSE
17	.3	A	MULTIPLE RESPONSE ERROR
1117	17.5	1	REGULARLY
1544	24.2	2	SOMETIMES
1292	20.3	3	ONCE OR TWICE
1806	28.3	4	NEVER
160	2.5	8	I DON'T REGULARLY WATCH TV: VALID SKIP
6374	100.0	TOTALS	

LOCATIONS IN 1986 SURVEY

	C/11 / C/10	1,700 00111	
A	В	С	D
Q153AK	Q153AK	Q153AK	Q126AK

17EM HISTORY
1982 1983 1984 1985
NA NA NA NA

DO YOU WATCH ANY OF THE FOLLOWING PROGRAMS OR PROGRAMMING TYPES ON REGULAR TV STATIONS?

Y086 - MIAMI VICE

RAW DATA

COLS	LENGTH	SAS DATASET POSITION
0869-0870	2	424

FREQ	PERCENT	VALUE	MEANING
360	5.6	•	NO RESPONSE
13	.2	Α	MULTIPLE RESPONSE ERROR
2272	35.6	1	REGULARLY
1744	27.4	2	SOMETIMES
970	15.2	3	ONCE OR TWICE
855	13.4	4	NEVER
160	2.5	8	I DON'T REGULARLY WATCH TV: VALID SKIP
6374	99.9	TOTALS	

PERCENT TOTAL DOES NOT = 100 DUE TO ROUNDING ERROR.

LOCATIONS IN 1986 SURVEY

A	В	С	D
Q153AL	Q153AL	Q153AL	Q126AL

		ITEM H	ISTORY	
١	1982	1983	1984	1985
	NA	NA	NA	NA

DO YOU WATCH ANY OF THE FOLLOWING PROGRAMS OR PROGRAMMING TYPES ON REGULAR TV STATIONS?

YO87 - HARDCASTLE AND MCCORMICK

RAW DATA

| COLS | LENGTH |
| 0871-0872 | 2

SAS	DATASET	POSITION
	425	

FREQ	PERCENT	VALUE	MEANING
403	6.3	•	NO RESPONSE
9	.1	A	MULTIPLE RESPONSE ERROR
1151	18.1	1	REGULARLY
1973	31.0	2	SOMETIMES
1384	21.7	3	ONCE OR TWICE
1294	20.3	4	NEVER
160	2.5	8	I DON'T REGULARLY WATCH TV: VALID SKIP
6374	100.0	TOTALS	

LOCATIONS IN 1986 SURVEY

A B C D
Q153AM Q153AM Q15AM Q126AM

| TEM HISTORY | 1982 | 1983 | 1984 | 1985 | NA | NA | NA | NA |

DO YOU WATCH ANY OF THE FOLLOWING PROGRAMS OR PROGRAMMING TYPES ON REGULAR TV STATIONS?

YO88 - RIPTIDE

SAS	DATASET	POSITION
	426	

FREQ	PERCENT	VALUE	MEANING
422	6.6		NO RESPONSE
5	.1	Α	MULTIPLE RESPONSE ERROR
1022	16.0	1	REGULARLY
1866	29.3	2	SOMETIMES
1391	21.8	3	ONCE OR TWICE
1508	23.7	4	NEVER
160	2.5	8	I DON'T REGULARLY WATCH TV: VALID SKIP
6374	100.0	TOTALS	

LOCATIONS IN 1986 SURVEY

Α	В	C	D
Q153AN	Q153AN	Q153AN	Q126AN

| TEM HISTORY | 1982 | 1983 | 1984 | 1985 | | NA | NA | NA | NA

DO YOU WATCH ANY OF THE FOLLOWING PROGRAMS OR PROGRAMMING TYPES ON REGULAR TV STATIONS?

Y089 - KNIGHT RIDER

RAW DATA			
COLS	LENGTH		
0875-0876	2		

SAS	DATASET	POSITION
	427	

FREQ	PERCENT	VALUE	MEANING
405	6.4		NO RESPONSE
2		A	MULTIPLE RESPONSE ERROR
818	12.8	1	REGULARLY
1836	28.8	2	SOMETIMES
1687	26.5	3	ONCE OR TWICE
1466	23.0	4	NEVER
160	2.5	8	I DON'T REGULARLY WATCH TV: VALID SKIP
6374	100.0	TOTALS	

LOCATIONS IN 1986 SURVEY

		. 500 00111		
Α	В	С	D Q126A0	
Q153A0	Q153A0	Q153A0		

	I LEW H	ISTURY	
1982	1983	1984	1985
NA	NA	NA	NA

DO YOU WATCH ANY OF THE FOLLOWING PROGRAMS OR PROGRAMMING TYPES ON REGULAR TV STATIONS?

Y090 - AMAZING STORIES

RAW DA	ATA
	LENGTH
0877-0878	2

SAS	DATASET	POSITION
	428	

FREQ	PERCENT	VALUE	MEANING
369	5.8		NO RESPONSE
3		A	MULTIPLE RESPONSE ERROR
1099	17.2	1	REGULARLY
1781	27.9	2	SOMETIMES
1540	24.2	3	ONCE OR TWICE
1422	22.3	4	NEVER
160	2.5	8	I DON'T REGULARLY WATCH TV: VALID SKIP
6374	99.9	TOTALS	

PERCENT TOTAL DOES NOT = 100 DUE TO ROUNDING ERROR.

LOCATIONS IN 1986 SURVEY

Α	В	С	D
Q153AP	Q153AP	Q153AP	Q126AP

1982	1983	1984	1985
NA	NA	NA	NA

DO YOU WATCH ANY OF THE FOLLOWING PROGRAMS OR PROGRAMMING TYPES ON REGULAR TV STATIONS?

Y091 - ALFRED HITCHCOCK

RAW DATA

COLS	LENGTH	SAS DATASET POSITION
0879-0880	2	429

FREQ	PERCENT	VALUE	MEANING
409	6.4		NO RESPONSE
8	.1	Α	MULTIPLE RESPONSE ERROR
891	14.0	1	REGULARLY
1502	23.6	2	SOMETIMES
1546	24.3	3	ONCE OR TWICE
1858	29.1	4	NEVER
160	2.5	8	I DON'T REGULARLY WATCH TV: VALID SKIP
6374	100.0	TOTALS	

LOCATIONS IN 1986 SURVEY

	EUCHTIONS THE 1900 SORVET						
_	Α	В	С	D	ľ		
	Q153AQ	Q153AQ	Q153AQ	Q126AQ	l		

| TEM HISTORY | 1982 | 1983 | 1984 | 1985 | NA | NA | NA | NA |

DO YOU WATCH ANY OF THE FOLLOWING PROGRAMS OR PROGRAMMING TYPES ON REGULAR TV STATIONS?

Y092 - 60 MINUTES

RAW DATA

| COLS | LENGTH | 0881-0882 | 2

SAS DATASET POSITION
430

FREQ	PERCENT	VALUE	MEANING
411	6.4	•	NO RESPONSE
5	.1	A	MULTIPLE RESPONSE ERROR
813	12.8	1	REGULARLY
1745	27.4	2	SOMETIMES
1463	23.0	3	ONCE OR TWICE
1777	27.9	4	NEVER
160	2.5	8	I DON'T REGULARLY WATCH TV: VALID SKIP
6374	100.1	TOTALS	

PERCENT TOTAL DOES NOT = 100 DUE TO ROUNDING ERROR.

LOCATIONS IN 1986 SURVEY

Α	В	С	D
Q153AR	Q153AR	Q153AR	Q126AR

1982	1983	1984	1985
NA	NA	NA	NA

DO YOU WATCH ANY OF THE FOLLOWING PROGRAMS OR PROGRAMMING TYPES ON REGULAR TV STATIONS?

Y093 - RIPLEY'S BELIEVE IT OR NOT

RAW DA	ATA
COLS	LENGTH
0883-0884	

SAS	DATASET	POSITION
	431	

FREQ	PERCENT	VALUE	MEANING
405	6.4	•	NO RESPONSE
5	.1	Α	MULTIPLE RESPONSE ERROR
755	11.8	1	REGULARLY
2054	32.2	2	SQMETIMES
1705	26.7	3	ONCE OR TWICE
1290	20.2	4	NEVER
160	2.5	8	I DON'T REGULARLY WATCH TV: VALID SKIP
6374	99.9	TOTALS	

PERCENT TOTAL DOES NOT = 100 DUE TO ROUNDING ERROR.

LOCATIONS IN 1986 SURVEY

	Α	В	С	D	7
	Q153AS	Q153AS	Q153AS	Q126AS	
-					

	FIED O	131011	_
1982	1983	1984	1985
M A	MA	MA	ALA.

DO YOU WATCH ANY OF THE FOLLOWING PROGRAMS OR PROGRAMMING TYPES ON REGULAR TV STATIONS?

Y094 - TWILIGHT ZONE

RAW DA	ATA
COLS	LENGTH
0885-0886	2

SAS	DATASET	POSITION
	432	

FREQ	PERCENT	VALUE	MEANING
372	5.8	•	NO RESPONSE
5	.1	A	MULTIPLE RESPONSE ERROR
1200	18.8	1	REGULARLY
1872	29.4	2	SOMETIMES
1455	22.8	3	ONCE OR TWICE
1310	20.6	4	NEVER
160	2.5	8	I DON'T REGULARLY WATCH TV: VALID SKIP
6374	100.0	TOTALS	

LOCATIONS IN 1986 SURVEY

	1 2 5	1,000,00,00	1 4
Α	В	C	D
0153AT	0153AT	0153AT	0126AT
LACCID	ואככוטן	ואכפוטן	Q 120A

1982	1983	1984	1985
NA	NA	NA	NA

173 - IS THERE CABLE TV IN THE HOUSEHOLD WHERE YOU WERE LIVING BEFORE YOU ENTERED THE ARMY?

RAW DATA

COLS	LENGTH	SAS DATASET POSITION
0887-0888	2	433

FREQ	PERCENT	VALUE	MEANING
206	3.2	•	NO RESPONSE
1		Α	MULTIPLE RESPONSE ERROR
122	1.9	L	INVALID SKIP
163	2.6	М	IMPLIED CONTINUATION
3176	49.8	1	YES
2546	39.9	2	NJ - GO TO QUESTION #129
160	2.5	8	I DON'T REGULARLY WATCH TV: VALID SKIP
6374	99.9	TOTALS	

PERCENT TOTAL DOES NOT = 100 DUE TO ROUNDING ERROR.

LOCATIONS IN 1986 SURVEY

Τ	Α	В	С	D
1	Q154	Q154	Q154	Q127

7	1982	1983	1984	1985
	NA	CHN^	CHN^	CHN^

DO YOU WATCH ANY OF THE FOLLOWING PROGRAMS OR PROGRAMMING TYPES ON CABLE ONLY CHANNELS?

×747 - SPORTS PROGRAMMING ON CABLE ONLY CHANNELS

RAW DA	ATA	
COLS	LENGTH	
0889-0890	2	

SAS	DATASET	POSITION
	434	

FREQ	PERCENT	VALUE	MEANING
315	4.9	•	NO RESPONSE
938	14.7	1	REGULARLY TURN ON THE TV TO WATCH IT
1303	20.4	2	SOMETIMES WATCH IT-I WATCH IT IF IT HAPPENS
			TO BE ON WHEN I TURN ON THE TV
550	8.6	3	HAVE WATCHED IT ONCE OR TWICE
562	8.8	4	HAVE NEVER WATCHED IT
160	2.5	8	I DON'T REGULARLY WATCH TV: VALID SKIP
2546	39.9	9	NO CABLE TV IN HOUSEHOLD: VALID SKIP
6374	99.8	TOTALS	

PERCENT TOTAL DOES NOT = 100 DUE TO ROUNDING ERROR.

LOCATIONS IN 1986 SURVEY

	JONI FORD TI	1 1200 0011	V G 1
Α	В	C	D
Q155A	Q155A	Q155A	Q128A

ITEM HISTORY 1983 1984 1982 1985

DO YOU WATCH ANY OF THE FOLLOWING PROGRAMS OR PROGRAMMING TYPES ON CABLE ONLY CHANNELS?

x748 - MOVIES WITHOUT COMMERCIALS ON CABLE ONLY CHANNELS

RAW DA	ATA
	LENGTH
0891-0892	2

SAS	DATASET	POSITION
	435	

FREQ	PERCENT	VALUE	MEANING
286	4.5		NO RESPONSE
1	0.0000	A	MULTIPLE RESPONSE ERROR
1795	28.2	1	REGULARLY TURN ON THE TV TO WATCH IT
1070	16.8	2	SOMETIMES WATCH IT-I WATCH IT IF IT HAPPENS
3.000	NUMBER OF STREET		TO BE ON WHEN I TURN ON THE TV
256	4.0	3	HAVE WATCHED IT ONCE OR TWICE
260	4.1	4	HAVE NEVER WATCHED IT
160	2.5	8	I DON'T REGULARLY WATCH TV: VALID SKIP
2546	39.9	9	NO CABLE TV IN HOUSEHOLD: VALID SKIP
6374	100.0	TOTALS	

LOCATIONS IN 1986 SURVEY	/EY	SURV	36	198	l N	ONS	TΙ	LOCAT	
--------------------------	-----	------	----	-----	-----	-----	----	-------	--

	JUNITURS II	1300 SORVET		
Α	В	С	D	
Q155B	Q155B	Q155B	Q128B	

ITEM HISTORY

•	1982	1983	1984	1985
	NA	NA	NA	NA

DO YOU WATCH ANY OF THE FOLLOWING PROGRAMS OR PROGRAMMING TYPES ON CABLE ONLY CHANNELS?

x749 - MOVIES WITH COMMERCIALS ON CABLE ONLY CHANNELS

RAW DATA
| COLS | LENGTH | 0893-0894 | 2

SAS	DATASET	POS	ITI	ON
	436			

FREQ	PERCENT	VALUE	MEANING
350	5.5		NO RESPONSE
2		A	MULTIPLE RESPONSE ERROR
596	9.4	1	REGULARLY TURN ON THE TV TO WATCH IT
1588	24.9	2	SOMETIMES WATCH IT-I WATCH IT IF IT HAPPENS
	:		TO BE ON WHEN I TURN ON THE TV
604	9.5	3	HAVE WATCHED IT ONCE OR TWICE
528	8.3	4	HAVE NEVER WATCHED IT
160	2.5	8	I DON'T REGULARLY WATCH TV: VALID SKIP
2546	39.9	9	NO CABLE TV IN HOUSEHOLD: VALID SKIP
6374	100.0	TOTALS	

LOCATIONS IN 1986 SURVEY

			1,700 0011121		
Τ	Α	В	C	D	
ľ	Q155C	Q155C	Q155C	Q128C	

| TEM HISTORY | 1982 | 1983 | 1984 | 1985 | NA | NA | NA | NA |

DO YOU WATCH ANY OF THE FOLLOWING PROGRAMS OR PROGRAMMING TYPES ON CABLE ONLY CHANNELS?

X750 - RERUNS OF OLD PROGRAMS ON CABLE ONLY CHANNELS

RAW DA	ATA
COLS	LENGTH
0895-0896	2

SAS	DATASET	POSITION
	437	

FREQ	PERCENT	VALUE	MEANING
345	5.4	•	NO RESPONSE
3		A	MULTIPLE RESPONSE ERROR
638	10.0	1	REGULARLY TURN ON THE TV TO WATCH IT
1373	21.5	2	SOMETIMES WATCH IT-I WATCH IT IF IT HAPPENS
			TO BE ON WHEN I TURN ON THE TV
772	12.1	3	HAVE WATCHED IT ONCE OR TWICE
537	8.4	4	HAVE NEVER WATCHED IT
160	2.5	8	I DON'T REGULARLY WATCH TV: VALID SKIP
2546	39.9	9	NO CABLE TV IN HOUSEHOLD: VALID SKIP
6374	99.8	TOTALS	

PERCENT TOTAL DOES NOT = 100 DUE TO ROUNDING ERROR.

LOCATIONS IN 1986 SURVEY

_		JOHN TONO TI	1 1700 0011	7 1 1
Ĭ	Α	В	С	D
	Q155D	Q155D	Q155D	Q128D

	I I EM M	ISIOKI	
1982	1983	1984	1985
NΔ	NΔ	NΔ	NΔ

DO YOU WATCH ANY OF THE FOLLOWING PROGRAMS OR PROGRAMMING TYPES ON CABLE ONLY CHANNELS?

x751 - MUSIC VIDEOS (NOT INCLUDING MTV) ON CABLE ONLY CHANNELS

RAW DATA

| COLS | LENGTH | 0897-0898 | 2

SAS	DATASET	POSITION
	438	

FREQ	PERCENT	VALUE	MEANING
320	5.0		NO RESPONSE
3		A	MULTIPLE RESPONSE ERROR
936	14.7	1	REGULARLY TURN ON THE TV TO WATCH IT
1202	18.9	2	SOMETIMES WATCH IT-I WATCH IT IF IT HAPPENS
	2 3		TO BE ON WHEN I TURN ON THE TV
660	10.4	3	HAVE WATCHED IT ONCE OR TWICE
547	8.6	4	HAVE NEVER WATCHED IT
160	2.5	8	I DON'T REGULARLY WATCH TV: VALID SKIP
2546	39.9	9	NO CABLE TV IN HOUSEHOLD: VALID SKIP
6374	100.0	TOTALS	

LOCATIONS IN 1986 SURVEY

Α	В	С	D
Q155E	Q155E	Q155E	Q128E

| TEM HISTORY | 1982 | 1983 | 1984 | 1985 | NA | NA | NA | NA |

DO YOU WATCH ANY OF THE FOLLOWING PROGRAMS OR PROGRAMMING TYPES ON CABLE ONLY CHANNELS?

X752 - MTV - ON CABLE ONLY CHANNELS

RAW DA	A I A
COLS	LENGTH
0899-0900	2

SAS	DATASET	POSITION
	439	

FREQ	PERCENT	VALUE	MEANING
310	4.9		NO RESPONSE
5	.1	A	MULTIPLE RESPONSE ERROR
1421	22.3	1	REGULARLY TURN ON THE TV TO WATCH IT
997	15.6	2	SOMETIMES WATCH IT-I WATCH IT IF IT HAPPENS
			TO BE ON WHEN I TURN ON THE TV
430	6.7	3	HAVE WATCHED IT ONCE OR TWICE
505	7.9	4	HAVE NEVER WATCHED IT
160	2.5	8	I DON'T REGULARLY WATCH TV: VALID SKIP
2546	39.9	9	NO CABLE TV IN HOUSEHOLD: VALID SKIP
6374	99.9	TOTALS	

PERCENT TOTAL DOES NOT = 100 DUE TO ROUNDING ERROR.

LOCATIONS IN 1986 SURVEY

Α	В	C	D
Q155F	Q155F	Q155F	Q128F

ITEM HIS	TORY	1
----------	------	---

1982	1983	1984	1985
NA	NA	NA	NA

DO YOU WATCH ANY OF THE FOLLOWING PROGRAMS OR PROGRAMMING TYPES ON CABLE ONLY CHANNELS?

X753 - NEWS ON CABLE ONLY CHANNELS

	RAW DA	ATA
Ī	COLS	LENGTH
i	0901-0902	2

SAS	DATASET	POSITION
	440	

FREQ	PERCENT	VALUE	MEANING
352	5.5		NO RESPONSE
2		A	MULTIPLE RESPONSE ERROR
507	8.0	1	REGULARLY TURN ON THE TV TO WATCH IT
1116	17.5	2	SOMETIMES WATCH IT-I WATCH IT IF IT HAPPENS
	503555	2,657	TO BE ON WHEN I TURN ON THE TV
856	13.4	3	HAVE WATCHED IT ONCE OR TWICE
835	13.1	4	HAVE NEVER WATCHED IT
160	2.5	8	I DON'T REGULARLY WATCH TV: VALID SKIP
2546	39.9	9	NO CABLE TV IN HOUSEHOLD: VALID SKIP
6374	99.9	TOTALS	

PERCENT TOTAL DOES NOT = 100 DUE TO ROUNDING ERROR.

LOCATIONS IN 1986 SURVEY

A B C D

Q155G Q155G Q128G

	LIEW H	ISTORY	
1982	1983	1984	1985
NA	NA	NA	NA

DO YOU WATCH ANY OF THE FOLLOWING PROGRAMS OR PROGRAMMING TYPES ON CABLE ONLY CHANNELS?

x754 - OTHER PROGRAMS ON CABLE ONLY CHANNELS

RAW DA	ATA
COLS	LENGTH
0903-0904	2

SAS	DATASET	POSIT	ION
	441		

FREQ	PERCENT	VALUE	MEANING
348	5.5	•	NO RESPONSE
1		A	MULTIPLE RESPONSE ERROR
824	12.9	1	REGULARLY TURN ON THE TV TO WATCH IT
1572	24.7	2	SOMETIMES WATCH IT-I WATCH IT IF IT HAPPENS
			TO BE ON WHEN I TURN ON THE TV
608	9.5	3	HAVE WATCHED IT ONCE OR TWICE
315	4.9	4	HAVE NEVER WATCHED IT
160	2.5	8	I DON'T REGULARLY WATCH TV: VALID SKIP
2546	39.9	9	NO CABLE TV IN HOUSEHOLD: VALID SKIP
6374	99.9	TOTALS	

PERCENT TOTAL DOES NOT = 100 DUE TO ROUNDING ERROR.

LOCATIONS IN 1986 SURVEY

Α	В	С	D	
Q155H	Q155H	Q155H	Q128H	

T692 - HOW MANY DAYS PER WEEK ON THE AVERAGE DO YOU READ A NEWSPAPER?

RAW DATA

COLS	LENGTH	SAS DATASET POSITION
0905-0906	2	442

FREQ	PERCENT	VALUE	MEANING
154	2.4		NO RESPONSE
17	.3	A	MULTIPLE RESPONSE ERROR
944	14.8	1	I DON'T READ NEWSPAPERS
1179	18.5	2	7 DAYS PER WEEK
401	6.3	3	6 DAYS PER WEEK
623	9.8	4	5 DAYS PER WEEK
566	8.9	5	4 DAYS PER WEEK
769	12.1	6	3 DAYS PER WEEK
728	11.4	7	2 DAYS PER WEEK
517	8.1	8	1 DAY PER WEEK (EXCLUDING SUNDAY)
476	7.5	9	SUNDAY ONLY
6374	100.1	TOTALS	

PERCENT TOTAL DOES NOT = 100 DUE TO ROUNDING ERROR.

LOCATIONS IN 1986 SURVEY

A	В	C	D	
0156	0156	0156	Q129	

-	1982	1983	1984	1985	
	NA	NA	NA	NA	

X693 - HOW MANY HOURS PER WEEK ON THE AVERAGE DO YOU SPEND READING MAGAZINES?

RAW DATA

| COLS | LENGTH | 0907-0908 | 2

SAS	DATASET	POSITION
	443	

FREQ	PERCENT	VALUE	MEANING
144	2.3		NO RESPONSE
3		A	MULTIPLE RESPONSE ERROR
464	7.3	L	INVALID SKIP
23	.4	M	IMPLIED CONTINUATION
2812	44.1	1	2 HOURS OR LESS PER WEEK
1490	23.4	2	3 TO 5 HOURS PER WEEK
462	7.2	3	6 TO 8 HOURS PER WEEK
150	2.4	4	9 TO 12 HOURS PER WEEK
65	1.0	5	13 TO 15 HOURS PER WEEK
59	.9	6	MORE THAN 15 HOURS PER WEEK
702	11.0	7	I DON'T READ MAGAZINES - GO TO QUESTION #132
6374	100.0	TOTALS	

LOCATIONS IN 1986 SURVEY

Α	В	С	D
Q157	Q157	Q157	Q130

| TEM HISTORY | 1982 | 1983 | 1984 | 1985 | NA NA NA NA

DO YOU READ ANY OF THE MAGAZINES IN THE FOLLOWING LIST?

PEOPLE

X534A - I PERSONALLY READ THE MAGAZINE REGULARLY.

RAW DA	ATA
COLS	LENGTH
0909-0910	2

SAS	DATASET	POSITION
	444	

FREQ	PERCENT	VALUE	MEANING
569	8.9	٠	NO RESPONSE
5517	86.6	0	NOT MARKED
288	4.5	1	MARKED
6374	100.0	TOTALS	

	ITEM H	ISTORY	
1982	1983	1984	1985
NA	NA	NA	NA

DO YOU READ ANY OF THE MAGAZINES IN THE FOLLOWING LIST?

PEOPLE

X534B - I OR SOMEONE IN MY IMMEDIATE HOUSEHOLD CURRENTLY HAS A PAID SUBSCRIPTION TO THIS MAGAZINE.

| COLS | LENGTH | | 0911-0912 | 2

SAS	DATASET	POSI	ΤI	ON
	445			

FREQ	PERCENT	VALUE	MEANING
569	8.9	•	NO RESPONSE
5568	87.4	0	NOT MARKED
237	3.7	1	MARKED
6374	100.0	TOTALS	

LOCATIONS IN 1986 SURVEY

T A	В	C	D
Q158A	Q158A	Q158A	Q131A

1	1982	1983	1984	1985
	NA	NA	NA	NA

DO YOU READ ANY OF THE MAGAZINES IN THE FOLLOWING LIST?

PEOPLE .

X534C - I PURCHASED THIS MAGAZINE AT A NEWSSTAND IN THE PAST MONTH.

RAW DATA				
COLS	LENGTH			
913-0914	2			

SAS	DATASET	POSITION
	446	

FREQ	PERCENT	VALUE	MEANING
569	8.9		NO RESPONSE
4815	75.5	0	NOT MARKED
990	15.5	1	MARKED
6374	99.9	TOTALS	

PERCENT TOTAL DOES NOT = 100 DUE TO ROUNDING ERROR.

LOCATIONS IN 1986 SURVEY

Α	В	С	D		
Q158A	Q158A	Q158A	Q131A		

1	1982	1983	1984	1985
	NA	NA	NA	NA

DO YOU READ ANY OF THE MAGAZINES IN THE FOLLOWING LIST?

PEOPLE

X534D - NONE OF THESE APPLY.

RAW DATA

COLS	LENGTH
0915-0	916 2

SAS	DATASET	POSITION
	447	

FREQ	PERCENT	VALUE	MEANING
569	8.9	•	NO RESPONSE
1476	23.2	0	NOT MARKED
4329	67.9	1	MARKED
6374	100.0	TOTALS	

LOCATIONS IN 1986 SURVEY

A	В	С	D
0158A	0158A	0158A	0131A

ITEM HISTORY				
1982	1983	1984	1985	
NA	NA	NA	NA	

DO YOU READ ANY OF THE MAGAZINES IN THE FOLLOWING LIST?

HOT ROD

X535A - I PERSONALLY READ THE MAGAZINE REGULARLY.

RAW DA	ATA
COLS	LENGTH
0917-0918	2

SAS	DATASET	POSITION
	448	

FREQ	PERCENT	VALUE	MEANING
531	8.3	•	NO RESPONSE
5217	81.8	0	NOT MARKED
626	9.8	1	MARKED
6374	99.9	TOTALS	

PERCENT TOTAL DOES NOT = 100 DUE TO ROUNDING ERROR.

LOCATIONS IN 1986 SURVEY

A B		С	D
Q158B	Q158B	Q158B	Q131B

1982	1983	1984	1985
NA	NA	NA	NA

DO YOU READ ANY OF THE MAGAZINES IN THE FOLLOWING LIST?

HOT ROD

X535B - I UR SOMEONE IN MY IMMEDIATE HOUSEHOLD CURRENTLY HAS A PAID SUBSCRIPTION TO THIS MAGAZINE.

	RAW DA	ATA
Ī	COLS	LENGTH
	0919-0920	2

SAS	DATASET	POSITION
	449	

FREQ	PERCENT	VALUE	MEANING
531	8.3	•	NO RESPONSE
5593	87.7	0	NOT MARKED
250	3.9	1	MARKED
6374	99.9	TOTALS	

PERCENT TOTAL DOES NOT = 100 DUE TO ROUNDING ERROR.

LOCATIONS IN 1986 SURVEY

Α	В	С	D
Q158B	Q158B	Q158B	Q131B

1982	1983	1984	1985
NA	NA	NA	NA

DO YOU READ ANY OF THE MAGAZINES IN THE FOLLOWING LIST?

HOT ROD

X535C - I PURCHASED THIS MAGAZINE AT A NEWSSTAND IN THE PAST MONTH.

RAW DATA

| COLS | LENGTH |
| 0921-0922 | 2

SAS	DATASET	POSITION
	450	

FREQ	PERCENT	VALUE	MEANING
531	8.3		NO RESPONSE
4843	76.0	0	NOT MARKED
1000	15.7	11	MARKED
6374	100.0	TOTALS	

LOCATIONS IN 1986 SURVEY

A	В	С	D
Q158B	Q158B	Q158B	Q131B

| TEM HISTORY | 1982 | 1983 | 1984 | 1985 | | NA | NA | NA | NA

DO YOU READ ANY OF THE MAGAZINES IN THE FOLLOWING LIST?

HOT ROD

X535D - NONE OF THESE APPLY.

RAW DA	ATA
COLS	LENGTH
0923-0924	2

SAS	DATASET	POSITION
	451	

FREQ	PERCENT	VALUE	MEANING
531	8.3		NO RESPONSE
1816	28.5	0	NOT MARKED
4027	63.2	1	MARKED
6374	100.0	TOTALS	_

LOCATIONS IN 1986 SURVEY

A	В	С	D		
Q158B	Q158B	Q158B	Q131B		

•	1982	1983	1984	1985	Ī
	NA	NA	NA	NA	l

DO YOU READ ANY OF THE MAGAZINES IN THE FOLLOWING LIST?

SPORTS AFIELD

X536A - I PERSONALLY READ THE MAGAZINE REGULARLY.

RAW DA	ATA
COLS	LENGTH
0925-0926	2

SAS	DATASET	POSITION
	452	

FREQ	PERCENT	VALUE	MEANING
587	9.2		NO RESPONSE
5357	84.0	0	NOT MARKED
430	6.7	1	MARKED
6374	99.9	TOTALS	

PERCENT TOTAL DOES NOT = 100 DUE TO ROUNDING ERROR.

LOCATIONS IN 1986 SURVEY

Α	В	С	D
Q158C	Q158C	Q158C	Q131C

ITEM HISTORY 1982 NA 1983 1984 1985 NA NA

DO YOU READ ANY OF THE MAGAZINES IN THE FOLLOWING LIST?

SPORTS AFIELD

X536B - I OR SOMEONE IN MY IMMEDIATE HOUSEHOLD CURRENTLY HAS A PAID SUBSCRIPTION TO THIS MAGAZINE.

RAW DA	ATA
COLS	LENGTH
0927-0928	2

SAS	DATASET	POSITION
	453	

FREQ	PERCENT	VALUE	MEANING
587	9.2	•	NO RESPONSE
5545	87.0	0	NOT MARKED
242	3.8	1	MARKED
6374	100.0	TOTALS	

LOCATIONS IN 1986 SURVEY

A	В	С	D
Q158C	Q158C	Q158C	Q131C

1982	1983	1984	1985
NA	NA	NA	NA

DO YOU READ ANY OF THE MAGAZINES IN THE FOLLOWING LIST?

SPORTS AFIELD

X536C - I PURCHASED THIS MAGAZINE AT A NEWSSTAND IN THE PAST MONTH.

RAW DATA		
COLS	LENGTH	
0929-0930	2	

SAS	DATASET	POSITION
	454	

FREQ	PERCENT	VALUE	MEANING
587	9.2		NO RESPONSE
5171	81.1	0	NOT MARKED
616	9.7	1	MARKED
6374	100.0	TOTALS	

LOCATIONS IN 1986 SURVEY

Α	В	С	D
Q158C	Q158C	Q158C	Q131C

DO YOU READ ANY OF THE MAGAZINES IN THE FOLLOWING LIST?

SPORTS AFIELD

X536D - NONE OF THESE APPLY.

RAW DA	ATA
COLS	LENGTH
0931-0932	2

SAS	DATASET	POSITION
	455	

FREQ	PERCENT	VALUE	MEANING
587	9.2		NO RESPONSE
1249	19.6	0	NOT MARKED
4538	71.2	1	MARKED
6374	100.0	TOTALS	

LOCATIONS IN 1986 SURVEY

	À	В	C	D
Q	58C	Q158C	Q158C	Q131C

1982	1983	1984	1985
NA	NA	NA	NA

DO YOU READ ANY OF THE MAGAZINES IN THE FOLLOWING LIST?

OMNI

X537A - I PERSONALLY READ THE MAGAZINE REGULARLY.

RAW DATA

COLS	LENGTH	SAS DATASET POSITION
0933-0934	2	456

FREQ	PERCENT	VALUE	MEANING
613	9.6		NO RESPONSE
5605	87.9	0	NOT MARKED
156	2.4	1	MARKED
6374	99.9	TOTALS	

PERCENT TOTAL DOES NOT = 100 DUE TO ROUNDING ERROR.

LOCATIONS IN 1986 SURVEY

Α	В	С	D
Q158D	Q158D	Q158D	Q131D

1982	1983	1984	1985
NA	NA	NA	NA

DO YOU READ ANY OF THE MAGAZINES IN THE FOLLOWING LIST?

OMNI

X537B - I OR SOMEONE IN MY IMMEDIATE HOUSEHOLD CURRENTLY HAS A PAID SUBSCRIPTION TO THIS MAGAZINE.

RAW DATA

COLS	LENGTH
0935-0936	2

SAS	DATASET	POSITION
	457	

FREQ	PERCENT	VALUE	MEANING
613	9.6	•	NO RESPONSE
5643	88.5	0	NOT MARKED
118	1.9	1	MARKED
6374	100.0	TOTALS	

LOCATIONS IN 1986 SURVEY

Α	В	С	D
Q158D	Q158D	Q158D	Q131D

1982	1983	1984	1985
NA	NA	NA	NA

DO YOU READ ANY OF THE MAGAZINES IN THE FOLLOWING LIST?

OMNI

X537C - I PURCHASED THIS MAGAZINE AT A NEWSSTAND IN THE PAST MONTH.

RAW DATA

| COLS | LENGTH |
| 0937-0938 | 2

SAS	DATASET	POSITION
	458	

FREQ	PERCENT	VALUE	MEANING
613	9.6		NO RESPONSE
5267	82.6	0	NOT MARKED
494	7.8	1	MARKED
6374	100.0	TOTALS	

LOCATIONS IN 1986 SURVEY

A	В	C	D
Q158D	Q158D	Q158D	Q131D

1982	1983	1984	1985
NA	NA	NA	NA

DO YOU READ ANY OF THE MAGAZINES IN THE FOLLOWING LIST?

OMNI

X537D - NONE OF THESE APPLY.

RAW DATA
| COLS | LENGTH
| 0939-0940 | 2

FREQ	PERCENT	VALUE	MEANING
613	9.6	•	NO RESPONSE
741	11.6	0	NOT MARKED
5020	78.8		MARKED
6374	100.0	TOTALS	

LOCATIONS IN 1986 SURVEY

Α	В	С	D
0158D	0158D	0158D	01310

1982	1983	1984	1985
NA	NA	NA	NA

DO YOU READ ANY OF THE MAGAZINES IN THE FOLLOWING LIST?

POPULAR MECHANICS

X538A - I PERSONALLY READ THE MAGAZINE REGULARLY.

RAW DATA

COLS	LENGTH
0941-0942	2

SAS	DATASET	POSITION
	460	

FREQ	PERCENT	VALUE	MEANING
609	9.6	•	NO RESPONSE
5399	84.7	0	NOT MARKED
366	5.7	1	MARKED
6374	100.0	TOTALS	

LOCATIONS IN 1986 SURVEY

T A	В	T C	T D	
Q158E	Q158E	Q158E	Q131E	

1982	1983	1984	1985
NA	NA	NA	NA

DO YOU READ ANY OF THE MAGAZINES IN THE FOLLOWING LIST?

POPULAR MECHANICS

X538B - I OR SOMEONE IN MY IMMEDIATE HOUSEHOLD CURRENTLY HAS A PAID SUBSCRIPTION TO THIS MAGAZINE.

RAW DA	ATA
COLS	LENGTH
0943-0944	2

SAS	DATASET	POSITION
	461	

FREQ	PERCENT	VALUE	MEANING
609	9.6		NO RESPONSE
5400	84.7	0	NOT MARKED
365	5.7	1	MARKED
6374	100.0	TOTALS	

LUCATIONS IN 1986 SURVEY

LOCATIONS IN 1300 SCREET						
A	В	C	ן ט			
0158E	0158E	0158E	0131E			

| TEM HISTORY | 1982 | 1983 | 1984 | 1985 | NA | NA | NA | NA |

DO YOU READ ANY OF THE MAGAZINES IN THE FOLLOWING LIST?

POPULAR MECHANICS

X538C - I PURCHASED THIS MAGAZINE AT A NEWSSTAND IN THE PAST MONTH.

RAW DATA

COLS	LENGTH	SAS DATASET POSITION
0945-0946	2	462

FREQ	PERCENT	VALUE	MEANING
609	9.6	•	NO RESPONSE
4980	78.1	0	NOT MARKED
785	12.3	1	MARKED
6374	100.0	TOTALS	

LOCATIONS IN 1986 SURVEY

A	В	С	D
Q158E	Q158E	Q158E	Q131E

1982	1983	1984	1985
NA	NA	NA	NA

DO YOU READ ANY OF THE MAGAZINES IN THE FOLLOWING LIST?

POPULAR MECHANICS

X538D - NONE OF THESE APPLY.

RAW DATA
| COLS | LENGTH
| 0947-0948 | 2

SAS	DATASET	POSITION
	463	

FREQ	PERCENT	VALUE	MEANING
609	9.6	•	NO RESPONSE
1485	23.3	0	NOT MARKED
4280	67.1	1	MARKED
6374	100.0	TOTALS	

LOCATIONS IN 1986 SURVEY

LOCALIGNO IN 1900 DOMITE				
Α	В	С	D	
Q158E	Q158E	Q158E	Q131E	

1982	1983	1984	1985
NA	NA	NA	NA

DO YOU READ ANY OF THE MAGAZINES IN THE FOLLOWING LIST?

EBONY

X539A - I PERSONALLY READ THE MAGAZINE REGULARLY.

RAW DA	ATA
	LENGTH
0949-0950	2

SAS	DATASET	POSITION
	464	

FREQ	PERCENT	VALUE	MEANING
602	9.4	•	NO RESPONSE
5246	82.3	0	NOT MARKED
526	8.3	1	MARKED
6374	100.0	TOTALS	

LOCATIONS IN 1986 SURVEY ITEM HISTORY

		971110110 111	1,700 00111	- '
Ī	A	В	C	D
	Q158F	Q158F	Q158F	Q131F

1982	1983	1984 1985	
NA	NA	NA	NA

DO YOU READ ANY OF THE MAGAZINES IN THE FOLLOWING LIST?

EBONY

X539B - I OR SOMEONE IN MY IMMEDIATE HOUSEHOLD CURRENTLY HAS A PAID SUBSCRIPTION TO THIS MAGAZINE.

RAW DATA

| COLS | LENGTH |
| 0951-0952 | 2

SAS DATASET POSITION 465

FREQ	PERCENT	VALUE	MEANING
602	9.4		NO RESPONSE
5512	86.5	0	NOT MARKED
260	4.1	1	MARKED
6374	100.0	TOTALS	

LOCATIONS IN 1986 SURVEY

		A B C D 0158F 0158F 0158F 0131F		
•	Α	В	С	D
	Q158F	Q158F	Q158F	Q131F

| TEM HISTORY | 1982 | 1983 | 1984 | 1985 | NA NA NA NA

DO YOU READ ANY OF THE MAGAZINES IN THE FOLLOWING LIST?

EBONY

X539C - I PURCHASED THIS MAGAZINE AT A NEWSSTAND IN THE PAST MONTH.

RAW D	ATA
COLS	LENGTH
0953-0954	2

SAS	DATASET	POSITION
	466	

FREQ	PERCENT	VALUE	MEANING
602	9.4		NO RESPONSE
5515	86.5	0	NOT MARKED
257	4.0	1	MARKED
6374	99.9	TOTALS	

PERCENT TOTAL DOES NOT = 100 DUE TO ROUNDING ERROR.

LOCATIONS IN 1986 SURVEY

		, ,,,,,,,,,,,,,,,,,,,,,,,,,,,,,,,,,,,,,	
A	В	С	D
Q158F	Q158F	Q158F	Q131F

1982	1983	1984	1985
NA	NA	NA	NA

DO YOU READ ANY OF THE MAGAZINES IN THE FOLLOWING LIST?

EBONY

X539D - NONE OF THESE APPLY.

RAW DATA

COLS	LENGTH
0955-0956	2

SAS	DATASET	POSI	TION
	467		

FREQ	PERCENT	VALUE	MEANING
602	9.4	•	NO RESPONSE
1004	15.8	0	NOT MARKED
4768	74.8	1	MARKED
6374	100.0	TOTALS	

LOCATIONS IN 1986 SURVEY

		. 700 00	
A	В	С	D
Q158F	Q158F	Q158F	Q131F

1982	1983	1984	1985
NA	NA	NA	NA

DO YOU READ ANY OF THE MAGAZINES IN THE FOLLOWING LIST?

TV GUIDE

X540A - I PERSONALLY READ THE MAGAZINE REGULARLY.

	RAW DA	ATA
1		LENGTH
	0957-0958	2

SAS	DATASET	POSITION
	468	

FREQ	PERCENT	VALUE	MEANING
590	9.3		NO RESPONSE
4842	76.0	0	NOT MARKED
942	14.8	1	MARKED
6374	100.1	TOTALS	

PERCENT TOTAL DOES NOT = 100 DUE TO ROUNDING ERROR.

 | TEM HISTORY | 1982 | 1983 | 1984 | 1985 | | NA | NA | NA | NA

DO YOU READ ANY OF THE MAGAZINES IN THE FOLLOWING LIST?

TV GUIDE

X540B - I OR SOMEONE IN MY IMMEDIATE HOUSEHOLD CURRENTLY HAS A PAID SUBSCRIPTION TO THIS MAGAZINE.

RAW DATA

COLS	LENGTH
0959-0960	2

SAS	DATASET	POSITION
	469	

FREQ	PERCENT	VALUE	MEANING
590	9.3		NO RESPONSE
5127	80.4	0	NOT MARKED
657	10.3	1	MARKED
6374	100.0	TOTALS	

LOCATIONS IN 1986 SURVEY

A	В	С	D
Q158G	Q158G	Q158G	Q131G

1982	1983	1984	1985
NA	NA	NA	NA

DO YOU READ ANY OF THE MAGAZINES IN THE FOLLOWING LIST?

TV GUIDE

X540C - I PURCHASED THIS MAGAZINE AT A NEWSSTAND IN THE PAST MONTH.

RAW DATA

COLS	LENGTH
0961-0962	2

SAS	DATASET	POSITION
	470	

FREQ	PERCENT	VALUE	MEANING
590	9.3		NO RESPONSE
4889	76.7	0	NOT MARKED
895	14.0	1	MARKED
6374	100.0	TOTALS	

LOCATIONS IN 1986 SURVEY

Τ	A	A B C		D
Ι	Q158G	Q158G	Q158G	Q131G

1982	1983	1984	1985
NA	NA	NA	NA

DO YOU READ ANY OF THE MAGAZINES IN THE FOLLOWING LIST?

TV GUIDE

X540D - NONE OF THESE APPLY.

RAW DATA
| COLS | LENGTH |
| 0963-0964 | 2

SA	S DA	TASET	POS	ITI	ON
		471			

FREQ	PERCENT	VALUE	MEANING
590	9.3	•	NO RESPONSE
2408	37.8	0	NOT MARKED
3376	53.0	1	MARKED
6374	100.1	TOTALS	

PERCENT TOTAL DOES NOT = 100 DUE TO ROUNDING ERROR.

LOCATIONS IN 1986 SURVEY

A	В	С	D
Q158G	Q158G	Q158G	Q131G

17EM HISTORY
1982 1983 1984 1985
NA NA NA NA

DO YOU READ ANY OF THE MAGAZINES IN THE FOLLOWING LIST?

MOTOR TREND

X541A - I PERSONALLY READ THE MAGAZINE REGULARLY.

RAW DATA

COLS	LENGTH	SAS DATASET POSITION
0965-0966	2	472

FREQ	PERCENT	VALUE	MEANING
613	9.6		NO RESPONSE
5287	82.9	0	NOT MARKED
474	7.4	1	MARKED
6374	99.9	TOTALS	

PERCENT TOTAL DOES NOT = 100 DUE TO ROUNDING ERROR.

LOCATIONS IN 1986 SURVEY

A B		C	D
Q158H	Q158H	Q158H	Q131H

1	1982	1983	1984	1985
ı	NA	NA	NA	NA

DO YOU READ ANY OF THE MAGAZINES IN THE FOLLOWING LIST?

MOTOR TREND

X541B - I OR SOMEONE IN MY IMMEDIATE HOUSEHOLD CURRENTLY HAS A PAID SUBSCRIPTION TO THIS MAGAZINE.

RAW DA	ATA
COLS	LENGTH
0967-0968	2

SAS	DATASET	POSITION
	473	

FREQ	PERCENT	VALUE	MEANING
613	9.6		NO RESPONSE
5559	87.2	0	NOT MARKED
202	3.2	1	MARKED
6374	100.0	TOTALS	

LOCATIONS IN 1986 SURVEY

_			1,500 00	
Ī	A	В	С	D
	Q158H	Q158H	Q158H	Q131H

		ITEM H	ISTORY	
•	1982	1983	1984	1985
	NA	NA	NA	NA

DO YOU READ ANY OF THE MAGAZINES IN THE FOLLOWING LIST?

MOTOR TREND

X541C - I PURCHASED THIS MAGAZINE AT A NEWSSTAND IN THE PAST MONTH.

RAW DATA

COLS	LENGTH
0969-0970	2

SAS	DATASET	POSITION
	474	0.00

FREQ	PERCENT	VALUE	MEANING
613	9.6		NO RESPONSE
4976	78.1	0	NOT MARKED
785	12.3	1	MARKED
6374	100.0	TOTALS	

LOCATIONS IN 1986 SURVEY ITEM HISTORY

Α	В	С	D
Q158H	Q158H	Q158H	Q131H

1982	1983	1984	1985
NA	NA	NA	NA

DO YOU READ ANY OF THE MAGAZINES IN THE FOLLOWING LIST?

MOTOR TREND

X541D - NONE OF THESE APPLY.

RAW DATA

COLS	LENGTH	SAS DATASET POSITION
0971-0972	2	475

FREQ	PERCENT	VALUE	MEANING
613	9.6		NO RESPONSE
1425	22.4	0	NOT MARKED
4336	68.0	1	MARKED
6374	100.0	TOTALS	

LOCATIONS IN 1986 SURVEY

		1 1300 0011	
A	В	C	D
Q158H	Q158H	Q158H	Q131H

| TEM HISTORY | 1982 | 1983 | 1984 | 1985 | NA | NA | NA | NA |

DO YOU READ ANY OF THE MAGAZINES IN THE FOLLOWING LIST?

SPORTS ILLUSTRATED

X542A - I PERSONALLY READ THE MAGAZINE REGULARLY.

RAW DATA
| COLS | LENGTH | 0973-0974 | 2

SAS	DATASET	POS	ITI	ON
	476			$\overline{}$

FREQ	PERCENT	VALUE	MEANING
564	8.8		NO RESPONSE
4701	73.8	0	NOT MARKED
1109	17.4	1	MARKED
6374	100.0	TOTALS	

LOCATIONS IN 1986 SURVEY

Α	В	С	D
Q1581	Q1581	Q1581	Q1311

1982	1983	1984	1985
NA	NA	NA	NA

DO YOU READ ANY OF THE MAGAZINES IN THE FOLLOWING LIST?

SPORTS ILLUSTRATED

x542B - I OR SOMEONE IN MY IMMEDIATE HOUSEHOLD CURRENTLY HAS A PAID SUBSCRIPTION TO THIS MAGAZINE.

RAW D	ATA
COLS	LENGTH
0975-05	2

SAS	DATASET	POSITION
	477	

FR	EQ	PERCENT	VALUE	MEANING
	564	8.8		NO RESPONSE
5	169	81.1	0	NOT MARKED
	641	10.1	1	MARKED
6	374	100.0	TOTALS	

LOCATIONS IN 1986 SURVEY

Α	В	C	D
Q1581	Q1581	Q1581	Q1311

1982	1983	1984	1985	
NA	NA	NA	NA	

DO YOU READ ANY OF THE MAGAZINES IN THE FOLLOWING LIST?

SPORTS ILLUSTRATED

×542C - I PURCHASED THIS MAGAZINE AT A NEWSSTAND IN THE PAST MONTH.

RAW DA	ATA
COLS	LENGTH
0977-0978	2

SAS	DATASET	POSITION
	478	

FREQ	PERCENT	VALUE	MEANING
564	8.8		NO RESPONSE
4673	73.3	0	NOT MARKED
1137	17.8	1	MARKED
6374	99.9	TOTALS	

PERCENT TOTAL DOES NOT = 100 DUE TO ROUNDING ERROR.

LOCATIONS IN 1986 SURVEY

Α	В	С	D
Q1581	Q1581	Q1581	Q1311

DO YOU READ ANY OF THE MAGAZINES IN THE FOLLOWING LIST?

SPORTS ILLUSTRATED

X542D - NONE OF THESE APPLY.

RAW DATA

COLS LENGTH	SAS DATASET POSITI
0979-0980 2	479

FREQ	PERCENT	VALUE	MEANING
564	8.8		NO RESPONSE
2793	43.8	0	NOT MARKED
3017	47.3	1	MARKED
6374	99.9	TOTALS	

PERCENT TOTAL DOES NOT = 100 DUE TO ROUNDING ERROR.

LOCATIONS IN 1986 SURVEY

2001110110 111 1300 0011121					
	Α	В	С	D	
	Q1581	Q1581	Q1581	Q1311	

1982	1983	1984	1985	
NA	NA	NA	NA	

DO YOU READ ANY OF THE MAGAZINES IN THE FOLLOWING LIST?

MECHANIX ILLUSTRATED

X543A - I PERSONALLY READ THE MAGAZINE REGULARLY.

RAW DATA		
COLS	LENGTH	
0981-0982	2	

SAS	DATASET	POSITION
	480	

FREQ	PERCENT	VALUE	MEANING
655	10.3		NO RESPONSE
5493	86.2	0	NOT MARKED
226	3.5	1	MARKED
6374	100.0	TOTALS	

LOCATIONS IN 1986 SURVEY

A	В	C	D
Q158J	Q158J	Q158J	Q131J

ITEM HISTORY			
1982	1983	1984	1985
NA	NA	NA	NA

DO YOU READ ANY OF THE MAGAZINES IN THE FOLLOWING LIST?

MECHANIX ILLUSTRATED

X543B - 1 OR SOMEONE IN MY IMMEDIATE HOUSEHOLD CURRENTLY HAS A PAID SUBSCRIPTION TO THIS MAGAZINE.

RAW DATA

COLS	LENGTH
0983-0984	2

SAS	DATASET	POSITION
	481	

FREQ	PERCENT	VALUE	MEANING
655	10.3		NO RESPONSE
5528	86.7	0	NOT MARKED
191	3.0]	MARKED
6374	100.0	TOTALS	

LOCATIONS IN 1986 SURVEY

T	A	В	С	D
1	Q158J	Q158J	Q158J	Q131J

1982	1983	1984	1985
NA	NA	NA	NA

DO YOU READ ANY OF THE MAGAZINES IN THE FOLLOWING LIST?

MECHANIX ILLUSTRATED

X543C - I PURCHASED THIS MAGAZINE AT A NEWSSTAND IN THE PAST MONTH.

RAW DATA		
COLS	LENGTH	
0985-0986	2	

15	SAS	DATASET	POSITION
-		482	

FREQ	PERCENT	VALUE	MEANING
655	10.3		NO RESPONSE
5243	82.3	0	NOT MARKED
476	7.5	1	MARKED
6374	100.1	TOTALS	

PERCENT TOTAL DOES NOT = 100 DUE TO ROUNDING ERROR.

LOCATIONS IN 1986 SURVEY

_					
Ī	Α	В	С	D	Ī
	Q158J	Q158J	Q158J	Q131J	١

____ITEM HISTORY

1982	1983	1984	1985
NA	NA	NA	NA

DO YOU READ ANY OF THE MAGAZINES IN THE FOLLOWING LIST?

MECHANIX ILLUSTRATED

X543D - NONE OF THESE APPLY.

RAW DATA

COLS	LENGTH
0987-0988	2

SAS	DATASET	POSITION
	483	

FREQ	PERCENT	VALUE	MEANING
655	10.3		NO RESPONSE
869	13.6	0	NOT MARKED
4850	76.1	1	MARKED
6374	100.0	TOTALS	

LOCATIONS IN 1986 SURVEY

A	В	С	D
Q158J	Q158J	Q158J	Q131J

1982	1983	1984	1985
NA	NA	NA	NA

DO YOU READ ANY OF THE MAGAZINES IN THE FOLLOWING LIST?

TIME

X544A - I PERSONALLY READ THE MAGAZINE REGULARLY.

RAW DATA

COLS | LENGTH

0989-0990 | 2

SAS	DATASET	POSITION
	484	

FREQ	PERCENT	VALUE	MEANING
594	9.3	•	NO RESPONSE
5076	79.6	0	NOT MARKED
704	11.0	1	MARKED
6374	99.9	TOTALS	

PERCENT TOTAL DOES NOT = 100 DUE TO ROUNDING ERROR.

LOCATIONS IN 1986 SURVEY

	20011110110	. 700 00	
A	В	С	D
Q158K	Q158K	Q158K	Q131K

| TEM HISTORY | 1982 | 1983 | 1984 | 1985 | NA | NA | NA | NA |

DO YOU READ ANY OF THE MAGAZINES IN THE FOLLOWING LIST?

TIME

X544B - I OR SOMEONE IN MY IMMEDIATE HOUSEHOLD CURRENTLY HAS A PAID SUBSCRIPTION TO THIS MAGAZINE.

RAW DATA

COLS	LENGTH
0991-0992	2

SAS	DATASET	POSITION
	485	

FREQ	PERCENT	VALUE	MEANING
594	9.3	•	NO RESPONSE
5141	80.7	0	NOT MARKED
639	10.0	1	MARKED
6374	100.0	TOTALS	

LOCATIONS IN 1986 SURVEY

Α	В	C	D
Q158K	Q158K	Q158K	Q131K

	I I EM H	ISTURT	
1982	1983	1984	1985
NA	NA	NA	NA

DO YOU READ ANY OF THE MAGAZINES IN THE FOLLOWING LIST?

TIME

x544C - I PURCHASED THIS MAGAZINE AT A NEWSSTAND IN THE PAST MONTH.

RAW DATA

COLS | LENGTH

0993-0994 | 2

SAS	DATASET	POSITIO
	486	

FREQ	PERCENT	VALUE	MEANING
594	9.3	•	NO RESPONSE
4687	73.5	0	NOT MARKED
1093	17.1	1	MARKED
6374	99.9	TOTALS	

PERCENT TOTAL DOES NOT = 100 DUE TO ROUNDING ERROR.

LOCATIONS IN 1986 SURVEY

Ī	Α	В	С	D	T
1	Q158K	Q158K	Q158K	Q131K	

| TEM HISTORY | 1982 | 1983 | 1984 | 1985 | NA | NA | NA | NA |

DO YOU READ ANY OF THE MAGAZINES IN THE FOLLOWING LIST?

TIME

X544D - NONE OF THESE APPLY.

RAW DATA

	COLS	LENGTH	SAS
09	95-0996	2	

SAS	DATASET	POSITION
	487	

FREQ	PERCENT	VALUE	MEANING
594	9.3		NO RESPONSE
2362	37.1	0	NOT MARKED
3418	53.6	1	MARKED
6374	100.0	TOTALS	

LOCATIONS IN 1986 SURVEY

A	В	С	D
Q158K	Q158K	Q158K	Q131K

		I I EM H	STORY	
٦	1982	1983	1984	1985
	NA	NA	NA	NA

DO YOU READ ANY OF THE MAGAZINES IN THE FOLLOWING LIST?

NEWSWEEK

X545A - I PERSONALLY READ THE MAGAZINE REGULARLY.

RAW D	ATA
COLS	LENGTH
0997-0998	2

SAS	DATASET	POS	ITI	ON
	488			

FREQ	PERCENT	VALUE	MEANING
601	9.4		NO RESPONSE
5256	82.5	0	NOT MARKED
517	8.1	1	MARKED
6374	100.0	TOTALS	

LOCATIONS IN 1986 SURVEY

Α	В	С	D
Q158L	Q158L	Q158L	Q131L

1982	1983	1984	1985
NA	NA	NA	NA

DO YOU READ ANY OF THE MAGAZINES IN THE FOLLOWING LIST?

NEWSWEEK

X545B - I OR SOMEONE IN MY IMMEDIATE HOUSEHOLD CURRENTLY HAS A PAID SUBSCRIPTION TO THIS MAGAZINE.

_	RAW DA	ATA	
		LENGTH	
i	0999-1000	2	

SAS	DATASET	POSITION
	489	

FREQ	PERCENT	VALUE	MEANING
601	9.4		NO RESPONSE
5398	84.7	0	NOT MARKED
375	5.9	1	MARKED
6374	100.0	TOTALS	

LOCATIONS IN 1986 SURVEY

_					
Ī	A	В	С	D	
	Q158L	Q158L	Q158L	Q131L	

| TEM HISTORY | 1982 | 1983 | 1984 | 1985 | NA | NA | NA | NA |

DO YOU READ ANY OF THE MAGAZINES IN THE FOLLOWING LIST?

NEWSWEEK

X545C - I PURCHASED THIS MAGAZINE AT A NEWSSTAND IN THE PAST MONTH.

RAW DATA

COLS | LENGTH
1001-1002 | 2

SAS	DATASET	POSITION
	490	

FREC	Q	PERCENT	VALUE	MEANING
60	01	9.4	•	NO RESPONSE
483	39	75.9	0	NOT MARKED
93	34	14.7	1	MARKED
637	74	100.0	TOTALS	

LOCATIONS IN 1986 SURVEY

A	В	С	D
Q158L	Q158L	Q158L	Q131L

DO YOU READ ANY OF THE MAGAZINES IN THE FOLLOWING LIST?

NEWSWEEK

X545D - NONE OF THESE APPLY.

RAW DATA

| COLS | LENGTH | 1003-1004 | 2

SAS	DATASET	POSITION
	491	

FREQ	PERCENT	VALUE	MEANING
601	9.4		NO RESPONSE
1772	27.8	0	NOT MARKED
4001	62.8	1	MARKED
6374	100.0	TOTALS	

LOCATIONS IN 1986 SURVEY

A	В	C	D
Q158L	Q158L	Q158L	Q131L

| TEM HISTORY | 1982 | 1983 | 1984 | 1985 | NA | NA | NA | NA |

DO YOU READ ANY OF THE MAGAZINES IN THE FOLLOWING LIST?

JET

X546A - I PERSONALLY READ THE MAGAZINE REGULARLY.

	RAW DA	ATA
1	COLS	LENGTH
	1005-1006	2

SAS	DATASET	POSITION
	492	

FREQ	PERCENT	VALUE	MEANING
619	9.7	•	NO RESPONSE
5234	82.1	0	NOT MARKED
521	8.2	1	MARKED
6374	100.0	TOTALS	

LOCATIONS IN 1986 SURVEY

A	В	1 C	T D
Q158M	Q158M	Q158M	Q131M

| TEM HISTORY | 1982 | 1983 | 1984 | 1985 | NA | NA | NA | NA |

DO YOU READ ANY OF THE MAGAZINES IN THE FOLLOWING LIST?

JET

X546B

- ! OR SOMEONE IN MY IMMEDIATE HOUSEHOLD CURRENTLY HAS A PAID SUBSCRIPTION TO THIS MAGAZINE.

	RAW DA	ATA
٦	COLS	LENGTH
	1007-1008	

SAS	DATASET	POSITION
	1.02	

FREQ	PERCENT	VALUE	MEAN I NG
619	9.7		NO RESPONSE
5517	86.6	0	NOT MARKED
238	3.7	1	MARKED
6374	100.0	TOTALS	

LOCATIONS IN 1986 SURVEY

A	В	С	D
Q158M	Q158M	Q158M	Q131M

DO YOU READ ANY OF THE MAGAZINES IN THE FOLLOWING LIST?

JET

X546C - I PURCHASED THIS MAGAZINE AT A NEWSSTAND IN THE PAST MONTH.

RAW DATA

COLS	LENGTH
1009-1010	2

SAS	DATASET	POSITION
	494	

FREQ	PERCENT	VALUE	MEAN I NG
619	9.7	•	NO RESPONSE
5468	85.8	0	NOT MARKED
287	4.5		MARKED
6374	100.0	TOTALS	

LOCATIONS IN 1986 SURVEY

Α	В	C	D
Q158M	Q158M	Q158M	Q131M

| TEM HISTORY | 1982 | 1983 | 1984 | 1985 | NA | NA | NA | NA |

DO YOU READ ANY OF THE MAGAZINES IN THE FOLLOWING LIST?

JET

X546D - NONE OF THESE APPLY.

RAW DATA

COLS	LENGTH	SAS DATASET POSITION
1011-1012	2	495

F	REQ	PERCENT	VALUE	MEANING
	619	9.7	•	NO RESPONSE
	1011	15.9	0	NOT MARKED
	4744	74.4	1	MARKED
_	6374	100.0	TOTALS	

LOCATIONS IN 1986 SURVEY

A	В	С	D
Q158M	Q158M	Q158M	Q131M

1982	1983	1984	1985	
NA	NA	NA	NA	

DO YOU READ ANY OF THE MAGAZINES IN THE FOLLOWING LIST?

CAR & DRIVER

X547A - I PERSONALLY READ THE MAGAZINE REGULARLY.

RAW	DATA
210	LIEN

COLS	LENGTH
1013-1014	2

SAS	DATASET	POSITION
	496	

F	REQ	PERCENT	VALUE	MEANING
	612	9.6	•	NO RESPONSE
	5318	83.4	0	NOT MARKED
	444	7.0	1	MARKED
-	6374	100.0	TOTALS	

LOCATIONS IN 1986 SURVEY

Α	В	С	D			
Q158N	Q158N	Q158N	Q131N			

19	982	1983	1984	1985
N/	A	NA	NA	NA

DO YOU READ ANY OF THE MAGAZINES IN THE FOLLOWING LIST?

CAR & DRIVER

X547B - I OR SOMEONE IN MY IMMEDIATE HOUSEHOLD CURRENTLY HAS A PAID SUBSCRIPTION TO THIS MAGAZINE.

RAW DATA

COLS	LENGTH
1015-1016	2

SAS	DATASET	POSITION
	497	

FREQ	PERCENT	VALUE	MEANING
612	9.6	•	NO RESPONSE
5576	87.5	0	NOT MARKED
186	2.9	1	MARKED
6374	100.0	TOTALS	

LOCATIONS IN 1986 SURVEY

Α	В	C	D
FON	OLEON	DICON	01211
1158N	Q158N	Q158N	Q131

1982	1983	1984	1985
NA	NA	NA	NA

DO YOU READ ANY OF THE MAGAZINES IN THE FOLLOWING LIST?

CAR & DRIVER

X547C - I PURCHASED THIS MAGAZINE AT A NEWSSTAND IN THE PAST MONTH.

RAW D	ATA
COLS	LENGTH
017-1018	

SAS	DATASET	POSITION
	498	

FREQ	PERCENT	VALUE	ME AN I NG
612	9.6		NO RESPONSE
5023	78.8	0	NOT MARKED
739	11.6	1	MARKED
6374	100.0	TOTALS	

LOCATIONS IN 1986 SURVEY

Α	В	ГС	D
Q158N	Q158N	Q158N	Q131N

1982	1983	1984	1985	
NA	NA	NA	NA	

DO YOU READ ANY OF THE MAGAZINES IN THE FOLLOWING LIST?

CAR & DRIVER

X547D - NONE OF THESE APPLY.

RAW DA	ATA
COLS	LENGTH
1019-1020	2

SAS	DATASET	POSITION
	499	

FREQ	PERCENT	VALUE	MEANING
612	9.6		NO RESPONSE
1335	20.9	0	NOT MARKED
4427	69.5	- 1	MARKED
6374	100.0	TOTALS	

LOCATIONS IN 1986 SURVEY

A	В	С	D
Q158N	Q158N	Q158N	Q131N

DO YOU READ ANY OF THE MAGAZINES IN THE FOLLOWING LIST?

SPORT

x548A - I PERSONALLY READ THE MAGAZINE REGULARLY.

RAW DA	ATA
COLS	LENGTH
1021-1022	2

SAS	DATASET	POSITION
	500	

FREQ	PERCENT	VALUE	MEANING
633	9.9	•	NO RESPONSE
5146	80.7	0	NOT MARKED
595	9.3	1	MARKED
6374	99.9	TOTALS	

PERCENT TOTAL DOES NOT = 100 DUE TO ROUNDING ERROR.

LOCATIONS IN 1986 SURVEY

Α	В	С	D
Q1580	Q1580	Q1580	Q1310

	LIEW W	ISTURT	
1982	1983	1984	1985
NA	NA	NA	NA

DO YOU READ ANY OF THE MAGAZINES IN THE FOLLOWING LIST?

SPORT

X548B - I OR SOMEONE IN MY IMMEDIATE HOUSEHOLD CURRENTLY HAS A PAID SUBSCRIPTION TO THIS MAGAZINE.

RAW DATA
| COLS | LENGTH | 1023-1024 | 2

SAS	DATASET	POSITION
	501	

FREQ	PERCENT	VALUE	MEANING
633	9.9		NO RESPONSE
5517	86.6	0	NOT MARKED
224	3.5	11	MARKED
6374	100.0	TOTALS	

LOCATIONS IN 1986 SURVEY

EDUALITORS IN 1900 SORVET				
1	A	В	C	D
	Q1580	Q1580	Q1580	Q1310

	ITEM H	ISTORY		
1982	1983	1984	1985	ľ
NA	NA	NA	NA	ı

DO YOU READ ANY OF THE MAGAZINES IN THE FOLLOWING LIST?

SPORT

X548C - I PURCHASED THIS MAGAZINE AT A NEWSSTAND IN THE PAST MONTH.

RAW D	ATA
COLS	LENGTH
1025-1026	2

SAS	DATASET	POSITION
	502	

FREQ	PERCENT	VALUE	MEANING
633	9.9		NO RESPONSE
5126	80.4	0	NOT MARKED
615	9.6	1	MARKED
6374	99.9	TOTALS	

PERCENT TOTAL DOES NOT = 100 DUE TO ROUNDING ERROR.

LOCATIONS IN 1986 SURVEY

A B C D

Q1580 Q1580 Q1580 Q1310

| TEM HISTORY | 1982 | 1983 | 1984 | 1985 | NA | NA | NA | NA |

DO YOU READ ANY OF THE MAGAZINES IN THE FOLLOWING LIST?

SPORT

X548D - NONE OF THESE APPLY.

RAW DATA

| COLS | LENGTH | 1027-1028 | 2

SAS	DATASET	POSITION
	503	

FREQ	PERCENT	VALUE	MEANING
633	9.9	•	NO RESPONSE
1405	22.0	0	NOT MARKED
4336	68.0	1	MARKED
6374	99.9	TOTALS	

PERCENT TOTAL DOES NOT = 100 DUE TO ROUNDING ERROR.

 17EM HISTORY
1982 1983 1984 1985
NA NA NA NA

DO YOU READ ANY OF THE MAGAZINES IN THE FOLLOWING LIST?

LIFE

X549A - I PERSONALLY READ THE MAGAZINE REGULARLY.

RAW DA	ATA
COLS	LENGTH
29-1030	

SAS	DATASET	POSITION
	504	

FREQ	PERCENT	VALUE	MEANING
633	9.9		NO RESPONSE
5431	85.2	0	NOT MARKED
310	4.9		MARKED
6374	100.0	TOTALS	

LOCATIONS IN 1986 SURVEY

Α	В	С	D
Q158P	Q158P	Q158P	Q131P

1982	1983	1984_	1985
NA	NA	NA	NA

DO YOU READ ANY OF THE MAGAZINES IN THE FOLLOWING LIST?

LIFE

X549B - I OR SOMEONE IN MY IMMEDIATE HOUSEHOLD CURRENTLY HAS A PAID SUBSCRIPTION TO THIS MAGAZINE.

	RAW	D	ATA
	COLS		LENGTH
10	31-103	2	2

SAS	DATASET	POSITION
	505	

FREQ	PERCENT	VALUE	MEANING
633	9.9		NO RESPONSE
5542	86.9	0	NOT MARKED
199	3.1	1	MARKED
6374	99.9	TOTALS	

PERCENT TOTAL DOES NOT = 100 DUE TO ROUND'NG ERROR.

LOCATIONS IN 1986 SURVEY

		, , , , , , , , , , , , , , , , , ,	· - ·
A	В	С	D
Q158P	Q158P	Q158P	Q131P

ITEM HISTORY				
1982	11983	1984	1985	T
NA	NA	NA	NA	l

DO YOU READ ANY OF THE MAGAZINES IN THE FOLLOWING LIST?

LIFE

X549C - I PURCHASED THIS MAGAZINE AT A NEWSSTAND IN THE PAST MONTH.

RAW DATA

COLS | LENGTH | 1033-1034 | 2

SAS DATASET POSITION 506

FREQ	PERCENT	VALUE	MEANING
633	9.9	•	NO RESPONSE
4950	77.7	0	NOT MARKED
791	12.4	1	MARKED
6374	100.0	TOTALS	

LOCATIONS IN 1986 SURVEY

	011110110 11	1 1700 0011	
Α	В	C	D
Q158P	Q158P	Q158P	Q131P

| TEM HISTORY | 1982 | 1983 | 1984 | 1985 | | NA | NA | NA | NA

DO YOU READ ANY OF THE MAGAZINES IN THE FOLLOWING LIST?

LIFE

X549D - NONE OF THESE APPLY.

RAW DATA

COLS	LENGTH
1035-1036	2

SAS	DATASET	POSITION
	507	

FREQ	PERCENT	VALUE	MEANING
633	9.9	•	NO RESPONSE
1279	20.1	0	NOT MARKED
4462	70.0	1	MARKED
6374	100.0	TOTALS	

LOCATIONS IN 1986 SURVEY

Α	В	С	D
0158P	0158P	Q158P	Q131P

	I I EM H	ISTURT		
1982	1983	1984	1985	Ī
NA	NA	NA	NA	l

DO YOU READ ANY OF THE MAGAZINES IN THE FOLLOWING LIST?

FIELD AND STREAM

X550A - I PERSONALLY READ THE MAGAZINE REGULARLY.

RAW DA	ATA
COLS	LENGTH
1037-1038	2

SAS	DATASET	POSITION
	508	

FREQ	PERCENT	VALUE	MEANING
591	9.3		NO RESPONSE
5211	81.8	0	NOT MARKED
572	9.0	1	MARKED
6374	100.1	TOTALS	

PERCENT TOTAL DOES NOT = 100 DUE TO ROUNDING ERROR.

LOCATIONS IN 1986 SURVEY

Α	В	C	D
Q158Q	Q158Q	Q158Q	Q131Q

1982	1983	1984	1985
NA	NA	NA	NA

DO YOU READ ANY OF THE MAGAZINES IN THE FOLLOWING LIST?

FIELD AND STREAM

- I OR SOMEONE IN MY IMMEDIATE HOUSEHOLD CURRENTLY HAS A X550B PAID SUBSCRIPTION TO THIS MAGAZINE.

RAW DATA

COLS	LENGTH	SAS DATASET POSITION
1039-1040	2	509

FREQ	PERCENT	VALUE	MEANING
591	9.3		NO RESPONSE
5329	83.6	0	NOT MARKED
454	7.1	1	MARKED
6374	100.0	TOTALS	

LOCATIONS IN 1986 SURVEY

Α	В	C	D
01580	01580	01580	01310

1982	1983	1984	1985
NA	NA	NA	NA

DO YOU READ ANY OF THE MAGAZINES IN THE FOLLOWING LIST?

FIELD AND STREAM

X550C - I PURCHASED THIS MAGAZINE AT A NEWSSTAND IN THE PAST MONTH.

RAW DA	ATA
COLS	LENGTH
1041-1042	2

SAS	DATASET	POSITION
	510	

FREQ	PERCENT	VALUE	ME AN I NG
591	9.3	•	NO RESPONSE
4979	78.1	0	NOT MARKED
804	12.6	1	MARKED
6374	100.0	TOTALS	

LOCATIONS IN 1986 SURVEY

Α	В	С	D
Q158Q	Q158Q	Q158Q	Q131Q

ITEM HISTORY 1983 1984 1985

DO YOU READ ANY OF THE MAGAZINES IN THE FOLLOWING LIST?

FIELD AND STREAM

X550D - NONE OF THESE APPLY.

RAW DATA

COLS	LENGTH
1043-1044	2

SAS	DATASET	POSITION
	511	

FREQ	PERCENT	VALUE	MEANING
591	9.3		NO RESPONSE
1778	27.9	0	NOT MARKED
4005	62.8	1	MARKED
6374	100.0	TOTALS	

LOCATIONS IN 1986 SURVEY

	2001110110 111 1300 0011121				
Ī	Α	В	С	D	
	Q158Q	01580	01580	01310	

1982	1983	1984	1985
NA	NA	NA	NA

DO YOU READ ANY OF THE MAGAZINES IN THE FOLLOWING LIST?

POPULAR SCIENCE

X551A - I PERSONALLY READ THE MAGAZINE REGULARLY.

RAW DA	ATA
COLS	LENGTH
1045-1046	2

SAS	DATASET	POSITION
	512	

FREQ	PERCENT	VALUE	MEANING
624	9.8		NO RESPONSE
5469	85.8	0	NOT MARKED
281	4.4	1	MARKED
6374	100.0	TOTALS	

LOCATIONS IN 1986 SURVEY

Α	В	C	D
Q158R	Q158R	Q158R	Q131R

| TEM HISTORY | 1982 | 1983 | 1984 | 1985 | | NA | NA | NA | NA

DO YOU READ ANY OF THE MAGAZINES IN THE FOLLOWING LIST?

POPULAR SCIENCE

X551B - I OR SOMEONE IN MY IMMEDIATE HOUSEHOLD CURRENTLY HAS A PAID SUBSCRIPTION TO THIS MAGAZINE.

RAW DATA

COLS	LENGTH
1047-1048	2

SAS	DATASET	POSITION
	513	

FREQ	PERCENT	VALUE	MEANING
624	9.8		NO RESPONSE
5489	86.1	0	NOT MARKED
261	4.1	1	MARKED
6374	100.0	TOTALS	

LOCATIONS IN 1986 SURVEY

Α	В	С	D
Q158R	Q158R	0158R	Q131R

1982	1983	1984	1985
NA	NA	NA	NA

DO YOU READ ANY OF THE MAGAZINES IN THE FOLLOWING LIST?

POPULAR SCIENCE

X551C - I PURCHASED THIS MAGAZINE AT A NEWSSTAND IN THE PAST MONTH.

RAW DA	ATA
COLS	LENGTH
1049-1050	2

SAS	DATASET	POSITION
	514	

FREQ	PERCENT	VALUE	MEANING
624	9.8		NO RESPONSE
5128	80.5	0	NOT MARKED
622	9.8	1	MARKED
6374	100.1	TOTALS	

PERCENT TOTAL DOES NOT = 100 DUE TO ROUNDING ERROR.

LOCATIONS IN 1986 SURVEY

В	C	D
Q158R	Q158R	Q131R
	Q158R	B C Q158R Q158R

DO YOU READ ANY OF THE MAGAZINES IN THE FOLLOWING LIST?

POPULAR SCIENCE

X551D - NONE OF THESE APPLY.

RAW DATA

COLS	LENGTH
1051-1052	2

SAS	DATASET	POSITION
	515	

FREQ	PERCENT	VALUE	MEANING
624	9.8		NO RESPONSE
1129	17.7	0	NOT MARKED
4621	72.5	1	MARKED
6374	100.0	TOTALS	

LOCATIONS IN 1986 SURVEY

Τ	A	В	C	D	
I	Q158R	Q158R	Q158R	Q131R	

1982	1983	1984 1985		
NA	NA	NA	NA	

DO YOU READ ANY OF THE MAGAZINES IN THE FOLLOWING LIST?

READER'S DIGEST

X552A - I PERSONALLY READ THE MAGAZINE REGULARLY.

RAW DATA			
COLS	LENGTH		
1053-1054	2		

SAS	DATASET	POSITION
	516	

FREQ	PERCENT	VALUE	MEANING
625	9.8	•	NO RESPONSE
5298	83.1	0	NOT MARKED
451	7.1	1	MARKED
6374	100.0	TOTALS	

LOCATIONS IN 1986 SURVEY

Α	В	C	D
Q158S	Q158S	Q158S	Q131S

DO YOU READ ANY OF THE MAGAZINES IN THE FOLLOWING LIST?

READER'S DIGEST

X552B - I OR SOMEONE IN MY IMMEDIATE HOUSEHOLD CURRENTLY HAS A PAID SUBSCRIPTION TO THIS MAGAZINE.

RAW DATA

COLS	LENGTH			
1055-1056	2			

SAS	DATASET	POSITION
	517	

FREQ	PERCENT	VALUE	MEANING
625	9.8		NO RESPONSE
5021	78.8	0	NOT MARKED
728	11.4	1	MARKED
6374	100.0	TOTALS	

LOCATIONS IN 1986 SURVEY

_				
1	Α	В	C	D
	Q158S	Q158S	Q158S	Q131S

DO YOU READ ANY OF THE MAGAZINES IN THE FOLLOWING LIST?

READER'S DIGEST

X552C - I PURCHASED THIS MAGAZINE AT A NEWSSTAND IN THE PAST MONTH.

RAW DATA

COLS | LENGTH

1057-1058 | 2

SAS	DATASET	POSITION
	518	

FREQ	PERCENT	VALUE	MEANING
625	9.8	•	NO RESPONSE
5193	81.5	0	NOT MARKED
556	8.7	1	MARKED
6374	100.0	TOTALS	

LOCATIONS IN 1986 SURVEY

A	В	С	D
Q158S	Q158S	Q158S	Q131S

DO YOU READ ANY OF THE MAGAZINES IN THE FOLLOWING LIST?

READER'S DIGEST

X552D - NONE OF THESE APPLY.

RAW DATA

COLS	LENGTH
1059-1060	2

SAS	DATASET	POSITION
	519	

FREQ	PERCENT	VALUE	MEANING	
625	9.8	•	NO RESPONSE	
1656	26.0	0	NOT MARKED	
4093	64.2	1	MARKED	
6374	100.0	TOTALS		

LOCATIONS IN 1986 SURVEY

A	В	С	D
Q158S	Q158S	Q158S	Q131S

		I I EW D	12 LOKI	
	1982	1983	1984	1985
į	NA	NA	NA	NA

DO YOU READ ANY OF THE MAGAZINES IN THE FOLLOWING LIST?

READER'S DIGEST-SPANISH LANGUAGE

X553A - I PERSONALLY READ THE MAGAZINE REGULARLY.

RAW DA	ATA
COLS	LENGTH
1061-1062	2

SAS	DATASET	POSITION
	520	

FREQ	PERCENT	VALUE	MEANING
669	10.5	•	NO RESPONSE
5653	88.7	0	NOT MARKED
52	.8	1	MARKED
6374	100.0	TOTALS	

LOCATIONS IN 1986 SURVEY

Α	В	С	D
Q158T	Q158T	Q158T	Q131T

DO YOU READ ANY OF THE MAGAZINES IN THE FOLLOWING LIST?

READER'S DIGEST-SPANISH LANGUAGE

X553B - I OR SOMEONE IN MY IMMEDIATE HOUSEHOLD CURRENTLY HAS A PAID SUBSCRIPTION TO THIS MAGAZINE.

RAW DATA

COLS	LENGTH	
1063-1064	2	

SAS	DATASET	POSITION
	521	

FREQ	PERCENT	VALUE	MEANING
669	10.5	•	NO RESPONSE
5666	88.9	0	NOT MARKED
39	.6	1_	MARKED
6374	100.0	TOTALS	

LOCATIONS IN 1986 SURVEY

A	В	C	D	
Q158T	Q158T	Q158T	QI3IT	

٦	1982	1983	1984	1985
	NA	NA	NA	NA

DO YOU READ ANY OF THE MAGAZINES IN THE FOLLOWING LIST?

READER'S DIGEST-SPANISH LANGUAGE

X553C - I PURCHASED THIS MAGAZINE AT A NEWSSTAND IN THE PAST MONTH.

RAW DA	ATA
COLS	LENGTH
1065-1066	2

SAS	DATASET	POSITION
	522	

FREQ	PERCENT	VALUE	MEANING
669	10.5		NO RESPONSE
5620	88.2	0	NOT MARKED
85	1.3	1	MARKED
6374	100.0	TOTALS	

LOCATIONS IN 1986 SURVEY ITEM HISTORY

	ECONTIONS IN 1300 CONTEN				
Τ	A	В	С	D	
ľ	Q158T	Q158T	Q158T	Q131T	

1982	1983	1983 1984 198	
NA	NA	NA	NA

DO YOU READ ANY OF THE MAGAZINES IN THE FOLLOWING LIST?

READER'S DIGEST-SPANISH LANGUAGE

X553D - NONE OF THESE APPLY.

RAW DA		
COLS	LENGTH	
1067-1068	2	

SAS	DATASET	POSITION
	523	

FREQ	PERCENT	VALUE	MEANING
669	10.5		NO RESPONSE
170	2.7	0 !	NOT MARKED
5535	86.8	1	MARKED
6374	100.0	TOTALS	

LOCATIONS IN 1986 SURVEY

Α	В	С	D
Q158T	Q158T	Q158T	Q131T

1	1982	1983	1984	1985
	NA	NA	NA	NA

DO YOU READ ANY OF THE MAGAZINES IN THE FOLLOWING LIST?

DISCOVER

X554A - I PERSONALLY READ THE MAGAZINE REGULARLY.

RAW DA	ATA
COLS	LENGT
1069-1070	2

SAS	DATASET	POSITION
	524	

FREQ	PERCENT	VALUE	MEANING
649	10.2	•	NO RESPONSE
5575	87.5	0	NOT MARKED
150	2.4	1	MARKED
6374	100.1	TOTALS	

PERCENT TOTAL DOES NOT = 100 DUE TO ROUNDING ERROR.

LOCATIONS IN 1986 SURVEY

Α	В	С	D
Q158U	Q158U	Q158U	Q131U

1982	1983	1984	1985
NA	NA	NA	NA

DO YOU READ ANY OF THE MAGAZINES IN THE FOLLOWING LIST?

DISCOVER

X554B - I OR SOMEONE IN MY IMMEDIATE HOUSEHOLD CURRENTLY HAS A PAID SUBSCRIPTION TO THIS MAGAZINE.

SAS DATASET POSITION 525

FREQ	PERCENT	VALUE	MEANING
649	10.2		NO RESPONSE
5580	87.5	0	NOT MARKED
145	2.3	1	MARKED
6374	100.0	TOTALS	

LOCATIONS IN 1986 SURVEY

A B C D

Q158U Q158U Q158U Q131U

DO YOU READ ANY OF THE MAGAZINES IN THE FOLLOWING LIST?

DISCOVER

x554C - I PURCHASED THIS MAGAZINE AT A NEWSSTAND IN THE PAST MONTH.

RAW DATA

COLS | LENGTH | 1073-1074 | 2

SAS DATASET POSITION 526

FREQ	PERCENT	VALUE	MEANING
649	10.2		NO RESPONSE
5329	83.6	0	NOT MARKED
396	6.2	1	MARKED
6374	100.0	TOTALS	

LOCATIONS IN 1986 SURVEY

_				
T	A	В	С	D
1	Q158U	Q158U	Q158U	Q131U

1982	1983	1984	1985
NA	NA	NA	NA

DO YOU READ ANY OF THE MAGAZINES IN THE FOLLOWING LIST?

DISCOVER

X554D - NONE OF THESE APPLY.

RAW DATA

COLS LENGTH	SAS DATASET POSITION
1075-1076 2	527

FREQ	PERCENT	VALUE	MEANING
649	10.2	•	NO RESPONSE
671	10.5	0	NOT MARKED
5054	79.3	11_	MARKED
6374	100.0	TOTALS	

LOCATIONS IN 1986 SURVEY

A	В	С	D
Q158U	Q158U	Q158U	Q131U

DO YOU READ ANY OF THE MAGAZINES IN THE FOLLOWING LIST?

NATIONAL GEOGRAPHIC

X555A - I PERSONALLY READ THE MAGAZINE REGULARLY.

RAW DATA

COLS | LENGTH
1077-1078 | 2

SAS	DATASET	POSITION
	528	

FREQ	PERCENT	VALUE	MEANING
625	9.8	•	NO RESPONSE
5349	83.9	0	NOT MARKED
400	6.3	1	MARKED
6374	100.0	TOTALS	

LOCATIONS IN 1986 SURVEY

A	В	С	D	
Q158V	Q158V	Q158V	Q131V	

1982	1983	1984	1985
NA	NA	NA	NA

DO YOU READ ANY OF THE MAGAZINES IN THE FOLLOWING LIST?

NATIONAL GEOGRAPHIC

X555B - I OR SOMEONE IN MY IMMEDIATE HOUSEHOLD CURRENTLY HAS A PAID SUBSCRIPTION TO THIS MAGAZINE.

RAW DA	ATA
COLS	LENGTH
79-1080	2

SAS	DATASET	POSITION
	529	

FREQ	PERCENT	VALUE	MEANING
625	9.8		NO RESPONSE
5227	82.0	0	NOT MARKED
522	8.2	1	MARKED
6374	100.0	TOTALS	

LOCATIONS IN 1986 SURVEY

Τ	A	В	C	D	
ľ	Q158V	Q158V	Q158V	Q131V	

	HEM H	ISTURT	
1982	1983	1984	1985
NA	NA	NA	NA

DO YOU READ ANY OF THE MAGAZINES IN THE FOLLOWING LIST?

NATIONAL GEOGRAPHIC

X555C - I PURCHASED THIS MAGAZINE AT A NEWSSTAND IN THE PAST MONTH.

RAW DA	ATA
COLS	LENGTH
1081-1082	2

SAS	DATASET	POSITION
	530	

FREQ	PERCENT	VALUE	MEANING
625	9.8	•	NO RESPONSE
5154	80.9	0	NOT MARKED
595	9.3	1	MARKED
6374	100.0	TOTALS	

LOCATIONS IN 1986 SURVEY

A	В	C	D
Q158V	Q158V	Q158V	Q131V

1TEM HISTORY 1982 | 1983 | 1984 | 1985

NA

DO YOU READ ANY OF THE MAGAZINES IN THE FOLLOWING LIST?

NATIONAL GEOGRAPHIC

X555D - NONE OF THESE APPLY.

RAW DATA

COLS	LENGTH
1083-1084	2

I	SAS	DATASET	POSITION
I		531	

FREQ	PERCENT	VALUE	MEANING
625	9.8	•	NO RESPONSE
1459	22.9	0	NOT MARKED
4290	67.3	1	MARKED
6374	100.0	TOTALS	

LOCATIONS IN 1986 SURVEY

			,	
1	Α	В	С	D
	Q158V	Q158V	Q158V	Q131V

DO YOU READ ANY OF THE MAGAZINES IN THE FOLLOWING LIST?

ROAD & TRACK

X556A - I PERSONALLY READ THE MAGAZINE REGULARLY.

RAW DATA

COLS	LENGTH	SAS DATASET POSITION
1085-1086	2	532

FREQ	PERCENT	VALUE	MEANING
632	9.9	•	NO RESPONSE
5341	83.8	0	NOT MARKED
401	6.3	1	MARKED
6374	100.0	TOTALS	

LOCATIONS IN 1986 SURVEY

A	В	C	D	
Q158W	Q158W	Q158W	Q131W	

DO YOU READ ANY OF THE MAGAZINES IN THE FOLLOWING LIST?

ROAD & TRACK

X556B - I OR SOMEONE IN MY IMMEDIATE HOUSEHOLD CURRENTLY HAS A PAID SUBSCRIPTION TO THIS MAGAZINE.

RAW DATA

COLS | LENGTH

1087-1088 | 2

SAS DATASET POSITION
533

FREQ	PERCENT	VALUE	MEANING
632	9.9		NO RESPONSE
5592	87.7	0	NOT MARKED
150	2.4	1	MARKED
6374	100.0	TOTALS	

LOCATIONS IN 1986 SURVEY

_			700	
I	Α	В	C	D
	Q158W	Q158W	Q158W	Q131W

DO YOU READ ANY OF THE MAGAZINES IN THE FOLLOWING LIST?

ROAD & TRACK

X556C - I PURCHASED THIS MAGAZINE AT A NEWSSTAND IN THE PAST MONTH.

RAW DATA		
COLS	LENGTH	
1089-1090	2	

SAS	DATASET	POSITION
	534	

FREQ	PERCENT	VALUE	MEANING
632	9.9	•	NO RESPONSE
5130	80.5	0	NGT MARKED
612	9.6	1	MARKED
6374	100.0	TOTALS	

LOCATIONS IN 1986 SURVEY

			<u> </u>
Α	В	С	D
Q158W	Q158W	Q158W	Q131W

DO YOU READ ANY OF THE MAGAZINES IN THE FOLLOWING LIST?

ROAD & TRACK

X556D - NONE OF THESE APPLY.

RAW DATA

COLS	LENGTH	SAS DATASET POSITION
1091-1092	2	535

FREQ	PERCENT	VALUE	MEANING
632	9.9	•	NO RESPONSE
1132	17.8	0	NOT MARKED
4610	72.3	1	MARKED
6374	100.0	TOTALS	

LOCATIONS IN 1986 SURVEY

Α	В	C	D
Q158W	Q158W	Q158W	Q131W

DO YOU READ ANY OF THE MAGAZINES IN THE FOLLOWING LIST?

SPORTING NEWS

X557A - I PERSONALLY READ THE MAGAZINE REGULARLY.

RAW D	ATA
COLS	LENGTH
1093-1094	2

SAS	DATASET	POSITION
	536	

FREQ	PERCENT	VALUE	MEANING
653	10.2	•	NO RESPONSE
5290	83.0	0	NOT MARKED
431	6.8	1	MARKED
6374	100.0	TOTALS	

LOCATIONS IN 1986 SURVEY

A	В	C	D
Q158X	Q158X	Q158X	Q131X

ŧ	Т	E	4	Н	I	2.	T	0	R'	Y	

1982	1983	1984	1985
NA	NA	NA	NA

DO YOU READ ANY OF THE MAGAZINES IN THE FOLLOWING LIST?

SPORTING NEWS

X557B - I OR SOMEONE IN MY IMMEDIATE HOUSEHOLD CURRENTLY HAS A PAID SUBSCRIPTION TO THIS MAGAZINE.

RAW DATA

COLS	LENGTH
1095-1096	2

SAS	DATASET	POSITION
	537	

FREQ	PERCENT	VALUE	MEANING
653	10.2	•	NO RESPONSE
5524	86.7	0	NOT MARKED
197	3.1	1	MARKED
6374	100.0	TOTALS	

LOCATIONS IN 1986 SURVEY

A	В	C	D	
Q158X	Q158X	Q158X	Q131X	

1982	1983	1984	1985
NA	NA	NA	NA

DO YOU READ ANY OF THE MAGAZINES IN THE FOLLOWING LIST?

SPORTING NEWS

- I PURCHASED THIS MAGAZINE AT A NEWSSTAND IN THE PAST X557C MONTH.

RAW DATA COLS LENGTH 1097-1098

SAS	DATASET	POSITION
	538	

FREQ	PERCENT	VALUE	MEANING
653	10.2	•	NO RESPONSE
5180	81.3	0	NOT MARKED
541	8.5	1	MARKED
6374	100.0	TOTALS	- · · · · · · · · · · · · · · · · · · ·

LOCATIONS IN 1986 SURVEY

	EUCATIONS IN 1906 SURVET					
-	Α	В	С	D		
	Q158X	Q158X	Q158X	Q131X		

ITEM HISTORY 1982 1983 1984 1985 NA

DO YOU READ ANY OF THE MAGAZINES IN THE FOLLOWING LIST?

SPORTING NEWS

X557D - NONE OF THESE APPLY.

RAW DATA

COLS	LENGTH	SAS DATASET POSITION
1099-1100	2	539

FREQ	PERCENT	VALUE	MEANING
653	10.2	•	NO RESPONSE
1145	18.0	0	NOT MARKED
4576	71.8	1	MARKED
6374	100.0	TOTALS	

LOCATIONS IN 1986 SURVEY

Α	В	С	D	
Q158X	Q158X	Q158X	Q131X	

1982	1983	1984	1985
NA	NA	NA	NA

DO YOU READ ANY OF THE MAGAZINES IN THE FOLLOWING LIST?

ROLLING STONE

X558A - I PERSONALLY READ THE MAGAZINE REGULARLY.

RAW	DATA

COLS	LENGTH	SAS DATASET POSITION
1101-1102	2	540

FREQ	PERCENT	VALUE	MEANING
617	9.7		NO RESPONSE
5347	83.9	0	NOT MARKED
410	6.4	1	MARKED
6374	100.0	TOTALS	

LOCATIONS IN 1986 SURVEY

Α	В	C	D
Q158Y	Q158Y	Q158Y	Q131Y

	ITEM H	ISTORY	
1982	1983	1984	1985
NA	NA	NA	NA

DO YOU READ ANY OF THE MAGAZINES IN THE FOLLOWING LIST?

ROLLING STONE

X558B - I OR SOMEONE IN MY IMMEDIATE HOUSEHOLD CURRENTLY HAS A PAID SUBSCRIPTION TO THIS MAGAZINE.

RAW DA	ATA
COLS	LENGTH
1103-1104	2

SAS	DATASET	POSITION
	541	

FREQ	PERCENT	VALUE	MEANING
617	9.7	•	NO RESPONSE
5530	86.8	0	NOT MARKED
227	3.6	1	MARKED
6374	100.1	TOTALS	

PERCENT TOTAL DOES NOT = 100 DUE TO ROUNDING ERROR.

LOCATIONS IN 1986 SURVEY

				' - '	
1	Α	В	С	D	ľ
	Q158Y	Q158Y	Q158Y	Q131Y	l

•	1982	1983	1984	1985	
	NA	NA	NA	NA	

DO YOU READ ANY OF THE MAGAZINES IN THE FOLLOWING LIST?

ROLLING STONE

X558C - I PURCHASED THIS MAGAZINE AT A NEWSSTAND IN THE PAST MONTH.

RAW DATA
| COLS | LENGTH | 1105-1106 | 2

SAS	DATASET	POSITION
	542	

F	REQ	PERCENT	VALUE	MEANING
_	617	9.7	•	NO RESPONSE
	5013	78.6	0	NOT MARKED
	744	11.7	L.	MARKED
	6374	100.0	TOTALS	

LOCATIONS IN 1986 SURVEY

Α .	В	С	D
Q158Y	Q158Y	Q158Y	Q131Y

DO YOU READ ANY OF THE MAGAZINES IN THE FOLLOWING LIST?

ROLLING STONE

X558D - NONE OF THESE APPLY.

RAW DATA COLS LENGTH 1107-1108

SAS	DATASET	POSITION
	543	

F	REQ	PERCENT	VALUE	MEANING
-	617	9.7	•	NO RESPONSE
	1345	21.1	0	NOT MARKED
	4412	69.2	1	MARKED
_	6374	100.0	TOTALS	

LOCATIONS IN 1986 SURVEY

EUCKITONS IN 1300 SORVET							
1	Α	В	C	D			
	Q158Y	Q158Y	Q158Y	Q131Y			

	I I EM H	ISTURY		
1982	1983	1984	1985	Ī
NA	NA	NA	NA	

DO YOU READ ANY OF THE MAGAZINES IN THE FOLLOWING LIST?

US

X559A - I PERSONALLY READ THE MAGAZINE REGULARLY.

RAW D	ATA
COLS	LENGTH
1109-1110	

SAS	DATASET	POSITION
	544	

FREQ	PERCENT	VALUE	MEANING
661	10.4		NO RESPONSE
5586	87.6	0	NOT MARKED
127	2.0	1	MARKED
6374	100.0	TOTALS	

LOCATIONS IN 1986 SURVEY

Α	В	С	D	
Q158Z	Q158Z	Q158Z	Q131Z	

	I I EW L	ISIUKI	
1982	1983	1984	1985
NA	NA	NA	NA

DO YOU READ ANY OF THE MAGAZINES IN THE FOLLOWING LIST?

US

X559B - I OR SOMEONE IN MY IMMEDIATE HOUSEHOLD CURRENTLY HAS A PAID SUBSCRIPTION TO THIS MAGAZINE.

RAW DATA COLS LENGTH 1111-1112

SAS	DATASET	POSITION
	545	

FREQ	PERCENT	VALUE	MEANING
661	10.4		NO RESPONSE
5591	87.7	0	NOT MARKED
122	1.9	1	MARKED
6374	100.0	TOTALS	

	EUCATIONS IN 1906 SURVET						
1	Α	В	С	D			
	Q158Z	Q158Z	Q158Z	Q131Z			

ı		ITEM H	ISTORY	
	1982	1983	1984	1985
	NA	NA	NA	NA

DO YOU READ ANY OF THE MAGAZINES IN THE FOLLOWING LIST?

US

X559C - I PURCHASED THIS MAGAZINE AT A NEWSSTAND IN THE PAST MONTH.

RAW DATA		
COLS	LENGTH	
12-1111	2	

SAS	DATASET	POSITION
	546	

FREQ	PERCENT	VALUE	MEANING
661	10.4		NO RESPONSE
5398	84.7	0	NOT MARKED
315	4.9	11	MARKED
6374	100.0	TOTALS	

LOCATIONS IN 1986 SURVEY

T A	В	C	T D
Q158Z	Q158Z	Q158Z	Q131Z

DO YOU READ ANY OF THE MAGAZINES IN THE FOLLOWING LIST?

US

X559D - NONE OF THESE APPLY.

RAW DATA COLS LENGTH 1115-1116

SAS	DATASET	POSITION
	547	

FREQ	PERCENT	VALUE	MEANING
661	10.4		NO RESPONSE
550	8.6	0	NOT MARKED
5163	81.0	1	MARKED
6374	100.0	TOTALS	

LOCATIONS IN 1986 SURVEY

A	В	C	D
Q158Z	Q158Z	Q158Z	Q131Z

ITEM HISTORY 1983 1984 1982 1985 NA

NA

NA

DO YOU READ ANY OF THE MAGAZINES IN THE FOLLOWING LIST?

CAR CRAFT

X560A - I PERSONALLY READ THE MAGAZINE REGULARLY.

	RAW DA	ATA
-	COLS	LENGTH
	1117-1118	2

SAS	DATASET	POSITION
	548	

FREQ	PERCENT	VALUE	MEANING
633	9.9	•	NO RESPONSE
5335	83.7	0	NOT MARKED
406	6.4	1	MARKED
6374	100.0	TOTALS	

LOCATIONS IN 1986 SURVEY

Α	В	С	D
Q158AA	Q158AA	Q158AA	Q131AA

1982	1983	1984	1985
NA	NA	NA	NA

DO YOU READ ANY OF THE MAGAZINES IN THE FOLLOWING LIST?

CAR CRAFT

X560B - I OR SOMEONE IN MY IMMEDIATE HOUSEHOLD CURRENTLY HAS A PAID SUBSCRIPTION TO THIS MAGAZINE.

RAW DATA

COLS	LENGTH	SAS DATASET POSITI	ON
1119-1120	2	549	

FREQ	PERCENT	VALUE	MEANING
633	9.9		NO RESPONSE
5591	87.7	0	NOT MARKED
150	2.4	1	MARKED
6374	100.0	TOTALS	

LOCATIONS N 1986 SURVEY

A B C D

Q158AA Q158AA Q158AA Q131AA

DO YOU READ ANY OF THE MAGAZINES IN THE FOLLOWING LIST?

CAR CRAFT

X560C - I PURCHASED THIS MAGAZINE AT A NEWSSTAND IN THE PAST MONTH.

SAS	DATASET	POSITION
	550	

FREQ	PERCENT	VALUE	MEANING
633	9.9		NO RESPONSE
5221	81.9	0	NOT MARKED
520	8.2	1	MARKED
6374	100.0	TOTALS	

LOCATIONS IN 1986 SURVEY

A	1 0	1 500 3011	1 6	
A	A B		U	
Q158AA	Q158AA	0158AA	Q131AA	

DO YOU READ ANY OF THE MAGAZINES IN THE FOLLOWING LIST?

CAR CRAFT

X560D - NONE OF THESE APPLY.

RAW DATA

COLS | LENGTH

1123-1124 | 2

SAS	DATASET	POSITION
	551	

FREQ	PERCENT	VALUE	MEANING
633	9.9		NO RESPONSE
1043	16.4	0	NOT MARKED
4698	73.7	1	MARKED
6374	100.0	TOTALS	

LOCATIONS IN 1986 SURVEY

Α	В	C	D 0131AA
0158AA	0158AA	Q158AA	

DO YOU READ ANY OF THE MAGAZINES IN THE FOLLOWING LIST?

SCIENCE DIGEST

X561A - I PERSONALLY READ THE MAGAZINE REGULARLY.

RAW DA	ATA
COLS	LENGTH
1125-1126	2

SAS	DATASET	POSITION
	552	

FREQ	PERCENT	VALUE	MEANING
653	10.2	•	NO RESPONSE
5574	87.4	0	NOT MARKED
147	2.3	1	MARKED
6374	99.9	TOTALS	

PERCENT TOTAL DOES NOT = 100 DUE TO ROUNDING ERROR.

Ī	Ā	В	C	D
	Q158AB	Q158AB	Q158AB	Q131AB

	ITEM H	ISTORY	
1982	1983	1984	1985
NA	NA	NA	INA

DO YOU READ ANY OF THE MAGAZINES IN THE FOLLOWING LIST?

SCIENCE DIGEST

X561B - I OR SOMEONE IN MY IMMEDIATE HOUSEHOLD CURRENTLY HAS A PAID SUBSCRIPTION TO THIS MAGAZINE.

RAW DATA

COLS LENGTH

1127-1128 2

SAS DATASET POSITION 553

FREQ	PERCENT	VALUE	MEANING
653	10.2		NO RESPONSE
5615	88.1	0	NOT MARKED
106	1.7	1	MARKED
6374	100.0	TOTALS	

LOCATIONS IN 1986 SURVEY

Α	В	C	D
Q158AB	Q158AB	Q158AB	Q131AB

DO YOU READ ANY OF THE MAGAZINES IN THE FOLLOWING LIST?

SCIENCE DIGEST

X561C - I PURCHASED THIS MAGAZINE AT A NEWSSTAND IN THE PAST MONTH.

RAW DA	ATA
COLS	LENGTH
1129-1130	2

SAS	DATASET	POSITION
	551	

FREQ	PERCENT	VALUE	MEANING
653	10.2	•	NO RESPONSE
5366	84.2	0	NOT MARKED
355	5.6	1	MARKED
6374	100.0	TOTALS	

LOCATIONS IN 1986 SURVEY

Α	В	С	D
Q158AB	Q158AB	Q158AB	Q131AB

| TEM HISTORY | 1982 | 1983 | 1984 | 1985 | NA | NA | NA | NA |

DO YOU READ ANY OF THE MAGAZINES IN THE FOLLOWING LIST?

SCIENCE DIGEST

X561D - NONE OF THESE APPLY.

RAW DATA

COLS LENGTH	SAS DATASET POSITION
1131-1132 2	555

FREQ	PERCENT	VALUE	MEANING
653	10.2		NO RESPONSE
591	9.3	0	NOT MARKED
5130	80.5	1	MARKED
6374	100.0	TOTALS	

LOCATIONS IN 1986 SURVEY

•	Α	В	С	D	
	Q158AB	Q158AB	Q158AB	Q131AB	

| TEM HISTORY | 1982 | 1983 | 1984 | 1985 | | NA | NA | NA

DO YOU READ ANY OF THE MAGAZINES IN THE FOLLOWING LIST?

INSIDE SPORTS

x562A - I PERSONALLY READ THE MAGAZINE REGULARLY.

RAW DA	ATA
COLS	LENGTH
1133-1134	2

SAS	DATASET	POSITION
	556	

FREQ	PERCENT	VALUE	MEANING
670	10.5	•	NO RESPONSE
5328	83.6	0	NOT MARKED
376	5.9	1	MARKED
6374	100.0	TOTALS	

LOCATIONS IN 1986 SURVEY

A	В	С	D
Q158AC	Q158AC	Q158AC	Q131AC

1982	1983	1984	1985
NA	NA	NA	NA

DO YOU READ ANY OF THE MAGAZINES IN THE FOLLOWING LIST?

INSIDE SPORTS

X562B - I OR SOMEONE IN MY IMMEDIATE HOUSEHOLD CURRENTLY HAS A PAID SUBSCRIPTION TO THIS MAGAZINE.

RAW DATA

| COLS | LENGTH
| 1135-1136 | 2

SAS	DATASET	POSITION
	557	

FREQ	PERCENT	VALUE	MEANING
670	10.5	•	NO RESPONSE
5540	86.9	0	NOT MARKED
164	2.6	1	MARKED
6374	100.0	TOTALS	

LOCATIONS IN 1986 SURVEY

A B		CD	
Q158AC	Q158AC	Q158AC	Q131AC

T	1982	1983	1984	1985
l	NA	NA	NA	NA

DO YOU READ ANY OF THE MAGAZINES IN THE FOLLOWING LIST?

INSIDE SPORTS

X562C - I PURCHASED THIS MAGAZINE AT A NEWSSTAND IN THE PAST MONTH.

	RAW DA	ATA
٦	COLS	LENGTH
	1137-1138	2

SAS	DATASET	POSITION
	558	

FREQ	PERCENT	VALUE	MEANING
670	10.5		NO RESPONSE
5200	81.6	0	NOT MARKED
504	7.9	1	MARKED
6374	100.0	TOTALS	

T	Α	В	C	D
	Q158AC	Q158AC	Q158AC	Q131AC

	I LEW H	ISTORY	
1982	1983	1984	1985
NA	NA	NA	NA

DO YOU READ ANY OF THE MAGAZINES IN THE FOLLOWING LIST?

INSIDE SPORTS

X562D - NONE OF THESE APPLY.

RAW DATA

	11/11/1	1111
Τ	COLS	LENGTH
	1139-1140	2

SAS	DATASET	POSITION
1.7	559	

FREQ	PERCENT	VALUE	MEANING
670	10.5		NO RESPONSE
1026	16.1	0	NOT MARKED
4678	73.4	1	MARKED
6374	100.0	TOTALS	

LOCATIONS IN 1986 SURVEY

A	В	C	D		
Q158AC	Q158AC	Q158AC	Q131AC		

17EM HISTORY 1982 1983 1984 1985 NA NA NA NA

DO YOU READ ANY OF THE MAGAZINES IN THE FOLLOWING LIST?

SCIENCE '86 OR SCIENCE '87

X563A - I PERSONALLY READ THE MAGAZINE REGULARLY.

RAW	DATA

COLS LENGTH	SAS DATASET POSITION
1141-1142 2	560

FREQ	PERCENT	VALUE	MEANING
647	10.2		NO RESPONSE
5601	87.9	0	NOT MARKED
126	2.0	1	MARKED
6374	100.1	TOTALS	

PERCENT TOTAL DOES NOT = 100 DUE TO ROUNDING ERROR.

LOCATIONS IN 1986 SURVEY

A	В	С	D	
Q158AD	Q158AD	Q158AD	Q131AD	

1	1982	1983	1984	1985
	NA	NA	NA	NA

DO YOU READ ANY OF THE MAGAZINES IN THE FOLLOWING LIST?

SCIENCE '86 OR SCIENCE '87

X563B - I OR SOMEONE IN MY IMMEDIATE HOUSEHOLD CURRENTLY HAS A PAID SUBSCRIPTION TO THIS MAGAZINE.

RAW	DATA

	111111	
I	COLS	LENGTH
1	143-1144	2

SAS	DATASET	POSITION
	561	

FREQ	PERCENT	VALUE	MEANING
647	10.2		NO RESPONSE
5632	88.4	0	NOT MARKED
95	1.5	1	MARKED
6374	100.1	TOTALS	

PERCENT TOTAL DOES NOT = 100 DUE TO ROUNDING ERROR.

LOCATIONS IN 1986 SURVEY

A	В	С	D
Q158AD	Q158AD	Q158AD	Q131AD

1982	1983	1984	1985
NA	NA	NA	NA

DO YOU READ ANY OF THE MAGAZINES IN THE FOLLOWING LIST?

SCIENCE '86 OR SCIENCE '87

x563C - I PURCHASED THIS MAGAZINE AT A NEWSSTAND IN THE PAST MONTH.

DALL	DAT	FA
KAM	UA	. ~

COLS	LENGTH	SAS DATASET POSITION
1145-1146	2	562

FREQ	PERCENT	VALUE	MEANING
647	10.2		NO RESPONSE
5486	86.1	0	NOT MARKED
241	3.8	1	MARKED
6374	100.1	TOTALS	

PERCENT TOTAL DOES NOT = 100 DUE TO ROUNDING ERROR.

LOCATIONS IN 1986 SURVEY

Α	В	C	D
Q158AD	Q158AD	Q158AD	Q131AD

1982	1983	1984	1985
NA	NA	NA	ŇA

DO YOU READ ANY OF THE MAGAZINES IN THE FOLLOWING LIST?

SCIENCE '86 OR SCIENCE '87

X563D - NONE OF THESE APPLY.

RAW DATA

COLS | LENGTH

1:47-1148 | 2

SAS	DATASET	POSITION
	563	

FREQ	PERCENT	VALUE	MEANING
647	10.2		NO RESPONSE
443	7.0	0	NOT MARKED
5284	82.9	1	MARKED
6374	100.1	TOTALS	

PERCENT TOTAL DOES NOT = 100 DUE TO ROUNDING ERROR.

LOCATIONS IN 1986 SURVEY

A B		CD	
Q158AD	Q158AD	Q158AD	Q131AD

1982	1983	1984	1985
NA	NA	NA	NA

DO YOU READ ANY OF THE MAGAZINES IN THE FOLLOWING LIST?

GAMES

X564A - I PERSONALLY READ THE MAGAZINE REGULARLY.

RAW DA	ATA
COLS	LENGTH
1149-1150	2

SAS	DATASET	POSITION
	564	

FREQ	PERCENT	VALUE	MEANING
693	10.9		NO RESPONSE
5487	86.1	0	NOT MARKED
194	3.0	1	MARKED
6374	100.0	TOTALS	

A	В	C	D
Q158AE	Q158AE	Q158AE	Q131AE

ITEM HISTORY					
1982	1983	1984	1985		
NA	NA	NA	NA		

DO YOU READ ANY OF THE MAGAZINES IN THE FOLLOWING LIST?

GAMES

X564B - I OR SOMEONE IN MY IMMEDIATE HOUSEHOLD CURRENTLY HAS A PAID SUBSCRIPTION TO THIS MAGAZINE.

RAW DATA

COLS	LENGTH
1151-1152	2

SAS	DATASET	POSI	TI	ON
	565			

FREQ	PERCENT	VALUE	MEANING
693	10.9		NO RESPONSE
5558	87.2	0	NOT MARKED
123	1.9	11	MARKED
6374	100.0	TOTALS	

LOCATIONS IN 1986 SURVEY

A	В	С	D
Q158AE	Q158AE	Q158AE	Q131AE

1982	1983	1984	1985
NA	NA	NA	NA

DO YOU READ ANY OF THE MAGAZINES IN THE FOLLOWING LIST?

GAMES

X564C - I PURCHASED THIS MAGAZINE AT A NEWSSTAND IN THE PAST MONTH.

RAW DATA

COLS | LENGTH

1153-1154 | 2

SAS	DATASET	POSITION
	566	

FREQ	PERCENT	VALUE	MEANING
693	10.9	•	NO RESPONSE
5339	83.8	0	NOT MARKED
342	5.4	1	MARKED
6374	100.1	TOTALS	

PERCENT TOTAL DOES NOT = 100 DUE TO ROUNDING ERROR.

LOCATIONS IN 1986 SURVEY

A	В	C	D
Q158AE	Q158AE	Q158AE	Q131AE

1982	1983	1984	1985
NA	NA	NA	NA

DO YOU READ ANY OF THE MAGAZINES IN THE FOLLOWING LIST?

GAMES

X564D - NONE OF THESE APPLY.

RAW DATA

T	COLS	LENGTH	SAS
Ţ	1155-1156	2	

SAS	DATASET	POSITION
	567	

FREQ	PERCENT	VALUE	MEANING
693	10.9		NO RESPONSE
642	10.1	0	NOT MARKED
5039	79.1	1	MARKED
6374	100.1	TOTALS	

PERCENT TOTAL DOES NOT = 100 DUE TO ROUNDING ERROR.

LOCATIONS IN 1986 SURVEY

A B		C	D	
Q158AE	Q158AE	Q158AE	Q131AE	

1982	1983	1984	1985
NA	NA	INA	NA

DO YOU READ ANY OF THE MAGAZINES IN THE FOLLOWING LIST?

U.S. NEWS AND WORLD REPORT

X565A - I PERSONALLY READ THE MAGAZINE REGULARLY.

RAW	DATA
COLS	LENG

COLS	LENGTH	SAS DATASET POSITION
1157-1158	2	568

FREQ	PERCENT	VALUE	MEANING
65	1 10.2		NO RESPONSE
541	1 84.9	0	NOT MARKED
31	2 4.9	1	MARKED
637	4 100.0	TOTALS	

LOCATIONS IN 1986 SURVEY

Α	В	С	D
Q158AF	Q158AF	Q158AF	Q131AF

1982	1983	1984	1985
NA	NA	NA	NA

DO YOU READ ANY OF THE MAGAZINES IN THE FOLLOWING LIST?

U.S. NEWS AND WORLD REPORT

X565B - I OR SOMEONE IN MY IMMEDIATE HOUSEHOLD CURRENTLY HAS A PAID SUBSCRIPTION TO THIS MAGAZINE.

	RAW D	ATA
T	COLS	LENGTH
١	1159-1160	2

SAS	DATASET	POSITION
	569	

FREQ	PERCENT	VALUE	MEANING
651	10.2		NO RESPONSE
5483	86.0	0	NOT MARKED
240	3.8	1	MARKED
6374	100.0	TOTALS	

_				
	A	В	С	D
_	Q158AF	Q158AF	Q158AF	Q131AF

		IIEM H	ISTURT	
1	1982	1983	1984	1985
	NA	NA	NA	NA

DO YOU READ ANY OF THE MAGAZINES IN THE FOLLOWING LIST?

U.S. NEWS AND WORLD REPORT

X565C - I PURCHASED THIS MAGAZINE AT A NEWSSTAND IN THE PAST MONTH.

RAW [DATA
COLS	LENGTH
1161-1162	2 2

SAS	DATASET	POSITION
	570	

ı	REQ	PERCENT	VALUE	MEANING
	651	10.2	•	NO RESPONSE
	5168	81.1	0	NOT MARKED
	555	8.7	1	MARKED
	6374	100.0	TOTALS	

LOCATIONS IN 1986 SURVEY

	6	T 6	1 6	
A	A B		U	
0158AF	0158AF	0158AF	0131AF	

| TEM HISTORY | 1982 | 1983 | 1984 | 1985 | NA | NA | NA | NA |

DO YOU READ ANY OF THE MAGAZINES IN THE FOLLOWING LIST?

U.S. NEWS AND WORLD REPORT

X565D - NONE OF THESE APPLY.

RAW DA	ATA
COLS	LENGTH
1163-1164	2

SAS	DATASET	POSITION
	571	

FREQ	PERCENT	VALUE	MEANING
651	10.2		NO RESPONSE
1074	16.8	0	NOT MARKED
4649	72.9		MARKED
6374	99.9	TOTALS	

PERCENT TOTAL DOES NOT = 100 DUE TO ROUNDING ERROR.

LOCATIONS IN 1986 SURVEY

A	В	С	D	
Q158AF	Q158AF	Q158AF	Q131AF	

1982	1983	1984	1985	
NA	NA	NA	NA	

DO YOU READ ANY OF THE MAGAZINES IN THE FOLLOWING LIST?

OUTDOOR LIFE

X694A - I PERSONALLY READ THE MAGAZINE REGULARLY.

RAW DATA

COLS	LENGTH	SAS DATASET POSITION
1165-1166	2	572

FREQ	PERCENT	VALUE	MEANING
414	6.5		NO RESPONSE
4387	68.8	0	NOT MARKED
1573	24.7	1	MARKED
6374	100.0	TOTALS	

LOCATIONS IN 1986 SURVEY ITEM HISTORY

A	В	С	D
Q158AG	Q158AG	Q158AG	Q131AG

1982	1983	1984	1985	
NA	NA	NA	NA	

DO YOU READ ANY OF THE MAGAZINES IN THE FOLLOWING LIST?

OUTDOOR LIFE

x694B - I OR SOMEONE IN MY IMMEDIATE HOUSEHOLD CURRENTLY HAS A PAID SUBSCRIPTION TO THIS MAGAZINE.

RAW DATA

| COLS | LENGTH | | 1167-1168 | 2

SAS DATASL JSITION 573

FREQ	PERCENT	VALUE	MEANING
414	6.5		NO RESPONSE
5602	87.9	0	NOT MARKED
358	5.6	1	MARKED
6374	100.0	TOTALS	

LOCATIONS IN 1986 SURVEY

200001000000000000000000000000000000000					
A	В	С	D		
Q158AG	Q158AG	Q158AG	Q131AG		

| TEM HISTORY | 1982 | 1983 | 1984 | 1985 | NA | NA | NA | NA |

DO YOU READ ANY OF THE MAGAZINES IN THE FOLLOWING LIST?

OUTDOOR LIFE

X694C - I PURCHASED THIS MAGAZINE AT A NEWSSTAND IN THE PAST MONTH.

RAW DATA

COLS	LENGTH
1169-1170	2

SAS	DATASET	POSITION
	574	

FR	EQ	PERCENT	VALUE	MEANING
	414	6.5	•	NO RESPONSE
5	205	81.7	0	NOT MARKED
	755	11.8	1	MARKED
6	374	100.0	TOTALS	

LOCATIONS IN 1986 SURVEY ITEM HISTORY

Α	В	C	D
Q158AG	Q158AG	Q158AG	Q131AG

1982	1983	1984	1985
NA	NA	NA	NA

DO YOU READ ANY OF THE MAGAZINES IN THE FOLLOWING LIST?

OUTDOOR LIFE

X694D - NONE OF THESE APPLY.

RAW D	ATA
COLS	LENGTH
1171-1172	2

SAS	DATASET	POSITION
	575	

FREQ	PERCENT	VALUE	MEANING
414	6.5		NO RESPONSE
1815	28.5	0	NOT MARKED
4145	65.0	1	MARKED
6374	100.0	TOTALS	

LOCATIONS IN 1986 SURVEY

	ECONTIONS IN 1900 SCHUET				
Α	В	С	D		
Q158AG	Q158AG	Q158AG	Q131AG		

1982	1983	1984	1985
NA	NA	NA	NA

T187 - WHICH OF THESE BEST DESCRIBES THE PLACE WHERE YOU WERE LIVING WHEN YOU ENLISTED?

RAW DATA OLS | LENGTH

COLS	LENGTH	SAS DATASET POSITION
1173-1174	2	576

FREQ	PERCENT	VALUE	MEANING
217	3.4		NO RESPONSE
15	.2	A	MULTIPLE RESPONSE ERROR
877	13.8	1	IN A LARGE CITY (OVER 250,000 PEOPLE)
452	7.1	2	IN A SUBURB OF A LARGE CITY
957	15.0	3	IN A MEDIUM-SIZED CITY (50,000 TO 250,000
mmax.		3500	PEOPLE)
348	5.5	4	IN A SUBURB OF A MEDIUM-SIZED CITY
1851	29.0	5	IN A SMALL CITY OR TOWN (UNDER 50,000 PEOPLE)
1249	19.6	6	IN A RURAL AREA, BUT NOT ON A FARM OR RANCH
408	6.4	7	ON A FARM OR RANCH
6374	100.0	TOTALS	

LOCATIONS IN 1986 SURVEY

ECCRITORS IN 1900 SORVET					
Α	В	С	D		
Q159	Q159	Q159	Q132		

-	1982	1983	1984	1985
	YES	YES	YES*	YES

T666 - WHAT IS YOUR MARITAL STATUS?

RAW DATA
| COLS | LENGTH | 1175-1176 | 2

SAS	DATASET	POSITION
	577	

FREQ	PERCENT	VALUE	MEANING
222	3.5	•	NO RESPONSE
1		Α	MULTIPLE RESPONSE ERROR
5736	90.0	1	SINGLE, NEVER BEEN MARRIED
344	5.4	2	MARRIED
51	.8	3	DIVORCED
18	.3	4	SEPARATED
2		5	WIDOWED
6374	100.0	TOTALS	

Α	В	С	D
Q160	Q160	Q160	Q133

		ITEM H	ISTORY		
Τ	1982	1983	1984	1985	T
1	NA	INA	INA	NA	1

T188 - HOW MANY CHILDREN DO YOU HAVE?

RAW DATA

| COLS | LENGTH | 1177-1178 | 2

SAS	DATASET	POSITION
	578	

FREQ	PERCENT	VALUE	MEANING
233	3.7	•	NO RESPONSE
1		A	MULTIPLE RESPONSE ERROR
5736	90.0	0	NONE
268	4.2	1	1
106	1.7	2	2
19	.3	3	3
5	.1	4	4
2		5	5
4	.1	6	6 OR MORE
6374	100.1	TOTALS	

PERCENT TOTAL DOES NOT = 100 DUE TO ROUNDING ERROR.

The volume of the volume and the volume of t

	RAW DA	ATA
1	COLS	LENGTH
	1179-1180	2

SAS	DATASET	POSITION
	579	

FREQ	PERCENT	VALUE	MEANING
233	3.7		NO RESPONSE
332	5.2	Α	MULTIPLE RESPONSE ERROR
3100	48.6	1	OWN CAR
178	2.8	2	OWN MOTORCYCLE
160	2.5	3	OWN BICYCLE
1472	23.1	4	FAMILY VEHICLE
273	4.3	5	PUBLIC TRANSPORTATION
280	4.4	6	WALKING
346	5.4	7	RIDES WITH FRIENDS
6374	100.0	TOTALS	

Α	В	С	D
Q162	Q162	Q162	Q135

		ITEM H	ISTORY		
į	1982	1983	1984	1985	Ī
	NA	NA	NA	NA	l

WHAT WAS THE MONTH AND YEAR THAT YOU GRADUATED FROM OR LAST ATTENDED HIGH SCHOOL?

HSGMO - MONTH

RAW DA	ATA
COLS	LENGTH
1181-1182	2

SAS	DATASET	POSITION
	580	

FREQ	PERCENT	VALUE	MEANING
431	6.8	•	NO RESPONSE
2		Α	MULTIPLE RESPONSE ERROR
105	1.6	1	JANUARY
51	.8	2	FEBRUARY
66	1.0	3	MARCH
69	1.1	4	APRIL
2513	39.4	5	MAY
2909	45.6	5	JUNE
69	1.1	7	JULY
35	.5	8	AUGUST
34	.5	9	SEPTEMBER
39	.6	10	OCTOBER
17	.3	11	NOVEMBER
34	.5	12	DECEMBER
6374	99.8	TOTALS	

PERCENT TOTAL DOES NOT = 100 DUE TO ROUNDING ERROR.

LOCATIONS IN 1986 SURVEY

	ORI I DII I	יוטט טטוו	V 1- 1
Α	В	C	D
Q167A	Q167A	Q167A	Q136A

1982	1983	1984	1985
NA	NA	NA	YES

WHAT WAS THE MONTH AND YEAR THAT YOU GRADUATED FROM OR LAST ATTENDED HIGH SCHOOL?

HSYEAR - YEAR

RAW DATA
COLS LENGTH
1183-1184 2

SAS	DATASET	POSITION
	581	

FREQ	PERCENT	VALUE	MEANING
431	6.8	•	NO RESPONSE
85	1.3	Α	MULTIPLE RESPONSE ERROR
103	1.6	В	OUT OF RANGE
1		60	1960
1		62	1962
1		63	1963
1		64	1964
7	.1	66	1966
2		67	1967
10	.2	68	1968
13	.2	69	1969
11	.2	70	1970
3		71	1971
11	.2	72	1972
12	.2	73	1973
10	.2	74	1974
24	.4	75	1975
29	.5	76	1976
31	.5	77	1977
44	.7	78	1978
			(CONTINUED)

(CONTINUED)

WHAT WAS THE MONTH AND YEAR THAT YOU GRADUATED FROM OR LAST ATTENDED HIGH SCHOOL?

HSYEAR - YEAR

FREQ	PERCENT	VALUE	MEANING
64	1.0	79	1979
74	1.2	80	1980
122	1.9	81	1981
175	2.7	82	1982
231	3.6	83	1983
386	6.1	84	1984
686	10.8	85	1985
3806	59.7	86	1986
6374	100.1	TOTALS	

PERCENT TOTAL DOES NOT = 100 DUE TO ROUNDING ERROR.

| A B C D | D | Q167B | Q167B | Q167B | Q136B | Q167B | Q167B | Q167B | Q136B | Q167B | Q136B | Q167B | Q136B | Q167B | Q167B

| TEM HISTORY | 1982 | 1983 | 1984 | 1985 | NA | YES | YES | YES |

Y095 - WERE YOU ATTENDING:

RAW DA	ATA
COLS	LENGTH
1185-1186	2

SAS	DATASET	POSITION
	582	

FREQ	PERCENT	VALUE	MEANING
473	7.4		NO RESPONSE
11	.2	A	MULTIPLE RESPONSE ERROR
5538	86.9	1	FULL-TIME REGULAR HIGH SCHOOL
139	2.2	2	NIGHT HIGH SCHOOL (INCLUDING GED CLASSES,
213	3.3	3	SPECIAL ATTENDANCE PROGRAMS) COOPERATIVE HIGH SCHOOL PROGRAM (A PROGRAM WHERE YOU BOTH ATTEND SCHOOL AND WORK AT AN OUTSIDE JOB DURING SCHOOL HOURS)
6374	100.0	TOTALS	

		LOCATIONS	יטעו ווו	9 9011	Y E 1
•	A	В		С	D
	Q168	Q168	Q16	68	Q137

		ITEM H	ISTORY	
7	1982	1983	1984	1985
ľ	NA	NA	NA:	NA

ARE YOU A REGULAR HIGH SCHOOL DIPLOMA GRADUATE (NOT A GED) WITH A DIPLOMA FROM A STATE-RECOGNIZED (ACCREDITED) HIGH SCHOOL?

RAW DATA

| COLS | LENGTH | 1187-1188 | 2

SAS	DATASET	POSITION
	583	

FREQ	PERCENT	VALUE	MEANING
430	6.7		NO RESPONSE
7	.1	Α	MULTIPLE RESPONSE ERROR
28	.4	L	INVALID SKIP
17	.3	M	IMPLIED CONTINUATION
1719	27.0	0	NO
4173	65.5	. 1	YES - GO TO QUESTION #140
6374	100.0	TOTALS	

LOCATIONS IN 1986 SURVEY

EUCHTIONS IN 1300 SORVET				
	Α	В	С	D
	Q169	Q169	Q169	Q138

| TEM HISTORY | 1982 | 1983 | 1984 | 1985 | NA | CHN* | NA | YES^

WHY DID YOU NOT GET A DIPLOMA OR WHY DID YOU LEAVE SCHOOL EARLY?

- I COMPLETED 12 YEARS BUT FLUNKED THE STATE TEST TO GET X195B A DIPLOMA.

RAW DATA COLS LENGTH 1189-1190

SAS	DATASET	POSITION
	584	

FREQ	PERCENT	VALUE	MEANING
1617	25.4		NO RESPONSE
4700	73.7	0	NOT MARKED
57	.9	11	MARKED
6374	100.0	TOTALS	

A	В	C	D
Q170A	Q170A	Q170A	Q139A

		TEM H	STORY	
1	1982	1983	1984	1985
	NA	CHN*	NA	YES^

WHY DID YOU NOT GET A DIPLOMA OR WHY DID YOU LEAVE SCHOOL EARLY?

X195C - I COMPLETED HIGH SCHOOL IN A SCHOOL NOT RECOGNIZED (ACCREDITED) BY THE STATE.

RAW DA	ATA
OLS	LENGTH
1-1102	2

SAS	DATASET	POSITION		
	585			

FREQ	PERCENT	VALUE	MEANING
1617	25.4	•	NO RESPONSE
4711	73.9	0	NOT MARKED
46	.7	1	MARKED
6374	100.0	TOTALS	

LOCATIONS IN 1986 SURVEY

A	В	C	D
Q170B	Q170B	Q170B	Q139B

| TEM HISTORY | 1982 | 1983 | 1984 | 1985 | NA | CHN* | NA | YES^

WHY DID YOU NOT GET A DIPLOMA OR WHY DID YOU LEAVE SCHOOL EARLY?

X195D - MY FAMILY NEEDED MONEY OR NEEDED ME AT HOME.

	RAW DA	ATA	
1	COLS	LENGTH	Ī
	1193-1194	2	

SAS	DATASET	POSITION
	586	

FREQ	PERCENT	VALUE	MEANING
1617	25.4		NO RESPONSE
4665	73.2	0	NOT MARKED
92	1.4	1	MARKED
6374	100.0	TOTALS	

A	В	C	D
Q170C	Q170C	Q170C	Q139C

		ITEM H	ISTORY		
_	1982	1983	1984	1985	ľ
١	NA	CHN*	NA	YES^	

WHY DID YOU NOT GET A DIPLOMA OR WHY DID YOU LEAVE SCHOOL EARLY?

X195E - I WAS EXPELLED OR SUSPENDED.

RAW D	ATA
COLS	LENGTH
1195-1196	2

Ī	SAS	DATASET	POSITION
l		587	

FRÉQ	PERCENT	VALUE	MEANING
1617	25.4		NO RESPONSE
4695	73.7	0	NOT MARKED
62	1.0	1	MARKED
6374	100.1	TOTALS	

PERCENT TOTAL DOES NOT = 100 DUE TO ROUNDING ERROR.

	Α	В	С	D
	Q170D	Q170D	Q170D	Q139D

	I LEW H	ISTURY	
1982	1983	1984	1985
NA	CHN*	NA	YES^

WHY DID YOU NOT GET A DIPLOMA OR WHY DID YOU LEAVE SCHOOL EARLY?

X195F - I FOUND A JOB I LIKED OR I WANTED TO WORK FULL TIME.

RAW DATA

COLS	LENGTH
1197-1198	2

SAS	DATASET	POSITION
	588	

FREQ	PERCENT	VALUE	MEANING
1617	25.4	•	NO RESPONSE
4591	72.0	0	NOT MARKED
166	2.6	1	MARKED
6374	100.0	TOTALS	

LOCATIONS IN 1986 SURVEY

A B		С	D
Q170E	Q170E Q170E		Q139E

٦	1982 198		1984	1985	
	NA	CHN*	NA	YES^	

WHY DID YOU NOT GET A DIPLOMA OR WHY DID YOU LEAVE SCHOOL EARLY?

X195G - I WAS BORED, WASN'T LEARNING ANYTHING USEFUL.

RAW DATA | COLS | LENGTH | 1199-1200 | 2

SAS	DATASET	POSITION
	589	

FREQ	PERCENT	VALUE	MEANING
1617	25.4	•	NO RESPONSE
4583	71.9	0	NOT MARKED
174	2.7	1	MARKED
6374	100.0	TOTALS	

		CALIONS	N 1300 30K	V L 1	
•	A	В	С	D	Ī
	Q170F	Q170F	Q170F	Q139F	l

5000	IIEM H	ISTURT	
1982	1983	1984	1985
NA	CHN*	NA	YES^

WHY DID YOU NOT GET A DIPLOMA OR WHY DID YOU LEAVE SCHOOL EARLY?

X195H - I GOT MARRIED OR HAD A CHILD.

RAW DATA

COLS	LENGTH	SAS DATASET POSITION
1201-1202	2	590

FREQ	PERCENT	VALUE	MEANING
1617	25.4	•	NO RESPONSE
4721	74.1	0	NOT MARKED
36	.6	1	MARKED
6374	100.1	TOTALS	

PERCENT TOTAL DOES NOT = 100 DUE TO ROUNDING ERROR.

A	В	С	D
Q170G	Q170G	Q170G	Q139G

TILK BISTORI					
	1982	1983	1984	1985	
	NA	CHN*	NA	YES^	

WHY DID YOU NOT GET A DIPLOMA OR WHY DID YOU LEAVE SCHOOL EARLY?

X1951 - I DIDN'T GET ALONG WITH THE OTHER STUDENTS.

RAW DA	ATA
COLS	LENGTH
1203-1204	2

SAS	DATASET	POSITION
	591	

FREQ	PERCENT	VALUE	MEANING
1617	25.4	•	NO RESPONSE
4724	74.1	0	NOT MARKED
33	.5	1	MARKED
6374	100.0	TOTALS	

	<u>L(</u>	JUNITURS II	4 1300 30K	VEI
•	Α	В	С	D
	Q170H	Q170H	Q170H	Q139H

		I I EM H	STURY	
1	1982	1983	1984	1985
	NA	CHN*	NA	YES^

WHY DID YOU NOT GET A DIPLOMA OR WHY DID YOU LEAVE SCHOOL EARLY?

X195J - THE RULES WERE TOO STRICT OR I DIDN'T GET ALONG WITH THE TEACHERS, COUNSELORS, OR PRINCIPAL.

RAW D	AIA
COLS	LENGTH
1205-1206	2

SAS	DATASET	POSITION
	592	

FREQ	PERCENT	VALUE	MEANING
1617	25.4		NO RESPONSE
4702	73.8	0	NOT MARKED
55	.9	1	MARKED
6374	100.1	TOTALS	

PERCENT TOTAL DOES NOT = 100 DUE TO ROUNDING ERROR.

LOCATIONS IN 1906 SORVET				
Α	В	С	D	
Q1701	Q1701	Q1701	Q1391	

		I I EM H	ISTURY	
•	1982	1983	1984	1985
	NA	CHN*	NA	YES^

Y096 - DID YOUR HIGH SCHOOL HAVE A JUNIOR ROTC PROGRAM?

	RAW DATA					
	COLS	LENGTH				
İ	1207-1208	2				

SAS	DATASET	POSIT	ION
	593		

FREQ	PERCENT	VALUE	MEANING
335	5.3		NO RESPONSE
1		Α	MULTIPLE RESPONSE ERROR
548	8.6	L	INVALID SKIP
33	.5	M	IMPLIED CONTINUATION
1292	20.3	1	YES
4165	65.3	2	NO - GO TO QUESTION #144
6374	100.0	TOTALS	

LOCATIONS IN 1986 SURVEY

LOCATIONS IN 1900 CONVET				
A	В	С	D	
Q171	Q171	Q171	Q140	

| TEM HISTORY | 1982 | 1983 | 1984 | 1985 | | NA | NA | NA | NA

Y097 - WHAT WAS THE IMAGE OF STUDENTS WHO PARTICIPATED IN ROTC AT YOUR HIGH SCHOOL?

RAW DATA

COLS | LENGTH
| 1209-1210 | 2

SAS	DATASET	POSITION
	594	

FREQ	PERCENT	VALUE	MEANING
782	12.3	•	NO RESPONSE
4	.1	A	MULTIPLE RESPONSE ERROR
285	4.5	1	ABOVE AVERAGE
859	13.5	2	AVERAGE
279	4.4	3	BELOW AVERAGE
4165	65.3	8	NO JR ROTC PROGRAM: VALID SKIP
6374	100.1	TOTALS	

PERCENT TOTAL DOES NOT = 100 DUE TO ROUNDING ERROR.

LOCATIONS IN 1986 SURVEY

Α	В	С	D
Q172	Q172	Q172	Q141

| TEM HISTORY | 1982 | 1983 | 1984 | 1985 | | NA | NA | NA | NA

YO98 - DID YOU PARTICIPATE IN THE JUNIOR ROTC PROGRAM?

RAW DATA
OLS | LENGTH

COLS	LENGTH	SAS DATASET POSITION
1211-1212	2	595

FREQ	PERCENT	VALUE	MEANING
351	5.5	•	NO RESPONSE
1		A	MULTIPLE RESPONSE ERROR
10	.2	L	INVALID SKIP
8	.1	M	IMPLIED CONTINUATION
503	7.9	1	YES
1336	21.0	2	NO - GO TO QUESTION #144
4165	65.3	8	NO JR ROTC PROGRAM: VALID SKIP
6374	100.0	TOTALS	

LOCATIONS IN 1986 SURVEY

_	20011110110 111	1,000 0011	
Α	В	С	D
Q173	Q173	Q173	Q142

| TEM HISTORY | 1982 | 1983 | 1984 | 1985 | NA | NA | NA | NA |

Y099 - HOW LONG WERE YOU A MEMBER?

RAW DATA
| COLS | LENGTH | 1213-1214 | 2

SAS	DATASET	POSITION
	596	

FREQ	PERCENT	VALUE	MEANING
354	5.6		NO RESPONSE
1		A	MULTIPLE RESPONSE ERROR
145	2.3	1	ONE YEAR
137	2.1	2	TWO YEARS
155	2.4	3	THREE YEARS
81	1.3	4	FOUR YEARS
5501	86.3	8	NO JR ROTC PROGRAM OR NO PARTICIPATION:
			VALID SKIP
6374	100.0	TOTALS	

T	A	В	C	D
1	Q174	Q174	Q174	Q143

TIEN HISTORI				
1982	1983	1984	1985	
A	INA	NA	NA	

T201 - WHAT IS THE HIGHEST DEGREE OR DIPLOMA YOU THINK YOU WILL COMPLETE IN THE FUTURE?

RAW DATA

COLS | LENGTH
1215-1216 | 2

SAS	DATASET	POSITION
	597	

FREQ	PERCENT	VALUE	MEANING
323	5.1	•	NO RESPONSE
82	1.3	A	MULTIPLE RESPONSE ERROR
1808	28.4	1	MASTER'S OR DOCTORATE
2010	31.5	2	B.A. OR B.S. DEGREE
894	14.0	3	ASSOCIATE DEGREE (A.A.) FROM A JUNIOR OR
			COMMUNITY COLLEGE
783	12.3	4	A HIGH SCHOOL DIPLOMA
153	2.4	5	A GED CERTIFICATE
321	5.0	6	NONE OF THE ABOVE
6374	100.0	TOTALS	

LOCATIONS IN 1986 SURVEY

EUCATIONS IN 1986 SURVET					
Α	В	С	D		
Q175	Q175	Q175	Q144		

| TEM HISTORY | 1982 | 1983 | 1984 | 1985 | YES* | YES | YES+ | YES |

HAVE YOU APPLIED TO ANY OF THE FOLLOWING TYPES OF SCHOOLS?

X652A - 4-YEAR COLLEGE OR UNIVERSITY

	RAW DA	ATA
1	COLS	LENGTH
	1217-1218	2

SAS	DATASET	POSITION
	598	

FREQ	PERCENT	VALUE	MEANING
313	4.9		NO RESPONSE
3718	58.3	0	NOT MARKED
2343	36.8	1	MARKED
6374	100.0	TOTALS	

LOCATIONS IN 1986 SURVEY

	A	В	C	D
10	176A	Q176A	Q176A	Q145A

٦	1982	1983	1984	1985	
	NA	NA	NA	YES	

HAVE YOU APPLIED TO ANY OF THE FOLLOWING TYPES OF SCHOOLS?

X652B - 2-YEAR JUNIOR COLLEGE

RAW DATA

| COLS | LENGTH | 1219-1220 | 2

SAS	DATASET	POSITION
	599	

FREQ	PERCENT	VALUE	ME AN Í NG
313	4.9	•	NO RESPONSE
5489	86.1	0	NOT MARKED
572	9.0	1	MARKED
6374	100.0	TOTALS	

LOCATIONS IN 1986 SURVEY

A	В	С	D
Q176B	Q176B	Q176B	Q145B

| TEM HISTORY | 1982 | 1983 | 1984 | 1985 | NA | NA | YES |

HAVE YOU APPLIED TO ANY OF THE FOLLOWING TYPES OF SCHOOLS?

X652C - 2-YEAR COMMUNITY COLLEGE

	RAW D	ATA
Τ	COLS	LENGTH
1	1221-1222	2

SAS	DATASET	POSITION
	600	

FREQ	PERCENT	VALUE	MEANING
313	4.9	•	NO RESPONSE
5443	85.4	0	NOT MARKED
618	9.7		MARKED
6374	100.0	TOTALS	

	JUNITURS I	1 1300 30K	V L 1	
Α	В	C	D	٦
Q176C	Q176C	Q176C	Q145C	١.

	ITEM H	ISTORY	
1982	1983	1984	1985
NA	NA	NA	YES

HAVE YOU APPLIED TO ANY OF THE FOLLOWING TYPES OF SCHOOLS?

X652D - VOCATIONAL/TECHNICAL OR BUSINESS SCHOOL

RAW DATA

COLS	LENGTH
1223-1224	2

SAS	DATASET	POSITION
	601	

FREQ	PERCENT	VALUE	MEANING
313	4.9		NO RESPONSE
5229	82.0	0	NOT MARKED
832	13.1	1	MARKED
6374	100.0	TOTALS	

LOCATIONS IN 1986 SURVEY

	200/11/0/10 1/1/0/0 00/1/21				
Ī	A	В	С	D	
1	Q176D	Q176D	Q176D	Q145D	

1982	1983	1984	1985
NA	NA	NA	YES

HAVE YOU APPLIED TO ANY OF THE FOLLOWING TYPES OF SCHOOLS?

X652E - DID NOT APPLY TO ANY OF THESE SCHOOLS

RAW DATA

COLS	LENGTH	SAS DATASET POSITION
1225-1226	2	602

FREQ	PERCENT	VALUE	MEANING
313	4.9		NO RESPONSE
77	1.2	A	MULTIPLE RESPONSE ERROR
3385	53.1	0	NOT MARKED
2599	40.8	1	MARKED
6374	100.0	TOTALS	

LOCATIONS IN 1986 SURVEY

-	20071110110 111 1900 0011121			
1	A	В	С	D
	Q176E	Q176E	Q176E	Q145E

1982	1983	1984	1985
NA	NA	NA	YES*

WERE YOU ACCEPTED BY ANY OF THE FOLLOWING TYPES OF SCHOOLS?

X653A - 4-YEAR COLLEGE OR UNIVERSITY

RAW DATA

COLS | LENGTH

1227-1228 | 2

SAS	DATASET	POS	ITION
	603		

FREQ	PERCENT	VALUE	MEANING	
781	12.3	•	NO RESPONSE	
3381	53.0	0	NOT MARKED	
2212	34.7	1	MARKED	
6374	100.0	TOTALS		

LOCATIONS IN 1986 SURVEY

	<u> </u>		• • •
A	В	С	D
Q177A	Q177A	Q177A	Q146A

| TEM HISTORY | 1982 | 1983 | 1984; | 1985 | 1984 | 1985 | 1985 | 1985 | 1985 | 1985 | 1985 | 1985 | 1985 | 1985 | 1985 | 1985 | 1985 | 1985 | 1985 | 1985 | 1985 | 1985 | 1985 | 1985 | 1985 | 1985 | 1985 | 1985 | 1985 | 1985 | 1985 | 1985 | 1985 | 1985 | 1985 | 1985 | 1985 | 1985 | 1985 | 1985 | 1985 | 1985 | 1985 | 1985 | 1985 | 1985 | 1985 | 1985 | 1985 | 1985 | 1985 | 1985 | 1985 | 1985 | 1985 | 1985 | 1985 | 1985 | 1985 | 1985 | 1985 | 1985 | 1985 | 1985 | 1985 | 1985 | 1985 | 1985 | 1985 | 1985 | 1985 | 1985 | 1985 | 1985 | 1985 | 1985 | 1985 | 1985 | 1985 | 1985 | 1985 | 1985 | 1985 | 1985 | 1985 | 1985 | 1985 | 1985 | 1985 | 1985 | 1985 | 1985 | 1985 | 1985 | 1985 | 1985 | 1985 | 1985 | 1985 | 1985 | 1985 | 1985 | 1985 | 1985 | 1985 | 1985 | 1985 | 1985 | 1985 | 1985 | 1985 | 1985 | 1985 | 1985 | 1985 | 1985 | 1985 | 1985 | 1985 | 1985 | 1985 | 1985 | 1985 | 1985 | 1985 | 1985 | 1985 | 1985 | 1985 | 1985 | 1985 | 1985 | 1985 | 1985 | 1985 | 1985 | 1985 | 1985 | 1985 | 1985 | 1985 | 1985 | 1985 | 1985 | 1985 | 1985 | 1985 | 1985 | 1985 | 1985 | 1985 | 1985 | 1985 | 1985 | 1985 | 1985 | 1985 | 1985 | 1985 | 1985 | 1985 | 1985 | 1985 | 1985 | 1985 | 1985 | 1985 | 1985 | 1985 | 1985 | 1985 | 1985 | 1985 | 1985 | 1985 | 1985 | 1985 | 1985 | 1985 | 1985 | 1985 | 1985 | 1985 | 1985 | 1985 | 1985 | 1985 | 1985 | 1985 | 1985 | 1985 | 1985 | 1985 | 1985 | 1985 | 1985 | 1985 | 1985 | 1985 | 1985 | 1985 | 1985 | 1985 | 1985 | 1985 | 1985 | 1985 | 1985 | 1985 | 1985 | 1985 | 1985 | 1985 | 1985 | 1985 | 1985 | 1985 | 1985 | 1985 | 1985 | 1985 | 1985 | 1985 | 1985 | 1985 | 1985 | 1985 | 1985 | 1985 | 1985 | 1985 | 1985 | 1985 | 1985 | 1985 | 1985 | 1985 | 1985 | 1985 | 1985 | 1985 | 1985 | 1985 | 1985 | 1985 | 1985 | 1985 | 1985 | 1985 | 1985 | 1985 | 1985 | 1985 | 1985 | 1985 | 1985 | 1985 | 1985 | 1985 | 1985 | 1985 | 1985 | 1985 | 1985 | 1985 | 1985 | 1985 | 1985 | 1985 | 1985 | 1985 | 1985 | 1985 | 1985 | 1985 | 1985 | 1985 | 1985 | 1985 | 1985 | 1985 | 1985 | 1985 | 1985 | 1985 | 1985 | 1985 | 1985 | 1985 | 1985 |

WERE YOU ACCEPTED BY ANY OF THE FOLLOWING TYPES OF SCHOOLS?

X653B - 2-YEAR JUNIOR COLLEGE

	RAW	DATA
CO	LS	LENGTH

1229-1230

SAS	DATASET	POSITION
	604	

FREQ	PERCENT	VALUE	MEANING
781	12.3		NO RESPONSE
4983	78.2	0	NOT MARKED
610	9.6	1	MARKED
6374	100.1	TOTALS	

PERCENT TOTAL DOES NOT = 100 DUE TO ROUNDING ERROR.

A	В	С	D
Q177B	Q177B	Q177B	Q146B

	1 1 5 11 11	IJIUNI	
1982	1983	1984	1985
NA	NA	NA	CHN^

WERE YOU ACCEPTED BY ANY OF THE FOLLOWING TYPES OF SCHOOLS?

X653C - 2-YEAR COMMUNITY COLLEGE

RAW DATA

COLS LENGT	H SAS DATASET POSITION
1231-1232 2	605

FREQ	PERCENT	VALUE	MEANING
781	12.3		NO RESPONSE
4960	77.8	0	NOT MARKED
633	9.9	1	MARKED
6374	100.0	TOTALS	

LOCATIONS IN 1986 SURVEY

_	LOCATIONS IN 1900 SORVET					
	A	В	С	D		
	Q177C	Q177C	Q177C	Q146C		

| TEM HISTORY | 1982 | 1983 | 1984 | 1985 | NA | NA | CHN^

WERE YOU ACCEPTED BY ANY OF THE FOLLOWING TYPES OF SCHOOLS?

x653D - VOCATIONAL/TECHNICAL OR BUSINESS SCHOOL

RAW D	ATA
COLS	LENGTH
1233-1234	2

SAS	DATASET	POSITION
	606	

FREQ	PERCENT	VALUE	MEANING
781	12.3		NO RESPONSE
4748	74.5	0	NOT MARKED
845	13.3	1	MARKED
6374	100.1	TOTALS	

PERCENT TOTAL DOES NOT = 100 DUE TO ROUNDING ERROR.

I	A	В	С	D
1	Q177D	Q177D	Q177D	Q146D

I IEM MISIURT				
1982	1983	1984	1985	
NA	NA	NA	CHN^	

WERE YOU ACCEPTED BY ANY OF THE FOLLOWING TYPES OF SCHOOLS?

X653E - I WAS NOT ACCEPTED BY ANY OF THESE SCHOOLS

	RAW DA	ATA
-	COLS	LENGTH
	1235-1236	2

SAS	DATASET	POSITION
	607	

FREQ	PERCENT	VALUE	MEANING
781	12.3	•	NO RESPONSE
23	.4	A	MULTIPLE RESPONSE ERROR
3333	52.3	0	NOT MARKED
2237	35.1	1_	MARKED
6374	100.1	TOTALS	

PERCENT TOTAL DOES NOT = 100 DUE TO ROUNDING ERROR.

LOCATIONS IN 1986 SURVEY

		30/11/01/0	1 1700 0011	· - ·
-	Α	В	С	D
	Q177E	Q177E	Q177E	Q146E

1982	1983	1984	1985
NA	NA	NA	CHN^

HAVE YOU ATTENDED ANY OF THE FOLLOWING TYPES OF SCHOOLS SINCE LEAVING HIGH SCHOOL?

X654A - 4-YEAR COLLEGE OR UNIVERSITY

RAW DA	ATA
COLS	LENGTH
1237-1238	2

SAS	DATASET	POSITION
	608	

FREQ	PERCENT	VALUE	MEANING
461	7.2	•	NO RESPONSE
4919	77.2	0	NOT MARKED
994	15.6	1	MARKED
6374	100.0	TOTALS	

LOCATIONS IN 1986 SURVEY

T	Α	В	С	D
1	Q178A	Q178A	Q178A	Q147A

| TEM HISTORY | 1982 | 1983 | 1984 | 1985 | NA | NA | CHN^

HAVE YOU ATTENDED ANY OF THE FOLLOWING TYPES OF SCHOOLS SINCE LEAVING HIGH SCHOOL?

X654B - 2-YEAR JUNIOR COLLEGE

RAW DATA

COLS | LENGTH | 1239-1240 | 2

SAS	DATASET	POSITION
	609	

FREQ	PERCENT	VALUE	MEANING
461	7.2	•	NO RESPONSE
5647	88.6	0	NOT MARKED
266	4.2	1	MARKED
6374	100.0	TOTALS	

LOCATIONS IN 1986 SURVEY

	P.	JUNITURS II	יוטכ טטעו י	V E 1	
7	Α	В	C	D	ĺ
	Q178B	Q178B	Q178B	Q147B	l

17EM HISTORY 1982 1983 1984 1985 NA NA NA CHN^

HAVE YOU ATTENDED ANY OF THE FOLLOWING TYPES OF SCHOOLS SINCE LEAVING HIGH SCHOOL?

X654C - 2-YEAR COMMUNITY COLLEGE

RAW	DATA
COLS	LENGTH
1241-124	2 2

SAS	DATASET	POSITION
	610	

FREQ	PERCENT	VALUE	MEANING
461	7.2		NO RESPONSE
5587	87.7	0	NOT MARKED
326	5.1	1	MARKED
6374	100.0	TOTALS	

LOCATIONS IN 1986 SURVEY

Α	В	Ç	D			
Q178C	Q178C	Q178C	Q147C			

| TEM HISTORY | 1982 | 1983 | 1984 | 1985 | | NA | NA | NA | CHN^

HAVE YOU ATTENDED ANY OF THE FOLLOWING TYPES OF SCHOOLS SINCE LEAVING HIGH SCHOOL?

x654D - VOCATIONAL/TECHNICAL OR BUSINESS SCHOOL

RAW DATA

COLS	LENGTH
1243-1244	2

SAS	DATASET	POSITION
	611	

FREQ	PERCENT	VALUE	MEANING
461	7.2	•	NO RESPONSE
5539	86.9	0	NOT MARKED
374	5.9	1	MARKED
6374	100.0	TOTALS	

LOCATIONS IN 1986 SURVEY

Т	A	В	С	D		
	Q178D	Q178D	Q178D	Q147D		

HAVE YOU ATTENDED ANY OF THE FOLLOWING TYPES OF SCHOOLS SINCE LEAVING HIGH SCHOOL?

X654E - I DID NOT ATTEND ANY OF THESE SCHOOLS - GO TO QUESTION #155

	RAW DA	ATA
1	COLS	LENGTH
	1245-1246	2

SAS	DATASET	POSITION
	612	

FREQ	PERCENT	VALUE	MEANING
461	7.2		NO RESPONSE
34	.5	A	MULTIPLE RESPONSE ERROR
244	3.8	L	INVALID SKIP
1623	25.5	0	NOT MARKED
4012	62.9	1	MARKED
6374	99.9	TOTALS	

PERCENT TOTAL DOES NOT = 100 DUE TO ROUNDING ERROR.

A	В	С	D
Q178E	Q178E	Q178E	Q147E

	ITEM H	ISTORY	
1982	1983	1984	1985
NA	NA	NA	CHN^

x656 - WHAT TYPE OF SCHOOL DID YOU ATTEND MOST RECENTLY?

RAW DATA

COLS	LENGTH	SAS DATASET POSITION
1247-1248	2	613

FREQ	PERCENT	VALUE	MEANING
684	10.7	•	NO RESPONSE
6	.1	A	MULTIPLE RESPONSE ERROR
851	13.4	1	4-YEAR COLLEGE OR UNIVERSITY
168	2.6	2	2-YEAR JUNIOR COLLEGE
243	3.8	3	2-YEAR COMMUNITY COLLEGE
410	6.4	4	VOCATIONAL/TECHNICAL OR BUSINESS SCHOOL
4012	62.9	8	NO POST-SECONDARY SCHOOL: VALID SKIP
6374	99.9	TOTALS	

PERCENT TOTAL DOES NOT = 100 DUE TO ROUNDING ERROR.

LOCATIONS IN 1986 SURVEY

Τ	Α	В	С	D
Ľ	Q179	Q179	Q179	Q148

19	82	1983	1984	1985
NA		NA	NA	CHN^

X658 - WHAT TYPE OF PROGRAM WERE YOU ENROLLED IN?

RAW DATA

COLS | LENGTH |
1249-1250 | 2

SAS	DATASET	POSITION
	614	

FREQ	PERCENT	VALUE	MEANING
635	10.0		NO RESPONSE
12	.2	Α	MULTIPLE RESPONSE ERROR
1173	18.4	1	ACADEMIC
542	8.5	2	OCCUPATIONAL
4012	62.9	8	NO POST-SECONDARY SCHOOL: VALID SKIP
6374	100.0	TOTALS	

LOCATIONS IN 1986 SURVEY

	LUCATIONS IN 1906 SURVEY						
•	Α	В	C	D	ĺ		
	Q180	0180	Q180	Q149	ı		

1982	1983	1984	1985
NA	NA	NA	CHN^

WHEN DID YOU START ATTENDING THIS SCHOOL?

X659A - MONTH

RAW DATA
| COLS | LENGTH | 1251-1252 | 2

SAS	DATASET	POSITION
	615	

FREQ	PERCENT	VALUE	MEANING
683	10.7	•	NO RESPONSE
4012	62.9	С	VALID SKIP
169	2.7	1	JANUARY
25	.4	2	FEBRUARY
35	.5	3	MARCH
27	. 4	4	APRIL
31	.5	5	MAY
83	1.3	6	JUNE
27	. 4	7	JULY
581	9.1	8	AUGUST
637	10.0	9	SEPTEMBER
22	.3	10	OCTOBER
14	.2	11	NOVEMBER
28	. 4	12	DECEMBER
6374	99.8	TOTALS	

PERCENT TOTAL DOES NOT = 100 DUE TO ROUNDING ERROR.

LOCATIONS IN 1986 SURVEY

A I B C I D						
А	D	<u> </u>	U			
Q181A	Q181A	Q181A	Q150A			

1982	1983	1984	1985
NA	NA	NA	CHN^

WHEN DID YOU START ATTENDING THIS SCHOOL?

X659B - YEAR

RAW DATA

COLS	LENGTH
1253-1254	2

SAS	DATASET	POSITION
	616	

FREQ	PERCENT	VALUE	MEANING
699	11.0	•	NO RESPONSE
17	.3	A	MULTIPLE RESPONSE ERROR
19	.3	В	OUT OF RANGE
4012	62.9	С	VALID SKIP
1		65	1965
1		66	1966
1		68	1968
4	.1	69	1969
4	.1	70	1970
3		71	1971
4	.1	72	1972
6	.1	73	1973
16	.3	74	1974
4	.1	75	1975
6	.1	76	1976
10	.2	77	1977
17	.3	78	1978
22	.3	79	1979
36	.6	80	1980
69	1.1	81	1981
			(CONTINUED)

(CONTINUED)

WHEN DID YOU START ATTENDING THIS SCHOOL?

X659B - YEAR

FREQ	PERCENT	VALUE	MEANING	
100	1.6	82	1982	
188	2.9	83	1983	
305	4.8	84	1984	
664	10.4	85	1985	
166	2.6	86	1986	
6374	100.2	TOTALS		

PERCENT TOTAL DOES NOT = 100 DUE TO ROUNDING ERROR.

LOCATIONS IN 1986 SURVEY

	1 6	1,700 001	1 6
A	В		<u> </u>
Q181B	Q181B	Q181B	Q150B

____ITEM HISTORY

1982	1983	1984	1985
NA	NA	NA	CHN^

WHEN DID YOU LAST ATTEND THIS SCHOOL?

X660A - MONTH

RAW DATA

COLS	LENGTH
1255-1256	2

SAS	DATASET	POSITION
	617	

FREQ	PERCENT	VALUE	MEANING
758	11.9		NO RESPONSE
1		A	MULTIPLE RESPONSE ERROR
4012	62.9	С	VALID SKIP
40	.6	1	JANUARY
31	.5	2	FEBRUARY
50	.8	3	MARCH
71	1.1	4	APRIL
804	12.6	5	MAY
346	5.4	6	JUNE
61	1.0	7	JULY
39	.6	8	AUGUST
27	.4	9	SEPTEMBER
18	.3	10	OCTOBER
21	.3	11	NOVEMBER
95	1.5	12	DECEMBER
6374	99.9	TOTALS	

PERCENT TOTAL DOES NOT = 100 DUE TO ROUNDING ERROR.

LOCATIONS IN 1986 SURVEY

A	В	C	D
Q182A	Q182A	Q182A	Q151A

1982	1983	1984	1985
NA	NA	NA	CHN^

WHEN DID YOU LAST ATTEND THIS SCHOOL?

X660B - YEAR

RAW DATA

| COLS | LENGTH | 1257-1258 | 2

SAS	DATASET	POSITION
	618	

FREQ	PERCENT	VALUE	MEANING
800	12.6	•	NO RESPONSE
13	.2	A	MULTIPLE RESPONSE ERROR
14	.2	В	OUT OF RANGE
4012	62.9	С	VALID SKIP
2		64	1964
1		66	1966
1		69	1969
2		71	1971
2		72	1972
3		73	1973
2 3 3		74	1974
1		75	1975
4	.1	76	1976
3		77	1977
3 5 7	.1	78	1978
7	.1	79	1979
8	.1	80	1980
14	.2	81	1981
21	.3	82	1982
52	.8	83	1983

(CONTINUED)

WHEN DID YOU LAST ATTEND THIS SCHOOL?

X660B - YEAR

FREQ	PERCENT	VALUE	MEANING	
80	1.3	84	1984	
222	3.5	85	1985	
1104	17.3	86	1986	
6374	99.7	TOTALS		

PERCENT TOTAL DOES NOT = 100 DUE TO ROUNDING ERROR.

 | TEM HISTORY | 1982 | 1983 | 1984 | 1985 | NA | NA | CHN^

X663 - DID YOU COMPLETE THE PROGRAM IN WHICH YOU WERE ENROLLED?

RAW DATA

COLS	LENGTH	SAS DATASET POSITION
1259-1260	2	619

FREQ	PERCENT	VALUE	MEANING
594	9.3	•	NO RESPONSE
159	2.5	L	INVALID SKIP
24	.4	М	IMPLIED CONTINUATION
407	6.4	1	YES - GO TO QUESTION #154
1178	18.5	2	NO
4012	62.9	8	NO POST-SEC. SCHOOLING: VALID SKIP
6374	100.0	TOTALS	

LOCATIONS IN 1986 SURVEY

		OCKITORS I	N 1300 30K	YEI	
Ī	Α	В	С	D	Ī
	Q183	Q183	Q183	Q152	

Y100 - WILL YOU RETURN TO THIS PROGRAM AFTER YOUR ARMY TRAINING?

RAW DATA

COL	S L	ENGTH	SAS	DATASET	POSITION
1261-	1262	2		620	

FREQ	PERCENT	VALUE	MEANING
615	9.6	•	NO RESPONSE
1		A	MULTIPLE RESPONSE ERROR
1101	17.3	1	YES
238	3.7	2	NO
4012	62.9	8	NO POST SEC. SCHOOLING: VALID SKIP
407	6.4	9	COMPLETED PROGRAM: VALID SKIP
6374	99.9	TOTALS	

PERCENT TOTAL DOES NOT = 100 DUE TO ROUNDING ERROR.

LOCATIONS IN 1986 SURVEY

-		20011110110	Joo oon	· • ·	
	A	В	С	D	_
	Q184	Q184	Q184	Q153	_

ITEM HISTORY 2 | 1983 | 1984 | 1985

1982	1983	1984	1985	
NA	NA	NA	NA	

WHILE ATTENDING THIS SCHOOL, DID YOU TALK TO ANYONE WHEN DECIDING TO ENLIST IN THE ARMY?

X664J - WHILE ATTENDING THIS SCHOOL, DID YOU TALK TO ANYONE WHEN DECIDING TO ENLIST IN THE ARMY?

RAW DATA

COLS	LENGTH	SAS DATASET POSITION
1263-1264	2	621

FREQ	PERCENT	VALUE	MEANING
584	9.2		NO RESPONSE
12	.2	L	INVALID SKIP
19	.3	M	IMPLIED CONTINUATION
660	10.4	0	YES
1087	17.1	1	NO - GO TO QUESTION #155
4012	62.9	8	NO POST SEC. SCHOOLING: VALID SKIP
6374	100.1	TOTALS	

PERCENT TOTAL DOES NOT = 100 DUE TO ROUNDING ERROR.

LOCATIONS IN 1986 SURVEY

Α	В	С	D
Q185A	Q185A	Q185A	Q154A

		HEM H	SIUKI		
-	1982	1983	1984	1985	
	NA	NA	NA	NA	

WHILE ATTENDING THIS SCHOOL, DID YOU TALK TO ANYONE WHEN DECIDING TO ENLIST IN THE ARMY?

WHO?

X664A - ARMY RECRUITER AT THIS SCHOOL

RAW DATA		
COLS	LENGTH	
1265-1266		

SAS	DATASET	POSITION
	622	

FREQ	PERCENT	VALUE	MEANING
610	9.6	•	NO RESPONSE
5651	88.7	0	NOT MARKED
113	1.8	1	MARKED
6374	100.1	TOTALS	

PERCENT TOTAL DOES NOT = 100 DUE TO ROUNDING ERROR.

LOCATIONS IN 1986 SURVEY

-				
	Α	В	C	D
	Q185B01	Q185B01	Q185B01	Q154B01

		LIEW H	ISTORY	
-	1982	1983	1984	1985
	NA	NA	NA	CHN^

WHILE ATTENDING THIS SCHOOL, DID YOU TALK TO ANYONE WHEN DECIDING TO ENLIST IN THE ARMY?

WHO?

X664B - ARMY RECRUITER WORKING IN A RECRUITING STATION IN THE TOWN WHERE I ATTENDED THIS SCHOOL

RAW DATA

COLS	LENGTH
1267-1268	2

SAS	DATASET	POSITION
	623	

FREQ	PERCENT	VALUE	MEANING
610	9.6		NO RESPONSE
5451	85.5	0	NOT MARKED
313	4.9	1	MARKED
6374	100.0	TOTALS	

LOCATIONS IN 1986 SURVEY

A		B C	D	
Q185B	02 Q18	5B02 Q185	B02 Q154B	02

ITEM HISTORY

1982	1983	1984	1985
NA	NA	NA	CHN^

WHILE ATTENDING THIS SCHOOL, DID YOU TALK TO ANYONE WHEN DECIDING TO ENLIST IN THE ARMY?

WHO?

X664C - ARMY RECRUITER I HAD TALKED TO WHILE IN HIGH SCHOOL

RAW	DATA
COLS	LENGTH
1269-127	0 2

SAS	DATASET	POSITION
	624	

FREQ	PERCENT	VALUE	MEANING
610	9.6		NO RESPONSE
5688	89.2	0	NOT MARKED
76	1.2	1_1	MARKED
6374	100.0	TOTALS	

LOCATIONS IN 1986 SURVEY

Α	В	С	D
Q185B03	Q185B03	Q185B03	Q154B03

		ITEM H	ISTORY	
•	1982	1983	1984	1985
	NA	NA	NA	CHN^

WHILE ATTENDING THIS SCHOOL, DID YOU TALK TO ANYONE WHEN DECIDING TO ENLIST IN THE ARMY?

WHO?

x664D - CAREER/EMPLOYMENT COUNSELING PERSONNEL AT THIS SCHOOL

RAW DATA

COLS	LENGTH	SAS DATASET POSITION
1271-1272	2	625

FREQ	PERCENT	VALUE	MEANING
610	9.6	•	NO RESPONSE
5731	89.9	0	NOT MARKED
33	.5	1	MARKED
6374	100.0	TOTALS	

LOCATIONS IN 1986 SURVEY

A	В	C	D
Q185B04	Q185B04	Q185B04	Q154B04

ITEM HISTORY

1	1982	1983	1984	1985
	NA	NA	NA	CHN^

WHILE ATTENDING THIS SCHOOL, DID YOU TALK TO ANYONE WHEN DECIDING TO ENLIST IN THE ARMY?

WHO?

X664E - FACULTY ADVISOR

RAW DATA

| COLS | LENGTH | 1273-1274 | 2

SAS	DATASET	POSITION
	626	

FREQ	PERCENT	VALUE	MEANING
610	9.6		NO RESPONSE
5712	89.6	0	NOT MARKED
52	-8	1	MARKED
6374	100.0	TOTALS	

LOCATIONS IN 1986 SURVEY

Α	В	С	D
Q185B05	Q185B05	Q185B05	Q154B05

| TEM HISTORY | 1982 | 1983 | 1984 | 1985 | NA | NA | CHN^

WHILE ATTENDING THIS SCHOOL, DID YOU TALK TO ANYONE WHEN DECIDING TO ENLIST IN THE ARMY?

WHO?

X664F - OTHER CIVILIAN FACULTY MEMBER

RAW DATA

COLS	LENGTH	SAS DATASET POSITION
1275-1276	2	627

FREQ	PERCENT	VALUE	MEANING
610	9.6		NO RESPONSE
5699	89.4	0	NOT MARKED
65	1.0	1	MARKED
6374	100.0	TOTALS	

LOCATIONS IN 1986 SURVEY

_		. 500 00			
	Α	В	С	D	ľ
	Q185B06	Q185B06	Q185B06	Q154B06	

ITEM HISTORY

1	1982	1983	1984	1985
	NA	NA	NA	CHN^

WHILE ATTENDING THIS SCHOOL, DID YOU TALK TO ANYONE WHEN DECIDING TO ENLIST IN THE ARMY?

WHO?

X664G - ROTC INSTRUCTOR

RAW DATA

| COLS | LENGTH | 1277-1278 | 2

SAS	DATASET	POSITION
	628	

FREQ	PERCENT	VALUE	MEANING
610	9.6	•	NO RESPONSE
5600	87.9	0	NOT MARKED
164	2.6	1	MARKED
6374	100.1	TOTALS	

PERCENT TOTAL DOES NOT = 100 DUE TO ROUNDING ERROR.

LOCATIONS IN 1986 SURVEY

1	A	В	С	D
	Q185B07	Q185B07	Q185B07	Q154B07

		TEM H	ISTORY	
I	1982	1983	1984	1985
İ	NA	NA	NA	CHN^

WHILE ATTENDING THIS SCHOOL, DID YOU TALK TO ANYONE WHEN DECIDING TO ENLIST IN THE ARMY?

WHO?

X664H - OTHER ROTC PERSONNEL

RAW DATA

COLS	LENGTH
279-1280	2

SAS	DATASET	POSITIO	N
	629		_

FREQ	PERCENT	VALUE	MEANING
610	9.6	•	NO RESPONSE
5640	88.5	0	NOT MARKED
124	1.9	1	MARKED
6374	100.0	TOTALS	

LOCATIONS IN 1986 SURVEY

A	В	C	D
Q185B08	Q185B08	Q185B08	Q154B08

ITEM HISTORY

1982	1983	1984	1985	
NA	NA	NA	CHN^	

WHILE ATTENDING THIS SCHOOL, DID YOU TALK TO ANYONE WHEN DECIDING TO ENLIST IN THE ARMY?

WHO?

X6641 - IMPUTED

RAW DATA

COLS	LENGTH	SAS DATASET POSITION	
1281-1282	2	630	

FREQ	PERCENT	VALUE	MEANING
610	9.6	•	NO RESPONSE
665	10.4	0	SOME POST SECONDARY SCHOOLING
5099	80.0	1	NO POST SEC. SCHOOLING: VALID SKIP
6374	100.0	TOTALS	

LOCATIONS IN 1986 SURVEY

Α	В	C	D
Q185B09	Q185B09	Q185B09	Q154B09

| TEM HISTORY | 1982 | 1983 | 1984 | 1985 | 1984 | 1985 | 1984 | 1985 | 1985 | 1985 | 1985 | 1985 | 1985 | 1985 | 1985 | 1985 | 1985 | 1985 | 1985 | 1985 | 1985 | 1985 | 1985 | 1985 | 1985 | 1985 | 1985 | 1985 | 1985 | 1985 | 1985 | 1985 | 1985 | 1985 | 1985 | 1985 | 1985 | 1985 | 1985 | 1985 | 1985 | 1985 | 1985 | 1985 | 1985 | 1985 | 1985 | 1985 | 1985 | 1985 | 1985 | 1985 | 1985 | 1985 | 1985 | 1985 | 1985 | 1985 | 1985 | 1985 | 1985 | 1985 | 1985 | 1985 | 1985 | 1985 | 1985 | 1985 | 1985 | 1985 | 1985 | 1985 | 1985 | 1985 | 1985 | 1985 | 1985 | 1985 | 1985 | 1985 | 1985 | 1985 | 1985 | 1985 | 1985 | 1985 | 1985 | 1985 | 1985 | 1985 | 1985 | 1985 | 1985 | 1985 | 1985 | 1985 | 1985 | 1985 | 1985 | 1985 | 1985 | 1985 | 1985 | 1985 | 1985 | 1985 | 1985 | 1985 | 1985 | 1985 | 1985 | 1985 | 1985 | 1985 | 1985 | 1985 | 1985 | 1985 | 1985 | 1985 | 1985 | 1985 | 1985 | 1985 | 1985 | 1985 | 1985 | 1985 | 1985 | 1985 | 1985 | 1985 | 1985 | 1985 | 1985 | 1985 | 1985 | 1985 | 1985 | 1985 | 1985 | 1985 | 1985 | 1985 | 1985 | 1985 | 1985 | 1985 | 1985 | 1985 | 1985 | 1985 | 1985 | 1985 | 1985 | 1985 | 1985 | 1985 | 1985 | 1985 | 1985 | 1985 | 1985 | 1985 | 1985 | 1985 | 1985 | 1985 | 1985 | 1985 | 1985 | 1985 | 1985 | 1985 | 1985 | 1985 | 1985 | 1985 | 1985 | 1985 | 1985 | 1985 | 1985 | 1985 | 1985 | 1985 | 1985 | 1985 | 1985 | 1985 | 1985 | 1985 | 1985 | 1985 | 1985 | 1985 | 1985 | 1985 | 1985 | 1985 | 1985 | 1985 | 1985 | 1985 | 1985 | 1985 | 1985 | 1985 | 1985 | 1985 | 1985 | 1985 | 1985 | 1985 | 1985 | 1985 | 1985 | 1985 | 1985 | 1985 | 1985 | 1985 | 1985 | 1985 | 1985 | 1985 | 1985 | 1985 | 1985 | 1985 | 1985 | 1985 | 1985 | 1985 | 1985 | 1985 | 1985 | 1985 | 1985 | 1985 | 1985 | 1985 | 1985 | 1985 | 1985 | 1985 | 1985 | 1985 | 1985 | 1985 | 1985 | 1985 | 1985 | 1985 | 1985 | 1985 | 1985 | 1985 | 1985 | 1985 | 1985 | 1985 | 1985 | 1985 | 1985 | 1985 | 1985 | 1985 | 1985 | 1985 | 1985 | 1985 | 1985 | 1985 | 1985 | 1985 | 1985 | 1985 | 1985 | 1985 | 1985 | 1985 | 1985 | 1985 | 1985 | 1985 | 1985 | 1985 | 1985 | 1985 |

X365 - WHICH IS THE SINGLE MOST IMPORTANT THING THAT YOU WOULD WANT TO KNOW ABOUT A JOB BEFORE YOU WOULD BE WILLING TO TAKE IT?

RAW DA	NTA
COLS	LENGTH
1283-1284	2

SAS	DATASET	POSITION	ľ
	631		l

FREQ	PERCENT	VALUE	MEANING
358	5.6		NO RESPONSE
547	8.6	A	MULTIPLE RESPONSE ERROR
229	3.6	1	DIFFICULTY OF JOB
289	4.5	2	PEOPLE WITH WHOM I WOULD BE WORKING
65	1.0	3	WHAT THE BOSSES ARE LIKE
1448	22.7	4	SALARY
575	9.0	5	WORKING CONDITIONS
554 20	8.7	6	OPPORTUNITIES FOR PROMOTION
20	.3	7	WHAT MY FRIENDS THINK ABOUT THE JOB
26	.4	8	WHAT MY PARENTS THINK ABOUT THE JOB
166	2.6	9	HEALTH AND RETIREMENT BENEFITS
1845	28.9	10	HOW MUCH I LIKE THE TYPE OF WORK REQUIRED
252	4.0	11	OTHER
6374	99.9	TOTALS	

PERCENT TOTAL DOES NOT = 100 DUE TO ROUNDING ERROR.

LOCATIONS IN 1986 SURVEY

	LU	SKITORS	114 1300 30KA	L 1
•	Α	В	С	D
	Q186	Q186	Q186	Q155

ITEM HISTORY 1982 1983 1984 1985 NA CHN^

WKSNWORK - DURING THE PAST YEAR, HOW MANY WEEKS WERE YOU NOT WORKING FULL-TIME?

RAW DATA

COLS	LENGTH
1285-1286	2

SAS	DATASET	POSITION
	632	

FREQ	PERCENT	VALUE	MEANING
645	10.1	•	NO RESPONSE
13	. 2	Α	MULTIPLE RESPONSE ERROR
94	1.5	В	OUT OF RANGE
1039	16.3	0	00
50	.8	1	01
112	1.8	2	02
107	1.7	3	03
91	1.4	3 4	04
50	.8		05
53	.8	5 6 7	06
23	.4	7	07
77	1.2	8	08
41	.6	8 9	09
130	2.0	10	10
25	. 4	11	11
127	2.0	12	12
23	.4	13	13
27	. 4	14	14
45	.7	15	15
46	.7	16	16

WKSNWORK - DURING THE PAST YEAR, HOW MANY WEEKS WERE YOU NOT WORKING FULL-TIME?

FREQ	PERCENT	VALUE	MEANING
9	.1	17	17
18	.3	18	18
16	.3	19	19
151	2.4	20	20
21	.3	21	21
23	. 4	22	22
9	.1	23	23
23 9 63	1.0	24	24
78	1.2	25	25
35 8	.5	26	26
8	.1	27	27
23	.4	28	28
20	.3	29	29
166	2.6	30	30
4	.1	31	31
43	.7	32	32
18	.3	33	33
10	.2	34	34
72	1.1	35	35
79	1.2	36	36
			(CONTINUED)

WKSNWORK - DURING THE PAST YEAR, HOW MANY WEEKS WERE YOU NOT WORKING FULL-TIME?

FREQ	PERCENT	VALUE	MEANING
11	. 2	37	37
36	.6	38	38
21	.3	39	39
241	3.8	40	40
9	.1	41	41
34	.5	42	42
13	.2	43	43
55	.9	44	44
39	.6	45	45
40	.6	46	46
14	.2	47	47
58	.9	48	48
25	.4	49	49
92	1.4	50	50
24	.4	51	51
1978	31.0	52	52
6374	99.9	TOTALS	

PERCENT TOTAL DOES NOT = 100 DUE TO ROUNDING ERROR.

ITEM HISTORY					
1982	1983	1984	1985		
NA	NA	NA	NA		

WKSLOOK - HOW MANY OF THESE WEEKS WERE SPENT LOOKING FOR A FULL-TIME JOB?

RAW DATA

COLS	LENGTH	SAS DATASET POSITION
1287-1288	2	633

FREQ	PERCENT	VALUE	MEANING
865	13.6		NO RESPONSE
3	ř –	A	MULTIPLE RESPONSE ERROR
16	.3	В	OUT OF RANGE
3568	56.0	0	00
297	4.7	1	01
251	3.9	2	02
133	2.1	2 3	03
97	1.5	4	04
86	1.3	5	05
43	.7	5 6 7	06
23	.4	7	07
37	.6	8	08
27	.4	9	09
174	2.7	10	10
20	.3	11	11
80	1.3	12	12
20	.3	13	13
14	.2	14	14
44	.7	15	15
11	. 2	16	16 (CONTINUED)

WKSLOOK - HOW MANY OF THESE WEEKS WERE SPENT LOOKING FOR A FULL-TIME JOB?

FREQ	PERCENT	VALUE	MEANING
8	. 1	17	17
10	. 2	18	18
8	.1	19	19
105	1.6	20	20
11	. 2	21	21
20	.3	22	22
1		23	23
15	. 2	24	24
21	.3	25	25
10	. 2	26	26
5	.1	27	27
5 7 3 42	.1	28	28
3		29	29
42	.7	30	30
5 18	.1	31	31
18	.3	32	32
7	.1	33	33
4	.1	34	34
12	.2	35	35
11	. 2	36	36

WKSLOOK - HOW MANY OF THESE WEEKS WERE SPENT LOOKING FOR A FULL-TIME JOB?

FREQ	PERCENT	VALUE	MEANING
2		37	37
3		39	39
28	.4	40	40
3		41	41
		42	42
3 5 3	.1	43	43
3		44	44
14	. 2	45	45
5	.1	46	46
4	. 1	47	47
5	.1	48	48
6	.1	49	49
10	. 2	50	50
3		51	51
148	2.3	52	52
6374	99.9	TOTALS	

PERCENT TOTAL DOES NOT = 100 DUE TO ROUNDING ERROR.

LOCATIONS IN 1986 SURVEY

	LUCA	TONS IN	1900 301141	• I
	A	В	C	D
Q18	8 (Q188	Q188	Q157

ITEM HISTORY 1983 1984 1982 1985 YES YES NA

WKSWORKP - DURING THE PAST YEAR, HOW MANY WEEKS WERE YOU WORKING A PART-TIME JOB?

RAW DATA

| COLS | LENGTH | | 1289-1290 | 2

SAS DATASET POSITION 634

FREQ	PERCENT	VALUE	MEANING
678	10.6		NO RESPONSE
4	.1	A	MULTIPLE RESPONSE ERROR
46	.7	В	OUT OF RANGE
1791	28.1	0	00
76	1.2	1	01
93	1.5	2	02
94	1.5	3	03
123	1.9	4	04
74	1.2	5 6	05
70	1.1	6	06
44	.7	7 8	07
128	2.0	8	08
65	1.0	9	09
195	3.1	10	10
34	.5	11	11
200	3.1	12	12
20	.3	13	13
37	.6	14	14
60	.9	15	15
78	1.2	16	16
			(CONTINUED)

WKSWORKP - DURING THE PAST YEAR, HOW MANY WEEKS WERE YOU WORKING A PART-TIME JOB?

FREQ	PERCENT	VALUE	MEANING
17	.3	17	17
36	.6	18	18
22	.3	19	19
209	3.3	20	20
28	.4	21	21
54	.8	22	22
14	. 2	23	23
76	1.2	24	24
67	1.1	25	25
66	1.0	26	26
22	.3	27	27
44	.7	28	28
13	. 2	29	29
169	2.7	30	30
13	.2	31	31
85	1.3	32	32
22	.3	33	33
22	.3	34	34
71	1.1	35	35
73	1.1	36	36
			CONTINUED

WKSWORKP - DURING THE PAST YEAR, HOW MANY WEEKS WERE YOU WORKING A PART-TIME JOB?

FREQ	PERCENT	VALUE	MEANING
13	. 2	37	37
33	.5	38	38
14	.2	39	39
199	3.1	40	40
16	.3	41	41
34	.5	42	42
12	. 2	43	43
46	.7	44	44
62	1.0	45	45
30	.5	46	46
14	.2	47	47
74	1.2	48	48
28	. 4	49	49
95	1.5	50	50
21	.3	51	51
650	10.2	52	52
6374	99.7	TOTALS	

PERCENT TOTAL DOES NOT = 100 DUE TO ROUNDING ERROR.

LOCATIONS IN 1986 SURVEY

A B C D

Q189 Q189 Q189 Q158

		ISTORY	
1982	1983	1984	1985
NA	NA	NA	YES

WKSLOOKP - DURING THE PAST YEAR, HOW MANY WEEKS WERE YOU LOOKING FOR A PART-TIME JOB?

RAW DATA

COLS	LENGTH	
1291-1292	2	

SAS	DATASET	POSITION
	635	

FREQ	PERCENT	VALUE	MEANING
944	14.8	•	NO RESPONSE
6	.1	Α	MULTIPLE RESPONSE ERROR
18	.3	В	OUT OF RANGE
3106	48.7	0	00
567	8.9	1	01
333	5.2	2	02
171	2.7	3	03
143	2.2	4	04
99	1.6	5	05
37	.6	6	06
17	.3	7	07
48	.8	8	08
22	.3	9	09
173	2.7	10	10
23	. 4	11	111
76	1.2	12	12
19	.3	13	13
13	.2	14	14
35	.5	15	15
14	.2	16	16

WKSLOOKP - DURING THE PAST YEAR, HOW MANY WEEKS WERE YOU LOOKING FOR A PART-TIME JOB?

FREQ	PERCENT	VALUE	MEANING
6	.1	17	17
3 5 75		18	18
5	.1	19	19
75	1.2	20	20
12	.2	21	21
14	.2	22	22
8	.1	23	23
16	.3	24	24
21	.3	25	25
13	.2	26	26
4	.1	27	27
8	.1	28	28
4	.1	29	29
53 8	.8	30	30
8	.1	31	31
13	.2	32	32
9	.1	33	33
9 7	.1	34	34
12	.2	35	35
10	. 2	36	36

WKSLOOKP - DURING THE PAST YEAR, HOW MANY WEEKS WERE YOU LOOKING FOR A PART-TIME JOB?

FREQ	PERCENT	VALUE	MEANING
7	.1	37	37
2		38	38
1		39	39
28	. 4	40	40
1		41	41
7	.1	42	42
3	_	43	43
3		44	44
3 5	.1	45	45
7	.1	46	46
4	.1	47	47
7	.1	48	48
18	.3	50	50
3	-	51	51
113	1.8	52	52
6374	99.8	TOTALS	

PERCENT TOTAL DOES NOT = 100 DUE TO ROUNDING ERROR.

LOCATIONS IN 1986 SURVEY					
	A	В	С	D	
	Q190	Q190	Q190	Q159	

		ITEM H	ISTORY		
	1982	1983	1984	1985	
ļ	NA	NA	NA	YES	

T208 - IN THE LAST YEAR, HOW MANY DIFFERENT EMPLOYERS HAVE YOU WORKED FOR?

	RAW DA	ATA	
1	COLS	LENGTH	
	1293-1294	2	

SAS	DATASET	POSITION
	636	

FREQ	PERCENT	VALUE	MEANING
520	8.2		NO RESPONSE
7	.1	A	MULTIPLE RESPONSE ERROR
1163	18.2	0	NONE
2148	33.7	1	. 1
1552	24.3	2	2
603	9.5	3	3
217	3.4	4	4
66	1.0	5	5
33	.5	6	6
19	.3	7	7
6	.1	8	8
40	.6	9	9 OR MORE
6374	99.9	TOTALS	

PERCENT TOTAL DOES NOT = 100 DUE TO ROUNDING ERROR.

LOCATIONS IN 1986 SURVEY

20011110110 111 1300 0011121				
A	В	C	D	
Q192	Q192	Q192	Q160	

17EM HISTORY
1982 1983 1984 1985
NA YES NA NA

- IN THE LAST YEAR, HOW MUCH DID YOU EARN (BEFORE TAXES)
FROM ALL THE DIFFERENT KINDS OF WORK YOU DID? (INCLUDE WAGES, SALARIES, TIPS, AND COMMISSIONS.)

RAW DATA

| COLS | LENGTH | 1295-1296 | 2

SAS	DATASET	POSITION
	637	

FREQ	PERCENT	VALUE	MEANING
655	10.3		NO RESPONSE
4	.1	A	MULTIPLE RESPONSE ERROR
817	12.8	A 0	I HAD NO EARNINGS IN THE LAST YEAR.
2015	31.6	1	LESS THAN \$2,599 A YEAR (LESS THAN \$50 A WEEK)
1450	22.7	2	\$2,600-\$5,199 A YEAR (ABOUT \$50-\$99 A WEEK
908	14.2	3	\$5,200-\$10,399 A YEAR (ABOUT \$100-\$199 A WEEK)
303	4.8	4	\$10,400-\$15,599 A YEAR (ABOUT \$200-\$299 A WEEK)
116	1.8	5	\$15,600-\$20,799 A YEAR (ABOUT \$300-\$399 A WEEK)
55	.9	6	\$20,800-\$25,999 A YEAR (ABOUT \$400-\$499 A WEEK)
19	.3	7	\$26,000-\$31,199 A YEAR (ABOUT \$500-\$599 A WEEK)
9	.1	8	\$31,200-\$36,399 A YEAR (ABOUT \$600-\$699 A WEEK)
6	.1	9	\$36,400-\$41,599 A YEAR (ABOUT \$700-\$799 A WEEK)

X210 - IN THE LAST YEAR, HOW MUCH DID YOU EARN (BEFORE TAXES) FROM ALL THE DIFFERENT KINDS OF WORK YOU DID? (INCLUDE WAGES, SALARIES, TIPS, AND COMMISSIONS.)

FREQ	PERCENT	VALUE	MEANING
2			\$41,600-\$46,799 A YEAR (ABOUT \$800-\$899 A WEEK)
15	.2	11	\$46,800 OR MORE A YEAR (ABOUT \$900 OR MORE A WEEK)
6374	99.9	TOTALS	

PERCENT TOTAL DOES NOT = 100 DUE TO ROUNDING ERROR.

	ITEM H	ISTORY	
1982	1983	1984	1985
NA	NA	CHN^	CHN^

X211 - WHAT TYPE OF JOB WERE YOU LAST WORKING?

RAW DATA

| COLS | LENGTH | | 1297-1298 | 2

SAS	DATASET	POSITION
	638	

FREQ	PERCENT	VALUE	MEANING
490	7.7		NO RESPONSE
197	3.1	A	MULTIPLE RESPONSE ERROR
446	7.0	12	SALESWORKER (EXAMPLES: RETAIL SALESCLERK,
			REAL ESTATE AGENT, DOOR-TO-DOOR SALESPERSON,
			NEWSPAPER CARRIER)
350	5.5	13	OFFICE AND CLERICAL WORKER (EXAMPLES:
	1.550,000		SHIPPING CLERK, MAIL CARRIER, SECRETARY,
			TYPIST, KEYPUNCH OPERATOR, CASHIER,
			BOOKKEEPER)
1288	20.2	14	SERVICE OR RESTAURANT WORKER (EXAMPLES:
			CLEANING PERSON, DISHWASHER, COOK, WAITRESS)
507	8.0	15	TRADES OR CRAFTS WORKER (EXAMPLES: MECHANIC
	1 1		OR REPAIRMAN, BAKER, PLUMBER, CARPENTER,
	24502		PAINTER, ELECTRICIAN)
82	1.3	16	TRANSPORTATION OPERATOR (EXAMPLES: CAB, BUS,
			OR TRUCK DRIVER)
237	3.7	17	MANUFACTURING OR PRODUCING (EXAMPLES:
			ASSEMBLY LINE WORKER, MILL WORKER, PACKAGER,
	17471.000.1	07.2-	MEAT-CUTTER, FORK-LIFT OPERATOR)
98	1.5	18	PROTECTION SERVICE (EXAMPLES: POLICE,

X211 - WHAT TYPE OF JOB WERE YOU LAST WORKING?

FREQ	PERCENT	VALUE	MEANING
		34-342	SECURITY GUARD, FIREFIGHTER, PARK RANGER)
67	1.1	19	ART, ENTERTAINMENT, RECREATION (EXAMPLES:
	1000 C		DANCER, ACTOR, ATHLETE, MUSICIAN, ARTIST)
699	11.0	20	LABORER, EXCEPT ON FARM (EXAMPLES:
			CONSTRUCTION, LABORER, GARDENER, TRUCK
			LOADER, WAREHOUSE PERSON)
287	4.5	23	FARM LABORER
17	.3	24	PARAPROFESSIONAL (EXAMPLES: DENTAL ASSISTANT,
			NURSE'S OR TEACHER'S AIDE, PARAMEDIC,
			PARALEGAL)
55	.9	25	PROFESSIONAL (EXAMPLES: DOCTOR, LAWYER,
			TEACHER, MINISTER, ACCOUNTANT)
79	1.2	26	TECHNICAL (EXAMPLES: DRAFTSMAN, MEDICAL OR
			LAB TECHNICIAN, COMPUTER PROGRAMMER, PILOT)
76	1.2	27	MANAGER OR ADMINISTRATOR, EXCEPT ON FARM
			(EXAMPLES: SALES OR OFFICE MANAGER, SCHOOL
			ADMINISTRATOR, BUYER)
69	1.1	28	OWNER OR PROPRIETOR (EXAMPLES: CONTRACTOR,
			RESTAURANT OWNER, SMALL BUSINESS OWNER)
121	1.9	29	FARMER OR FARM MANAGER

X211 - WHAT TYPE OF JOB WERE YOU LAST WORKING?

FREQ	PERCENT		
514			I HAD NOT WORKED FOR PAY BEFORE JOINING THE
695	10.9	46	I AM NOT SURE WHICH CATEGORY.
6374	100.2	TOTALS	

PERCENT TOTAL DOES NOT = 100 DUE TO ROUNDING ERROR.

L	OCATIONS IN	1 1986 SUR	VEY
Α	В	С	D
Q194	Q194	Q194	Q162

		ITEM H			
•	1982	1983	1984	1985	ĺ
	NA	CHN*	CHN*	CHN*	ı

- HOW MUCH DID YOU EARN (BEFORE TAXES) IN THE MONTH BEFORE YOU ENLISTED (SIGNED YOUR CONTRACT)?

RAW DA	ATA
COLS	LENGTH
1299-1300	2

SAS	DATASET	POSITION
	639	

FREQ	PERCENT	VALUE	MEANING
654	10.3	•	NO RESPONSE
8	.1	A	MULTIPLE RESPONSE ERROR
1460	22.9	1	\$0
898	14.1	2	\$1-99 PER MONTH
746	11.7	3	\$100-199 PER MONTH
732	11.5	4	\$200-299 PER MONTH
516	8.1	5	\$300-399 PER MONTH
450	7.1	6	\$400-499 PER MONTH
253	4.0	7	\$500-599 PER MONTH
260	4.1	8	\$600-799 PER MONTH
202	3.2	9	\$800-999 PER MONTH
195	3.1	10	OVER \$1000 PER MONTH
6374	100.2	TOTALS	

PERCENT TOTAL DOES NOT = 100 DUE TO ROUNDING ERROR.

LOCATIONS IN 1986 SURVEY

	ECONTIONS II	1 1700 0011	V	
A	В	С	D	Ī
Q195	Q195	Q195	Q163	l

		ITEM H	ISTORY	
•	1982	1983	1984	1985
	YES	YES	YES-	YES

V212 - WHAT TYPE OF PART-TIME CIVILIAN JOB COULD YOU GET IF YOU WERE NOT ENTERING THE ARMY?

RAW DATA COLS LENGTH 1301-1302

1	SAS	DATASET	POSITION					
	640							

730 11.5 A MULTIPLE RESPONSE ERROR 436 6.8 12 SALESWORKER (EXAMPLES: RETAIL SALESCLERK, REAL ESTATE AGENT, DOOR-TO-DOOR SALESPERSON NEWSPAPER CARRIER) 385 6.0 13 OFFICE AND CLERICAL WORKER (EXAMPLES: SHIPPING CLERK, MAIL CARRIER, SECRETARY, TYPIST, KEYPUNCH OPERATOR, CASHIER,
SALESWORKER (EXAMPLES: RETAIL SALESCLERK, REAL ESTATE AGENT, DOOR-TO-DOOR SALESPERSON NEWSPAPER CARRIER) OFFICE AND CLERICAL WORKER (EXAMPLES: SHIPPING CLERK, MAIL CARRIER, SECRETARY, TYPIST, KEYPUNCH OPERATOR, CASHIER,
REAL ESTATE AGENT, DOOR-TO-DOOR SALESPERSO NEWSPAPER CARRIER) OFFICE AND CLERICAL WORKER (EXAMPLES: SHIPPING CLERK, MAIL CARRIER, SECRETARY, TYPIST, KEYPUNCH OPERATOR, CASHIER,
NEWSPAPER CARRIER) OFFICE AND CLERICAL WORKER (EXAMPLES: SHIPPING CLERK, MAIL CARRIER, SECRETARY, TYPIST, KEYPUNCH OPERATOR, CASHIER,
385 6.0 13 OFFICE AND CLERICAL WORKER (EXAMPLES: SHIPPING CLERK, MAIL CARRIER, SECRETARY, TYPIST, KEYPUNCH OPERATOR, CASHIER,
SHIPPING CLERK, MAIL CARRIER, SECRETARY, TYPIST, KEYPUNCH OPERATOR, CASHIER,
TYPIST, KEYPUNCH OPERATOR, CASHIER,
BOOKKEEPER)
778 12.2 14 SERVICE OR RESTAURANT WORKER (EXAMPLES:
CLEANING PERSON, DISHWASHER, COOK, WAITRES
588 9.2 15 TRADES OR CRAFTS WORKER (EXAMPLES: MECHANI
OR REPAIRMAN, BAKER, PLUMBER, CARPENTER,
PAINTER, ELECTRICIAN)
112 1.8 16 TRANSPORTATION OPERATOR (EXAMPLES: CAB, BL
OR TRUCK DRIVER)
204 3.2 17 MANUFACTURING OR PRODUCING (EXAMPLES:
ASSEMBLY LINE WORKER, MILL WORKER, PACKAGE
MEAT-CUTTER, FORK-LIFT OPERATOR)
160 2.5 18 PROTECTION SERVICE (EXAMPLES: POLICE,

V212 - WHAT TYPE OF PART-TIME CIVILIAN JOB COULD YOU GET IF YOU WERE NOT ENTERING THE ARMY?

FREQ	PERCENT	VALUE	MEANING
			SECURITY GUARD, FIREFIGHTER, PARK RANGER)
108	1.7	19	ART, ENTERTAINMENT, RECREATION (EXAMPLES:
	!		DANCER, ACTOR, ATHLETE, MUSICIAN, ARTIST)
473	7.4	20	LABORER, EXCEPT ON FARM (EXAMPLES:
			CONSTRUCTION, LABORER, GARDENER, TRUCK
			LOADER, WAREHOUSE PERSON)
205	3.2	23	FARM LABORER
69	1.1	24	PARAPROFESSIONAL (EXAMPLES: DENTAL ASSISTANT,
			NURSE'S OR TEACHER'S AIDE, PARAMEDIC,
			PARALEGAL)
102	1.6	25	PROFESSIONAL (EXAMPLES: DOCTOR, LAWYER,
			TEACHER, MINISTER, ACCOUNTANT)
203	3.2	26	TECHNICAL (EXAMPLES: DRAFTSMAN, MEDICAL OR
			LAB TECHNICIAN, COMPUTER PROGRAMMER, PILOT)
100	1.6	27	MANAGER OR ADMINISTRATOR, EXCEPT ON FARM
	///		(EXAMPLES: SALES OR OFFICE MANAGER, SCHOOL
	1		ADMINISTRATOR, BUYER)
63	1.0	28	OWNER OR PROPRIETOR (EXAMPLES: CONTRACTOR,
			RESTAURANT OWNER, SMALL BUSINESS OWNER)
95	1.5	29	FARMER OR FARM MANAGER
			(CONTINUED)

V212 - WHAT TYPE OF PART-TIME CIVILIAN JOB COULD YOU GET IF YOU WERE NOT ENTERING THE ARMY?

FREQ	PERCENT	VALUE	MEANING	
1036	16.3	46	I AM NOT SURE WHICH CATEGORY.	
6374	100.1	TOTALS		

PERCENT TOTAL DOES NOT = 100 DUE TO ROUNDING ERROR.

	LOCATI	ONS	IN	1986	SURVEY	
--	--------	-----	----	------	--------	--

Α	В	С	D
			0164

ITEM HISTORY

1982	1983	1984	1985
NA	CHN^	CHN^	CHN^

T762 - IN ADDITION TO THE ARMY, DURING THE NEXT TWELVE MONTHS, WILL YOU BE:

SAS	DATASET	POSITION
	641	

FREQ	PERCENT	VALUE	MEANING
511	8.0	•	NO RESPONSE
5	.1	A	MULTIPLE RESPONSE ERROR
3528	55.3	1	IN SCHOOL FULL-TIME
1037	16.3	2	IN SCHOOL PART-TIME
1293	20.3	3	OUT OF SCHOOL
6374	100.0	TOTALS	

LOCATIONS IN 1986 SURVEY

	LU	CALLONS IN	1700 301	1700 SOUTE	
•	A	В	С	D	
				Q165	

	ITEM H	ISTORY	
1982	1983	1984	1985
NA	NA	CHN	YES

T763 - IN ADDITION TO THE ARMY, DURING THE NEXT TWELVE MONTHS, WILL YOU BE:

RAW DATA

| COLS | LENGTH | 1305-1306 | 2

SAS	DATASET	POSITION
	642	

FREQ	PERCENT	VALUE	MEANING
580	9.1		NO RESPONSE
18	.3	A	MULTIPLE RESPONSE ERROR
1297	20.3	1	WORKING FULL-TIME
2801	43.9	2	WORKING PART-TIME
882	13.8	3	NOT WORKING BUT LOOKING FOR WORK
796	12.5	4	NOT WORKING AND NOT LOOKING FOR WORK
6374	99.9	TOTALS	

PERCENT TOTAL DOES NOT = 100 DUE TO ROUNDING ERROR.

LOCATIONS IN 1986 SURVEY

A	В	С	D
			0166

ITEM HISTORY

1982	1983	1984	1985
NA	NA	CHN	YES

T764 - DO YOU HAVE A FULL-TIME JOB TO WHICH YOU WILL RETURN AFTER YOUR ARMY TRAINING?

RAW DATA

COLS	LENGTH	SAS DATASET POSITION
1307-1308	2	643

FREQ	PERCENT	VALUE	MEANING
521	8.2	•	NO RESPONSE
1		A	MULTIPLE RESPONSE ERROR
175	2.7	L	INVALID SKIP
11	.2	M	IMPLIED CONTINUATION
1047	16.4	1	YES
4619	72.5	2	NO - GO TO QUESTION #169
6374	100.0	TOTALS	

LOCATIONS IN 1986 SURVEY

200/// 10//0 11/ 1/200 00///21					
Α	В	C	D		
			Q167		

ITEM HISTORY

1982	1983	1984	1985
NA	NA	NA	YES^

Y131 - IS THIS JOB RELATED TO YOUR MILITARY OCCUPATIONAL SPECIALTY (MOS)?

RAW DATA | COLS | LENGTH | 1309-1310 | 2

SAS	DATASET	POSITION
	644	

FREQ	PERCENT	VALUE	MEANING
533	8.4		NO RESPONSE
2		Α	MULTIPLE RESPONSE ERROR
216	3.4	1	YES
1004	15.8	2	NO
4619	72.5	8	NO FULL-TIME JOB; VALID SKIP
6374	100.1	TOTALS	

PERCENT TOTAL DOES NOT = 100 DUE TO ROUNDING ERROR.

LOCATIONS IN 1986 SURVEY

	ECONTIONS IN 1300 CONVEY						
7	Α	В	С	D			
				Q168			

1982	1983	1984	1985
NA	NA	NA	NA

T765 - DO YOU HAVE A PART-TIME JOB TO WHICH YOU WILL RETURN AFTER YOUR ARMY TRAINING?

SAS	DATASET	POS	ITI	ON
	645			_

FREQ	PERCENT	VALUE	MEANING	
621	9.7		NO RESPONSE	
1		A	MULTIPLE RESPONSE ERROR	
189	3.0	L	INVALID SKIP	
14	.2	M	IMPLIED CONTINUATION	
1659	26.0	1	YES	
3890	61.0	2	NO - GO TO QUESTION #171	
6374	99.9	TOTALS		

PERCENT TOTAL DOES NOT = 100 DUE TO ROUNDING ERROR.

LOCATIONS IN 1986 SURVEY

Α	В	С	D
			Q169

1982	1983	1984	1985
NA	NA	NA	YES^

Y132 - IS THIS JOB RELATED TO YOUR MILITARY OCCUPATIONAL SPECIALTY (MOS)?

RAW DATA

COLS	LENGTH	SAS DATASET POSITION	
1313-1314	2	646	

FREQ	PERCENT	VALUE	MEANING
640	10.0		NO RESPONSE
1		A	MULTIPLE RESPONSE ERROR
242	3.8	1	YES
1601	25.1	2	NO
3890	61.0	8	NO PART-TIME JOB: VALID SKIP
6374	99.9	TOTALS	

PERCENT TOTAL DOES NOT = 100 DUE TO ROUNDING ERROR.

LOCATIONS IN 1986 SURVEY

Α	В	С	D
			Q170

1982	1983	1984	1985
NA	NA	NA	NA

Y103 - DID YOU ENLIST TO GET TRAINED IN JOB SKILLS THAT ARE REQUIRED FOR A SPECIFIC CIVILIAN JOB?

RAW D	AIA
COLS	LENGTH
1315-1316	2

SAS	DATASET	POSITION
	647	

FREQ	PERCENT	VALUE	MEANING
546	8.6	•	NO RESPONSE
114	1.8	L	INVALID SKIP
56	.9	M	IMPLIED CONTINUATION
1487	23.3	1	YES
4171	65.4	2	NO - GO TO QUESTION #173
6374	100.0	TOTALS	

		OCKITONS I	H 1300 SOUATI		
_	Α	В	С	D	T
	Q199	Q199	Q199	Q171	l

	ITEM H	ISTORY	
1982	1983	1984	1985
NA	NA	NA	NA

Y104 - WHAT TYPE OF CIVILIAN JOB?

RAW DATA

COLS	LENGTH	SAS DATASET POSITION
1317-1318	2	648

FREQ	PERCENT	VALUE	MEANING
552	8.7		NO RESPONSE
50	.8	A	MULTIPLE RESPONSE ERROR
4171	65.4	8 8	DID NOT ENLIST FOR SPECIFIC JOB SKILL:
15	.2	12	SALESWORKER (EXAMPLES: RETAIL SALESCLERK,
			REAL ESTATE AGENT, DOOR-TO-DOOR SALESPERSON,
			NEWSPAPER CARRIER)
128	2.0	13	OFFICE AND CLERICAL WORKER (EXAMPLES:
			SHIPPING CLERK, MAIL CARRIER, SECRETARY,
	1 1		TYPIST, KEYPUNCH OPERATOR, CASHIER,
			BOOKKEEPER)
46	.7	14	SERVICE OR RESTAURANT WORKER (EXAMPLES:
			CLEANING PERSON, DISHWASHER, COOK, WAITRESS)
312	4.9	15	TRADES OR CRAFTS WORKER (EXAMPLES: MECHANIC
	100500		OR REPAIRMAN, BAKER, PLUMBER, CARPENTER,
	1 1		PAINTER, ELECTRICIAN)
101	1.6	16	TRANSPORTATION OPERATOR (EXAMPLES: CAB, BUS,
			OR TRUCK DRIVER)
30	.5	17	MANUFACTURING OR PRODUCING (EXAMPLES:
			ASSEMBLY LINE WORKER, MILL WORKER, PACKAGER,
			MEAT-CUTTER, FORK-LIFT OPERATOR)

Y104 - WHAT TYPE OF CIVILIAN JOB?

FREQ	PERCENT	VALUE	MEANING
160	2.5	18	PROTECTION SERVICE (EXAMPLES: POLICE,
			SECURITY GUARD, FIREFIGHTER, PARK RANGER)
15	.2	19	ART, ENTERTAINMENT, RECREATION (EXAMPLES:
			DANCER, ACTOR, ATHLETE, MUSICIAN, ARTIST)
56	.9	20	LABORER, EXCEPT ON FARM (EXAMPLES:
			CONSTRUCTION, LABORER, GARDENER, TRUCK
			LOADER, WAREHOUSE PERSON)
6	.1	23 24	FARM LABORER
80	1.3	24	PARAPROFESSIONAL (EXAMPLES: DENTAL ASSISTANT,
	~		NURSE'S OR TEACHER'S AIDE, PARAMEDIC,
			PARALEGAL)
159	2.5	25	PROFESSIONAL (EXAMPLES: DOCTOR, LAWYER,
			TEACHER, MINISTER, ACCOUNTANT)
242	3.8	26	TECHNICAL (EXAMPLES: DRAFTSMAN, MEDICAL OR
			LAB TECHNICIAN, COMPUTER PROGRAMMER, PILOT)
42	.7	27	MANAGER OR ADMINISTRATOR, EXCEPT ON FARM
			(EXAMPLES: SALES OR OFFICE MANAGER, SCHOOL
			ADMINISTRATOR, BUYER)
13	.2	28	OWNER OR PROPRIETOR (EXAMPLES: CONTRACTOR,
4			RESTAURANT OWNER, SMALL BUSINESS OWNER)
			(CONTINUED)

Y104 - WHAT TYPE OF CIVILIAN JOB?

FREQ	PERCENT	VALUE	MEANING
7	.1	29	FARMER OR FARM MANAGER
189	3.0	50	OTHER
6374	100.1	TOTALS	

PERCENT TOTAL DOES NOT = 100 DUE TO ROUNDING ERROR.

	LOCATIONS	IN 1986 SUF	RVEY
Α	В	С	D
Q200	Q200	Q200	Q172

	ITEM H	ISTORY	
1982	1983	1984	1985
NA	NA	NA	NA

Y105 - DO YOU THINK THAT YOUR CIVILIAN JOB OF CHOICE WILL REQUIRE MORE TRAINING THAN WILL BE PROVIDED DURING YOUR MILITARY SERVICE?

RAW DATA

| COLS | LENGTH | 1319-1320 | 2

SAS	DATASET	POSITION
	649	

FREQ	PERCENT	VALUE	MEANING
654	10.3		NO RESPONSE
3		A	MULTIPLE RESPONSE ERROR
124	1.9	L	INVALID SKIP
21	.3	M	IMPLIED CONTINUATION
2542	39.9	1	YES
3030	47.5	2	NO - GO TO QUESTION #174
6374	99.9	TOTALS	

PERCENT TOTAL DOES NOT = 100 DUE TO ROUNDING ERROR.

i A	В	C	D
Q201A	Q201A	Q201A	Q173A

	I I EW H	ISTURY	
1982	1983	1984	1985
NA	NA	NA	NA

DO YOU THINK THAT YOUR CIVILIAN JOB OF CHOICE WILL REQUIRE MORE TRAINING THAN WILL BE PROVIDED DURING YOUR MILITARY SERVICE?

Y145 - IF YES - WHAT EDUCATIONAL LEVEL WILL BE REQUIRED?

RAW DA	ATA
COLS	LENGTH
1321-1322	2

SAS	DATASET	POSITION
	650	

FREQ	PERCENT	VALUE	MEANING
703	11.0		NO RESPONSE
98	1.5	A	MULTIPLE RESPONSE ERROR
217	3.4	1	HIGH SCHOOL DIPLOMA OR GED
367	5.8	2	VOCATIONAL/TECHNICAL SCHOOL PROGRAM
251	3.9	3	ASSOCIATE DEGREE (A.A.) FROM A JUNIOR OR COMMUNITY COLLEGE
1099	17.2	4	B.A. OR B.S. DEGREE
609	9.6	5	MASTER'S, DOCTORATE, OR PROFESSIONAL DEGREE
3030	47.5	8	VALID SKIP
6374	99.9	TOTALS	

PERCENT TOTAL DOES NOT = 100 DUE TO ROUNDING ERROR.

	L.	JUNITUNS IT	I 1900 SUK	VET
1	Α	В	С	D
ı	Q201B	Q201B	Q201B	Q173B

	IIEM H	ISTURY	
1982	1983	1984	1985
ALA.	I NI A	MA	ALA.

BESIDES YOURSELF, ON WHOM ARE YOU LIKELY TO RELY FOR HELP IN DECIDING ABOUT A JOB OR A CAREER?

T361A - MY FATHER (STEPFATHER)

RAW DATA

COLS LENGTH
1323-1324 2

SAS	DATASET	POSITION
	651	

FREQ	PERCENT	VALUE	MEANING
621	9.7		NO RESPONSE
3602	56.5	0	NOT MARKED
2151	33.7	1	MARKED
6374	99.9	TOTALS	

PERCENT TOTAL DOES NOT = 100 DUE TO ROUNDING ERROR.

LOCATIONS IN 1986 SURVEY

A	В	С	D
Q202A	Q202A	Q202A	Q174A

BESIDES YOURSELF, ON WHOM ARE YOU LIKELY TO RELY FOR HELP IN DECIDING ABOUT A JOB OR A CAREER?

T361B - MY MOTHER (STEPMOTHER)

RAW DATA
| COLS | LENGTH | 1325-1326 | 2

SAS	DATASET	POSITION
	652	

FREQ	PERCENT	VALUE	MEANING
621	9.7	•	NO RESPONSE
3611	56.7	0	NOT MARKED
2142	33.6	1	MARKED
6374	100.0	TOTALS	

Α	В	C	D
Q202B	Q2O2B	Q202B	Q174B

ITEM HISTORY						
1982	1983	1984	1985	T		
NA	NA	YES	NA	1		

BESIDES YOURSELF, ON WHOM ARE YOU LIKELY TO RELY FOR HELP IN DECIDING ABOUT A JOB OR A CAREER?

T361C - BROTHERS/SISTERS (STEPBROTHERS/STEPSISTERS)

RAW DATA					
COLS	LENGTH				
1327-1328	2				

SAS	DATASET	POSITION		
	653			

FREQ	PERCENT	VALUE	MEANING
621	9.7	•	NO RESPONSE
4970	78.0	0	NOT MARKED
783	12.3	1	MARKED
6374	100.0	TOTALS	

LOCATIONS IN 1986 SURVEY

	LOCATIONS IN 1300 SORVET							
T	Α	8	С	D				
4	Q202C	Q202C	Q202C	Q174C				

| TEM HISTORY | 1982 | 1983 | 1984 | 1985 | NA | NA | YES | NA

BESIDES YOURSELF, ON WHOM ARE YOU LIKELY TO RELY FOR HELP IN DECIDING ABOUT A JOB OR A CAREER?

T361D - FRIENDS AT SCHOOL OR IN MY NEIGHBORHOOD

RAW DA	ATA
COLS	LENGTH
1329-1330	2

SAS	DATASET	POSITION
	654	

FREQ	PERCENT	VALUE	MEANING
621	9.7		NO RESPONSE
4982	78.2	0	NOT MARKED
771	12.1	1	MARKED
6374	100.0	TOTALS	

Α	В	С	D
0202D	0202D	02020	01740

ı		ITEM H	ISTORY	
	1982	1983	1984	1985
	NA	NA	YES	NA

BESIDES YOURSELF, ON WHOM ARE YOU LIKELY TO RELY FOR HELP IN DECIDING ABOUT A JOB OR A CAREER?

T361E - GIRLFRIEND/BOYFRIEND/SPOUSE

RAW DA	ATA	
COLS	LENGTH	SAS DATASET POSITION
1331-1332	2	655

FREQ	PERCENT	VALUE	MEANING
621	9.7		NO RESPONSE
4215	66.1	0	NOT MARKED
1538	24.1	1	MARKED
6374	99.9	TOTALS	

PERCENT TOTAL DOES NOT = 100 DUE TO ROUNDING ERROR.

Α	В	С	D
Q202E	Q202E	Q202E	Q174E

		LIEN D	IJONI	
1	1982	1983	1984	1985
ĺ	NA	NA	YES	NA

BESIDES YOURSELF, ON WHOM ARE YOU LIKELY TO RELY FOR HELP IN DECIDING ABOUT A JOB OR A CAREER?

T361F - TEACHER (S)

RAW DATA

COLS	LENGTH	SAS DATASET POSITION
1333-1334	2	656

FREQ	PERCENT	VALUE	MEANING
621	9.7		NO RESPONSE
5154	80.9	0	NOT MARKED
599	9.4		MARKED
6374	100.0	TOTALS	

LOCATIONS IN 1986 SURVEY

A	В	С	D
Q202F	Q202F	Q202F	Q174F

1982	1983	1984	1985
NA	NA	YES	NA

BESIDES YOURSELF, ON WHOM ARE YOU LIKELY TO RELY FOR HELP IN DECIDING ABOUT A JOB OR A CAREER?

T361G - SCHOOL GUIDANCE/CAREER COUNSELORS

RAW DA	ATA	and the second second second second
COLS	LENGTH	SAS DATASET POSITION
1335-1336	2	657

FREQ	PERCENT	VALUE	MEANING
621	9.7		NO RESPONSE
4835	75.9	0	NOT MARKED
918	14.4		MARKED
6374	100.0	TOTALS	

LOCATIONS IN 1986 SURVEY

	EGONTIONS IN 1300 SOUTE					
Ī	Α	В	С	D		
۱	Q202G	Q202G	Q202G	Q174G		

| TEM HISTORY | 1982 | 1983 | 1984 | 1985 | NA | NA | YES | NA

BESIDES YOURSELF, ON WHOM ARE YOU LIKELY TO RELY FOR HELP IN DECIDING ABOUT A JOB OR A CAREER?

T361H - MILITARY RECRUITERS

RAW DA	ATA
COLS	LENGTH
1337-1338	2

SAS	DATASET	POSITI	ON
	658		

FREQ	PERCENT	VALUE	MEANING
621	9.7		NO RESPONSE
5246	82.3	0	NOT MARKED
507	8.0	1	MARKED
6374	100.0	TOTALS	

LOCATIONS IN 1986 SURVEY

A	В	С	D
Q202H	Q202H	Q202H	Q174H

BESIDES YOURSELF, ON WHOM ARE YOU LIKELY TO RELY FOR HELP IN DECIDING ABOUT A JOB OR A CAREER?

T3611 - OTHERS

RAW DA	ATA
COLS	LENGTH
1339-1340	2

SAS	DATASET	POSITION
	659	

FREQ	PERCENT	VALUE	MEANING
621	9.7	•	NO RESPONSE
5061	79.4	0	NOT MARKED
692	10.9	11	MARKED
6374	100.0	TOTALS	

Α	В	С	D
Q2021	Q2021	Q202 I	Q1741

		ITEM H	ISTORY		
1	1982	1983	1984	1985	Ī
	NA	NA	YES	NA	l

BESIDES YOURSELF, ON WHOM ARE YOU LIKELY TO RELY FOR HELP IN DECIDING ABOUT A JOB OR A CAREER?

T361J - NO ONE BUT MYSELF

RAW DA	ATA
COLS	LENGTH
1341-1342	2

SAS	DATASET	POSITION
	660	

FREQ	PERCENT	VALUE	MEANING
621	9.7		NO RESPONSE
213	3.3	A	MULTIPLE RESPONSE ERROR
3909	61.3	0	NOT MARKED
1631	25.6	1	MARKED
6374	99.9	TOTALS	

PERCENT TOTAL DOES NOT = 100 DUE TO ROUNDING ERROR.

LOCATIONS IN 1986 SURVEY

A	В	С	D
Q202J	Q202J	Q202J	Q174J

| TEM HISTORY | 1982 | 1983 | 1984 | 1985 | | NA | NA | YES | NA

TO WHOM WOULD YOU MOST LIKELY GO TO SEEK INFORMATION ABOUT A CAREER OR JOB SELECTION?

T362A - MY FATHER (STEPFATHER)

RAW DATA				
COLS	LENGTH			
1343-1344	2			

SAS	DATASET	POSITION
	661	

FREQ	PERCENT	VALUE	MEANING
646	10.1	•	NO RESPONSE .
3888	61.0	0	NOT MARKED
1840	28.9	1	MARKED
6374	100.0	TOTALS	

L. 1	ECCATIONS IN 1900 SURVET				
A	В	С	D		
Q203A	Q203A	Q203A	Q175A		

ITEM HISTORY					
1982	1983	1984	1985		
NA	NA	YES	NA		

TO WHOM WOULD YOU MOST LIKELY GO TO SEEK INFORMATION ABOUT A CAREER OR JOB SELECTION?

T362B - MY MOTHER (STEPMOTHER)

RAW DATA

COLS	LENGTH	SAS DATASET POSITION
1345-1346	2	662
		

FREQ	PERCENT	VALUE	MEANING
646	10.1		NO RESPONSE
4289	67.3	0	NOT MARKED
1439	22.6	1	MARKED
6374	100.0	TOTALS	

LOCATIONS IN 1986 SURVEY ITEM HISTORY

A	В	С	D
Q203B	Q203B	Q203B	Q175B

1982	1983	1984	1985
NA	NA	YES	NA

TO WHOM WOULD YOU MOST LIKELY GO TO SEEK INFORMATION ABOUT A CAREER OR JOB SELECTION?

T362C - BROTHERS/SISTERS (STEPBROTHERS/STEPSISTERS)

RAW DATA

COLS | LENGTH

1347-1348 | 2

SAS DATASET POSITION 663

FREQ	PERCENT	VALUE	MEANING
646	10.1		NO RESPONSE
5194	81.5	0	NOT MARKED
534	8.4		MARKED
6374	100.0	TOTALS	

LOCATIONS IN 1986 SURVEY

A	В	C	D
Q203C	Q203C	Q203C	Q175C

1982	1983	1984	1985
NA	NA	YES	NA

TO WHOM WOULD YOU MOST LIKELY GO TO SEEK INFORMATION ABOUT A CAREER OR JOB SELECTION?

T362D - FRIENDS AT SCHOOL OR IN MY NEIGHBORHOOD

	RAW DA	ATA
1	COLS	LENGTH
	1340-1350	2

SAS	DATASET	POSITION
	664	

FREQ	PERCENT	VALUE	MEANING
646	10.1	•	NO RESPONSE
5151	80.8	0	NOT MARKED
577	9.1	1	MARKED
6374	100.0	TOTALS	

LOCATIONS IN 1986 SURVEY

A	В	С	D
203D	Q203D	Q203D	Q175D

| TEM HISTORY | 1982 | 1983 | 1984 | 1985 | NA | NA | YES | NA |

TO WHOM WOULD YOU MOST LIKELY GO TO SEEK INFORMATION ABOUT A CAREER OR JOB SELECTION?

T362E - GIRLFRIEND/BOYFRIEND/SPOUSE

RAW DATA	A STATE OF THE PARTY OF THE PAR
COLS LENGTH	SAS DATASET POSITION
1351-1352 2	665

FREQ	PERCENT	VALUE	MEANING
646	10.1		NO RESPONSE
4978	78.1	0	NOT MARKED
750	11.8	1	MARKED
6374	100.0	TOTALS	

L	DCATIONS II	N 1986 SUR	VEY		IIEM H	ISTORY		
Α	В	С	D	1982	1983	1984	1985	T
Q203E	Q203E	Q203E	Q175E	NA	NA	YES	NA	1

TO WHOM WOULD YOU MOST LIKELY GO TO SEEK INFORMATION ABOUT A CAREER OR JOB SELECTION?

T362F - TEACHER (S)

RAW DA	ATA
COLS	LENGTH
353-1354	2

SAS	DATASET	POSITION
	666	

FREQ	PERCENT	VALUE	MEANING
646	10.1		NO RESPONSE
4974	78.0	0	NOT MARKED
754	11.8	1	MARKED
6374	99.9	TOTALS	

PERCENT TOTAL DOES NOT = 100 DUE TO ROUNDING ERROR.

LOCATIONS IN 1986 SURVEY

A	В	C	D
0203F	0203F	0203F	0175F

| TEM HISTORY | 1982 | 1983 | 1984 | 1985 | NA | YES | NA

TO WHOM WOULD YOU MOST LIKELY GO TO SEEK INFORMATION ABOUT A CAREER OR JOB SELECTION?

T362G - SCHOOL GUIDANCE/CAREER COUNSELORS

AIA
LENGTH
2

SAS	DATASET	POSITION
	667	

FREQ	PERCENT	VALUE	MEANING
646	10.1	===	NO RESPONSE
3902	61.2	0	NOT MARKED
1826	28.6	1	MARKED
6374	99.9	TOTALS	

PERCENT TOTAL DOES NOT = 100 DUE TO ROUNDING ERROR.

Α	В	С	D
Q203G	Q203G	Q203G	Q175G

0.0	I I EM H	11210KT	
1982	1983	1984	1985
NA	NA	YES	NA

TO WHOM WOULD YOU MOST LIKELY GO TO SEEK INFORMATION ABOUT A CAREER OR JOB SELECTION?

T362H - MILITARY RECRUITERS

RAW DA	ATA
COLS	LENGTH
357-1358	2

SAS	DATASET	POSITION
777	668	

FREQ	PERCENT	VALUE	MEANING
646	10.1		NO RESPONSE
5001	78.5	0	NOT MARKED
727	11.4	1	MARKED
6374	100.0	TOTALS	

A	T B	C	D
0203H	0203H	0203H	0175H

	ITEM H	ISTORY	
1982	1983	1984	1985
NA	NA	YES	NA

TO WHOM WOULD YOU MOST LIKELY GO TO SEEK INFORMATION ABOUT A CAREER OR JOB SELECTION?

T3621 - OTHERS

RAW DATA		
COLS	LENGTH	
1359-1360	2	

SAS	DATASET	POSITION
	669	

FREQ	PERCENT	VALUE	MEANING
646	10.1		NO RESPONSE
4646	72.9	0	NOT MARKED
1082	17.0	1	MARKED
6374	100.0	TOTALS	

LOCATIONS IN 1986 SURVEY

	DUALITUNS II	IS IN 1900 SURVET		
Α	В	С	D	
Q2031	Q2031	Q2031	Q1751	

| TEM HISTORY | 1982 | 1983 | 1984 | 1985 | NA | NA | YES | NA

TO WHOM WOULD YOU MOST LIKELY GO TO SEEK INFORMATION ABOUT A CAREER OR JOB SELECTION?

T362J - NO ONE BUT MYSELF

RAW DA	ATA		
COLS	LENGTH		
61-1262	2		

SAS	DATASET	POSITIO	N
	670		_

FREQ	PERCENT	VALUE	MEANING
646	10.1	•	NO RESPONSE
133	2.1	A	MULTIPLE RESPONSE ERROR
4841	75.9	0	NOT MARKED
754	11.8	1	MARKED
6374	99.9	TOTALS	

PERCENT TOTAL DOES NOT = 100 DUE TO ROUNDING ERROR.

LOCATIONS IN 1986 SURVEY

	Α	В	С	D	Ī	
	Q203J	Q203J	Q203J	Q175J	l	

| TEM HISTORY | 1982 | 1983 | 1984 | 1985 | NA | YES | NA

X157 - HAS YOUR FATHER (OR MALE GUARDIAN) EVER SERVED OR IS HE NOW SERVING IN THE MIL TARY?

RAW DATA

| COLS | LENGTH | 1363-1364 | 2

SAS	DATASET	POS	ITI	ON
	671			

FREQ	PERCENT	VALUE	MEANING
635	10.0	•	NO RESPONSE
24	. 4	A	MULTIPLE RESPONSE ERROR
9	.1	L	INVALID SKIP
16	.3	М	IMPLIED CONTINUATION
3181	49.9	1	YES
2152	33.8	2	NO - GO TO QUESTION #177
49	-8	7	DOES NOT APPLY - GO TO QUESTION #177
308	4.8	8	DON'T KNOW - GO TO QUESTION #177
6374	100.1	TOTALS	

PERCENT TOTAL DOES NOT = 100 DUE TO ROUNDING ERROR.

LOCATIONS IN 1986 SURVEY

2001110110 11 1300 0011121						
A	В	С	D			
Q205A	Q205A	Q205A	Q176A			

1982	1983	1984	1985
NA	NA	CHN*	CHN^

The served or is he now serving in the military?

RAW DATA
| COLS | LENGTH | 1365-1366 | 2

SAS	DATAS	ET	POS	ITI	ON
	6	72			

FREQ	PERCENT	VALUE	MEANING
680	10.7	•	NO RESPONSE
9	.1	Α	MULTIPLE RESPONSE ERROR
3176	49.8	0	YES
2509	39.4	1	NO
6374	100.0	TOTALS	

LOCATIONS IN 1986 SURVEY

EOCATTONS IN 1300 SORVET					
•	A	В	С	D	
	Q205B01	Q205B01	Q205B01	Q176B	

1982	1983	1984	1985
NA	NA	CHN*	CHN^

MARK ALL THE BRANCHES HE HAS SERVED IN:

X157B - ARMY (REGULAR ACTIVE DUTY)

į	RAW DA	ATA
	COLS	LENGTH
1	1367-1368	2

SAS	DATASET	POSITION
	673	

FREQ	PERCENT	VALUE	MEANING
680	10.7		NO RESPONSE
4121	64.7	0	NOT MARKED
1573	24.7	1	MARKED
6374	100.1	TOTALS	

PERCENT TOTAL DOES NOT = 100 DUE TO ROUNDING ERROR.

LOCATIONS IN 1986 SURVEY

_			. 700 0011121		
Α		В	С	D	
	Q205C01	Q205C01	Q205C01	Q176C01	

1982	1983	1984	1985
NA	NA	CHN	CHN^

MARK ALL THE BRANCHES HE HAS SERVED IN:

X157C - ARMY RESERVE

RAW DA	ATA
COLS	LENGTH
1369-1370	2

SAS	DATASET	POSITION
	674	

FREQ	PERCENT	VALUE	MEANING
680	10.7		NO RESPONSE
5462	85.7	0	NOT MARKED
232	3.6	1	MARKED
6374	100.0	TOTALS	

A	В	C	D
Q205C02	Q205C02	Q205C02	Q176C02

	LIEW HIZIORA			
Ī	1982	1983	1984	1985
	NA	NA	CHN	CHN^

MARK ALL THE BRANCHES HE HAS SERVED IN:

X157D - ARMY NATIONAL GUARD

	RAW DA	ATA
1	COLS	LENGTH
	1371-1372	2

SAS	DATASET	POSITION
	675	

FREQ	PERCENT	VALUE	MEANING
680	10.7		NO RESPONSE
5266	82.6	0	NOT MARKED
428	6.7	1	MARKED
6374	100.0	TOTALS	

LOCATIONS IN 1986 SURVEY

		.,,,,,,,,,,,,,,,,,,,,,,,,,,,,,,,,,,,,,,	
Α	В	С	D
Q205C03	Q205C03	Q205C03	Q176C03

| TEM HISTORY | 1982 | 1983 | 1984 | 1985 | NA | CHN | CHN | CHN | CHN | CHN | CHN | CHN | CHN | CHN | CHN | CHN | CHN | CHN | CHN | CHN | CHN | CHN | CHN | CHN | CHN | CHN | CHN | CHN | CHN | CHN | CHN | CHN | CHN | CHN | CHN | CHN | CHN | CHN | CHN | CHN | CHN | CHN | CHN | CHN | CHN | CHN | CHN | CHN | CHN | CHN | CHN | CHN | CHN | CHN | CHN | CHN | CHN | CHN | CHN | CHN | CHN | CHN | CHN | CHN | CHN | CHN | CHN | CHN | CHN | CHN | CHN | CHN | CHN | CHN | CHN | CHN | CHN | CHN | CHN | CHN | CHN | CHN | CHN | CHN | CHN | CHN | CHN | CHN | CHN | CHN | CHN | CHN | CHN | CHN | CHN | CHN | CHN | CHN | CHN | CHN | CHN | CHN | CHN | CHN | CHN | CHN | CHN | CHN | CHN | CHN | CHN | CHN | CHN | CHN | CHN | CHN | CHN | CHN | CHN | CHN | CHN | CHN | CHN | CHN | CHN | CHN | CHN | CHN | CHN | CHN | CHN | CHN | CHN | CHN | CHN | CHN | CHN | CHN | CHN | CHN | CHN | CHN | CHN | CHN | CHN | CHN | CHN | CHN | CHN | CHN | CHN | CHN | CHN | CHN | CHN | CHN | CHN | CHN | CHN | CHN | CHN | CHN | CHN | CHN | CHN | CHN | CHN | CHN | CHN | CHN | CHN | CHN | CHN | CHN | CHN | CHN | CHN | CHN | CHN | CHN | CHN | CHN | CHN | CHN | CHN | CHN | CHN | CHN | CHN | CHN | CHN | CHN | CHN | CHN | CHN | CHN | CHN | CHN | CHN | CHN | CHN | CHN | CHN | CHN | CHN | CHN | CHN | CHN | CHN | CHN | CHN | CHN | CHN | CHN | CHN | CHN | CHN | CHN | CHN | CHN | CHN | CHN | CHN | CHN | CHN | CHN | CHN | CHN | CHN | CHN | CHN | CHN | CHN | CHN | CHN | CHN | CHN | CHN | CHN | CHN | CHN | CHN | CHN | CHN | CHN | CHN | CHN | CHN | CHN | CHN | CHN | CHN | CHN | CHN | CHN | CHN | CHN | CHN | CHN | CHN | CHN | CHN | CHN | CHN | CHN | CHN | CHN | CHN | CHN | CHN | CHN | CHN | CHN | CHN | CHN | CHN | CHN | CHN | CHN | CHN | CHN | CHN | CHN | CHN | CHN | CHN | CHN | CHN | CHN | CHN | CHN | CHN | CHN | CHN | CHN | CHN | CHN | CHN | CHN | CHN | CHN | CHN | CHN | CHN | CHN | CHN | CHN | CHN | CHN | CHN | CHN | CHN | CHN | CHN | CHN | CHN | CHN | CHN | CHN | CHN | CHN | CHN | CHN | CHN | CHN | CHN | CHN | CHN | CHN | CHN | CHN | CHN | CHN | CHN | CHN | CHN | CHN | CHN |

MARK ALL THE BRANCHES HE HAS SERVED IN:

X157E - AIR FORCE (REGULAR ACTIVE DUTY)

RAW DA	ATA
COLS	LENGTH
1373-1374	2

SAS	DATASET	POSITION
	676	

FREQ	PERCENT	VALUE	MEANING
680	10.7		NO RESPONSE
5191	81.4	0	NOT MARKED
503	7.9	1	MARKED
6374	100.0	TOTALS	

Α	В	С	D
Q205C04	Q205C04	Q205C04	Q176C04

	ITEM H	ISTORY		
1982	1983	1984	1985	Ī
NA	NA	CHN	CHN^	l

MARK ALL THE BRANCHES HE HAS SERVED IN:

X157F - AIR FORCE RESERVE

RAW DA	ATA
COLS	LENGTH
1375-1376	2

SAS	DATASET	POSITION
	677	

FREQ	PERCENT	VALUE	MEANING
680	10.7	•	NO RESPONSE
5659	88.8	0	NOT MARKED
35	.5		MARKED
6374	100.0	TOTALS	

LOCATIONS IN 1986 SURVEY

A	В	C	D
Q205C05	Q205C05	Q205C05	Q176C05

MARK ALL THE BRANCHES HE HAS SERVED IN:

X157G - AIR NATIONAL GUARD

RAW DATA		
COLS	LENGTH	
1377-1378	2	

SAS	DATASET	POSITION
	678	

FREQ	PERCENT	VALUE	MEANING
680	10.7	•	NO RESPONSE
5654	88.7	0	NOT MARKED
40	.6	11_	MARKED
6374	100.0	TOTALS	

LOCATIONS IN 1986 SURVEY

A	A B C		D
Q205C06	Q205C06	Q205C06	Q176C06

| TEM HISTORY | 1982 | 1983 | 1984 | 1985 | NA | NA | CHN^ | CHN^ |

MARK ALL THE BRANCHES HE HAS SERVED IN:

X157H - NAVY (REGULAR ACTIVE DUTY)

RAW DA	ATA
COLS	LENGTH
1379-1380	2

SAS	DATASET	POSITION
	679	

FREQ	PERCENT	VALUE	MEANING
680	10.7	•	NO RESPONSE
5159	80.9	0	NOT MARKED
535	8.4	1	MARKED
6374	100.0	TOTALS	

LOCATIONS IN 1986 SURVEY

200811000 10 1300 130021				
A B		С	D	
Q205C07	Q205C07	Q205C07	Q176C07	

1982	1983	1984	1985
NA	NA	CHN	CHN^

MARK ALL THE BRANCHES HE HAS SERVED IN:

X1571 - NAVY RESERVE

DALL	DATA
KAW	DATA

COLS	LENGTH	SAS DATASET POSITION
1381-1382	2	680

FREQ	PERCENT	VALUE	MEANING
680	10.7		NO RESPONSE
5620	88.2	0	NOT MARKED
74	1.2	1	MARKED
6374	100.1	TOTALS	

PERCENT TOTAL DOES NOT = 100 DUE TO ROUNDING ERROR.

LOCATIONS IN 1986 SURVEY

Τ	A	В	С	D
1	Q205C08	Q205C08	Q205C08	Q176C08

1982	1983	1984	1985
NA	NA	CHN	CHN^

MARK ALL THE BRANCHES HE HAS SERVED IN:

X157J - MARINE CORPS (REGULAR ACTIVE DUTY)

RAW DA	ATA
COLS	LENGTH
1383-1384	2

SAS	DATASET	POSITION
	681	

FREQ	PERCENT	VALUE	MEANING
680	10.7		NO RESPONSE
5441	85.4	0	NOT MARKED
253	4.0	1	MARKED
6374	100.1	TOTALS	

PERCENT TOTAL DOES NOT = 100 DUE TO ROUNDING ERROR.

LOCATIONS IN 1986 SURVEY

Ī	Α	В	С	D
1	Q205C09	Q205C09	Q205C09	Q176C09

1982	1983	1984	1985
NA	NA	CHN	CHN^

MARK ALL THE BRANCHES HE HAS SERVED IN:

X157K - MARINE CORPS RESERVE

RAW DATA

COLS	LENGTH	SAS DATASET POSITION
1385-1386	2	682

FREQ	PERCENT	VALUE	MEANING
680	10.7	•	NO RESPONSE
5671	89.0	0	NOT MARKED
23	.4	1_	MARKED
6374	100.1	TOTALS	

PERCENT TOTAL DOES NOT = 100 DUE TO ROUNDING ERROR.

LOCATIONS IN 1986 SURVEY

•	Α	В	С	D	•	
	Q205C10	Q205C10	Q205C10	Q176C10		

ITEM HISTORY
11982 | 1983 | 1984 | 1985

1982	1983	1984	1985
NA	NA	CHN	CHN^

MARK ALL THE BRANCHES HE HAS SERVED IN:

X157L - COAST GUARD

RAW DA	ATA
COLS	LENGTH
1387-1388	2

SAS	DATASET	POSITION
	683	

FREQ	PERCENT	VALUE	MEANING
680	10.7	•	NO RESPONSE
5666	88.9	0	NOT MARKED
28	.4	1	MARKED
6374	100.0	TOTALS	

LOCATIONS IN 1986 SURVEY

	LU	CALLONS IN	1300 30114	- 1	
Α		В	С	D	
	Q205C11	Q205C11	Q205C11	Q176C11	

	IIEM H	ISTURT	
1982	1983	1984	1985
NA	NA	NA	NA

T163 - WHAT IS THE HIGHEST LEVEL OF SCHOOL YOUR FATHER (OR MALE GUARDIAN) COMPLETED?

RAW DATA

| COLS | LENGTH | 1389-1390 | 2

SAS	DATASET	POSITION
	684	

FREQ	PERCENT	VALUE	MEANING
668	10.5	•	NO RESPONSE
22	.3	A	MULTIPLE RESPONSE ERROR
494	7.8	1	8TH OR BELOW
183	2.9	2	9ТН
228	3.6	3	10TH
246	3.9	4	11TH
1824	28.6	5	12TH
205	3.2	6	1 YEAR OF COLLEGE
465	7.3	7	2 YEARS OF COLLEGE
119	1.9	8	3 YEARS OF COLLEGE
977	15.3	9	4 OR MORE YEARS OF COLLEGE
943	14.8	98	I DON'T KNOW
6374	100.1	TOTALS	

PERCENT TOTAL DOES NOT = 100 DUE TO ROUNDING ERROR.

LOCATIONS IN 1986 SURVEY

A	В	С	D
Q206	Q206	Q206	Q177

| TEM HISTORY | 1982 | 1983 | 1984 | 1985 | NA | YES+ | YES |

- WHAT IS THE HIGHEST DIPLOMA OR DEGREE THAT YOUR FATHER (OR MALE GUARDIAN) HAS RECEIVED?

RAW DATA

| COLS | LENGTH | 1391-1392 | 2

SAS	DATASET	POSITION
	685	

FREQ	PERCENT	VALUE	MEANING
693	10.9		NO RESPONSE
21	.3	A	MULTIPLE RESPONSE ERROR
395	6.2	1	MASTERS, DOCTORATE, OR PROFESSIONAL
538	8.4	2	B.A. OR B.S. DEGREE
308	4.8	3	ASSOCIATE DEGREE (A.A.) FROM A JUNIOR OR
			COMMUNITY COLLEGE
1849	29.0	4	A HIGH SCHOOL DIPLOMA
273	4.3	5	A GED CERTIFICATE
835	13.1	6	NONE OF THE ABOVE
1462	22.9	8	I DON'T KNOW
6374	99.9	TOTALS	

PERCENT TOTAL DOES NOT = 100 DUE TO ROUNDING ERROR.

LOCATIONS IN 1986 SURVEY

		OCATIONS I	N 1300 30K	A F 1
•	Α	В	С	D
Q207		Q207	Q207	Q178

| TEM HISTORY | 1982 | 1983 | 1984 | 1985 | NA | YES+ | YES+ | YES

Y106 - HAS YOUR FATHER (OR MALE GUARDIAN) COMPLETED A VOCATIONAL OR TECHNICAL SCHOOL PROGRAM?

RAW DATA

COLS	LENGTH	SAS DATASET POSITION
1393-1394	2	686

FREQ	PERCENT	VALUE	MEANING
868	13.6		NO RESPONSE
4	.1	Α	MULTIPLE RESPONSE ERROR
1641	25.7	1	YES
3861	60.6	2	NO
6374	100.0	TOTALS	

LOCATIONS IN 1986 SURVEY

	20011110110 111 1300 0011121			
Α	В	C	D	
Q208	Q208	Q208	Q179	

| TEM HISTORY | 1982 | 1983 | 1984 | 1985 | NA | NA | NA | NA |

- WHAT IS THE HIGHEST LEVEL OF SCHOOL YOUR MOTHER (OR T165 FEMALE GUARDIAN) COMPLETED?

RAW DATA LENGTH COLS 1395-1396

SAS	DATASET	POSITION
	687	

FREQ	PERCENT	VALUE	MEANING
685	10.7		NO RESPONSE
20	.3	A	MULTIPLE RESPONSE ERROR
264	4.1	1	8TH OR BELOW
180	2.8	2	9TH
258	4.0	3	IOTH
339	5.3	4	11TH
2220	34.8	5	12TH
288	4.5	6	1 YEAR OF COLLEGE
615	9.6	7	2 YEARS OF COLLEGE
140	2.2	8	3 YEARS OF COLLEGE
733	11.5	9	4 OR MORE YEARS OF COLLEGE
632	9.9	98	I DON'T KNOW
6374	99.7	TOTALS	

PERCENT TOTAL DOES NOT = 100 DUE TO ROUNDING ERROR.

LUCATIONS IN 1906 SURVET				
Α	В	С	D	
Q209	Q209	Q209	Q180	

ITEM HISTORY 1982 1983 | 1984 | 1985 NA YES+

NA

T166 - WHAT IS THE HIGHEST DIPLOMA OR DEGREE THAT YOUR MOTHER (OR FEMALE GUARDIAN) HAS RECEIVED?

RAW DA	ATA
	LENGTH
1397-1398	2

SAS	DATASET	POSITION
	688	

FREQ	PERCENT	VALUE	MEANING
714	11.2		NO RESPONSE
23	.4	Α	MULTIPLE RESPONSE ERROR
258	4.0	ì	MASTERS, DOCTORATE, OR PROFESSIONAL
473	7.4	2	B.A. OR B.S. DEGREE
476	7.5	3	ASSOCIATE DEGREE (A.A.) FROM A JUNIOR OR
		_	COMMUNITY COLLEGE
2186	34.3	4	A HIGH SCHOOL DIPLOMA
331	5.2	5	A GED CERTIFICATE
788	12.4	6	NONE OF THE ABOVE
1125	17.6	8	I DON'T KNOW
6374	100.0	TOTALS	

LOCATIONS IN 1986 SURVEY

· · · · · · · · · · · · · · · · · · ·			
Α	В	C	D
0210	0210	0210	0181

| TEM HISTORY | 1982 | 1983 | 1984 | 1985 | NA | YES+ | YES+ | YES |

Y107 - HAS YOUR MOTHER (OR FEMALE GUARDIAN) COMPLETED A VOCATIONAL OR TECHNICAL SCHOOL PROGRAM?

RAW DATA

COLS	LENGTH	S
1399-1400	2	_

SAS	DATASET	POSITION
	689	

FREQ	PERCENT	VALUE	MEANING
809	12.7		NO RESPONSE
2		A	MULTIPLE RESPONSE ERROR
1222	19.2	1	YES
4341	68.1	2	NO
6374	100.0	TOTALS	

LOCATIONS IN 1986 SURVEY

Α	В	C	D
211	Q211	Q211	Q182

1982		1983	1984	1985
	NA	NA	NA	NA

The total yearly income of your parents or guardians and all family members who live with them, before taxes and other deductions? Do not include your income.

RAW DATA

| COLS | LENGTH | 1401-1402 | 2

SAS	DATASET	POSITION				
690						

	PERCENT	VALUE	MEANING
1026	16.1		NO RESPONSE
4	.1	A	MULTIPLE RESPONSE ERROR
67	1.1	1	LESS THAN \$2,599 A YEAR (LESS THAN \$50 A WEEK)
120	1.9	2	\$2,600-\$5,199 A YEAR (ABOUT \$50-\$99 A WEE
378	5.9	3	\$5,200-\$10,399 A YEAR (ABOUT \$100-\$199 A WEEK)
501	7.9	4	\$10,400-\$15,599 A YEAR (ABOUT \$200-\$299 A WEEK)
540	8.5	5	\$15,600-\$20,799 A YEAR (ABOUT \$300-\$399 A WEEK)
569	8.9	6	\$20,800-\$25,999 A YEAR (ABOUT \$400-\$499 A WEEK)
580	9.1	7	\$26,000-\$31,199 A YEAR (ABOUT \$500-\$599 A WEEK)
489	7.7	8	\$31,200-\$36,399 A YEAR (ABOUT \$600-\$699 A WEEK)
383	6.0	9	\$36,400-\$41,599 A YEAR (ABOUT \$700-\$799 A WEEK)
315	4.9	10	\$41,600-\$46,799 A YEAR (ABOUT \$800-\$899 A

The volume of your parents or guardians and all family members who live with them, before taxes and other deductions? Do not include your income.

FREQ	PERCENT	VALUE	MEANING
760	11.9	11	WEEK) \$46,800 OR MORE A YEAR (ABOUT \$900 OR MORE A WEEK)
642	10.1	98	DOES NOT APPLY
6374	100.1	TOTALS	

PERCENT TOTAL DOES NOT = 100 DUE TO ROUNDING ERROR.

LOCATIONS IN 1986 SURVEY

A B C D

Q212 Q212 Q212 Q183

| TEM HISTORY | 1982 | 1983 | 1984 | 1985 | CHN^ | CHN^ | CHN^ | CHN^ | CHN^ | CHN^ | CHN^ | CHN^ | CHN^ | CHN^ | CHN^ | CHN^ | CHN^ | CHN^ | CHN^ | CHN^ | CHN^ | CHN^ | CHN^ | CHN^ | CHN^ | CHN^ | CHN^ | CHN^ | CHN^ | CHN^ | CHN^ | CHN^ | CHN^ | CHN^ | CHN^ | CHN^ | CHN^ | CHN^ | CHN^ | CHN^ | CHN^ | CHN^ | CHN^ | CHN^ | CHN^ | CHN^ | CHN^ | CHN^ | CHN^ | CHN^ | CHN^ | CHN^ | CHN^ | CHN^ | CHN^ | CHN^ | CHN^ | CHN^ | CHN^ | CHN^ | CHN^ | CHN^ | CHN^ | CHN^ | CHN^ | CHN^ | CHN^ | CHN^ | CHN^ | CHN^ | CHN^ | CHN^ | CHN^ | CHN^ | CHN^ | CHN^ | CHN^ | CHN^ | CHN^ | CHN^ | CHN^ | CHN^ | CHN^ | CHN^ | CHN^ | CHN^ | CHN^ | CHN^ | CHN^ | CHN^ | CHN^ | CHN^ | CHN^ | CHN^ | CHN^ | CHN^ | CHN^ | CHN^ | CHN^ | CHN^ | CHN^ | CHN^ | CHN^ | CHN^ | CHN^ | CHN^ | CHN^ | CHN^ | CHN^ | CHN^ | CHN^ | CHN^ | CHN^ | CHN^ | CHN^ | CHN^ | CHN^ | CHN^ | CHN^ | CHN^ | CHN^ | CHN^ | CHN^ | CHN^ | CHN^ | CHN^ | CHN^ | CHN^ | CHN^ | CHN^ | CHN^ | CHN^ | CHN^ | CHN^ | CHN^ | CHN^ | CHN^ | CHN^ | CHN^ | CHN^ | CHN^ | CHN^ | CHN^ | CHN^ | CHN^ | CHN^ | CHN^ | CHN^ | CHN^ | CHN^ | CHN^ | CHN^ | CHN^ | CHN^ | CHN^ | CHN^ | CHN^ | CHN^ | CHN^ | CHN^ | CHN^ | CHN^ | CHN^ | CHN^ | CHN^ | CHN^ | CHN^ | CHN^ | CHN^ | CHN^ | CHN^ | CHN^ | CHN^ | CHN^ | CHN^ | CHN^ | CHN^ | CHN^ | CHN^ | CHN^ | CHN^ | CHN^ | CHN^ | CHN^ | CHN^ | CHN^ | CHN^ | CHN^ | CHN^ | CHN^ | CHN^ | CHN^ | CHN^ | CHN^ | CHN^ | CHN^ | CHN^ | CHN^ | CHN^ | CHN^ | CHN^ | CHN^ | CHN^ | CHN^ | CHN^ | CHN^ | CHN^ | CHN^ | CHN^ | CHN^ | CHN^ | CHN^ | CHN^ | CHN^ | CHN^ | CHN^ | CHN^ | CHN^ | CHN^ | CHN^ | CHN^ | CHN^ | CHN^ | CHN^ | CHN^ | CHN^ | CHN^ | CHN^ | CHN^ | CHN^ | CHN^ | CHN^ | CHN^ | CHN^ | CHN^ | CHN^ | CHN^ | CHN^ | CHN^ | CHN^ | CHN^ | CHN^ | CHN^ | CHN^ | CHN^ | CHN^ | CHN^ | CHN^ | CHN^ | CHN^ | CHN^ | CHN^ | CHN^ | CHN^ | CHN^ | CHN^ | CHN^ | CHN^ | CHN^ | CHN^ | CHN^ | CHN^ | CHN^ | CHN^ | CHN^ | CHN^ | CHN^ | CHN^ | CHN^ | CHN^ | CHN^ | CHN^ | CHN^ | CHN^ | CHN^ | CHN^ | CHN^ | CHN^ | CHN^ | CHN^ | CHN^ | CHN^ | CHN^ | CHN^ | CHN^ | CHN^ | CHN^ | CHN^ | CHN^ | CHN^ |

- WHAT TYPE OF WORK DOES YOUR FATHER (OR MALE GUARDIAN)
DO? (IF RETIRED OR DECEASED, INDICATE HIS LAST JOB.)

	RAW DA	ATA			
	COLS	LENGTH	SAS	DATASET	POSITION
1	1403-1404	2		691	

FREQ	PERCENT	VALUE	MEANING
1211	19.0		NO RESPONSE
83	1.3	A	MULTIPLE RESPONSE ERROR
207	3.2	12	SALESWORKER (EXAMPLES: RETAIL SALESCLERK,
	******		REAL ESTATE AGENT, DOOR-TO-DOOR SALESPERSON,
			NEWSPAPER CARRIER)
155	2.4	13	OFFICE AND CLERICAL WORKER (EXAMPLES:
			SHIPPING CLERK, MAIL CARRIER, SECRETARY,
			TYPIST, KEYPUNCH OPERATOR, CASHIER,
			BOOKKEEPER)
52	.8	14	SERVICE OR RESTAURANT WORKER (EXAMPLES:
			CLEANING PERSON, DISHWASHER, COOK, WAITRESS)
800	12.6	15	TRADES OR CRAFTS WORKER (EXAMPLES: MECHANIC
		1115-211	OR REPAIRMAN, BAKER, PLUMBER, CARPENTER,
			PAINTER, ELECTRICIAN)
305	4.8	16	TRANSPORTATION OPERATOR (EXAMPLES: CAB, BUS,
			OR TRUCK DRIVER)
449	7.0	17	MANUFACTURING OR PRODUCING (EXAMPLES:
_		117	ASSEMBLY LINE WORKER, MILL WORKER, PACKAGER,
			MEAT-CUTTER, FORK-LIFT OPERATOR)
177	2.8	18	PROTECTION SERVICE (EXAMPLES: POLICE,
			(CONTINUED)

T167 - WHAT TYPE OF WORK DOES YOUR FATHER (OR MALE GUARDIAN)
DO? (IF RETIRED OR DECEASED, INDICATE HIS LAST JOB.)

FREQ	PERCENT	VALUE	MEANING
20.0		no.	SECURITY GUARD, FIREFIGHTER, PARK RANGER)
11	.2	19	ART, ENTERTAINMENT, RECREATION (EXAMPLES:
			DANCER, ACTOR, ATHLETE, MUSICIAN, ARTIST)
413	6.5	20	LABORER, EXCEPT ON FARM (EXAMPLES:
			CONSTRUCTION, LABORER, GARDENER, TRUCK
			LOADER, WAREHOUSE PERSON)
53 21	.8	23 24	FARM LABORER
21	.3	24	PARAPROFESSIONAL (EXAMPLES: DENTAL ASSISTANT,
	9774		NURSE'S OR TEACHER'S AIDE, PARAMEDIC,
			PARALEGAL)
398	6.2	-5	PROFESSIONAL (EXAMPLES: DOCTOR, LAWYER,
			TEACHER, MINISTER, ACCOUNTANT)
262	4.1	26	TECHNICAL (EXAMPLES: DRAFTSMAN, MEDICAL OR
			LAB TECHNICIAN, COMPUTER PROGRAMMER, PILOT)
342	5.4	27	MANAGER OR ADMINISTRATOR, EXCEPT ON FARM
	1.0	. 80	(EXAMPLES: SALES OR OFFICE MANAGER, SCHOOL
	1 20 200	000	ADMINISTRATOR, BUYER)
252	4.0	28	OWNER OR PROPRIETOR (EXAMPLES: CONTRACTOR,
			RESTAURANT OWNER, SMALL BUSINESS OWNER)
105	1.6	29	FARMER OR FARM MANAGER

(CONTINUED)

T167 - WHAT TYPE OF WORK DOES YOUR FATHER (OR MALE GUARDIAN)
DO? (IF RETIRED OR DECEASED, INDICATE HIS LAST JOB.)

FREQ	PERCENT	VALUE	MEANING
60	.9	34	MILITARY OFFICER
110	1.7	35	MILITARY ENLISTED
18	.3	45	DOES NOT WORK FOR PAY OR HOMEMAKER
376	5.9	46	WORKS FOR PAY BUT I AM NOT SURE WHICH
			CATEGORY
514	8.1	47	NOT APPLICABLE
6374	99.9	TOTALS	

PERCENT TOTAL DOES NOT = 100 DUE TO ROUNDING ERROR.

	LOCATIONS	IN	1986 SURV	/EY
. A	В		С	D
Q213	Q213		Q213	Q184

ITEM HISTORY							
1982	1983	1984	1985				
NA	YES*	YES*	YES*				

T168 - WHAT TYPE OF WORK DOES YOUR MOTHER (OR FEMALE GUARDIAN)
DO? (IF RETIRED OR DECEASED, INDICATE HER LAST JOB.)

RAW DATA
| COLS | LENGTH | 1405-1406 | 2

SAS	DATASET	POSITION
	692	

FREQ	PERCENT	VALUE	MEANING
1119	17.6		NO RESPONSE
49	-8	A	MULTIPLE RESPONSE ERROR
252	4.0	12	SALESWORKER (EXAMPLES: RETAIL SALESCLERK,
			REAL ESTATE AGENT, DOOR-TO-DOOR SALESPERSON,
			NEWSPAPER CARRIER)
936	14.7	13	OFFICE AND CLERICAL WORKER (EXAMPLES:
			SHIPPING CLERK, MAIL CARRIER, SECRETARY,
			TYPIST, KEYPUNCH OPERATOR, CASHIER,
			BOOKKEEPER)
320	5.0	14	SERVICE OR RESTAURANT WORKER (EXAMPLES:
	1550		CLEANING PERSON, DISHWASHER, COOK, WAITRESS)
111	1.7	15	TRADES OR CRAFTS WORKER (EXAMPLES: MECHANIC
			OR REPAIRMAN, BAKER, PLUMBER, CARPENTER,
			PAINTER, ELECTRICIAN)
45	.7	16	TRANSPORTATION OPERATOR (EXAMPLES: CAB, BUS,
			OR TRUCK DRIVER)
284	4.5	17	MANUFACTURING OR PRODUCING (EXAMPLES:
			ASSEMBLY LINE WORKER, MILL WORKER, PACKAGER,
			MEAT-CUTTER, FORK-LIFT OPERATOR)
39	.6	18	PROTECTION SERVICE (EXAMPLES: POLICE,

(CONTINUED)

- WHAT TYPE OF WORK DOES YOUR MOTHER (OR FEMALE GUARDIAN) T168 DO? (IF RETIRED OR DECEASED, INDICATE HER LAST JOB.)

FREQ	PERCENT	VALUE	MEANING
			SECURITY GUARD, FIREFIGHTER, PARK RANGER)
24	.4	19	ART, ENTERTAINMENT, RECREATION (EXAMPLES:
			DANCER, ACTOR, ATHLETE, MUSICIAN, ARTIST)
126	2.0	20	LABORER, EXCEPT ON FARM (EXAMPLES:
			CONSTRUCTION, LABORER, GARDENER, TRUCK
	1 1		LOADER, WAREHOUSE PERSON)
16	.3	23	FARM LABORER
321	.3 5.0	24	PARAPROFESSIONAL (EXAMPLES: DENTAL ASSISTANT,
			NURSE'S OR TEACHER'S AIDE, PARAMEDIC,
			PARALEGAL)
452	7.1	25	PROFESSIONAL (EXAMPLES: DOCTOR, LAWYER,
1000	200.00	0.020	TEACHER, MINISTER, ACCOUNTANT)
120	1.9	26	TECHNICAL (EXAMPLES: DRAFTSMAN, MEDICAL OR
			LAB TECHNICIAN, COMPUTER PROGRAMMER, PILOT)
191	3.0	27	MANAGER OR ADMINISTRATOR, EXCEPT ON FARM
			(EXAMPLES: SALES OR OFFICE MANAGER, SCHOOL
			ADMINISTRATOR, BUYER)
131	2.1	28	OWNER OR PROPRIETOR (EXAMPLES: CONTRACTOR,
2.700	1.000		RESTAURANT OWNER, SMALL BUSINESS OWNER)
24	.4	29	FARMER OR FARM MANAGER
			(CONTINUED)

T168 - WHAT TYPE OF WORK DOES YOUR MOTHER (OR FEMALE GUARDIAN)
DO? (IF RETIRED OR DECEASED, INDICATE HER LAST JOB.)

FREQ	PERCENT	VALUE	MEANING
9	.1	34	MILITARY OFFICER
15	.2	35	MILITARY ENLISTED
574	9.0	45	DOES NOT WORK FOR PAY OR HOMEMAKER
410	6.4	46	WORKS FOR PAY BUT I AM NOT SURE WHICH
			CATEGORY
806	12.6	47	NOT APPLICABLE
6374	100.1	TOTALS	

PERCENT TOTAL DOES NOT = 100 DUE TO ROUNDING ERROR.

LOCATIONS IN 1986 SURVEY

	LU	OATTONS T	1 1000 3011	L 1
Т	Α	В	С	D
T.	Q214	Q214	Q214	Q185

Ţ	1982	1983	1984	1985	
1	NA	YES*	YES++	YES*	

ANSWER THE FOLLOWING QUESTIONS ABOUT THE HOUSEHOLD WHERE YOU LIVED BEFORE YOUR ENLISTMENT -- THE HOUSEHOLD WHERE THE RECRUITER WAS ABLE (OR WOULD HAVE BEEN ABLE) TO CONTACT YOU DURING THE YEAR BEFORE YOUR ENLISTMENT.

ZIPENL - WHAT IS THE ZIP CODE OF THIS HOUSEHOLD?

RAW DATA

COLS	LENGTH
1408-1412	5

SAS	DATASET	POSITION
	693	

THIS IS A CONTINUOUS VARIABLE. RESPONSE CATEGORIES ARE TOO NUMEROUS FOR FREQUENCY REPORTING.

LOCATIONS IN 1986 SURVEY

L	OCALIONS IN	1300 JOK	VET
Α	В	С	D
Q215	Q215	Q215	Q186

1982	1983	1984	1985
NA	CHN^	CHN^	CHN

ANSWER THE FOLLOWING QUESTIONS ABOUT THE HOUSEHOLD WHERE YOU LIVED BEFORE YOUR ENLISTMENT -- THE HOUSEHOLD WHERE THE RECRUITER WAS ABLE (OR WOULD HAVE BEEN ABLE) TO CONTACT YOU DURING THE YEAR BEFORE YOUR ENLISTMENT.

Y108 - HOW MANY PERSONS (INCLUDING YOURSELF) LIVED IN THIS HOUSEHOLD?

RAW DA	ATA
COLS	LENGTH
1413-1414	2

SAS	DATASET	POSITION
	694	

FREQ	PERCENT	VALUE	MEANING
877	13.8		NO RESPONSE
3		Α	MULTIPLE RESPONSE ERROR
21	.3	0	00
103	1.6	1	01
446	7.0	2	02
1085	17.0	3	03
1534	24.1	4	04
1144	17.9	5	05
612	9.6	5 6	06
263	4.1	7	07
126	2.0	8	08
67	1.1	9	09
36	.6	10	10
16	.3	11	11
7	.1	12	12
6	.1	13	13
4	.1	14	14
3		15	15
1		16	16
1		18	18

(CONTINUED)

ANSWER THE FOLLOWING QUESTIONS ABOUT THE HOUSEHOLD WHERE YOU LIVED BEFORE YOUR ENLISTMENT -- THE HOUSEHOLD WHERE THE RECRUITER WAS ABLE (OR WOULD HAVE BEEN ABLE) TO CONTACT YOU DURING THE YEAR BEFORE YOUR ENLISTMENT.

Y108 - HOW MANY PERSONS (INCLUDING YOURSELF) LIVED IN THIS HOUSEHOLD?

FREQ	PERCENT	VALUE	MEANING
3		19	19
1		20	20
1		30	30
2		33	33
1		36	36
3		40	40
1		41	41
2		44	44
1		50	50
1		97	97
3		99	99
6374	99.7	TOTALS	

PERCENT TOTAL DOES NOT = 100 DUE TO ROUNDING ERROR.

L(DCATIONS	IN	1986 SUI	SURVEY	
Α	В		C	D	T
Q216	Q216		Q216	Q187	-

	ITEM HISTORY					
•	1982	1983	1984	1985		
	NA	NA	NA	NA		

ANSWER THE FOLLOWING QUESTIONS ABOUT THE HOUSEHOLD WHERE YOU LIVED BEFORE YOUR ENLISTMENT -- THE HOUSEHOLD WHERE THE RECRUITER WAS ABLE (OR WOULD HAVE BEEN ABLE) TO CONTACT YOU DURING THE YEAR BEFORE YOUR ENLISTMENT.

WHO LIVED IN THIS HOUSEHOLD?

Y109A - MY OWN MOTHER

RAW	DATA
11011	Unin

COLS	LENGTH	
1415-1416	2	

SAS	DATASET	POSITION
	405	

FREQ	PERCENT	VALUE	MEANING
892	14.0	•	NO RESPONSE
1186	18.6	0	NOT MARKED
4296	67.4	1	MARKED
6374	100.0	TOTALS	

LOCATIONS IN 1986 SURVEY

_				
1	A	В	С	D
	Q217A	Q217A	Q217A	Q188A

1982	1983	1984	1985
NA	NA	NA	NA

ANSWER THE FOLLOWING QUESTIONS ABOUT THE HOUSEHOLD WHERE YOU LIVED BEFORE YOUR ENLISTMENT -- THE HOUSEHOLD WHERE THE RECRUITER WAS ABLE (OR WOULD HAVE BEEN ABLE) TO CONTACT YOU DURING THE YEAR BEFORE YOUR ENLISTMENT.

WHO LIVED IN THIS HOUSEHOLD?

Y109B - MY OWN FATHER

RAW DATA

COLS	LENGTH	
1417-1418	2	

SAS	DATASET	POSITION
	404	

FREQ	PERCENT	VALUE	MEANING
892	14.0	•	NO RESPONSE
2421	38.0	0	NOT MARKED
3061	48.0	1	MARKED
6374	100.0	TOTALS	

LOCATIONS IN 1986 SURVEY

A	В	C	D
Q217B	Q217B	Q217B	Q188B

 Tr		1.1		2	nv
ΙŁ	n	Н	2	ıU	K T

٦	1982	1983	1984	1985
	NA	NA	NA	NA

ANSWER THE FOLLOWING QUESTIONS ABOUT THE HOUSEHOLD WHERE YOU LIVED BEFORE YOUR ENLISTMENT -- THE HOUSEHOLD WHERE THE RECRUITER WAS ABLE (OR WOULD HAVE BEEN ABLE) TO CONTACT YOU DURING THE YEAR BEFORE YOUR ENLISTMENT.

WHO LIVED IN THIS HOUSEHOLD?

Y109C - MY STEPFATHER

RAW DA	ATA
COLS	LENGTH
1419-1420	2

SAS	DATASET	POSITION
	697	

FREQ	PERCENT	VALUE	MEANING
892	14.0		NO RESPONSE
4802	75.3	0	NOT MARKED
680	10.7	1	MARKED
6374	100.0	TOTALS	

LOCATIONS IN 1986 SURVEY

200011000 10 1300 000121				
Α	В	С	D	
Q217C	Q217C	Q217C	Q188C	

| TEM HISTORY | 1982 | 1983 | 1984 | 1985 | NA | NA | NA | NA |

ANSWER THE FOLLOWING QUESTIONS ABOUT THE HOUSEHOLD WHERE YOU LIVED BEFORE YOUR ENLISTMENT -- THE HOUSEHOLD WHERE THE RECRUITER WAS ABLE (OR WOULD HAVE BEEN ABLE) TO CONTACT YOU DURING THE YEAR BEFORE YOUR ENLISTMENT.

WHO LIVED IN THIS HOUSEHOLD?

Y109D - MY STEPMOTHER

RAW DATA

COLS	LENGTH
1421-1422	2

SAS	DATASET	POSITION
	698	

FREQ	PERCENT	VALUE	MEANING
892	14.0		NO RESPONSE
5213	81.8	0	NOT MARKED
269	4.2	1	MARKED
6374	100.0	TOTALS	

LOCATIONS IN 1986 SURVEY

Α	В	С	D
Q217D	Q217D	Q217D	Q188D

1982	1983	1984	1985
NA	NA	NA	NA

ANSWER THE FOLLOWING QUESTIONS ABOUT THE HOUSEHOLD WHERE YOU LIVED BEFORE YOUR ENLISTMENT -- THE HOUSEHOLD WHERE THE RECRUITER WAS ABLE (OR WOULD HAVE BEEN ABLE) TO CONTACT YOU DURING THE YEAR BEFORE YOUR ENLISTMENT.

WHO LIVED IN THIS HOUSEHOLD?

Y109E - GRANDPARENT (S)

	RAW DA	ATA
1	COLS	LENGTH
	1423-1424	2

SAS	DATASET	POSITION
	699	

FREQ	PERCENT	VALUE	MEANING
892	14.0		NO RESPONSE
5197	81.5	0	NOT MARKED
285	4.5	1	MARKED
6374	100.0	TOTALS	

LOCATIONS IN 1986 SURVEY

	2001110110 111 1300 001121					
A	В	С	D			
Q217E	Q217E	Q217E	Q188E			

1982	1983	1984	1985
NA	NA	NA	NA

ANSWER THE FOLLOWING QUESTIONS ABOUT THE HOUSEHOLD WHERE YOU LIVED BEFORE YOUR ENLISTMENT -- THE HOUSEHOLD WHERE THE RECRUITER WAS ABLE (OR WOULD HAVE BEEN ABLE) TO CONTACT YOU DURING THE YEAR BEFORE YOUR ENLISTMENT.

WHO LIVED IN THIS HOUSEHOLD?

Y109F - BROTHERS AND/OR SISTERS (INCLUDE STEPBROTHERS AND STEPSISTERS)

RAW DA	ATA
COLS	LENGTH
25-1426	2

SAS	DATASET	POSITION
	700	

FREQ	PERCENT	VALUE	MEANING
892	14.0		NO RESPONSE
1642	25.8	0	NOT MARKED
3840	60.2	1	MARKED
6374	100.0	TOTALS	

LOCATIONS IN 1986 SURVEY

_	EUCKTIONS IN 1300 SONVET					
	A	В	С	D		
	Q217F	Q217F	Q217F	Q188F		

		ISTORY	
1982	1983	1984	1985
NA	NA	NA	NA

ANSWER THE FOLLOWING QUESTIONS ABOUT THE HOUSEHOLD WHERE YOU LIVED BEFORE YOUR ENLISTMENT -- THE HOUSEHOLD WHERE THE RECRUITER WAS ABLE (OR WOULD HAVE BEEN ABLE) TO CONTACT YOU DURING THE YEAR BEFORE YOUR ENLISTMENT.

WHO LIVED IN THIS HOUSEHOLD?

Y109G - MY SPOUSE

RAW DATA

| COLS | LENGTH | 1427-1428 | 2

SAS DATASET POSITION 701

FREQ	PERCENT	VALUE	MEANING
892	14.0		NO RESPONSE
5254	82.4	0	NOT MARKED
228	3.6	1	MARKED
6374	100.0	TOTALS	

LOCATIONS IN 1986 SURVEY

ECCATIONS IN 1900 SORVET				
A	В	C	D	
Q217G	Q217G	Q217G	Q188G	

1982	1983	1984	1985
NA	NA	NA	NA

ANSWER THE FOLLOWING QUESTIONS ABOUT THE HOUSEHOLD WHERE YOU LIVED BEFORE YOUR ENLISTMENT -- THE HOUSEHOLD WHERE THE RECRUITER WAS ABLE (OR WOULD HAVE BEEN ABLE) TO CONTACT YOU DURING THE YEAR BEFORE YOUR ENLISTMENT.

WHO LIVED IN THIS HOUSEHOLD?

Y109H - MY CHILDREN

RAW DA	ATA
COLS	LENGTH
1429-1430	2

SAS	DATASET	POSITION
	702	

FREQ	PERCENT	VALUE	MEANING
892	14.0		NO RESPONSE
5309	83.3	C	NOT MARKED
173	2.7	111	MARKED
6374	100.0	TOTALS	

LOCATIONS IN 1986 SURVEY

_				
	Α	В	C	D
	Q217H	Q217H	Q217H	Q188H

| TEM HISTORY | 1982 | 1983 | 1984 | 1985 | NA | NA | NA | NA |

ANSWER THE FOLLOWING QUESTIONS ABOUT THE HOUSEHOLD WHERE YOU LIVED BEFORE YOUR ENLISTMENT -- THE HOUSEHOLD WHERE THE RECRUITER WAS ABLE (OR WOULD HAVE BEEN ABLE) TO CONTACT YOU DURING THE YEAR BEFORE YOUR ENLISTMENT.

WHO LIVED IN THIS HOUSEHOLD?

Y1091 - MY IN-LAWS

RAW DATA			
COLS	LENGTH		
1431-1432	2		

SAS	DATASET	POSITION
	703	

FREQ	PERCENT	VALUE	MEANING
892	14.0	•	NO RESPONSE
5428	85.2	0	NOT MARKED
54	.8	1	MARKED
6374	100.0	TOTALS	

LOCATIONS IN 1986 SURVEY

LUCATIONS IN 1966 SURVEY				
A	В	С	D	
Q2171	Q2171	Q2171	Q1881	

TIETT THE STORT			
982	1983	1984	1985
A	NA	NA	NA

ANSWER THE FOLLOWING QUESTIONS ABOUT THE HOUSEHOLD WHERE YOU LIVED BEFORE YOUR ENLISTMENT -- THE HOUSEHOLD WHERE THE RECRUITER WAS ABLE (OR WOULD HAVE BEEN ABLE) TO CONTACT YOU DURING THE YEAR BEFORE YOUR ENLISTMENT.

WHO LIVED IN THIS HOUSEHOLD?

Y109J - OTHER RELATIVES

	RAW DA	ATA
٦	COLS	LENGTH
	1433-1434	2

SAS	DATASET	POSITION
	704	

FREC	PER	CENT	VALUE	MEANING
89	2 1	4.0	•	NO RESPONSE
515	3 8	30.8	0	NOT MARKED
32	9	5.2	1	MARKED
637	4 10	0.0	TOTALS	

LOCATIONS IN 1986 SURVEY

_					
Ī	A	В	С	D	П
	Q217J	Q217J	Q217J	Q188J	_

1982	1983	1984	1985
NA	NA	NA	NA

ANSWER THE FOLLOWING QUESTIONS ABOUT THE HOUSEHOLD WHERE YOU LIVED BEFORE YOUR ENLISTMENT -- THE HOUSEHOLD WHERE THE RECRUITER WAS ABLE (OR WOULD HAVE BEEN ABLE) TO CONTACT YOU DURING THE YEAR BEFORE YOUR ENLISTMENT.

WHO LIVED IN THIS HOUSEHOLD?

Y109K - OTHER PEOPLE NOT RELATED TO ME

	RAW	D#	ATA
T	COLS		LENGTH
ı	1435-143	6	2

SAS	DATASET	POSITION
	705	

FREQ	PERCENT	VALUE	MEANING
892	14.0		NO RESPONSE
5119	80.3	0	NOT MARKED
363	5.7	1	MARKED
6374	100.0	TOTALS	

LOCATIONS IN 1986 SURVEY

A	В	C	D
Q217K	Q217K	Q217K	Q188K

| TEM HISTORY | 1982 | 1983 | 1984 | 1985 | NA | NA | NA | NA |

ANSWER THE FOLLOWING QUESTIONS ABOUT THE HOUSEHOLD WHERE YOU LIVED BEFORE YOUR ENLISTMENT -- THE HOUSEHOLD WHERE THE RECRUITER WAS ABLE (OR WOULD HAVE BEEN ABLE) TO CONTACT YOU DURING THE YEAR BEFORE YOUR ENLISTMENT.

WHO LIVED IN THIS HOUSEHOLD?

Y109L - DOES NOT APPLY/! DON'T KNOW

	RAW DA	ATA
1	COLS	LENGTH
	1437-1438	2

SAS	DATASET	POSITION
	706	

FREQ	PERCENT	VALUE	MEANING
892	14.0		NO RESPONSE
13	.2	Α	MULTIPLE RESPONSE ERROR
5364	84.2	0	NOT MARKED
105	1.6	1	MARKED
6374	100.0	TOTALS	

LOCATIONS IN 1986 SURVEY

A	В	С	D
Q217L	Q217L	Q217L	Q188L

	ITEM H		
1982	1983	1984	1985
NA	NA	NA	NA

ANSWER THE FOLLOWING QUESTIONS ABOUT THE HOUSEHOLD WHERE YOU LIVED BEFORE YOUR ENLISTMENT -- THE HOUSEHOLD WHERE THE RECRUITER WAS ABLE (OR WOULD HAVE BEEN ABLE) TO CONTACT YOU DURING THE YEAR BEFORE YOUR ENLISTMENT.

Y110 - WHO WAS RESPONSIBLE FOR PAYING MOST OF THE BILLS IN THIS HOUSEHOLD?

RAW DA	ATA
COLS	LENGTH
439-1440	2

SAS	DATASET	POSITION
	707	

FREQ	PERCENT	VALUE	MEANING
897	14.1	•	NO RESPONSE
565	8.9	A	MULTIPLE RESPONSE ERROR
1397	21.9	1	MY OWN MOTHER
2274	35.7	2	MY OWN FATHER
349	5.5	3 4	MY STEPFATHER
28	. 4		MY STEPMOTHER
122	1.9	5 6	GRANDPARENT (S)
37	.6	6	BROTHERS AND/OR SISTERS (INCLUDE STEPBROTHERS
			AND STEPSISTERS)
37	.6	7	MY SPOUSE
1		8	MY CHILDREN
16	.3	9	MY IN-LAWS
273	4.3	10	ME
49	.8	11	OTHER RELATIVES
112	1.8	12	OTHER PEOPLE NOT RELATED TO ME
217	3.4	98	DOES NOT APPLY/I DON'T KNOW
6374	100.2	TOTALS	

PERCENT TOTAL DOES NOT = 100 DUE TO ROUNDING ERROR.

LOCATIONS IN 1986 SURVEY

A B C D

Q218 Q218 Q218 Q189

	I LEW H	ISTURY	
1982	1983	1984	1985
NA	CHN^	CHN^	CHN

ANSWER THE FOLLOWING QUESTIONS ABOUT THE HOUSEHOLD WHERE YOU LIVED BEFORE YOUR ENLISTMENT -- THE HOUSEHOLD WHERE THE RECRUITER WAS ABLE (OR WOULD HAVE BEEN ABLE) TO CONTACT YOU DURING THE YEAR BEFORE YOUR ENLISTMENT.

Y111 - WHOSE HOUSEHOLD WAS THIS?

RAW DATA	
COLS LENGTH	SAS DATASET POSITION
1441-1442 2	708

FREQ	PERCENT	VALUE	MEANING
909	14.3		NO RESPONSE
18	.3	A	MULTIPLE RESPONSE ERROR
4394	68.9	1	MY PARENTS
199	3.1	2	MY GRANDPARENTS
29	٠5	3	MY IN-LAWS
80	1.3	4	OTHER RELATIVES
160	2.5	5	MINE
107	1.7	6	MINE AND MY SPOUSE'S
82	1.3	7	MINE AND FRIENDS I SHARED WITH
66	1.0	8	FRIENDS
330	5.2	9	OTHER
6374	100.1	TOTALS	

PERCENT TOTAL DOES NOT = 100 DUE TO ROUNDING ERROR.

	LUCATIONS IN 1986 SURVEY						
1	Α	В	С	D			
	Q219	Q219	Q219	Q190			

		ITEM H			
1982		1983	1984	1985	
	NA	NA	NA	NA	ı

ANSWER THE FOLLOWING QUESTIONS ABOUT THE HOUSEHOLD WHERE YOU LIVED BEFORE YOUR ENLISTMENT -- THE HOUSEHOLD WHERE THE RECRUITER WAS ABLE (OR WOULD HAVE BEEN ABLE) TO CONTACT YOU DURING THE YEAR BEFORE YOUR ENLISTMENT.

Y112 - HOW LONG AGO WAS THIS HOUSE OR DWELLING BUILT?

RAW D	ATA
COLS	LENGTH
1443-1444	2

SAS	DATASET	POSITION
	709	

FREQ	PERCENT	VALUE	MEANING
1004	15.8		NO RESPONSE
5	.1	A	MULTIPLE RESPONSE ERROR
844	13.2	1	LESS THAN 6 YEARS
1071	16.8	2	6-10 YEARS
825	12.9	3	11-15 YEARS
853	13.4	4	16-20 YEARS
538	8.4	5	21-25 YEARS
1234	19.4	6	26 YEARS OR LONGER
6374	100.0	TOTALS	

	EUCKTTONS TH 1300 SURVET								
1	A	В	С	D					
	Q220	Q220	Q220	Q191					

	ITEM H	ISTORY		
1982	1983	1984	1985	Ī
NA	NA	NA	NA	l

ANSWER THE FOLLOWING QUESTIONS ABOUT THE HOUSEHOLD WHERE YOU LIVED BEFORE YOUR ENLISTMENT -- THE HOUSEHOLD WHERE THE RECRUITER WAS ABLE (OR WOULD HAVE BEEN ABLE) TO CONTACT YOU DURING THE YEAR BEFORE YOUR ENLISTMENT.

Y113 - HOW MUCH RENT DID YOU PAY TO RELATIVES?

RAW DA	ATA		
COLS	LENGTH	SAS DATASET POSITION	П
1445-1446	2	710	

FREQ	PERCENT	VALUE	MEANING
1110	17.4	•	NO RESPONSE
5	7.1	Α	MULTIPLE RESPONSE ERROR
463	7.3	1	LESS THAN \$100 PER MONTH
319	5.0	2	\$100-199 PER MONTH
199	3.1	3	\$200-299 PER MONTH
85	1.3	4	\$300-399 PER MONTH
43	.7	5	\$400-499 PER MONTH
26	. 4	5 7 8 9	\$500-599 PER MONTH
20	.3	7	\$600-699 PER MONTH
7	.1	8	\$700-799 PER MONTH
8	.1	9	\$800-899 PER MONTH
3		10	\$900-1000 PER MONTH
5	.1	11	MORE THAN \$1000 PER MONTH
4081	64.0	97	I PAID NO RENT TO RELATIVES
6374	99.9	TOTALS	

PERCENT TOTAL DOES NOT = 100 DUE TO ROUNDING ERROR.

LOCATIONS IN 1986 SURVEY

A B C D

Q221 Q221 Q221 Q192

		ITEM H	ISTORY		
1	1982	1983	1984	1985	ľ
	NA	NA	NA	NA	

ANSWER THE FOLLOWING QUESTIONS ABOUT THE HOUSEHOLD WHERE YOU LIVED BEFORE YOUR ENLISTMENT -- THE HOUSEHOLD WHERE THE RECRUITER WAS ABLE (OR WOULD HAVE BEEN ABLE) TO CONTACT YOU DURING THE YEAR BEFORE YOUR ENLISTMENT.

Y114 - HOW MANY CARS WERE OWNED BY PEOPLE IN THIS HOUSEHOLD?

RAW DATA				
COLS	LENGTH			
1447-1448	2			

SAS	DATASET	POSITION
	711	

FREQ	PERCENT	VALUE	MEANING
952	14.9		NO RESPONSE
2		A	MULTIPLE RESPONSE ERROR
158	2.5	0	NONE
762	12.0	1	ONE
1519	23.8	2	TWO
1416	22.2	3	THREE
809	12.7	4	FOUR
329	5.2	5	FIVE
153	2.4	6	SIX
65	1.0	7	SEVEN
100	1.6	8	EIGHT OR MORE
109	1.7	98	DOES NOT APPLY/I DON'T KNOW
6374	100.0	TOTALS	

LOCAT	2 NO I	I N	1986	SURVEY

	LOCATIONS IN 1300 SOUTE						
1	A	В	C	D			
	Q222	Q222	Q222	Q193			

1	T		M	ш	CT	7	D	v
		г.	m I	п 1	3 I	u	ĸ	T

1982	1983	1984	1985
NA	CHN^	CHN^	NA

ANSWER THE FOLLOWING QUESTIONS ABOUT THE HOUSEHOLD WHERE YOU LIVED BEFORE YOUR ENLISTMENT -- THE HOUSEHOLD WHERE THE RECRUITER WAS ABLE (OR WOULD HAVE BEEN ABLE) TO CONTACT YOU DURING THE YEAR BEFORE YOUR ENLISTMENT.

WHAT MODEL YEAR (S) WERE THEY?

Y115A - 1987

RAW DATA

COLS	LENGTH
1449-1450	2

SAS	DATASET	POSITION
	712	

FREQ	PERCENT	VALUE	MEANING
1011	15.9	•	NO RESPONSE
5273	82.7	0	NOT MARKED
90	1.4	1	MARKED
6374	100.0	TOTALS	

LOCATIONS IN 1986 SURVEY

A	В	С	D		
Q223A	0223A	0223A	0194A		

T	1982	1983	1984	1985
ľ	NA	NA	NA	NA

ANSWER THE FOLLOWING QUESTIONS ABOUT THE HOUSEHOLD WHERE YOU LIVED BEFORE YOUR ENLISTMENT -- THE HOUSEHOLD WHERE THE RECRUITER WAS ABLE (OR WOULD HAVE BEEN ABLE) TO CONTACT YOU DURING THE YEAR BEFORE YOUR ENLISTMENT.

WHAT MODEL YEAR (S) WERE THEY?

Y115B - 1986

RAW DA	AIA
COLS	LENGTH
1451-1452	2

SAS	DATASET	POSITION
	713	

FREQ	PERCENT	VALUE	MEANING
1011	15.9		NO RESPONSE
4498	70.6	0	NOT MARKED
865	13.6	1	MARKED
6374	100.1	TOTALS	

PERCENT TOTAL DOES NOT = 100 DUE TO ROUNDING ERROR.

LOCATIONS IN 1986 SURVEY

	20071110110 111	1,000 0011	
A	В	С	D
Q223B	Q223B	Q223B	Q194B

| TEM HISTORY | 1982 | 1983 | 1984 | 1985 | NA | NA | NA | NA

ANSWER THE FOLLOWING QUESTIONS ABOUT THE HOUSEHOLD WHERE YOU LIVED BEFORE YOUR ENLISTMENT -- THE HOUSEHOLD WHERE THE RECRUITER WAS ABLE (OR WOULD HAVE BEEN ABLE) TO CONTACT YOU DURING THE YEAR BEFORE YOUR ENLISTMENT.

WHAT MODEL YEAR (S) WERE THEY?

Y115C - 1985

RAW DATA

COLS	LENGTH
1453-1454	2

SAS	DATASET	POSITION
	714	

FREQ	PERCENT	VALUE	MEANING
1011	15.9		NO RESPONSE
4477	70.2	0	NOT MARKED
886	13.9	1	MARKED
6374	100.0	TOTALS	

LOCATIONS IN 1986 SURVEY

Α	В	С	D
Q223C	Q223C	Q223C	Q194C

1982	1983	1984	1985
NA	NA	NA	NA

ANSWER THE FOLLOWING QUESTIONS ABOUT THE HOUSEHOLD WHERE YOU LIVED BEFORE YOUR ENLISTMENT -- THE HOUSEHOLD WHERE THE RECRUITER WAS ABLE (OR WOULD HAVE BEEN ABLE) TO CONTACT YOU DURING THE YEAR BEFORE YOUR ENLISTMENT.

WHAT MODEL YEAR (S) WERE THEY?

Y115D - 1984

RAW DA	ATA
COLS	LENGTH
1455-1456	2

SAS	DATASET	POSITION
	715	

FREQ	PERCENT	VALUE	MEANING
1011	15.9	•	NO RESPONSE
4566	71.6	0	NOT MARKED
797	12.5	1	MARKED
6374	100.0	TOTALS	

LOCATIONS IN 1986 SURVEY

Α	I B	T C	D
Q223D	Q223D	Q223D	Q194D

1982	1983	1984	1985
NA	NA	NA	NA

ANSWER THE FOLLOWING QUESTIONS ABOUT THE HOUSEHOLD WHERE YOU LIVED BEFORE YOUR ENLISTMENT -- THE HOUSEHOLD WHERE THE RECRUITER WAS ABLE (OR WOULD HAVE BEEN ABLE) TO CONTACT YOU DURING THE YEAR BEFORE YOUR ENLISTMENT.

WHAT MODEL YEAR(S) WERE THEY?

Y115E - 1983

RAW DATA				
COLS	LENGTH			
1457-1458	2			

SAS	DATASET	POSITION
	716	

FREQ	PERCENT	VALUE	MEANING
1011	15.9		NO RESPONSE
4664	73.2	0	NOT MARKED
699	11.0	1	MARKED
6374	100.1	TOTALS	

PERCENT TOTAL DOES NOT = 100 DUE TO ROUNDING ERROR.

A	В	С	D		
Q223E	Q223E	Q223E	Q194E		

ITEM HISTORY					
1982 1983 1984 1985					
NA	NA	NA	NA		

ANSWER THE FOLLOWING QUESTIONS ABOUT THE HOUSEHOLD WHERE YOU LIVED BEFORE YOUR ENLISTMENT -- THE HOUSEHOLD WHERE THE RECRUITER WAS ABLE (OR WOULD HAVE BEEN ABLE) TO CONTACT YOU DURING THE YEAR BEFORE YOUR ENLISTMENT.

WHAT MODEL YEAR (S) WERE THEY?

Y115F - 1982

RAW DA	ATA	
COLS	LENGTH	
1459-1460		

SAS	DATASET	POSITION
	717	

FREQ	PERCENT	VALUE	MEANING
1011	15.9		NO RESPONSE
4598	72.1	0	NOT MARKED
765	12.0	1	MARKED
6374	100.0	TOTALS	

LOCATIONS IN 1986 SURVEY

ECCATIONS IN 1900 SONVET					
A	В	C	D		
Q223F	Q223F	Q223F	Q194F		

1982	1983	1984	1985
NA	NA	NA	NA

ANSWER THE FOLLOWING QUESTIONS ABOUT THE HOUSEHOLD WHERE YOU LIVED BEFORE YOUR ENLISTMENT -- THE HOUSEHOLD WHERE THE RECRUITER WAS ABLE (OR WOULD HAVE BEEN ABLE) TO CONTACT YOU DURING THE YEAR BEFORE YOUR ENLISTMENT.

WHAT MODEL YEAR (S) WERE THEY?

Y115G - 1981

ъ		DA	T 4
~	aw.	114	
	AW	חש	

COLS	LENGTH	SAS DATASET POSITIO
1461-1462	2	718

FREQ	PERCENT	VALUE	MEANING
1011	15.9	•	NO RESPONSE
4594	72.1	0	NOT MARKED
769	12.1	1	MARKED
6374	100.1	TOTALS	

PERCENT TOTAL DOES NOT = 100 DUE TO ROUNDING ERROR.

LOCATIONS IN 1986 SURVEY

Α	В	С	D
Q223G	Q223G	Q223G	Q194G

ITEM HISTORY

1	1982	1983	1984	1985
	NA	NA	NA	NA

ANSWER THE FOLLOWING QUESTIONS ABOUT THE HOUSEHOLD WHERE YOU LIVED BEFORE YOUR ENLISTMENT -- THE HOUSEHOLD WHERE THE RECRUITER WAS ABLE (OR WOULD HAVE BEEN ABLE) TO CONTACT YOU DURING THE YEAR BEFORE YOUR ENLISTMENT.

WHAT MODEL YEAR (S) WERE THEY?

Y115H - 1980

RAW DA	ATA
COLS	LENGTH
1463-1464	2

SAS	DATASET	POSITION
	719	

FREQ	PERCENT	VALUE	MEANING
1011	15.9		NO RESPONSE
4402	69.1	0	NOT MARKED
961	15.1	1	MARKED
6374	100.1	TOTALS	

PERCENT TOTAL DOES NOT = 100 DUE TO ROUNDING ERROR.

		CALIONS	114 1300 30K	/ L T
•	Α	В	С	D
	Q223H	Q223H	Q223H	Q194H

	I LEW H	ISTORY	
1982	1983	1984	1985
NA	NA	NA	NA

ANSWER THE FOLLOWING QUESTIONS ABOUT THE HOUSEHOLD WHERE YOU LIVED BEFORE YOUR ENLISTMENT -- THE HOUSEHOLD WHERE THE RECRUITER WAS ABLE (OR WOULD HAVE BEEN ABLE) TO CONTACT YOU DURING THE YEAR BEFORE YOUR ENLISTMENT.

WHAT MODEL YEAR (S) WERE THEY?

Y1151 - 1979

RAW DATA

COLS	LENGTH
1465-1466	2

SAS	DATASET	POSITION
	720	

FREQ	PERCENT	VALUE	MEANING
1011	15.9		NO RESPONSE
4100	64.3	0	NOT MARKED
1263	19.8	1	MARKED
6374	100.0	TOTALS	

LOCATIONS IN 1986 SURVEY

A	В	С	D	
Q2231	Q2231	Q2231	Q1941	

| TEM HISTORY | 1982 | 1983 | 1984 | 1985 | NA | NA | NA | NA |

ANSWER THE FOLLOWING QUESTIONS ABOUT THE HOUSEHOLD WHERE YOU LIVED BEFORE YOUR ENLISTMENT -- THE HOUSEHOLD WHERE THE RECRUITER WAS ABLE (OR WOULD HAVE BEEN ABLE) TO CONTACT YOU DURING THE YEAR BEFORE YOUR ENLISTMENT.

WHAT MODEL YEAR (S) WERE THEY?

Y115J - 1978

RAW D	ATA
COLS	LENGTH
1467-1468	2

SAS	DATASET	POSITION
	721	

FREQ	PERCENT	VALUE	MEANING
1011	15.9		NO RESPONSE
4323	67.8	0	NOT MARKED
1040	16.3	1	MARKED
6374	100.0	TOTALS	

LOCATIONS IN 1986 SURVEY

			<u> </u>
A	В	С	D
Q223J	Q223J	Q223J	Q194J

1982	1983	1984	1985
NA	NA	NA	NA

ANSWER THE FOLLOWING QUESTIONS ABOUT THE HOUSEHOLD WHERE YOU LIVED BEFORE YOUR ENLISTMENT -- THE HOUSEHOLD WHERE THE RECRUITER WAS ABLE (OR WOULD HAVE BEEN ABLE) TO CONTACT YOU DURING THE YEAR BEFORE YOUR ENLISTMENT.

WHAT MODEL YEAR (S) WERE THEY?

Y115K - 1977

RAW DATA

COLS	LENGTH
1469-1470	2

SAS	DATASET	POSITION
	722	

F	REQ	PERCENT	VALUE	MEANING
	1011	15.9		NO RESPONSE
	4417	69.3	0	NOT MARKED
	946	14.8	1	MARKED
	6374	100.0	TOTALS	

LOCATIONS IN 1986 SURVEY

A B C D	_					
20000	1	Α	В	С	D	Т
Q223K		Q223K	Q223K	Q223K	Q194K	

| TEM HISTORY | 1982 | 1983 | 1984 | 1985 | NA | NA | NA | NA |

ANSWER THE FOLLOWING QUESTIONS ABOUT THE HOUSEHOLD WHERE YOU LIVED BEFORE YOUR ENLISTMENT -- THE HOUSEHOLD WHERE THE RECRUITER WAS ABLE (OR WOULD HAVE BEEN ABLE) TO CONTACT YOU DURING THE YEAR BEFORE YOUR ENLISTMENT.

WHAT MODEL YEAR (S) WERE THEY?

Y115L - 1976

RAW DA	ATA
COLS	LENGTH
1471-1472	2

SAS	DATASET	POSITION
	723	· ·

FREQ	PERCENT	VALUE	MEANING
1011	15.9	•	NO RESPONSE
4463	70.0	0	NOT MARKED
900	14.1	1	MARKED
6374	100.0	TOTALS	

Α	В	C	D	
Q223L	Q223L	Q223L	Q194L	

	ITEM H	ISTORY	
1982	1983	1984	1985
NA	NA	NA	NA

ANSWER THE FOLLOWING QUESTIONS ABOUT THE HOUSEHOLD WHERE YOU LIVED BEFORE YOUR ENLISTMENT -- THE HOUSEHOLD WHERE THE RECRUITER WAS ABLE (OR WOULD HAVE BEEN ABLE) TO CONTACT YOU DURING THE YEAR BEFORE YOUR ENLISTMENT.

WHAT MODEL YEAR (S) WERE THEY?

Y115M - 1975 OR EARLIER

RAW DA	ATA
COLS	LENGTH
1473-1474	2

SAS	DATASET	POSITION
	724	

	FREQ	PERCENT	VALUE	MEANING
•	1011	15.9	•	NO RESPONSE
	2967	46.5	0	NOT MARKED
	2396	37.6	1	MARKED
•	6374	100.0	TOTALS	

LOCATIONS IN 1986 SURVEY

Α	В	С	D
Q223M	Q223M	Q223M	Q194M

| TEM HISTORY | 1982 | 1983 | 1984 | 1985 | NA | NA | NA | NA |

ANSWER THE FOLLOWING QUESTIONS ABOUT THE HOUSEHOLD WHERE YOU LIVED BEFORE YOUR ENLISTMENT -- THE HOUSEHOLD WHERE THE RECRUITER WAS ABLE (OR WOULD HAVE BEEN ABLE) TO CONTACT YOU DURING THE YEAR BEFORE YOUR ENLISTMENT.

WHAT MODEL YEAR (S) WERE THEY?

Y115N - IMPUTED

RAW DA	\TA
COLS	LENGTH
1475-1476	2

SAS	DATASET	POSITION	Ī
	725		•

FREQ	PERCENT	VALUE	MEANING
1011	15.9	•	NO RESPONSE
5254	82.4	0	APPLIES
109	1.7	1	FROM #193: DON'T KNOW, DOES NOT APPLY
6374	100.0	TOTALS	

ECONTIONS IN 1900 SONVET				
A	В	С	D	
Q223N	Q223N	Q223N	Q194N	

		ITEM H	ISTORY	A CONTRACTOR
1982 1983	1983	1984 198		
	NA	NA	NA	NA

ANSWER THE FOLLOWING QUESTIONS ABOUT THE HOUSEHOLD WHERE YOU LIVED BEFORE YOUR ENLISTMENT -- THE HOUSEHOLD WHERE THE RECRUITER WAS ABLE (OR WOULD HAVE BEEN ABLE) TO CONTACT YOU DURING THE YEAR BEFORE YOUR ENLISTMENT.

Y116 - WAS THIS HOUSEHOLD RENTED OR OWNED?

	RAW D	ATA	
•	COLS	LENGTH	SAS
	1477-1478	2	

SAS	DATASET	POSITION	
	726		

FREQ	PERCENT	VALUE	MEANING
1067	16.7	•	NO RESPONSE
1		A	MULTIPLE RESPONSE ERROR
3316	52.0	1	OWNED - GO TO QUESTION #198
747	11.7	2	RENTED
570	8.9	3	MARKED OWNED: ANSWERED RENTAL Q'S
673	10.6	4	MARKED RENTED: ANSWERED OWNED Q'S
6374	99.9	TOTALS	

PERCENT TOTAL DOES NOT = 100 DUE TO ROUNDING ERROR.

LOCATIONS IN 1986 SURVEY

A	В	С	D
Q224	Q224	Q224	Q195

1982	1983	1984	1985	
NA	NA	NA	NA	

ANSWER THE FOLLOWING QUESTIONS ABOUT THE HOUSEHOLD WHERE YOU LIVED BEFORE YOUR ENLISTMENT -- THE HOUSEHOLD WHERE THE RECRUITER WAS ABLE (OR WOULD HAVE BEEN ABLE) TO CONTACT YOU DURING THE YEAR BEFORE YOUR ENLISTMENT.

Y117 - RENTED - WAS THIS HOUSEHOLD IN A:

RAW DA	ATA
COLS	LENGTH
1479-1480	2

SAS	DATASET	POSITION
	727	

FREQ	PERCENT	VALUE	MEANING
1166	18.3		NO RESPONSE
1		A	MULTIPLE RESPONSE ERROR
926	14.5	1	SINGLE FAMILY HOUSE
213	3.3	2	DUPLEX (2 HOUSES IN ONE BUILDING)
154	2.4	3	TOWNHOUSE OR ROWHOUSE
112	1.8	4	SMALL APARTMENT BUILDING (3 TO 5 UNITS)
113	1.8	5	MEDIUM APARTMENT BUILDING (6 TO 25 UNITS)
143	2.2	6	LARGE APARTMENT BUILDING (MORE THAN 26 UNITS)
230	3.6	8	NOT APPLICABLE/I DON'T KNOW
3316	52.0	9	HOUSEHOLD OWNED, VALID SKIP
6374	99.9	TOTALS	

PERCENT TOTAL DOES NOT = 100 DUE TO ROUNDING ERROR.

	LUCATIONS IN 1906 SURVET				
Α	В	С	D		
Q225	Q225	Q225	Q196		

	I I EM I	ISTORY	
1982	1983	1984	1985
NA	CHN^	NA	NA

ANSWER THE FOLLOWING QUESTIONS ABOUT THE HOUSEHOLD WHERE YOU LIVED BEFORE YOUR ENLISTMENT -- THE HOUSEHOLD WHERE THE RECRUITER WAS ABLE (OR WOULD HAVE BEEN ABLE) TO CONTACT YOU DURING THE YEAR BEFORE YOUR ENLISTMENT.

- RENTED - WHAT WAS THE MONTHLY RENT PAYMENT INCLUDING Y118 UTILITIES?

RAW DATA

COLS	LENGTH	
1481-1482	2	

SAS	DATASET	POSITION		
	728			

FREQ	PERCENT	VALUE	MEANING
1072	16.8	•	NO RESPONSE
4	.1	A	MULTIPLE RESPONSE ERROR
51	.8	1	LESS THAN \$100 PER MONTH
175	2.7	2	\$100-199 PER MONTH
266	4.2	2	\$200-299 PER MONTH
293	4.6	4	\$300-399 PER MONTH
226	3.5	4 5 6 7 8 9	\$400-499 PER MONTH
144	2.3	6	\$500-599 PER MONTH
98	1.5	7	\$600-699 PER MONTH
58	.9	8	\$700-799 PER MONTH
41	.6	9	\$800-899 PER MONTH
21	.3	10	\$900-1000 PER MONTH
29	.5	11	MORE THAN \$1000 PER MONTH
23	.4	96	HOUSING IS PROVIDED BY EMPLOYER
187	2.9	97	DOES NOT APPLY
370	5.8	98	I DON'T KNOW THE RENT PAYMENT
3316	52.0	99	HOUSEHOLD OWNED: VALID SKIP
6374	99.9	TOTALS	

PERCENT TOTAL DOES NOT = 100 DUE TO ROUNDING ERROR.

Α	В	С	D
Q226	Q226	Q226	Q197

	FILE		3 1	UL	
 13	00:	_	3.0	0.	77.7

1	1982	1983	1984	1985
	NA	CHN^	NA	NA

ANSWER THE FOLLOWING QUESTIONS ABOUT THE HOUSEHOLD WHERE YOU LIVED BEFORE YOUR ENLISTMENT -- THE HOUSEHOLD WHERE THE RECRUITER WAS ABLE (OR WOULD HAVE BEEN ABLE) TO CONTACT YOU DURING THE YEAR BEFORE YOUR ENLISTMENT.

Y119 - OWNED - WAS THIS HOUSEHOLD IN A:

RAW DA	ATA
COLS	LENGTH
83-1484	2

SAS	DATASET	POSITION
	729	

FREQ	PERCENT	VALUE	MEANING
1219	19.1		NO RESPONSE
1	3.400.00	A	MULTIPLE RESPONSE ERROR
3147	49.4	1	SINGLE FAMILY HOUSE
217	3.4	2	DUPLEX (2 HOUSES IN ONE BUILDING)
217	3.4	3	TOWNHOUSE OR ROWHOUSE
89	1.4	4	SMALL COOPERATIVE/CONDOMINIUM (3 TO 5 UNITS)
106	1.7	5	MEDIUM COOPERATIVE/CONDOMINIUM (6 TO 25 UNITS)
66	1.0	6	LARGE COOPERATIVE/CONDOMINIUM (MORE THAN 25 UNITS)
565	8.9	8	NOT APPLICABLE/I DON'T KNOW
747	11.7	9	HOUSEHOLD RENTED: VALID SKIP
6374	100.0	TOTALS	

LOCAT	LONS	LN	1986	SURVEY

A	В	C	D
Q227	Q227	Q227	Q198

ITEM HISTORY

1	1982	1983	1984	1985
	NA	CHN^	NA	NA

ANSWER THE FOLLOWING QUESTIONS ABOUT THE HOUSEHOLD WHERE YOU LIVED BEFORE YOUR ENLISTMENT -- THE HOUSEHOLD WHERE THE RECRUITER WAS ABLE (OR WOULD HAVE BEEN ABLE) TO CONTACT YOU DURING THE YEAR BEFORE YOUR ENLISTMENT.

Y120 - OWNED - WHAT WAS THE MONTHLY MORTGAGE PAYMENT INCLUDING UTILITIES?

RAW DA	ATA
COLS	LENGTH
1485-1486	2

SAS	DATASET	POSITION
	730	

FREQ	PERCENT	VALUE	MEANING
1302	20.4	•	NO RESPONSE
10	.2	A:	MULTIPLE RESPONSE ERROR
75	1.2	1	LESS THAN \$100 PER MONTH
202	3.2	2	\$100-199 PER MONTH
315	4.9	3	\$200-299 PER MONTH
332	5.2	4	\$300-399 PER MONTH
254	4.0	5	\$400-499 PER MONTH
187	2.9	6	\$500-599 PER MONTH
126	2.0	7 8	\$600-699 PER MONTH
90	1.4	8	\$700-799 PER MONTH
61	1.0	9	\$800-899 PER MONTH
66	1.0	10	\$900-1000 PER MONTH
75	1.2	11	MORE THAN \$1000 PER MONTH
16	.3	96	HOUSING IS PROVIDED BY EMPLOYER
718	11.3	97	DOES NOT APPLY
1798	28.2	98	I DON'T KNOW THE MORTGAGE PAYMENT
747	11.7	99	HOUSEHOLD RENTED: VALID SKIP
6374	100.1	TOTALS	

PERCENT TOTAL DOES NOT = 100 DUE TO ROUNDING ERROR.

A	В	С	D
Q228	Q228	Q228	Q199

		I LEM H	ISTURT		
•	1982	1983	1984	1985	Ī
	NA	CHN^	NA	NA	١

ANSWER THE FOLLOWING QUESTIONS ABOUT THE HOUSEHOLD WHERE YOU LIVED BEFORE YOUR ENLISTMENT -- THE HOUSEHOLD WHERE THE RECRUITER WAS ABLE (OR WOULD HAVE BEEN ABLE) TO CONTACT YOU DURING THE YEAR BEFORE YOUR ENLISTMENT.

Y121 - OWNED - WHAT WAS THE MARKET VALUE OF THE HOUSEHOLD OWNED?

RAW DA	ATA
COLS	LENGTH
1487-1488	2

SAS	DATASET	POSITION
	731	

FREQ	PERCENT	VALUE	MEANING
1287	20.2	•	NO RESPONSE
6	.1	A	MULTIPLE RESPONSE ERROR
92	1.4	1	LESS THAN \$10,000
183	2.9	2	\$10,000-\$20,000
208	3.3	3	\$20,001-\$30,000
260	4.1	4	\$30,001-\$40,000
257	4.0	5	\$40,001-\$50,000
240	3.8	6	\$50,001-\$60,000
247	3.9	3 4 5 6 7 8 9	\$60,001-\$70,000
232	3.6	8	\$70,001-\$80,000
204	3.2	9	\$80,001-\$90,000
147	2.3	10	\$90,001-\$100,000
182	2.9	11	\$100,001-\$125,000
119	1.9	12	\$125,001-\$150,000
113	1.8	13	\$150,001-\$200,000
81	1.3	14	\$200,001 OR MORE
272	4.3	97	DOES NOT APPLY
1497	23.5	98	I DON'T KNOW THE MARKET VALUE
747	11.7	99	HOUSEHOLD RENTED: VALID SKIP
6374	100.2	TOTALS	

PERCENT TOTAL DOES NOT = 100 DUE TO ROUNDING ERROR.

	EUCATIONS IN 1906 SCRVET				
A	В	С	D	1	
Q229	Q229	Q229	Q200		

	ITEM H	ISTORY	
1982	1983	1984	1985
NA	CHN^	NA	NA

ANSWER THESE QUESTIONS ONLY IF YOU ARE A MEMBER OF THE U.S. ARMY RESERVE. INDICATE HOW MUCH YOU AGREE OR DISAGREE WITH THE FOLLOWING STATEMENTS. SELECT ONE RESPONSE FOR EACH STATEMENT FROM THE FOLLOWING SCALE:

Y133 - THE U.S. ARMY RESERVE PROVIDES AN OPPORTUNITY TO SERVE AMERICA WHILE STAYING IN YOUR OWN HOME TOWN.

RAW DATA

COLS	LENGTH	SAS DATASET	POSITI
1489-1490	2	732	

FREQ	PERCENT	VALUE	MEANING
3913	61.4		NO RESPONSE
2		Α	MULTIPLE RESPONSE ERROR
30	.5	1	DISAGREE COMPLETELY
52	.8	2	DISAGREE SOMEWHAT
214	3.4	3	NEITHER AGREE NOR DISAGREE
624	9.8	4	AGREE SOMEWHAT
1539	24.1	5	AGREE COMPLETELY
6374	100.0	TOTALS	

LOCATIONS IN 1986 SURVEY

Α	В	С	D
			Q201A

1982	1983	1984	1985	
NA	NA	NA	NA	

ANSWER THESE QUESTIONS ONLY IF YOU ARE A MEMBER OF THE U.S. ARMY RESERVE. INDICATE HOW MUCH YOU AGREE OR DISAGREE WITH THE FOLLOWING STATEMENTS. SELECT ONE RESPONSE FOR EACH STATEMENT FROM THE FOLLOWING SCALE:

- THE U.S. ARMY RESERVE PROVIDES UNIQUE OPPORTUNITIES TO Y134 SERVE PART-TIME IN THE ALLITARY WHILE WORKING IN A CIVILIAN JOB.

RAW DA	ATA
COLS	LENGTH
1491-1492	2

SAS	DATASET	POSITION	
	733		

FREQ	PERCENT	VALUE	MEANING
3938	61.8		NO RESPONSE
3		Α	MULTIPLE RESPONSE ERROR
20	.3	1	DISAGREE COMPLETELY
40	.6	2	DISAGREE SOMEWHAT
171	2.7	3	NEITHER AGREE NOR DISAGREE
565	8.9	4	AGREE SOMEWHAT
1637	25.7	5	AGREE COMPLETELY
6374	100.0	TOTALS	

_	LU	PHILONO IN	1906 SUKV	/ E T	
1	A	В	С	D	ĺ
				Q201B	

ITEM HISTORY 1982 1983 1984 1985 NA NA

ANSWER THESE QUESTIONS ONLY IF YOU ARE A MEMBER OF THE U.S. ARMY RESERVE. INDICATE HOW MUCH YOU AGREE OR DISAGREE WITH THE FOLLOWING STATEMENTS. SELECT ONE RESPONSE FOR EACH STATEMENT FROM THE FOLLOWING SCALE:

Y135 - THE U.S. ARMY RESERVE GIVES YOU A CHANCE TO SERVE YOUR OWN COMMUNITY.

RAW DATA

COLS	LENGTH	SAS DATASET POSITION
1493-1494	2	734

FREQ	PERCENT	VALUE	MEANING
3959	62.1	•	NO RESPONSE
1		Α	MULTIPLE RESPONSE ERROR
60	.9	1	DISAGREE COMPLETELY
103	1.6	2	DISAGREE SOMEWHAT
479	7.5	3	NEITHER AGREE NOR DISAGREE
773	12.1	4	AGREE SOMEWHAT
999	15.7	5	AGREE COMPLETELY
6374	99.9	TOTALS	

PERCENT TOTAL DOES NOT = 100 DUE TO ROUNDING ERROR.

LOCATIONS IN 1986 SURVEY

A	В	С	D
			Q201C

1982 1983 1984 1985 NA NA NA NA

ANSWER THESE QUESTIONS ONLY IF YOU ARE A MEMBER OF THE U.S. ARMY RESERVE. INDICATE HOW MUCH YOU AGREE OR DISAGREE WITH THE FOLLOWING STATEMENTS. SELECT ONE RESPONSE FOR EACH STATEMENT FROM THE FOLLOWING SCALE:

- THE U.S. ARMY RESERVE GIVES YOU A CHANCE TO TRAVEL TO Y136 INTERESTING PLACES.

RAW DA	ATA
COLS	LENGTH
1495-1496	2

SAS	DATASET	POSITION
	735	

FREQ	PERCENT	VALUE	MEANING
3978	62.4		NO RESPONSE
3		A	MULTIPLE RESPONSE ERROR
102	1.6	1	DISAGREE COMPLETELY
164	2.6	2	DISAGREE SOMEWHAT
537	8.4	3	NEITHER AGREE NOR DISAGREE
805	12.6	4	AGREE SOMEWHAT
785	12.3	5	AGREE COMPLETELY
6374	99.9	TOTALS	

PERCENT TOTAL DOES NOT = 100 DUE TO ROUNDING ERROR.

L(CALLONS I	N 1986 SUK	VET
Α	В	С	D
			0201D

		ITEM H	ISTORY		
_	1982	1983	1984	1985	ſ
	NA	NA	NA	NA	l

ANSWER THESE QUESTIONS ONLY IF YOU ARE A MEMBER OF THE U.S. ARMY RESERVE. INDICATE HOW MUCH YOU AGREE OR DISAGREE WITH THE FOLLOWING STATEMENTS. SELECT ONE RESPONSE FOR EACH STATEMENT FROM THE FOLLOWING SCALE:

Y137 - SERVICE IN THE U.S. ARMY RESERVE GIVES YOU INTERESTING AND EXCITING WEEKENDS.

RAW DA	ATA
COLS	LENGTH
1497-1498	

SAS	DATASET	POSITION	
	736		

FREQ	PERCENT	VALUE	MEANING
3979	62.4	•	NO RESPONSE
1		A	MULTIPLE RESPONSE ERROR
109	1.7	1	DISAGREE COMPLETELY
182	2.9	2	DISAGREE SOMEWHAT
582	9.1	3	NEITHER AGREE NOR DISAGREE
805	12.6	4	AGREE SOMEWHAT
716	11.2	5	AGREE COMPLETELY
6374	99.9	TOTALS	

PERCENT TOTAL DOES NOT = 100 DUE TO ROUNDING ERROR.

LOCATIONS IN 1986 SURVEY

Α	В	С	D
			Q201E

| TEM HISTORY | 1982 | 1983 | 1984 | 1985 | NA | NA | NA | NA |

ANSWER THESE QUESTIONS ONLY IF YOU ARE A MEMBER OF THE U.S. ARMY RESERVE. INDICATE HOW MUCH YOU AGREE OR DISAGREE WITH THE FOLLOWING STATEMENTS. SELECT ONE RESPONSE FOR EACH STATEMENT FROM THE FOLLOWING SCALE:

Y138 - SERVICE IN THE U.S. ARMY RESERVE IS A WAY OF PARTICIPATING IN A TIME-HONORED AMERICAN TRADITION.

	RAW DA	ATA
1	COLS	LENGTH
	1499-1500	2

	ON
737	

FREQ	PERCENT	VALUE	MEANING
3983	62.5	•	NO RESPONSE
1		Α	MULTIPLE RESPONSE ERROR
64	1.0	1	DISAGREE COMPLETELY
73	1.1	2	DISAGREE SOMEWHAT
528	8.3	3	NEITHER AGREE NOR DISAGREE
746	11.7	4	AGREE SOMEWHAT
979	15.4	5	AGREE COMPLETELY
6374	100.0	TOTALS	

LC	CATIONS IN	1986 SUR	VEY
Α	В	С	D
			Q201F

	ITEM HISTORY		
1982	1983	1984	1985
NA	NA	NA	NA

ANSWER THESE QUESTIONS ONLY IF YOU ARE A MEMBER OF THE ARMY NATIONAL GUARD. INDICATE HOW MUCH YOU AGREE OR DISAGREE WITH THE FOLLOWING STATEMENTS. SELECT ONE RESPONSE FOR EACH STATEMENT FROM THE FOLLOWING SCALE:

Y139 - THE ARMY NATIONAL GUARD PROVIDES AN OPPORTUNITY TO SERVE AMERICA WHILE STAYING IN YOUR OWN HOME TOWN.

	RAW	DA	ATA
Т	COLS		LENGTH
15	01-150)2	2

SAS	DATASET	POSITION
	738	

FREQ	PERCENT	VALUE	MEANING
3384	53.1		NO RESPONSE
35	.5	1	DISAGREE COMPLETELY
40	.6	2	DISAGREE SOMEWHAT
167	2.6	3	NEITHER AGREE NOR DISAGREE
617	9.7	4	AGREE SOMEWHAT
2131	33.4	5	AGREE COMPLETELY
6374	99.9	TOTALS	

PERCENT TOTAL DOES NOT = 100 DUE TO ROUNDING ERROR.

A	В	С	D
			Q203A

	ITEM H	ISTORY	
1982	1983	1984	1985
NA	NA	NA	NA

ANSWER THESE QUESTIONS ONLY IF YOU ARE A MEMBER OF THE ARMY NATIONAL GUARD. INDICATE HOW MUCH YOU AGREE OR DISAGREE WITH THE FOLLOWING STATEMENTS. SELECT ONE RESPONSE FOR EACH STATEMENT FROM THE FOLLOWING SCALE:

THE ARMY NATIONAL GUARD PROVIDES UNIQUE OPPORTUNITIES TO SERVE PART-TIME IN THE MILITARY WHILE WORKING IN A CIVILIAN JOB.

RAW DA	ATA
COLS	LENGTH
1503-1504	2

SAS	DATASET	POSITION
	739	

FREQ	PERCENT	VALUE	MEANING
3378	53.0	•	NO RESPONSE
3		Α	MULTIPLE RESPONSE ERROR
25	.4	1	DISAGREE COMPLETELY
30	.5	2	DISAGREE SOMEWHAT
177	2.8	3	NEITHER AGREE NOR DISAGREE
619	9.7	4	AGREE SOMEWHAT
2142	33.6	5	AGREE COMPLETELY
6374	100.0	TOTALS	

EUCATIONS IN 1906 SURVET			
Α	В	С	D
			Q203B

	I I EM H	ISTURT	
1982	1983	1984	1985
NA	NA	NA	NA

ANSWER THESE QUESTIONS ONLY IF YOU ARE A MEMBER OF THE ARMY NATIONAL GUARD. INDICATE HOW MUCH YOU AGREE OR DISAGREE WITH THE FOLLOWING STATEMENTS. SELECT ONE RESPONSE FOR EACH STATEMENT FROM THE FOLLOWING SCALE:

Y141 - THE ARMY NATIONAL GUARD GIVES YOU A CHANCE TO SERVE YOUR OWN COMMUNITY.

RAW DATA				
COLS	LENGTH			
1505-1506	2			

SAS	DATASET	POSITION
	740	

FREQ	PERCENT	VALUE	MEANING
3412	53.5	•	NO RESPONSE
2		A	MULTIPLE RESPONSE ERROR
43	.7	1	DISAGREE COMPLETELY
58	.9	2	DISAGREE SOMEWHAT
345	5.4	3	NEITHER AGREE NOR DISAGREE
809	12.7	4	AGREE SOMEWHAT
1705	26.7	5	AGREE COMPLETELY
6374	99.9	TOTALS	

PERCENT TOTAL DOES NOT = 100 DUE TO ROUNDING ERROR.

	I I EM H	ISTURY	
1982	1983	1984	1985
NA	NA	NA	NA

ANSWER THESE QUESTIONS ONLY IF YOU ARE A MEMBER OF THE ARMY NATIONAL GUARD. INDICATE HOW MUCH YOU AGREE OR DISAGREE WITH THE FOLLOWING STATEMENTS. SELECT ONE RESPONSE FOR EACH STATEMENT FROM THE FOLLOWING SCALE:

Y142 - THE ARMY NATIONAL GUARD GIVES YOU A CHANCE TO TRAVEL TO INTERESTING PLACES.

RAW DA	ATA
COLS	LENG
1507-1508	2

SAS	DATASET	POSITION		
	741			

FREQ	PERCENT	VALUE	MEANING
3412	53.5	•	NO RESPONSE
2		Α	MULTIPLE RESPONSE ERROR
143	2.2	1	DISAGREE COMPLETELY
226	3.5	2	DISAGREE SOMEWHAT
675	10.6	3	NEITHER AGREE NOR DISAGREE
915	14.4	4	AGREE SOMEWHAT
1001	15.7	5	AGREE COMPLETELY
6374	99.9	TOTALS	

PERCENT TOTAL DOES NOT = 100 DUE TO ROUNDING ERROR.

LOCATIONS IN 1986 SURVEY

Α	В	С	D
			Q203D

1982	1983	1984	1985
NA	NA	NA	NA

ANSWER THESE QUESTIONS ONLY IF YOU ARE A MEMBER OF THE ARMY NATIONAL GUARD. INDICATE HOW MUCH YOU AGREE OR DISAGREE WITH THE FOLLOWING STATEMENTS. SELECT ONE RESPONSE FOR EACH STATEMENT FROM THE FOLLOWING SCALE:

Y143 - SERVICE IN THE ARMY NATIONAL GUARD GIVES YOU INTERESTING AND EXCITING WEEKENDS.

RAW DA	ATA
COLS	LENGTH
1509-1510	2

SAS	DATASET	POSITION
	742	

FREQ	PERCENT	VALUE	MEANING
3410	53.5	•	NO RESPONSE
3		A:	MULTIPLE RESPONSE ERROR
138	2.2	1	DISAGREE COMPLETELY
190	3.0	2	DISAGREE SOMEWHAT
620	9.7	3	NEITHER AGREE NOR DISAGREE
1010	15.8	4	AGREE SOMEWHAT
1003	15.7	5	AGREE COMPLETELY
6374	99.9	TOTALS	

PERCENT TOTAL DOES NOT = 100 DUE TO ROUNDING ERROR.

LOCATIONS IN 1986 SURVEY

		, , , , , , , , , , , , , , , , ,	
A	В	С	D
			Q203E

ITEM HISTORY 1982 1983 1984 1985 NA NA

ANSWER THESE QUESTIONS ONLY IF YOU ARE A MEMBER OF THE ARMY NATIONAL GUARD. INDICATE HOW MUCH YOU AGREE OR DISAGREE WITH THE FOLLOWING STATEMENTS. SELECT ONE RESPONSE FOR EACH STATEMENT FROM THE FOLLOWING SCALE:

Y144 - SERVICE IN THE ARMY NATIONAL GUARD IS A WAY OF PARTICIPATING IN A TIME-HONORED AMERICAN TRADITION.

	RAW DA	ATA
1	COLS	LENGTH
	1511-1512	2

SAS	DATASET	POSITION
	743	

FREQ	PERCENT	VALUE	MEANING
3415	53.6	•	NO RESPONSE
3		A	MULTIPLE RESPONSE ERROR
68	1.1	1	DISAGREE COMPLETELY
95	1.5	2	DISAGREE SOMEWHAT
604	9.5	3	NEITHER AGREE NOR DISAGREE
843	13.2	4	AGREE SOMEWHAT
1346	21.1	5	AGREE COMPLETELY
6374	100.0	TOTALS	

LOCATIONS IN 1986 SURVEY

A B C D Q203F

TIEM MISTURY				
1982	1983	1984	1985	Ī
NA	NA	NA	NA	ı

MISSDOT - COUNT OF 'NO RESPONSE' RESPONSES.

RAW DATA

| COLS | LENGTH | 1513-1516 | 4

SAS DATASET POSITION 744

FREQ	PERCENT	VALUE	MEANING
1		0	
6	.1	1	
8	.1	2	
7	.1	2 3	
5	.1	4	
13	. 2		
628	9.9	6	
444	7.0	7	
286	4.5	5 6 7 8	
162	2.5	9	
140	2.2	10	
107	1.7	11	
94	1.5	12	
77	1.2	13	
66	1.0	14	ř.
173	2.7	15	
142	2.2	16	
103	1.6	17	
160	2.5	18	
168	2.6	19	
			/CONTINUED)

MISSDOT - COUNT OF 'NO RESPONSE' RESPONSES.

FREQ	PERCENT	VALUE	MEANING
150	2.4	20	
112	1.8	21	
97	1.5	22	
66	1.0	23	
77	1.2	24	
62	1.0	25	
60	.9	26	
75	1.2	27	
68	1.1	28	
52	.8	29	
88	1.4	30	
76	1.2	31	
91	1.4	32 33	
53	.8	33	
53 49	.8	34	
49	.8 .7	35	
42	.7	36	
35	.5	37	
40	.6	38	
34	.5	39	

MISSDOT - COUNT OF 'NO RESPONSE' RESPONSES.

FREQ	PERCENT		MEANING
28	.4	40	
35	.5	41	
34	.5	42	
36	.6	43	
41	.6	44	
43	.7	45	
25	. 4	46	
29	.5	47	
34	.5	48	
31	.5 .5 .5	49	
29	.5	50	
27	. 4	51	
26	. 4	52	
22	. 3	53	
30	.3 .5 .5	53 54	
32	.5	55 56	
20	.3	56	
27	. 4	57	
22	.3	58	
24	.4	59	

MISSDOT - COUNT OF 'NO RESPONSE' RESPONSES.

FREQ	PERCENT		MEANING
22	.3	60	
19	.3	61	
20	.3	62	
21	.3	63	
16	.3	64	
20	.3	65	
23	. 4	66	
19	.3	67	
18	.3	68	
17	.3	69	
15	. 2	70	
11	. 2	71	
9	. 1	72	
27	. 4	73	
9 12	. 1	74	
12	. 2	75	
12	.2	76	
21	.3	77	
12	.2	78	
8	.1	79	
			(CONTINUED)

MISSDOT - COUNT OF 'NO RESPONSE' RESPONSES.

FREQ	PERCENT		MEANING
16	.3	80	
8	.1	81	
6	. 1	82	
10	. 2	83	
11	. 2	84	
12	.2	85	
11	.2	86	
7	7.1	87	
8	.1	88	
12	.2	89	
7	.1	90	
7 8	.1	91	
11	. 2	92	
8	.1	93	
6	.1	94	
13	.2	95	
7	.1	96	
10	. 2	97	
4	.1	98	
12	.2	99	

MISSDOT - COUNT OF 'NO RESPONSE' RESPONSES.

FREQ	PERCENT	VALUE	MEANING
9	.1	100	
12	.2	101	
3		102	
12	.2	103	
12	.2	104	
9	.1	105	
9	.1	106	
10	.2	107	
9 11	.1	108	
11	.2	109	
13	.2	110	
10	.2	111	
7	.1	112	
11	.2	113	
7	.1	114	
5	.1	115	
5	.1	116	
7 5 5 3 12		117	= =
	.2	118	
10	.2	119	

MISSDOT - COUNT OF 'NO RESPONSE' RESPONSES.

FREQ	PERCENT		MEANING
5	.1	120	
5 5 8	.1	121	
8	.1	122	
10	. 2	123	
12	. 2	124	
5	.1	125	
5 13	. 2	126	
10	. 2	127	
8	.1	128	
10	. 2	129	
	.1	130	
5	.1	131	
6 5 13 7	.2	132	
7	.1	133	
26	. 4	134	
25	. 4	135	
12	. 2	136	
13	. 2	137	
9	.1	138	
9	.1	139	
			(CONTINUED)

859

MISSDOT - COUNT OF 'NO RESPONSE' RESPONSES.

FREQ	PERCENT	VALUE	MEANING
3		140	
4 5 12	.1	141	
5	.1	142	
12	.2	143	
5	.1	144	
4	.1	145	
11	.2	146	
9	.1	147	
11	.2	148	
13	.2	149	
10	.2	150	
7	.1	151	
7	.1	152	
5	.1	153	
6	.1	154	
3		155	
6	.1	156	
7 5 6 3 6 5 6	.1	157	
6	.1	158	
7	.1	159	(CONTINUED)

MISSDOT - COUNT OF 'NO RESPONSE' RESPONSES.

FREQ	PERCENT		MEANING
6	.1	160	
7	.1	161	
8	.1	162	
8	. 1	163	
6	.1	164	
8 6 3	1	165	
4	.1	166	
6	.1	167	
19	.3	168	
	.1	169	
6 9 7	.1	170	
7	. 1	171	
4	. 1	172	
8	.1	173	
5	.1	174	
7	.1	175	
2		176	
5	.1	177	
8 5 7 2 5 5 5	. 1	178	
5	.1	179	

MISSDOT - COUNT OF 'NO RESPONSE' RESPONSES.

FREQ	PERCENT		MEANING
3	- V-	180	
6	.1	181	
6	.1	182	
5	.1	183	
3 6 5 6	- 1	184	
4	.1	185	
1		186	
4	.1	187	
3		188	
3 5 4 5 5	.1	189	
4	.1	190	
5	.1	191	
5	.1	192	
4	.1	193	
8	.1	194	
5	.1	195	
7	.1	196	
5	.1	197	
4 8 5 7 5 7	.1	198	
6	.1	199	

MISSDOT - COUNT OF 'NO RESPONSE' RESPONSES.

FREQ	PERCENT	VALUE	MEANING
1		200	
4	.1	201	
6	.1	202	
1		203	
2		204	
2		205	
2 2 3 2 5		206	
2		208	
5	.1	210	
1		211	
1		212	
2		214	
4	.1	215	
3		216	
3 4	. 1	217	
3 1		220	
		221	
3		222	
3 3 2		223	
2		224	

MISSDOT - COUNT OF 'NO RESPONSE' RESPONSES.

FREQ	PERCENT		MEANING
2		225	
2		227	
3		229	
2		231	
2 3 2 5 3 4	.1	232	
3		233	
4	.1	234	
1		235	
3		236	
3 1		237	
5	.1	238	
5 4	.1	239	
		240	
2 2 2		242	
2		243	
1		244	
1		248	
2		249	
2 2		250	
2		252	
	•		(CONTINUED)

MISSDOT - COUNT OF 'NO RESPONSE' RESPONSES.

FREQ	PERCENT		MEANING
1		253	
1		255	
2		256	
2		257	
1		258	
2		259	
2 3 1		260	
1		261	
5 2	.1	262	
2		264	
1		265	
3		266	
3 2		269	
1		270	
2		272	
2		273	
1		274	
2		275	
4	.1	276	
1		277	

MISSDOT - COUNT OF 'NO RESPONSE' RESPONSES.

FREQ	PERCENT	VALUE	MEANING
1		278	
1		279	
2	1	280	
2		282	
1		283	
1	ŀ	284	
1		286	
2	1	287	
1	l l	288	
2		289	
1		290	
2		293	
1		294	
3		295	
3 2		297	
1		298	
2		300	
1		301	
1		302	
1		304	
			/CONTINUED)

MISSDOT - COUNT OF 'NO RESPONSE' RESPONSES.

FREQ	PERCENT	VALUE	MEANING
2		306	
3		307	
2		308	
1		309	
5	.1	311	
1		313	
3		314	
2		315	
1		316	
5	.1	317	
1		318	
1		320	
2		321	
1		322	
2		323	
1		324	
1		325	
1		326	
2		327	
2		328	/

MISSDOT - COUNT OF 'NO RESPONSE' RESPONSES.

FREQ	PERCENT	VALUE	MEANING
		329	
2		331	
3 2		332	
2		333	
1		338	
2		340	
2		342	No.
1		343	*
2		347	
2		348	
1		351	
1		352	
1		354	
1		357	
i		358	
i		359	
3		360	
ĺ		361	
3		365	
í		366	
			(CONTINUED)

HISSDOT - COUNT OF 'NO RESPONSE' RESPONSES.

FREQ	PERCENT	VALUE	MEANING
1		367	
1		372	
1		373	
1	1 1	374	
3	1 1	375	
1	1 1	377	
1		378	
1		380	
1		381	
2		383	
2	1 1	384	
3		386	
1		387	
2		388	
2		389	
1		390	
1		392	
1		393	
1		394	
1		395	

MISSDOT - COUNT OF 'NO RESPONSE' RESPONSES.

FREQ	PERCENT	VALUE	MEANING
1		397	
1	1 1	398	
1	1 1	401	
1	1 1	404	
1	1 1	412	
1	1 1	416	
2	1 1	420	
1	1 1	426	ŀ
1	1 1	429	
1		434	
1	1 1	438	
1	1 1	444	
1	1 1	446	
1	1 1	459	
1	1 1	468	
1		470	
1	1 1	473	
1		477	
1		482	
1		494	
			(CONTINUED)

MISSDOT - COUNT OF 'NO RESPONSE' RESPONSES.

FREQ	PERCENT	VALUE	MEANING
2		496	
1		499	
1		501	
1		502	
1		503	
1	1 1	504	
1		506	
1		507	
2		508	
ī	1 1	516	
i		533	
i		535	
i		552	
i		559	
i		562	
i		564	
2		573	
2		577	
1	1 1	579	
		5/3	
3		582	

MISSDOT - COUNT OF 'NO RESPONSE' RESPONSES.

FREQ	PERCENT	VALUE	MEANING
1		583	
1		585	
1		586	
1		594	
2		598	
1		603	
1	1 1	607	
1		613	
1		615	
2	1	616	
1		626	
1		633	
1	1 1	639	
1		649	
1		663	
i		729	
6374	96.2	TOTALS	

PERCENT TOTAL DOES NOT = 100 DUE TO ROUNDING ERROR.

MISSA - COUNT OF 'MULTIPLE RESPONSE ERROR' RESPONSES.

SAS DATASET POSITION
745

FREQ	PERCENT	VALUE	MEANING
2028	31.8	0	
1122	17.6	1	
1487	23.3	2	
837	13.1	3	
464	7.3	4	
220	3.5		
90	1.4	5 6	
57	.9	7	
27	.4	8	
13	. 2	9	
11	. 2	10	
6	.1	11	
4	.1	12	
3		13	
ĺ		17	
1		18	
i		19	
1		20	
i		26	
6374	99.9	TOTALS	

PERCENT TOTAL DOES NOT = 100 DUE TO ROUNDING ERROR.

MISSB - COUNT OF 'OUT OF RANGE' RESPONSES.

RAW DA	ATA
COLS	LENGTH
1521-1524	4

SAS	DATASET	POSITION
	746	

FREQ	PERCENT	VALUE	MEANING
6109	95.8	0	
221	3.5	1	
34	.5	2	
7	.1	3	
3		4	
6374	99.9	TOTALS	

PERCENT TOTAL DOES NOT = 100 DUE TO ROUNDING ERROR.

MISSIVS - COUNT OF 'INVALID SKIP' RESPONSES.

RAW DATA
| COLS | LENGTH | 1525-1528 | 4

SAS	DATASET	POSITION
	747	

FREQ	PERCENT	VALUE	MEANING
4106	64.4	0	
1427	22.4	1	
471	7.4	2	
165	2.6	3	
96	1.5	4	
39	.6	5	
27	. 4	6	
9	.1	7	
13	.2	8	
10	.2	9	
5	.1	10	
4	.1	11	
1		14	
1		15	
6374	100.0	TOTALS	

MISSTOT - SUM OF MISSDOT, MISSA, MISSB AND MISSIVS.

RAW DATA

| COLS | LENGTH | 1529-1532 | 4

SAS	DATASET	POSITION
	748	

FREQ	PERCENT		MEANING
3		2	
6	.1	3	
5 7	.1	4	
7	.1	5	
236	3.7	6	
277	4.3	7	
287	4.5	8	
256	4.0	4 5 6 7 8 9	
209	3.3	10	
170	2.7	11	
150	2.4	12	
116	1.8	13	
90	1.4	14	
124	1.9	15	
133	2.1	16	
110	1.7	17	
150	2.4	18	
164	2.6	19	
150	2.4	20	
129	2.0	21	

MISSTOT - SUM OF MISSDOT, MISSA, MISSB AND MISSIVS.

FREQ	PERCENT	VALUE	MEANING
104	1.6	22	
108	1.7	23	
103	1.6	24	
81	1.3	25	
59	.9	26	
80	1.3	27	
73	1.1	28	
53	.8	29	
81	1.3	30	
77	1.2	31	
82	1.3	32	
58	.9	33	
70	1.1	34	
70	1.1	35	
51	.8	35 36	
55	.9	37	
35	.5	38	
35 49	.9 .5 .8	39	
37	.6	40	
35	.5	41	
			(CONTINUED)

MISSTOT - SUM OF MISSDOT, MISSA, MISSB AND MISSIVS.

FREQ	PERCENT	VALUE	MEANING
33	.5 .5	42	
32	٠5	43	
40	.6	44	
34	.5	45	
31	.5	46	
38	.6 .5 .5	47	
33	.5	48	
38	.6	49	
33 38 38	.6	50	
30	.5 .5	51	
31	.5	52	
26	. 4	53	
31	.5	54	
23	.4	55	
27	.4	56	
33	.5	57	
33 25	.4	57 58	
18	.3	59	
23	. 4	60	
23	.4	61	

MISSTOT - SUM OF MISSDOT, MISSA, MISSB AND MISSIVS.

FREQ	PERCENT		MEANING
21	.3	62	
26	. 4	63	
20	.3	64	
20	.3	65	
20	.3	66	
22	.3	67	
20	.3	68	
14	. 2	69	
20	.3	70	
18	.3	71	
14	. 2	72	
13	. 2	73	
15	. 2	74	
7	.1	75	
18	.3	76	
16	.3	77	
13	. 2	78	
21	.3	79	
16	.3	80	
7	.1	81	
			(CONTINUED)

879

MISSTOT - SUM OF MISSDOT, MISSA, MISSB AND MISSIVS.

FREQ	PERCENT		MEANING
15	. 2	82	
7	.1	83	
7 9 6	.1	84	
6	.1	85	
13	.2	86	
13	.2	87	
7	-1	88	
9	.1	89	
13 7 9 8 9	-1	90	
9	.1	91	
10	. 2	92	
10	.2	93	
10	. 2	94	
10	.2	95	
7	.1	96	
14	.2	97	
8	.1	98	
10	.2	99	
10	. 2	100	
10	.2	101	

MISSTOT - SUM OF MISSDOT, MISSA, MISSB AND MISSIVS.

FREQ	PERCENT	VALUE	MEANING
9	.1	102	1
9	.1	103	
9	. 2	104	
11	. 2	105	
10	. 2	106	
11	. 2	107	
9	.1	108	
9 8	.1	109	*
10	. 2	110	
9	. 1	111	
16	.3	112	
11	. 2	113	
11	. 2	114	
8	.1	115	
6	.1	116	
2		117	
5	.1	118	
2 5 6	.1	119	
6	.1	120	
9	.1	121	

MISSTOT - SUM OF MISSDOT, MISSA, MISSB AND MISSIVS.

FREQ	PERCENT	VALUE	MEANING
5	.1	122	
5 8	.1	123	
9 8	. 1	124	
	.1	125	
13 8	. 2	126	
8	.1	127	
7	.1	128	
14	. 2	129	
5	.1	130	
10	. 2	131	
5 10	.1	132	
10	. 2	133	
6	.1	134	
10	.2	135	
15	. 2	136	
27	. 4	137	
10	. 2	138	
15	. 2	139	
10	. 2	140	
7	.1	141	<u> </u>

MISSTOT - SUM OF MISSDOT, MISSA, MISSB AND MISSIVS.

FREQ	PERCENT		MEANING
8	.1	142	
6	.1	143	
6 8	.1	144	
4	. 1	145	
11	. 2	146	
9	.1	147	
9	.1	148	
9 9	.1	149	
14	.2	150	
	.1	151	
5	.1	152	
9 5 8	- 1	153	
4	.1	154	
9	.1	155	
11	.2	156	
	.1	157	
7	.1	158	
3		159	
6 7 3 6	.1	160	
4	.1	161	27.2
		·	(CONTINUED)

MISSTOT - SUM OF MISSDOT, MISSA, MISSB AND MISSIVS.

FREQ	PERCENT		MEANING
4	.1	162	
8	.1	163	
10	.2	164	
7	.1	165	
3		166	
3 8	.1	167	
8	.1	168	
7 5	.1	169	
5	.1	170	
10	.2	171	
10	.2	172	
8	.1	173	
6	.1	174	
7	.1	175	
7 3 6	_	176	
	.1	177	
4	.1	178	
8	.1	179	
2		180	
3		181	

MISSTOT - SUM OF MISSDOT, MISSA, MISSB AND MISSIVS.

FREQ	PERCENT		MEANING
5	.1	182	
4	. 1	183	
8	.1	184	
6	.1	185	
6	.1	186	
4	.1	187	
	.1	188	
2		189	
5 2 5 3	.1	190	
3		191	
4	.1	192	
7	.1	193	
4	.1	194	
	.1	195	
5	.1	196	
6 5 4	.1	197	
2		198	
	.1	199	
3		200	
6 3 7	.1	201	

MISSTOT - SUM OF MISSDOT, MISSA, MISSB AND MISSIVS.

FREQ	PERCENT	VALUE	MEANING
7	.1	202	
6	.1	203	
6	.1	204	
4	.1	205	
2		206	
4	.1	207	
1		208	
2		211	
1	1	212	
2		213	
2		214	
2 3 5 2		215	
5	.1	216	
2		217	
1		218	
2		219	
2		220	
1		221	
2		222	
3	A	224	/00/71/1/15

MISSTOT - SUM OF MISSDOT, MISSA, MISSB AND MISSIVS.

FREQ	PERCENT	VALUE	MEANING
4	.1	225	
1		226	
3		227	
3 2		229	
1		230	
5	.1	233	
5 2 2		234	
2		235	
1		236	
3		237	
3		238	
3 3 4		239	
4	.1	240	
		241	
3 2		242	
2		243	
3		244	
1		245	
3		248	
1		250	

MISSTOT - SUM OF MISSDOT, MISSA, MISSB AND MISSIVS.

FREQ	PERCENT	VALUE	MEANING
3		251	
1		253	
1		255	
1	4	257	
3		259	
1		260	
2		261	
3		262	
1		263	
1		264	
4	.1	265	
5 4 2	.1	267	
4	.1	268	
2		269	
1		272	
1		273	
2		275	
4	.1	276	
4	.1	279	
3		280	(CONTINUES)

MISSTOT - SUM OF MISSDOT, MISSA, MISSB AND MISSIVS.

FREQ	PERCENT	VALUE	MEANING
1		281	
1	П	282	
2		284	
1		285	
3		287	
1		288	
1		289	
1		291	
1		293	
2		294	
3		295	
1		297	
1		298	
1		299	
2		301	
2		302	
1		304	
2	2	305	
1		307	
2		308	

MISSTOT - SUM OF MISSDOT, MISSA, MISSB AND MISSIVS.

FREQ	PERCENT	VALUE	MEANING
1		309	
1		310	
2		311	
1		312	
3		313	
4	. 1	314	
2		315	
2		316	
2		317	
1		319	
5 2	.1	320	
2		321	
1		325	
3		326	
1		327	
2		328	
2		329	
2 3 3		331	
3		332	
1		333	(CONTINUED)

MISSTOT - SUM OF MISSDOT, MISSA, MISSB AND MISSIVS.

FREQ	PERCENT	VALUE	MEANING
1		334	
1		335	
1		336	
2		340	
1		342	
3		343	
1		348	
1		351	
1		353	
1		355	
3)	356	
1		357	
1]	358	
2		363	
1		365	
3		366	
3		367	
1		370	
1		373	
1		374	

MISSTOT - SUM OF MISSDOT, MISSA, MISSB AND MISSIVS.

FREQ	PERCENT	VALUE	MEANING
2		375	
1		377	
2		380	
1		381	
2.		384	
1		385	
2		386	
2		388	
2		389	
2		390	
1		391	
2		393	
2		394	
1		395	
2		396	
2		398	
2		404	
)		415	
1		418	
1		420	

MISSTOT - SUM OF MISSDOT, MISSA, MISSB AND MISSIVS.

FREQ	PERCENT	VALUE	MEANING
1		421	
2		434	
1		436	
1		440	
1	1 1	448	
1		452	
1		463	
1		468	
1		472	
1		475	
1	l 1	479	
1		489	
2		496	
1	1 1	498	
1		502	
1		504	
1		505	
1		506	
2		507	
2		508	

MISSTOT - SUM OF MISSDOT, MISSA, MISSB AND MISSIVS.

FREQ	PERCENT	VALUE	MEANING
1		509	
1		522	
2		537	
1		553	
1		559	
2		564	
2		573	
2		577	
1		580	
2		582	
2		583	
1		586	
1		587	
1		596	
1		598	
1		600	
1		606	
1		607	
2		615	
2		618	

MISSTOT - SUM OF MISSDOT, MISSA, MISSB AND MISSIVS.

FREQ	PERCENT	VALUE	MEANING
		628	
1		633	
1		641	
1		649	
1		664	
1		729	
6374	96.0	TOTALS	

WKSWORK - COMPUTED-WEEKS WORKING DURING PAST YEAR.

RAW DATA

COLS	LENGTH	
1533-1534	2	

SAS	DATASET	POS	ITI	ON
	749			

FREQ	PERCENT	VALUE	MEANING
752	11.8	•	NO RESPONSE
1978	31.0	0	00
24	.4	1	01
92	1.4	2	02
25	.4	2 3	03
58	.9		04
14	. 2	4 5 6	05
40	.6	6	06
39	.6	7	07
55	.9	7 8	08
13	.2	9	09
34	.5	10	10
9	.1	11	11
241	3.8	12	12
21	.3	13	13
36	.6	14	14
11	. 2	15	15
79	1.2	16	16
72	1.1	17	17
10	.2	18	18
		•	(CONTINUED)

WKSWORK - COMPUTED-WEEKS WORKING DURING PAST YEAR.

FREQ	PERCENT	VALUE	MEANING
18	.3	19	19
43	.7	20	20
4	.1	21	21
166	2.6	22	22
20	.3	23	23
23	. 4	24	24
8	. 1	25	25
35	.5	26	26
78	1.2	27	27
63	1.0	28	28
9 23	.1	29	29
23	. 4	30	30
21	.3	31	31
151	2.4	32	32
16	.3	33	33
18	.3	34	34
9	.1	35	35
46	.7	36	36
45	.7	37	37
27	. 4	38	38

WKSWORK - COMPUTED-WEEKS WORKING DURING PAST YEAR.

FREQ	PERCENT	VALUE	MEANING
23	. 4	39	39
127	2.0	40	40
25	.4	41	41
130	2.0	42	42
41	.6	43	43
77	1.2	44	44
23	. 4	45	45
53	.8	46	46
50	.8	47	47
91	1.4	48	48
107	1.7	49	49
112	1.8	50	50
50	.8	51	51
1039	16.3	52	52
6374	99.9	TOTALS	

RWKSWORK - RECODED - DURING THE PAST YEAR, NUMBER OF WEEKS WORKING FULL-TIME.

RAW DATA

COLS	LENGTH
1535-1536	2

SAS	DATASET	POSITION
	750	

FREQ	PERCENT	VALUE	MEANING	
752	11.8	•	NO RESPONSE	
1978	31.0	0	O WEEKS	
199	3.1	1	1-4 WEEKS	
445	7.0	2	5-12 WEEKS	
546	8.6	3	13-26 WEEKS	
2454	38.5	4	27-52 WEEKS	
6374	100.0	TOTALS		_

RWKSNWRK - RECODED - DURING THE PAST YEAR, NUMBER OF WEEKS NOT WORKING FULL-TIME.

RAW DATA

COLS	LENGTH
1537-1538	2

SAS	DATASET	POSITION
	751	

FREQ	PERCENT	VALUE	MEANING
752	11.8	•	NO RESPONSE
1039	16.3	0	O WEEKS
360	5.6	1	1-4 WEEKS
526	8.3	2	5-12 WEEKS
564	8.8	3	13-26 WEEKS
3133	49.2	4	27-52 WEEKS
6374	100.0	TOTALS	

RWKSLOOK - RECODED - DURING THE PAST YEAR, NUMBER OF WEEKS LOOKING FOR A FULL-TIME JOB.

RAW DATA

COLS	LENGTH	SAS DATASET POSITION
1539-1540	2	752

FREQ	PERCENT	VALUE	MEANING
884	13.9	•	NO RESPONSE
3568	56.0	0	O WEEKS
778	12.2	1	1-4 WEEKS
490	7.7	2	5-12 WEEKS
298	4.7	3	13-26 WEEKS
356	5.6	4	27-52 WEEKS
6374	100.1	TOTALS	

RWKSWKP - RECODED - DURING THE PAST YEAR, NUMBER OF WEEKS WORKING PART-TIME.

RAW DATA

| COLS | LENGTH | | 1541-1542 | 2

SAS	DATASET	POSITION
	753	-

FREQ	PERCENT	VALUE	MEANING
728	11.4		NO RESPONSE
1791	28.1	0	O WEEKS
386	6.1	1	1-4 WEEKS
810	12.7	2	5-12 WEEKS
784	12.3	3	13-26 WEEKS
1875	29.4	4	27-52 WEEKS
6374	100.0	TOTALS	

RWKSLKP - RECODED - DURING THE PAST YEAR, NUMBER OF WEEKS LOOKING FOR A PART-TIME JOB.

RAW DATA

COLS	LENGTH
1543-1544	2

SAS	DAT	ASET	POSITION
		754	

FREQ	PERCENT	VALUE	MEANING
968	15.2	•	NO RESPONSE
3106	48.7	0	O WEEKS
1214	19.0	1	1-4 WEEKS
495	7.8	2	5-12 WEEKS
254	4.0	3	13-26 WEEKS
337	5.3	4	27-52 WEEKS
6374	100.0	TOTALS	

COMP - COMPONENT SIGNED UP FOR.

RAW DA	ATA			
COLS	LENGTH	SAS	DATASET	POSITION
1545-1546	2		755	

FREQ	PERCENT	VALUE	MEANING
52	.8	G	NO MATCH ON MEPRS/REQUEST
2709	42.5	2	ARMY RESERVE
3613	56.7	3	ARMY NATIONAL GUARD
6374	100.0	TOTALS	

PRMILSER - PRIOR MILITARY SERVICE.

RAW DATA

COLS | LENGTH |
1547-1548 | 2

SAS	DATASET	POSITION
	756	

FREQ	PERCENT	VALUE	MEANING
52	.8	G	NO MATCH ON MEPRS/REQUEST
1080	16.9	1	PRIOR MILITARY SERVICE
5242	82.2	2	NO PRIOR MILITARY SERVICE
6374	99.9	TOTALS	

SEX - SEX AS REPORTED ON MEPRS/REQUEST.

RAW DATA
COLS | LENGTI

COLS	LENGTH	SAS DATASET POSITION
1549-1550	2	757

FREQ	PERCENT	VALUE	MEANING
52	.8	G	NO MATCH ON MEPRS/REQUEST
5707	89.5	1	MALE
615	9.6	2	FEMALE
6374	99.9	TOTALS	

POPGRP - POPULATION GROUP.

RAW DATA

COLS	LENGTH	SAS DATASET POSITION
1551-1552	2	758

FREQ	PERCENT	VALUE	MEANING
978	15.3	•	MISSING ON MEPRS/REQUEST
52	.8	G	NO MATCH ON MEPRS/REQUEST
3912	61.4	1	WHITE (NOT HISPAN'C)
1026	16.1	2	BLACK (NOT HISPANIC)
244	3.8	3	HISPANIC
162	2.5	4	OTHER
6374	99.9	TOTALS	

MARST - MARITAL STATUS.

RAW DATA
| COLS | LENGTH | 1553-1554 | 2

SAS	DATASET	POSITION
	759	

FREQ	PERCENT	VALUE	MEANING
978	15.3	•	MISSING ON MEPRS/REQUEST
52	-8	G	NO MATCH ON MEPRS/REQUEST
5063	79.4	1	SINGLE
232	3.6	2	MARRIED
2		3	SEPARATED
44	.7	4	DIVORCED
3		8	ANNULLED
6374	99.8	TOTALS	

EDLEV - EDUCATION CERTIFICATION.

KAW U	A I A
COLS	LENGTH
1555-1556	2

SAS	DATASET	POSITION
	760	

FREQ	PERCENT	VALUE	MEANING
52	.8	G	NO MATCH ON MEPRS/REQUEST
525	8.2	0	< HS DIPLOMA
13	. 2	1	CERTIFICATE OF COMPLETION OR ATTENDANCE
128	2.0	2	GED
3349	52.5	3	IN HIGH SCHOOL
1850	29.0	4	HSDG
19	.3	5	COLLEGE EQUIVALENCY
351	5.5	6	IN COLLEGE
38	.6	7	ASSOCIATE (AA)
49	.8	9	BA/BS OR HIGHER
6374	99.9	TOTALS	

AGEATACC - AGE AT TIME OF ACCESSION.

RAW DATA
| COLS | LENGTH | 1557-1558 | 2

SAS	DATASET	POSITI	ON
	761		

FREQ	PERCENT	VALUE	MEANING
6	.1	•	MISSING ON MEPRS/REQUEST
52	.8	G	NO MATCH ON MEPRS/REQUEST
10	.2	16	
3185	50.0	17	
1416	22.2	18	
594	9.3	19	
325	5.1	20	
220	3.5	21	
142	2.2	22	
111	1.7	23	
75	1.2	24	
57	.9	25	
48	.8	26	
30	.5	27	
25	.4	28	
20	.3	29	
12	.2	30	
14	.2	31	
8	.1	32	
6	.1	33	

AGEATACC - AGE AT TIME OF ACCESSION.

FREQ	PERCENT	VALUE	MEANING
17	.3	34	
1		59	
6374	100.1	TOTALS	

BN - BATTALLION

RAW DATA

| COLS | LENGTH | 1559-1560 | 2

SAS DATASET POSITION 762

FREQ	PERCENT	VALUE	MEANING
3613	56.7	-	MISSING ON MEPRS/REQUEST
52	.8	٨	NO MATCH ON MEPRS/REQUEST
20	.3	1 A	ALBANY
68	1.1	18	BALTIMORE
70	1.1	10	BOSTON
20	.3	10	CONCORD
77	1.2	1 E	HARRISBURG
17	.3	1 F	NEW HAVEN
36	.6	1 G	LONG ISLAND
43	.7	1H	NEWBURGH NY
26	. 4	11	FT MONMOUTH NJ
49	.8	1K	PHILADELPHIA
124	1.9	1L	PITTSBURGH
54	.8	1N	SYRACUSE
60	.9	3A	ATLANTA
37	.6	3B	BECKLEY
24	.4	3C	CHARLOTTE
46	.7	3D	COLUMBIA
33	.5	3E	JACKSONVILLE
54	.8	3F	LOUISVILLE

BN - BATTALLION

FREQ	PERCENT	VALUE	MEANING
46	• 7	3G	MIAMI
95	1.5	3H	MONTGOMERY
53	.8	31	NASHVILLE
19	.3	3 J	RALEIGH
21	.3	3K	RICHMOND
25	. 4	3L	SAN JUAN
22	.3	4A	ALBUQUERQUE
59	.9	4C	DALLAS
52	.8	40	DENVER
49	.8	4E	HOUSTON
49	.8	4F	JACKSON
111	1.7	4G	KANSAS CITY
46	.7	4H	LITTLE ROCK
47	.7	41	NEW ORLEANS
69	1.1	43	OKLAHOMA CITY
53	.8	4K	SAN ANTONIO
51	.8	5A	CHICAGO
38	.6	5B	CINCINNATI
35	.5	5C	CLEVELAND
50	.8	5D	COLUMBUS

BN - BATTALLION

FREQ	PERCENT	VALUE	MEANING
54	.8	5E	DES MOINES
29	.5	5F	DETROIT
40	.6	5H	INDIANAPOLIS
39	.6	51	LANSING
81	1.3	5J	MILWAUKEE
105	1.6	5K	MINNEAPOLIS
68	1.1	5L	OMAHA
62	1.0	5M	PEORIA
79	1.2	5N	ST LOUIS
49	.8	6A	SAN FRANCISCO
32	.5	6E	HONOLULU
31	.5	6F	LOS ANGELES
23	. 4	6G	PHOENIX
18	.3	6H	PORTLAND
28	.4	61	SACRAMENTO
61	1.0	6J	SALT LAKE CITY
30	.5	6K	SANTA ANA
32	.5	6L	SEATTLE
6374	99.8	TOTALS	

RIPGM - RESERVE INCENTIVE PROGRAM AS REPORTED ON MEPRS/REQUEST (USAR ONLY).

RAW DATA

| COLS | LENGTH | 1561-1562 | 2

SAS DATASET POSITION 763

FREQ	PERCENT	VALUE	MEANING
3626	56.9		MISSING ON MEPRS/REQUEST OR NATIONAL GUARD
52	.8	٨	NO MATCH ON MEPRS/REQUEST
1931	30.3	A	SELECTED RESERVE WITH A CASH INCENTIVE
264	4.1	В	SELECTED RESERVE WITH EDUCATIONAL ASSISTANCE
1		Н	
6	.1	N	ENLISTED W/OUT INCENTIVE - WAS A PRIOR
			INCENTIVE RECIPIENT
10	.2	P	
459	7.2	Q	ENLISTED W/OUT INCENTIVE - WAS NOT A PRIOR
1		Q S	
2	İ	T	
1		Z	
10	.2	0	
4	.1	1	
1	1	4	
5	.1	8	
1		9	
6374	100.0	TOTALS	

ETYPE - ENLISTMENT TYPE.

RAW DATA
| COLS | LENGTH | 1563-1564 | 2

SAS	DATASET	POSITION
	764	

FREQ	PERCENT	VALUE	MEANING
38	.6		MISSING ON MEPRS/REQUEST
52	.8	G	NO MATCH ON MEPRS/REQUEST
3515	55.1	1	NON-PRIOR SERVICE
755	11.8	6	SPLIT 1
2008	31.5	7	SPLIT 2
2		8	PRIOR SERVICE REQUIRING TRAINING
4	.1_	13	ROTC ENLISTMENT
6374	99.9	TOTALS	

MCAT - TEST CATEGORY (ENLISTMENT RECORD).

RAW DATA
| COLS | LENGTH | 1565-1566 | 2

SAS	DATASET	POSITION
	765	

FREQ	PERCENT	VALUE	MEANING
52	.8	G	NO MATCH ON MEPRS/REQUEST
640	10.0	3	4A
2066	32.4	4	3B
1357	21.3	5	3A
2022	31.7	6	2
237	3.7	7	1
6374	99.9	TOTALS	

MCAT44 - TEST CATEGORY (WWII NORMS).

RAW DATA
| COLS | LENGTH | 1567-1568 | 2

SAS	DATASET	POSITION
	766	

FREQ	PERCENT	VALUE	MEANING
997	15.6	•	MISSING ON MEPRS/REQUEST
52	.8	G	NO MATCH ON MEPRS/REQUEST
432	6.8	3	4A
1424	22.3	4	3B
1249	19.6	5	3A
2083	32.7	6	2
137	2.1	7	1
6374	99.9	TOTALS	

MCAT80 - TEST CATEGORY (1980 YOUTH NORMS ORIGINAL TABLES)

RAW DATA

| COLS | LENGTH | 1569-1570 | 2

SAS	DATASET	POSITION
	767	

FREQ	PERCENT	VALUE	MEANING
997	15.6	•	MISSING ON MEPRS/REQUEST
52	.8	G	NO MATCH ON MEPRS/REQUEST
6	.1	2	4B
523	8.2	3	4A
1688	26.5	4	3B
1167	18.3	5	3A
1752	27.5	6	2
189	3.0	7	1
6374	100.0	TOTALS	

MCAT8OR - TEST CATEGORY (1980 YOUTH NORMS REVISED TABLES).

RAW DATA

| COLS | LENGTH | 1571-1572 | 2

SAS	DATASET	POSITION
	768	

FREQ	PERCENT	VALUE	MEANING
997	15.6		MISSING ON MEPRS/REQUEST
52	.8	G	NO MATCH ON MEPRS/REQUEST
464	7.3	3	4A
1619	25.4	4	3B
1146	18.0	5	3A
1856	29.1	6	2
240	3.8	7	1
6374	100.0	TOTALS	

CONEDRNG - PREVIOUS EDUCATION.

RAW DATA

COLS	LENGTH	SAS DATASET POSITION
1573-1574	2	769

FREQ	PERCENT	VALUE	MEANING
46	.7	•	MISSING ON MEPRS/REQUEST
52	.8	G	NO MATCH ON MEPRS/REQUEST
513	8.0	1	OTHER CODES
3466	54.4	2	SENIOR OR IN HIGH SCHOOL
2297	36.0	3	HIGH SCHOOL DIPLOMA OR HIGHER
6374	99.9	TOTALS	

XSEX - CROSSING VARIABLE - GENDER.

	RAW DA	ATA	
•	COLS	LENGTH	
	1575-1576	2	

SAS	DATASET	POSITION
	770	

FREQ	PERCENT	VALUE	MEANING
52	.8	•	
5707	89.5	1	MALE
615	9.6	2	FEMALE
6374	99.9	TOTALS	

XEDLEV2 - CROSSING VARIABLE - HIGHEST EDUCATION.

RAW DATA
| COLS | LENGTH | 1577-1578 | 2

SAS	DATASET	POSITION
	771	

FREQ	PERCENT	VALUE	MEANING
52	.8	•	
457	7.2	1	POST
1850	29.0	2	HSDG
3349	52.5	3	HSST
666	10.4	4	NHSG
6374	99.9	TOTALS	

XRMCAT80 - CROSSING VARIABLE - TEST CATEGORY (1980 YOUTH NORMS ORIGINAL TABLES).

RAW DATA
| COLS | LENGTH | 1579-1580 | 2

	AND REAL PROPERTY.	
SAS	DATASET	POSITION
	772	

FREQ	PERCENT	VALUE	MEANING
1049	16.5		
529	8.3	1	4
1688	26.5	2	3B
1167	18.3	3	3A
1941	30.5	4	1&2
6374	100.1	TOTALS	

XPOPGRP - CROSSING VARIABLE - ETHNIC GROUP.

RAW DATA

COLS	LENGTH	SAS DATASET POSITION
1581-1582	2	773

FREQ	PERCENT	VALUE	MEANING
1030	16.2		
3912	61.4	1	WHITE
1026	16.1	2	BLACK
244	3.8	3	HISPANIC
162	2.5	4	OTHER
6374	100.0	TOTALS	

XGPOPGRP - CROSSING VARIABLE - SELF-REPORTED ETHNIC GROUP (NG ONLY).

	RAW DA	ATA
-	COLS	LENGTH
	1583-1584	2

SAS	DATASET	POSITION
	774	

FREQ	PERCENT	VALUE	MEANING
2786	43.7		
2628	41.2	1	WHITE
619	9.7	2	BLACK
245	3.8	3	HISPANIC
96	1.5	4	OTHER
6374	99.9	TOTALS	

XMARST - CROSSING VARIABLE - MARITAL STATUS.

RAW DATA		
COLS	LENGTH	
1585-1586	2	

SAS	DATASET	POSITION
17.5	775	

FREQ	PERCENT	VALUE	MEANING
1030	16.2		
5063	79.4	1	SINGLE
232	3.6	2	MARRIED
2		3	SEPARATED
44	.7	4	DIVORCED
3		5	OTHER
6374	99.9	TOTALS	

XREGION - CROSSING VARIABLE - REGION (RECRUITING BRIGADES).

RAW DATA

COLS	LENGTH
1587-1588	2

SAS	DATASET	POSITION
	776	

FREQ	PERCENT	VALUE	MEANING	
3665	57.5	•		
604	9.5	1	NE	
513	8.0	3	SE	
557	8.7	4	SW	
731	11.5	5	MW	
304	4.8	6	WEST	
6374	100.0	TOTALS		

XRURURB - CROSSING VARIABLE - RURAL/URBAN.

RAW DATA

COLS	LENGTH	SAS DATASET POSITION
1589-1590	2	777

FREQ	PERCENT	VALUE	MEANING
232	3.6	•	
877	13.8	1	LG_CITY
957	15.0	2	MED_CITY
800	12.6	3	SUBURB
1851	29.0	4	TOWN
1657	26.0	5	RURAL/FARM
6374	100.0	TOTALS	

XPROG - CROSSING VARIABLE - SPLIT TRAINING/SIMULTANEOUS MEMBERSHIP PROGRAM PARTICIPATION.

RAW DA	ATA
COLS	LENGTH
1591-1592	2

SAS	DATASET	POSITION
	778	

FREQ	PERCENT	VALUE	MEANING
181	2.8	•	
3001	47.1	1	NEITHER
2220	34.8	2	ST
555	8.7	3	вотн
417	6.5	4	SMP
6374	99.9	TOTALS	

XINCENT - CROSSING VARIABLE - INCENTIVES MALE 1-3B HSST/HSDG/POST (USAR ONLY).

RAW DATA

| COLS | LENGTH | | 1593-1594 | 2

SAS	DATASET	POSITION
	779	

FREQ	PERCENT	VALUE	MEANING
4485	70.4	•	
1526	23.9	0	CASH BONUS
363	5.7	1	NO CASH BONUS
6374	100.0	TOTALS	

XAGEACC - CROSSING VARIABLE - AGE AT ACCESSION.

RAW DATA
| COLS | LENGTH | 1595-1596 | 2

SAS	DATASET	POS	ITION
	780		

FREQ	PERCENT	VALUE	MEANING	
59	.9	•		
3195	50.1	1	16-17	
1416	22.2	2	18	
594	9.3	3	19	
873	13.7	4	20-24	
237	3.7	5	25-34	
6374	99.9	TOTALS		