ARI Research Note 86-43

AD-A170 73'

FILE COPY

3110

THE 1984 ARI SURVEY OF ARMY RECRUITS: CODEBOOK FOR SUMMER 84 USAR AND ARNG SURVEY RESPONDENTS


Westat, Inc.

for

Contracting Officer's Representatives Timothy W. Elig and Glenda Y. Nogami

Personnel Utilization Technical Area Paul A. Gade, Chief

MANPOWER AND PERSONNEL RESEARCH LABORATORY Newell K. Eaton, Director





U. S. Army

# Research Institute for the Behavioral and Social Sciences

May 1986

86

8 6 004

Approved for public release; distribution unlimited.

REPORT DOCUMENTATION PAGE	READ INSTRUCTIONS BEFORE COMPLETING FORM
REPORT NUMBER 2. GOVT ACCESSION NO	. 3. RECIPIENT'S CATALOG NUMBER
ARI Research Note 86-43 AD-A170 7	81
A. TITLE (and Subilitie)	5. TYPE OF REPORT & PERIOD COVERED
THE 1984 ARI SURVEY OF ARMY RECRUITS:	
CODEBOOK FOR SUMMER 84 USAR AND ARNG	June-August 1984
SURVEY RESPONDENTS	6. PERFORMING ORG. REPORT NUMBER
AUTHOR()	8. CONTRACT OR GRANT NUMBER(+)
Westat, Inc.	MDA 903-84-C-0446
. PERFORMING ORGANIZATION NAME AND ADDRESS	10. PROGRAM ELEMENT, PROJECT, TASK AREA & WORK UNIT NUMBERS
Westat, Incorporated	
1650 Research Boulevard	2Q263731A792
Rockville, MD 20850	
1. CONTROLLING OFFICE NAME AND ADDRESS	12. REPORT DATE May 1986
U.S. Army Research Institute for the Behavioral	May 1900
and Social Sciences, 5001 Eisenhower Avenue,	511
Alexandria, VA 22333-5600 14. MONITORING AGENCY NAME & ADDRESS(II dilferent from Controlling Office)	15. SECURITY CLASS. (of this report)
	Unclassified
	15. DECLASSIFICATION/DOWNGRADING SCHEDULE
Approved for public release; distribution unlimite	d.
16. DISTRIBUTION STATEMENT (of this Report) Approved for public release; distribution unlimite 17. DISTRIBUTION STATEMENT (of the ebetract entered in Block 20, 11 different fr	
Approved for public release; distribution unlimite	
Approved for public release; distribution unlimite	
Approved for public release; distribution unlimite 17. DISTRIBUTION STATEMENT (of the ebstrect entered in Block 20, if different for 	
Approved for public release; distribution unlimite 17. DISTRIBUTION STATEMENT (of the ebstrect entered in Block 20, if different for 	oan Report)
Approved for public release; distribution unlimite 17. DISTRIBUTION STATEMENT (of the ebstrect entered in Block 20, if different for 	oan Report)
Approved for public release; distribution unlimite 17. DISTRIBUTION STATEMENT (of the ebstrect entered in Block 20, if different for  18. SUPPLEMENTARY NOTES Timothy W. Elig and Glenda Y. Nogami, contracting	oan Report)
Approved for public release; distribution unlimite 17. DISTRIBUTION STATEMENT (of the obstract entered in Block 20, 11 different for 18. SUPPLEMENTARY NOTES Timothy W. Elig and Glenda Y. Nogami, contracting Rebecca M. Pliske, technical monitor	om Report) officer's representatives
Approved for public release; distribution unlimite T. DISTRIBUTION STATEMENT (of the obstract entered in Block 20, if different for  TB. SUPPLEMENTARY NOTES Timothy W. Elig and Glenda Y. Nogami, contracting Rebecca M. Pliske, technical monitor S. KEY WORDS (Continue on reverse elde 11 necessary and identify by block numbe	om Report) officer's representatives
Approved for public release; distribution unlimite T. DISTRIBUTION STATEMENT (of the obstract entered in Block 20, 11 different for  TO. SUPPLEMENTARY NOTES Timothy W. Elig and Glenda Y. Nogami, contracting Rebecca M. Pliske, technical monitor 9. KEY WORDS (Continue on reverse elde 11 necessary and identify by block numbe Army Recruiting Recruit Demographics	om Report) officer's representatives
Approved for public release; distribution unlimite T. DISTRIBUTION STATEMENT (of the obstract entered in Block 20, 11 different for II. SUPPLEMENTARY NOTES Timothy W. Elig and Glenda Y. Nogami, contracting Rebecca M. Pliske, technical monitor II. KEY WORDS (Continue on reverse elde II necessary and identify by block numbe Army Recruiting Codebook Survey File Data	om Report) officer's representatives
Approved for public release; distribution unlimite T. DISTRIBUTION STATEMENT (of the obstract entered in Block 20, 11 different for Timothy W. Elig and Glenda Y. Nogami, contracting Rebecca M. Pliske, technical monitor S. KEY WORDS (Continue on reverse elde 11 necessary and identify by block numbe Army Recruiting Recruit Demographics Codebook Enlistment Motivation Special Variables	om Report) officer's representatives
Approved for public release; distribution unlimite T. DISTRIBUTION STATEMENT (of the obstract entered in Block 20, 11 different for IS. SUPPLEMENTARY NOTES Timothy W. Elig and Glenda Y. Nogami, contracting Rebecca M. Pliske, technical monitor S. KEY WORDS (Continue on reverse elde II necessary and identify by block numbe Army Recruiting Codebook Survey File Data	om Report) officer's representatives
Approved for public release; distribution unlimite T. DISTRIBUTION STATEMENT (of the obstract entered in Block 20, if different for  Te. SUPPLEMENTARY NOTES Timothy W. Elig and Glenda Y. Nogami, contracting Rebecca M. Pliske, technical monitor 9. KEY WORDS (Continue on reverse side if necessary and identify by block numbe Army Recruiting Recruit Demographics Codebook Enlistment Motivation New Recruits Survey (NRS)	ogn Report) officer's representatives
Approved for public release; distribution unlimite T. DISTRIBUTION STATEMENT (of the obstract entered in Block 20, if different for  Te. Supplementary Notes Timothy W. Elig and Glenda Y. Nogami, contracting Rebecca M. Pliske, technical monitor S. KEY WORDS (Continue on reverse side if necessary and identify by block numbe Army Recruiting Recruit Demographics Codebook Enlistment Motivation New Recruits Survey (NRS)	ogn Report) officer's representatives
Approved for public release; distribution unlimite T7. DISTRIBUTION STATEMENT (of the ebstrect entered in Block 20, if different for 18. SUPPLEMENTARY NOTES Timothy W. Elig and Glenda Y. Nogami, contracting Rebecca M. Pliske, technical monitor 19. KEY WORDS (Continue on reverse elde II necessary and identify by block numbe Army Recruiting Codebook Enlistment Motivation New Recruits Survey (NRS)	ogn Report) officer's representatives
Approved for public release; distribution unlimite T. DISTRIBUTION STATEMENT (of the obstract entered in Block 20, 11 different for Timothy W. Elig and Glenda Y. Nogami, contracting Rebecca M. Pliske, technical monitor S. KEY WORDS (Continue on reverse elde 11 necessary and identify by block number Army Recruiting Recruit Demographics Codebook Enlistment Motivation Special Variables	officer's representatives
Approved for public release; distribution unlimite T7. DISTRIBUTION STATEMENT (of the obstract entered in Block 20, 11 different for T8. SUPPLEMENTARY NOTES Timothy W. Elig and Glenda Y. Nogami, contracting Rebecca M. Pliske, technical monitor T9. KEY WORDS (Continue on reverse elde 11 necessary and identify by block number Army Recruiting Recruit Demographics Codebook Survey File Data Enlistment Motivation New Recruits Survey (NRS) T0. ABSTRACT (Continue on reverse elde 11 necessary and identify by block number	officer's representatives
Approved for public release; distribution unlimite T7. DISTRIBUTION STATEMENT (of the obstract entered in Block 20, 11 different for T8. SUPPLEMENTARY NOTES Timothy W. Elig and Glenda Y. Nogami, contracting Rebecca M. Pliske, technical monitor T9. KEY WORDS (Continue on reverse elde 11 necessary and identify by block number Army Recruiting Recruit Demographics Codebook Survey File Data Enlistment Motivation New Recruits Survey (NRS) T0. ABSTRACT (Continue on reverse elde 11 necessary and identify by block number	officer's representatives
Approved for public release; distribution unlimite T. DISTRIBUTION STATEMENT (of the obstract entered in Block 20, 11 different for T. DISTRIBUTION STATEMENT (of the obstract entered in Block 20, 11 different for T. DISTRIBUTION STATEMENT (of the obstract entered in Block 20, 11 different for T. DISTRIBUTION STATEMENT (of the obstract entered in Block 20, 11 different for T. DISTRIBUTION STATEMENT (of the obstract entered in Block 20, 11 different for T. DISTRIBUTION STATEMENT (of the obstract entered in Block 20, 11 different for T. DISTRIBUTION STATEMENT (of the obstract entered in Block 20, 11 different for T. DISTRIBUTION STATEMENT (of the obstract entered in Block 20, 11 different for T. DISTRIBUTION STATEMENT (of the obstract entered in Block 20, 11 different for T. DISTRIBUTION STATEMENT (of the obstract entered in Block 20, 11 different for T. DISTRIBUTION STATEMENT (of the obstract entered in Block 20, 11 different for T. DISTRIBUTION STATEMENT (of the obstract entered in Block 20, 11 different for T. DISTRIBUTION STATEMENT (of the obstract entered in Block 20, 11 different for T. DISTRIBUTION STATEMENT (of the obstract entered in Block 20, 11 different for T. DISTRIBUTION STATEMENT (of the obstract entered in Block 20, 11 different for T. DISTRIBUTION STATEMENT (of the obstract entered in Block 20, 11 different for T. DISTRIBUTION STATEMENT (of the obstract entered in Block 20, 11 different for T. DISTRIBUTION STATEMENT (of the obstract entered in Block 20, 11 different for T. DISTRIBUTION STATEMENT (of the obstract entered in Block 20, 11 different for T. DISTRIBUTION STATEMENT (of the obstract entered in Block 20, 11 different for T. DISTRIBUTION STATEMENT (of the obstract entered in Block 20, 11 different for T. DISTRIBUTION STATEMENT (of the obstract entered in Block 20, 11 different for T. DISTRIBUTION STATEMENT (of the obstract entered in Block 20, 11 different for T. DISTRIBUTION STATEMENT (of the obstract entered in Block 20, 11 different for T. DISTRIBUTION STATEMENT	officer's representatives

AND READS

5556

· • •

 $\rightarrow \rightarrow \gamma$ 

~?~?\*?

6

XXXX

S.

5

# U. S. ARMY RESEARCH INSTITUTE FOR THE BEHAVIORAL AND SOCIAL SCIENCES

# A Field Operating Agency under the Jurisdiction of the

Deputy Chief of Staff for Personnel

EDGAR M. JOHNSON Technical Director WM. DARRYL HENDERSON COL, IN Commanding

Peer Reviews by: M. Benedict Melvin J. Kimmel Rebecca Pliske

This report, as submitted by the contractor, has been cleared for release to Defense Technical Information Center (DTIC) to comply with regulatory requirements. It has been given no primary distribution other than to DTIC and will be available only through DTIC or other reference services such as the National Technical Information Service (NTIS). The vicws, opinions, and/or findings contained in this report are those of the author(s) and should not be construed as an official Gepartment of the Army position, policy, or decision, unless so designated by other official documentation.

UNCLASSIFIED SECURITY CLASSIFICATION OF THIS PAGE(When Date Entered)

#### 20. ABSTRACT

The ARI Survey of Army Recruits (more commonly known as the New Recruits Survey [NRS]) is conducted to obtain information on the characteristics, enlistment motivations, attitudes, and knowledge of recruits at the point of their initial entry into the U.S. Army. The eleven reports in the 1984 series include user's manuals, codebooks (which focus on data file documentation, including special variables, and use of the survey data available from respondents), and tables of survey results. They are:

- RN 86-46. The 1984 ARI Survey of Army Recruits: User's Manual.
- RN 86-47. The 1984 ARI Survey of Army Recruits: User's Manual for October 84 / February 85 Administration.
- RN 86-42. The 1984 ARI Survey of Army Recruits: Codebook for Summer 84 Active Army Survey Respondents.
- RN 86-43. The 1984 ARI Survey of Army Recruits: Codebook for Summer 1984 USAR & ARNG Survey Respondents. RN 86-44. The 1984 ARI Survey of Army Recruits:
- Codebook for October 84 / February 85 Active Army Survey Respondents. RN 86-45. The 1984 ARI Survey of Army Recruits:
- Codebook for October 84 / February 85 USAR & ARNG Survey Respondents. RP 86-09. The 1984 ARI Survey of Army Recruits:
- Tabular Description of NRS (Active) Army Accessions, Volume 1. RP 86-10. The 1984 ARI Survey of Army Recruits:
- Tabular Description of NRS (Active) Army Accessions, Volume 2. RP 86-11. The 1984 ARI Survey of Army Recruits:
- Tabular Description of NRS Army National Guard Accessions.
- RP 86-12. The 1984 ARI Survey of Army Recruits: Tabular Description of NRS Army Reserve Accessions, Volume 1.
- RP 86-13. The 1984 ARI Survey of Army Recruits: Tabular Description of NRS Army Reserve Accessions, Volume 2.

A comparison of the methodologies used in the 1984 and 1985 administration of the NRS, together with recommendations for future surveys, appears in:

TR 706. The 1984 and 1985 ARI Survey of Army Recruits: Methodology and Recommendations for Future Administration.

Reports based on the 1982 and 1983 administration of the NRS are also available.

11 SECURITY CLASSIFICATION OF THIS PAGE (When Date Entered)

#### THE 1984 ARI SURVEY OF ARMY RECRUITS: CODEBOOK FOR SUMMER 84 USAR & ARNG SURVEY RESPONDENTS

Jeanna F. Celeste Vivian F. Ramsey

This project was sponsored by the Directorate of Program Analysis and Evaluation, U.S. Army Recruiting Command, Office of the Deputy Chief of Staff for Personnel. The U.S. Army Recruiting Command provided funding for the database preparation and tabular descriptions produced under Contract No. MDA903-84-C-0446, expiring 30 September 1986. Westat, Inc. has been the contractor for this effort with Veronica Nieva and Jeanna Celeste serving, respectively, as Principal Investigator and Project Director.

Westat Project Staff:


Jeanna F. Celeste, Jansen B. Davis, Dorrit C. Garver, Veronica F. Nieva, Vivian F. Ramsey, Carin N. Rauch, Michael D. Rhoads, Reina C. Sprankle, Mark M. Waksberg Michael J. Wilson.

The U.S. Army Research Institute provided funding and personnel for research planning, survey design and administration, as well as personnel for the technical monitoring of the contract and construction of the databases.

ARI Project Staff:

Timothy W. Elig, Rebecca M. Pliske, Allyn Hertzbach, Michael E. Benedict, Sandra E. Parham, Victoria Peacock.

iii



#### ACKNOWLEDGEMENTS

Westat wishes to acknowledge the support of the many people who played various important roles in database construction, the data entry, and documentation of the 1984 Winter Survey of Active Army Recruits. We especially appreciate all the assistance provided by the U.S. Army Recruiting Command. They are commended for their cooperation in problem resolution, steadfast support, and continued interest in this work.

We gratefully acknowledge that this survey effort could not have succeeded without the cooperation of personnel at the U.S. Army Reception Stations. They voluntarily administered the survey, working survey operations into their already hectic schedules for processing new recruits. THE 1984 ARI SURVEY OF ARMY RECRUITS: CODEBOOK FOR SUMMER 84 USAR & ARNG SURVEY RESPONDENTS

#### EXECUTIVE SUMMARY

#### Requirement:

To obtain information on the characteristics, enlistment motivations, attitudes and knowledge of recruits at the point of initial entry into the Army.

#### Procedures:

The Summer 1984 New Recruits Survey (NRS) is the fourth in a series of recruit surveys administered by ARI. It is an expanded version of the 1983 ARI survey incorporating new questions on pre-enlistment conditions.

Data were collected by ARI in group settings during initial recruit processing at all eight Army Reception Stations during June, July, and August of 1984. Reception Station personnel were responsible for scheduling and supervising survey administration, guided by instructions prepared by ARI. The NRS was selfadministered and recruits were directed to indicate their responses on optical scanning forms.

Four forms of the NRS were administered to recruits. Forms A, B, and C were administered to Regular Army recruits, and Form D was given to National Guard and Army Reserve recruits. Regular Army recruits had an equal chance of receiving any one of the three forms.

Westat, Inc. was then contracted for database construction, documentation, and tabular analysis. The survey answer sheets were optically scanned and recorded exactly as marked. Survey data were then edited and coded. A user's manual, codebooks, tabulation volumes, and a report on the survey methodology, "lessons learned," and recommendations were produced.

#### Results:

A total of 10,495 Army recruits completed the 1984 Summer NRS. Of these, based upon Army personnel records, 9,497 had no prior military service and 452 had prior service experience (the status for the remaining 546 was not ascertained). The sampling plan employed imposes some restrictions on the generalizability of survey results to the population of Army accessions during FY 84. However, overall the survey effort was successful in obtaining updated information regarding new recruits.

#### **Utilization:**

ARI Surveys of Army Recruits provide information to Army personnel planners about the quantity and quality of recruits entering the Army. In particular, information regarding the characteristics, knowledge of enlistment options, and enlistment motivations of new recruits enables Army personnel planners to be cognizant of present enlistment trends. Awareness of these trends is vital, in turn, for preparing for future manpower requirements.

#### THE 1984 ARI SURVEY OF ARMY RECRUITS: CODEBOOK FOR SUMMER 84 USAR & ARNG SURVEY RESPONDENTS

C	0	N	T	Ε	N	т	S
---	---	---	---	---	---	---	---

1. C. C. C.

	Page
INTRODUCTION	1
Organization of the CodebookProject Overview	2 4
HOW TO USE THIS VOLUME	7
Codebook Composition Codebook Contents and Conventions Example of a Codebook Page Use of Codebook Index	7 8 11 15
SPECIAL VARIABLE SELECTION AND CREATION PROCEDURES	17
Count Variables Logic Variables Response Error Variables Recoded Survey Items ORMF/ORMF-Derived Variables Crossing Variables.	17 19 22 22 23 25
CODEBOOK INDEX FOR THE SUMMER 1984 ARI SURVEY OF ARMY RESERVE/NATIONAL GUARD RECRUITS	47

CONTENTS (continued)

になって

#### LIST OF TABLES

Table 1	Crosswalk of Summer 1984 NRS Missing Value Codes from SAS to OS Format	14
Table 2	Descriptions of 1984 Summer NRS Logic Variables (USAR/ARNG Components)	21
Table 3	Recoded Variables with Regrouped Response Alternatives for Tabular Presentation	23
Table 4	Documentation of 1984 Summer NRS Item Recoding for Tabular Presentation (USAR/ARNG Components)	24
Table 5	Creation of Summer 1984 NRS Database Variables from ORMF Data	27
Table 6	Creation of 1984 Summer NRS Crossing Variables (USAR Component)	36
Table 7	Creation of 1984 Summer NRS Crossing Variables (ARNG Component)	41

# LIST OF FIGURES

Page

Figure 1	Example of	codebook	page	12
			p=9=	

THE 1984 ARI SURVEY OF ARMY RECRUITS: CODEBOOK FOR SUMMER 84 USAR & ARNG SURVEY RESPONDENTS

#### INTRODUCTION

The purpose of this codebook is to provide documentation for users of the data collected by the 1984 Summer administration of the ARI Survey of Army Recruits, or as it is more commonly known, The ARI New Recruits Survey (NRS). This is one of four codebooks developed to document the 1984 Summer NRS data. Each codebook pertains to a particular Army service component, either Regular Active Army (RA), or the U.S. Army Reserve and Army National Guard (USAR/ARNG), and a particular administration time (Summer or Winter, 1984). This is one of eight reports produced to document the approach, data, and results obtained from the 1984 Summer administration of the NRS. Similar reports are available which document the 1984 Winter administration as well as survey administrations in 1982, 1983, and 1985.

The codebooks focus on data file documentation and use of the data, while the user's manual provides more detail regarding survey instrument development, survey administration procedures, and data quality assessments. Preliminary results are reported in separate volumes containing crosstabulations of the survey items by selected demographic and service-related characteristics. These reports include the following:

- Westat, Inc. (1986, May). The 1984 ARI Survey of Army <u>Recruits: Tabular Description of NPS (Active) Army</u> <u>Accessions, Volume 1</u> (Research Product 86-09).
   Alexandria, VA: US Army Research Institute for the Behavioral and Social Sciences.
- Westat, Inc. (1986, May). The 1984 ARI Survey of Army <u>Recruits: Tabular Description of NPS (Active) Army</u> <u>Accessions, Volume 2</u> (Research Product 86-10).
   Alexandria, VA: US Army Research Institute for the Behavioral and Social Sciences.
- Westat, Inc. (1986, May). <u>The 1984 ARI Survey of Army</u> <u>Recruits: Tabular Description of NPS Army National</u> <u>Guard Accessions</u> (Research Product 86-11). Alexandria, VA: US Army Research Institute for the Behavioral and Social Sciences.
- Westat, Inc. (1986, May). <u>The 1984 ARI Survey of Army</u> <u>Recruits: Tabular Description of NPS Army Reserve</u> <u>Accessions, Volume 1</u> (Research Product 86-12). Alexandria, VA: US Army Research Institute for the Behavioral and Social Sciences.

 Westat, Inc. (1986, May). <u>The 1984 ARI Survey of Army</u> <u>Recruits: Tabular Description of NPS Army Reserve</u> <u>Accessions, Volume 2</u> (Research Product 86-13). Alexandria, VA: US Army Research Institute for the Behavioral and Social Sciences.

Volume 1 in each set of tabular descriptions for the USAR and RA components presents tables of NRS items crossed by five different respondent demographics such as gender, ethnic/racial group, highest education level achieved, and marital status. Volume 2 contains five service-related characteristics, such as recruiting brigade, age at contract signing or accession, and term of enlistment crossed with NRS items. The actual crossing variables vary according to component. Due to insufficient personnel data, the ARNG has only one volume of tabular descriptions, comprised of NRS items crossed by a mix of three respondent demographics and two service-related characteristics.

Readers desiring greater detail regarding the project background and 1984 Summer administration procedures are referred to <u>The 1984 ARI Survey of Army Recruits: User's Manual</u>. An additional report is available presenting a comparison of the methodologies used in the 1984 and 1985 administrations of the NRS, and recommendations for future surveys. This report is entitled: <u>The 1984 and 1985 ARI Survey of Army Recruits:</u> <u>Methodology and Recommendations for Future Administrations</u>.

The primary audience for this codebook is expected to consist of researchers interested in performing analyses using the 1984 Summer NRS combined data file for the USAR and ARNG components. It is suggested that the reader review the User's Manual before beginning work with this volume in order to gain familiarity with the survey content, survey administration procedures, and database construction.

#### Organization of the Codebook

This report contains an overview of the 1984 NRS and several chapters designed to aid data analysts in the use of the 1984 Summer NRS codebook for the USAR and ARNG components. The document also contains codebook entries and variable counts for each item contained on survey Form D (the USAR/ARNG instrument) as well as other variables included on the survey database. The four chapters of this report are thus of two major types: (1) narrative discussions covering introduction of the report, 1984 NRS project overview, how to use this volume, and special variable selection and creation procedures; and (2) The 1984 Codebook for Summer 84 USAR & ARNG Survey Respondents. The first chapter of the codebook introduces the report within the context of the eight-volume series of reports produced to document The 1984 Summer ARI Survey of Army Recruits. The structure and organization of the report is described followed by a brief overview of the 1984 NRS.

The second chapter is a guide to the interpretation of codebook entries. This section explains how to read the codebook pages, provides codebook conventions, and explains how to use the codebook index.

The third chapter documents special variables selected or created for inclusion on the 1984 Summer NRS USAR/ARNG data file which were not original survey items. The discussion encompasses:

- The development of variables documenting the number of response categories selected in serial list questions;
- The creation of variables to check both the internal consistency of respondents' answers within serial list questions and across related survey items;
- The creation of variables to calculate the frequency of response errors;
- The procedures used to create recoded versions of survey items for inclusion in the tabular analyses;
- The selection of data elements from Army personnel records; and
- The development of crossing variables for presentation in the tabulation volumes.

In addition to explaining variable selection and creation procedures, this final chapter contains tables documenting the transformation of original survey items and Army data elements into recoded versions of the variables. Included in this section is an index which can be used as a table of contents for locating variables in the 1984 Summer NRS codebook for the USAR and ARNG components.

The final chapter in this volume is a codebook documenting the combined data file produced for the 1984 Summer NRS for the USAR and ARNG components. One version of the survey data file was produced using the Statistical Analysis System (SAS). The survey data were also produced in Operating System  $(OS)^1$  format. The SAS and OS files contain: (1) survey responses; (2) data elements merged onto the survey file from the Operations Reporting Master File (ORMF); (3) variables created during the data editing stage; and (4) recoded survey items and crossing variables created for use in the tabulation volumes.

The codebook documents the data file by providing the location of variables, labels for both variables and values, response frequencies, survey item crosswalks across the four versions of the 1984 instruments and the Enlistment Decision Survey (MEPS/ MEPS Followup Survey) instruments, and an indicator of survey item presentation and wording consistency across previous NRS administrations.

#### Project Overview

The ARI Surveys of Army Recruits, commonly known as the ARI New Recruits Surveys (NRS), are conducted on a regular basis to provide updated information on the characteristics, knowledge of enlistment options, and enlistment motivations of recruits at the point of their initial entry into service. Military personnel planners require such information on a regular basis to monitor current recruiting strategies and to forecast future enlistment trends.

The NRS were begun in 1982. Expanded versions of the original surveys were administered in the Summer of 1983 and Winter of 1984. Further revisions and expansions were made to the 1983 instruments for administration in the Summer of 1984 and Fall/ Winter of FY 85. In addition to the ability to track changes in recruits from year to year, this series of surveys offers the Army an opportunity to gather new information in each year of the survey.

The 1982 and 1983 surveys were directly commissioned by the Deputy Chief of Staff for Personnel. The 1984 and 1985 NRS were sponsored by the U.S. Army Recruiting Command and were undertaken with the continuing interest of the Deputy Chief of Staff for Personnel. While the sponsorship, specific questions, and interests may change from year to year, the charter for these surveys remains the same. The four main research requirements have been to determine: (1) the demographic composition of entering recruits; (2) how to target recruiting resources to attract high quality recruits; (3) new recruits' enlistment motivations and propensity for remaining in service; and (4) which recruiting and advertising practices are proving the most successful and why.

<sup>&</sup>lt;sup>1</sup>The OS data file was designed to make the survey data accessible on any IBM-compatible computer system.

The 1984 Summer and Fall/Winter NRS are, respectively, the fourth and fifth in the series of recruit surveys conducted by ARI. Survey data were collected in group settings during initial recruit processing at all eight Army Reception Stations during June, July, and August of 1984, and again in October 1984 and February 1985. Reception Station personnel were responsible for scheduling and supervising survey administration, guided by instructions prepared by ARI. The NRS was self-administered and recruits were directed to indicate their responses on optical scanning forms.

Four forms of the NRS were administered to recruits. Forms A, B, and C were administered to Regular Army recruits, and Form D was given to National Guard and Army Reserve recruits. Regular Army recruits had an equal chance of receiving any one of the three forms.

A total of 15,309 Army recruits completed the 1984 NRS. The majority, 10,495, of these recruits were surveyed during the Summer administration, and 4,814 completed surveys during the Fall/Winter 1984 NRS. The surveys were distributed across components as follows:

į	Summer	<u>Fal</u>	<u>l/Winter</u>
RA	USAR/ARNG	RA	USAR/ARNG
6,184	4,311	3,524	1,290

The survey answer sheets were optically scanned and recorded exactly as marked. Survey data were then edited and coded. User's manuals, codebooks, tabulation volumes, and a report comparing the 1984 and 1985 survey methodologies, "lessons learned," and recommendations were produced.

The sampling plan employed in the NRS-84 imposes some restrictions on the generalizability of survey results to the population of Army accessions during the third and fourth quarters of FY 84, and first and second quarters of FY 85. However, overall the survey effort was successful in obtaining updated information regarding new recruits.

The 1984 ARI Survey of Army Recruits provides information to Army personnel planners about the quantity and quality of recruits entering the Army. In particular, information regarding the characteristics, knowledge of enlistment options, and enlistment motivations of new recruits enables Army personnel planners to be cognizant of present enlistment trends. Awareness of these trends is vital, in turn, for preparing for future manpower requirements.



 $\mathcal{H}(\mathcal{O})$ 

#### HOW TO USE THIS VOLUME

The purpose of this chapter is to provide assistance in reading the 1984 Summer NRS Codebook and performing data analysis. The first section in this chapter briefly reviews the codebook composition. The next sections provide:

- Notations of conventions followed in the development of the codebook, such as order of variable presentation, and variable naming conventions;
- Examples of the different variable presentation formats used in the codebook;
- A table crosswalking the SAS special value codes to OS format; and
- A discussion of the use of the codebook index to locate entries for specific survey items.

#### Codebook Composition

The purpose of the 1984 Summer NRS Codebook is to document the SAS and OS survey data files produced. The codebook documents all variables produced on the data files including: survey responses, Army personnel data (MEPRS and REQUEST<sup>2</sup> data extracted from the ORMF), variables produced especially for presentation in the tabulation volumes, and editing/logic variables. The codebook documents the data files by providing the physical locations and labels for all variables. Frequency distributions based on sample counts are also provided. Variable crosswalks are presented at the bottom of each codebook page to identify the location of the survey item across the various 1984 NRS Survey forms, as well as across the three ARI Enlistment Decision Surveys (more commonly referred to as the "MEPS" and "MEPS Followup" Surveys). In addition, each codebook page indicates whether or not the 1984 NRS survey item was included in the 1982 and 1983 instruments and, if so, whether or not the current wording of the question is identical to the earlier versions.

<sup>&</sup>lt;sup>2</sup>The acronyms MEPRS and REQUEST stand for the Military Entrance Processing Reporting System and Recruit Quota System, respectively. The MEPRS data system contains information about DoD personnel being voluntarily processed into a branch of the Armed Forces; the system is documented in MEPCOM Regulation 18-5. REQUEST is the Army's data system used to record information about enlistees into one of the Army components (Regular Army, Army Reserves, and Army National Guard). The REQUEST system is documented in Army Regulation (AR) 601-210.

#### Codebook Contents and Conventions

5.5

Codebook pages contain considerable descriptive information as well as the file location of each variable. The information provided includes: codebook title, variable name, statement of the original survey question (if applicable), item location on the OS and SAS data files, response values, response frequency and percent distribution, extended value labels, and survey item crosswalks.

Order of Variable Presentation. Variables appear in the codebook in the same order in which they are presented on the 1984 Summer NRS USAR/ARNG database. The first several variables presented are the case ID, the reception station where the survey was administered, the survey form, and the case ID assigned by the optical scanning company, INTRAN. Survey items are presented next, followed by logic variables, recoded survey variables used in the tabulations, count variables (i.e., variables which count the number of responses checked across "mark all that apply" questions), response error variables, variables extracted from the ORMF, and finally, crossing variables used in the tabulation volumes.

<u>Variable Naming Conventions</u>. The process of naming NRS variables proceeded as follows:

- <u>Survey administration/background demographic variables</u> were given short descriptive names, e.g., the Westat respondent identification number was called "ID", the survey form was called "FORM", respondent sex was named "RSEX", and so on.
- Original versions of survey items were assigned sequential numbers preceded by the letter "T". Thus, the first survey item was named "TOOL"; the second question was given the variable name "TOO2", and so on. There were some exceptions to this naming convention: three survey items were given short descriptive names, for example the variable name "ZIP" was used to label zipcode of teenage household; in addition, four related survey items pertaining to school/work status at time of contract were given "T" numbers followed by the letters "S" or "W" to distinguish whether the item was school or work-related.
- Survey items which had been developed in previous ARI surveys (i.e., the New Recruits Surveys or the MEPS/MEPS Followup Surveys) were given the same Test number designator (T###) as originally provided in the 1982 or 1983 ARI NRS data files.

- Logic variables were of two types: level 1 and The level 1 logic variables checked the level 2. serial list questions ("mark all that apply") for outof-range values. The level 2 logic variables compared response values across similar or related survey items for consistency of answers. Level 1 logic variable names began with "Ll" and level 2 logic variable names began with "L2"; in some instances the next character was an alphabet letter. Presence of a letter indicated that there were several related logic variables which checked the consistency of a particular survey item with other survey items. The next character in the logic variable name was an underscore () followed by the original variable name. Thus, a logic variable name may look like this: L2A T001.
- Recoded survey variables were given names that began with the letter "R" followed by the original variable name. There were only three recoded survey items: "WKSLOOK" and "WKSWORK" were recoded to develop the variables "RWKSLOOK" and "RWKSWORK". The third variable recode was an exception to the naming convention; "ZIP" was recoded to develop "RBRIGADE".
- <u>Count variables</u> were named with the prefix, "CNT\_", followed by the variable name that corresponded to the "mark all that apply" question. For example, the variable which counts the number of items checked on variables T110A-T110I, is named CNT\_T110.
- Response error variables were given the names: MISSDOT, MISSA, MISSB, MISSLOG, and MISSTOT. This naming convention was based on the method of variable construction which produced counts of the numbers of missing value codes across respondents which were represented by the symbols: "." (dot), "A", and "B". MISSLOG and MISSTOT represented the number of "missed" or failed logic checks and the total of all the missed" responses, respectively.
- <u>Variables derived from the ORMF (MEPRS and REQUEST)</u> were given short descriptive names, e.g., recruiting battalion = BN.
- <u>Crossing variables</u> were given short descriptive names preceded by the letter "X", e.g., sex = XSEX.

<u>Variable Labels</u>. Codebook entries for 1984 NRS survey items include the statement of the actual question as presented in the survey instrument. Slight rewording of the questions was sometimes necessary to aid the reader. Recoded versions of survey items also present the NRS question, preceded by the word "recoded." Variables which were not taken from NRS survey items have explanatory labels in place of the question statement.

Descriptive Variable Information. All codebook entries include information directing the user to the variable's location on both the OS and SAS data files. Response a ternatives are listed and labeled for each variable. With a few exceptions, information is provided on the distribution (numbers and percentage) of answers across variable values. For some variables, this information is not provided due to continuous data points (as in listings of zipcodes or favorite TV programs). In such cases, whenever possible, footnotes are included to provide the range of values obtained.

<u>Footnotes</u>. Footnotes are included on some codebook pages to provide notations of interest to data analysts. Three different types of footnotes were included to provide one or more of the following items of information: (1) notation that the distribution of responses could not be presented in a codebook table; (2) the range of values obtained (if <u>not</u> reported in a frequency table); and/or (3) the names of logic variables which were created to examine the survey item's response consistency with related questions. Some variables required multiple footnotes. For variables in which none of the above conditions were met, no footnotes appear.

Survey Item Crosswalks. Codebook pages documenting 1984 NRS survey items and background demographics collected on the NRS answer sheet contain survey item crosswalk tables on the bottom portion of the pages. The first table lists the four form types for the 1984 NRS instrument, i.e., form types A-D. The table cells indicate whether or not the question was included on that particular survey form. The cell is left blank if the question did not appear on the survey instrument. If the survey item was included on the instrument, this was indicated by printing the question number of the item as it originally appeared in the instrument in the cell. The most common format of the question number was a "Q" followed by three numbers; if the question appeared in the background section of the survey (and thus had no question number), the letter "A" was printed with a number indicating the approximate sequence of the question in the section.

A little further to the right is a table crosswalking the appearance of 1984 NRS questions on the 1982 and 1983 surveys. The two cells are labe'ed "1982" and "1983". The word "YES" appears in the cell when the 1984 question was also included on the earlier versions of the NRS. The letters "NA" (not applicable) appears in the cells when the variable did not appear in the earlier NRS instruments. Differences in question wording between the 1984 items and earlier versions of the survey are indicated by: (1) an asterisk for differences between 1984 and 1982, and (2) a plus sign for differences between the 1984 and 1983 instruments. In addition, the phrase "WORDING DIFFERS" is printed under the table. If the question wording differs only on Form D of earlier NRS instruments, then the phrase "DIFFERS (FORM D)" is printed.

The second set of tables labeled "MEPS," crosswalk the NRS item with questions on each of three forms of the ARI Enlistment Decision Surveys (MEPS and MEPS Followup Surveys). Again, the presence of a question number (Q###, or if the question was labeled with a letter [A-E] then, for example, A001 is printed) indicates where the survey item appeared on the MEPS survey instrument. An empty cell indicates that the NRS question did not appear on the MEPS instrument.

<u>Codebook Pagination</u>. Codebook pages are numbered sequentially preceded by the number "4" indicating Chapter 4 of the report.

#### Example of a Codebook Page

Figure 1 provides an example of a codebook page for an NRS survey item. The numeric indicators for Figure 1 are identified and their referents described on subsequent pages.

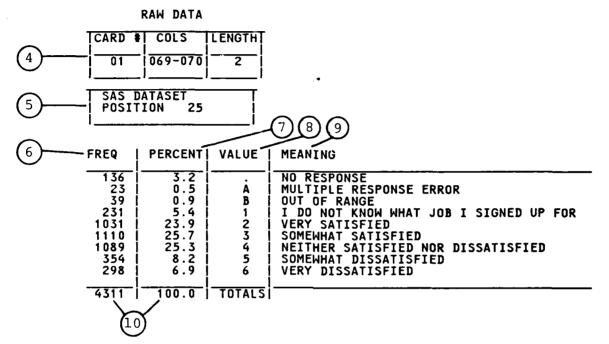
<u>Missing Value Codes</u>. The following four missing value codes were imputed during preliminary processing of the NRS to indicate the occurrence of specific conditions in the data.

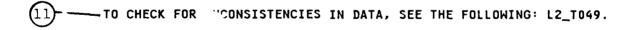
- The code "." (dot) was used to indicate the lack of a response to a particular survey item.
- The code "A" indicated the presence of more than one response to a question requesting a single answer (e.g., a response indicating gender as being both male and female).
- The code "B" was used when a response fell outside the range of response alternatives provided, e.g., selection of response "E" on the answer sheet when only "A", "B", and "C" were valid. Code "B" was also used in situations in which uninterpretable responses or comments irrelevant to the question were the only answers provided to the question.
- The code "G" (or "~" for character data) was developed as an indicator of a no-match between a survey respondent and the ORMF file.



2 - T049 - HOW SATISFIED ARE YOU WITH THE INFORMATION THE ARMY GUIDANCE COUNSELOR GAVE YOU ABOUT THE KIND OF WORK YOU WILL BE DOING IN YOUR MILITARY WORK?

3





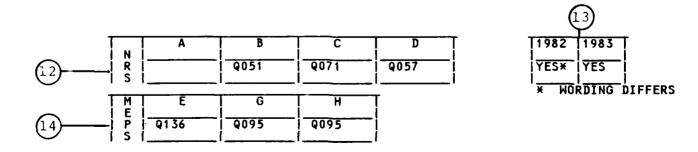


Figure 1. Example of codebook page.

#### **EXPLANATION OF FIGURE 1**

#### CONTENTS OF A CODEBOOK PAGE FOR AN NRS SURVEY ITEM

1 Codebook title.

200

666660

- 2 Variable name.
- 3 Statement of survey item as it appears on the questionnaire. The word, "recoded" precedes the statement of the question for recoded survey items. A descriptive label is provided for variables which are not survey items.
- 4 Description of the location, i.e., card number, column number, and length of survey item on the OS data file.
- 5 Position of the variable on the SAS data file.
- 6 Counts of responses across response values.
- 7 Percentage of total responses represented by each value.
- 8 Actual (or recoded) response values.
- 9 Explanation of the response value code. Special codes were used to denote the various types of missing values.
- 10 Total of response frequencies and percents.
- 11 Special notations pertinent to the variable.
- 12 Crosswalk of survey item across all survey forms of the 1984 NRS.
- 13 Indicator of 1984 NRS item appearance in previous NRS administrations.<sup>2</sup>
- 14 Crosswalk of survey item across all survey forms of the MEPS/MEPS Followup Survey.

<sup>&</sup>lt;sup>1</sup> Special missing value codes were devised to ensure consistency across survey forms. Derived value: (i.e., ".", "A", "B", and "D") were developed to denote missing values, multiple response errors, out-of-range values, and absence of item on survey form.

<sup>&</sup>lt;sup>2</sup> "NA" indicates the item did not appear in that survey year. "Yes" indicates the item's appearance on at least one of the survey forms. "\*" indicates a wording change between how the item text appears in the 1984 instrument and how it appears in the survey questionnaire(s) of 1982; a "+" indicates differences in item wording between the 1984 and 1983 NRS.

In general, the ability to distinguish between the different kinds of missing values provides the data analyst with opportunities for exploring problems which specific questions posed for various types of respondents. Similarly, it permitted the calculation of several different data quality indicators (see next section) across all survey respondents: MISSDOT (extent of missing data); MISSA (frequency of multiple response errors); MISSB (frequency of out-of-range responses); MISSLOG (sum of level 2 logic failures); and, MISSTOT (sum of all types of response errors).

The SAS and OS data files do not share the same codes for missing data values. Table 1 crosswalks the SAS special value codes presented in the preceding discussion to OS format.

#### Table 1

Crosswalk of Summer 1984 NRS Missing Value Codes from SAS to OS Format

Value Des	<u>ignation</u>	Value
SAS File	OS File	Description
	-9	No. rogpongo
•	-9	No response
A	-8	Multiple response error (single response requested)
В	-7	Out-of-range response
G,~	-3,~	No match on MEPRS/REQUEST (ORMF)

#### Use of Codebook Index

The codebook index, pages 47-54, presents a table of contents for codebook entries. The index provides three pieces of information for each codebook entry listed: variable name, variable label, and page number. An example of the index is shown below:

> CODEBOOK INDEX FOR THE SUMMER 1984 ARI Survey of Usar & Arng Survey Respondents

VARIABLE NAME

LABEL

PAGE

ID	SOCIAL SECURITY NUMBER	001
STATION	STATION WHERE SURVEY WAS TAKEN	002
FORM	SURVEY FORM	003
INTRAN	INTRAN PROCESS ID	004
SDAY	DAY OF INTERVIEW	005-006
SMO	MONTH OF INTERVIEW	007
SYEAR	YEAR OF INTERVIEW	008
RSEX	SELF-REPORTED GENDER	009
ETHNIC	ETHNIC GROUP	010
COLLED	COLLEGE EDUCATION	011
HSED	HIGH SCHOOL EDUCATION	012
HSYEAR	YEAR GRAD. OR LAST YEAR IN HIGH SCHOOL	013
TVSHOW	NAME OF YOUR FAVORITE EVENING TV PROGRAM	014
B178	HOUSEHOLD GROSS INCOME (FORCED CHOICE)	015
T001	EXPECTED SATISFACTION WITH ARMY LIFE	016
T001	EXPECTED SATISFACTION WITH ARMY LIFE	016
T012	Affect by info in an army radio ad	017
TOII	AFFECT BY INFO IN AN ARMY TV AD	018

The index listing for each codebook entry is presented in the same sequence as the variables appear on the SAS dataset for Army Reserve and National Guard respondents to the Summer 1984 NRS. Survey administration variables and respondent demographics are presented first, followed by survey items.

Following presentation of these variables, the index lists logic variables (levels 1 and 2), recoded survey variables, count (CNT\_) variables for serial list items, response error variables, ORMF-derived variables, and finally, crossing variables.

The index should be used as one would use a table of contents to locate the codebook entries of particular variables.



#### SPECIAL VARIABLE SELECTION AND CREATION PROCEDURES

This chapter documents variables which are included on the survey database but which did not appear as survey items on the 1984 Summer NRS. There are six different types of these "special" variables:

- <u>Count Variables</u> New variables were created to record the number of items checked for each of the serial list questions which asked respondents to mark all applicable categories.
- <u>Logic Variables</u> Numerous variables were created to check the logical consistency of responses within the serial list questions as well as across related survey items.
- <u>Response Error Variables</u> Five variables were created to compute the frequency of response errors (e.g., outof-range responses, missing data).
- <u>Recoded Survey Items</u> Recoded versions of selected survey items were created for presentation in the tabulation volumes.
- <u>ORMF/ORMF-Derived Variables</u> Several variables were either taken directly or were created using ORMF data for inclusion on the NRS data files. Many of these variables were reformatted for use as crossing variables in the tabulation volumes.
- <u>Crossing Variables</u> Eleven crossing variables were created for the USAR/ARNG tabulation volumes using variables taken or derived from the ORMF, as well as recoded survey items. Only 5 of the crossing variables are presented in the single tabulation volume produced for ARNG respondents.

Each of the six types of special variables is described in a separate subsection of this chapter.

#### Count Variables

The 1984 NRS instrument for the USAR and ARNG components contained 25 serial list questions. These questions asked respondents to mark all applicable responses in a list. For example, one question (T198A - T198J) asked respondents to indicate, for a list of subjects, which courses they had taken and passed in high school. A "count" variable was developed which computed the number of items in that list which were checked off by the respondent. Twenty-five count variables were developed corresponding to the twenty-five sets of serial list questions. The twenty-five sets of serial list questions are printed below with their respective count variables.

Serial List Question Sets

<u>Count Variables</u>

T051B -	<b>T051I</b>	 CNT T051
T110A -	<b>T110I</b>	 CNT T110
T111A -	T111I	 CNT T111
T112A -	<b>T112I</b>	 CNT T112
T113A -	T113I	 CNT T113
T114A -	T114I	 CNT T114
T115A -	T115C	CNT T115
T116C -	T116I	CNT_T116
T117C -	<b>T117I</b>	CNT_T117
T118B -	T118H	 CNT_T118
Tl19B -	T119C	 CNT_T119
T157B -	T157J	 CNT_T157
T176A -	<b>T176I</b>	 CNT_T176
T198A -	T198I	 CNT_T198
T221A -	T221E	 CNT_T221
T222A -	T222E	 CNT_T222
T232A -	T232F	 CNT_T232
T233A -	T233F	CNT_T233
T361A -	T361I	 CNT_T361
T362A -	T362I	 CNT_T362
T363A -	<b>T363I</b>	 CNT_T363
T364A -	T364J	CNT_T364
U228A -	U228G	 CNT_U228
U229A -	U229E	 CNT_U229
U242A -	U242B	 CNT_U242

Internal Serial List Item Consistency. Analysts should be aware that one or two of the response categories in each serial list question (with the exception of T364) was inconsistent with the other answers. For example, the last response category in a serial list question requesting respondents to "mark all that apply" might read "none of the above." Respondents who marked this final category and any other category in this series would be classified as having made a "multiple response error." In order to preserve as much data as possible, the special missing value code "A" was specified only in the "inconsistent" value category. The "inconsistent" value categories for the serial list questions in the 1984 NRS include the following:

<b>T051I</b>	<b>T115D</b>	T176J	T361J
T110J	<b>T116A</b>	T198J	T362J
T111J	<b>T117A</b>	<b>T221F</b>	T363J
T112J	TII8A	T222F	U228G
T113J	<b>T119A</b>	T232G	U229F
T114J	<b>T157A</b>	T233G	U242C

#### Logic Variables

There were two levels of data editing performed on the 1984 NRS: (1) checking for valid value ranges and internal item consistency (see previous subsection), and (2) comparing the consistency of responses to related or similar survey items. A series of logic variables was developed based upon the outcomes of this dual-stage editing process.

Level 1 editing was performed on all survey items to check for valid value ranges. Responses that were erroneous or inapplicable were typically assigned a missing value code (see Table 1 on page 14). However, serial list (i.e., "mark all that apply") questions, which allow for more than one possible response, necessitated the creation of level 1 logic variables. Each potential response in the serial list questions was treated as a separate dichotomous variable (i.e., two values were possi-"1=Checked", and "2=Not Checked"). Since each response ble: category was used to create an individual variable, it became impossible to ascertain when respondents had selected response codes (on the survey answer sheet) that were out-of-range for the question overall. Thus, the level 1 logic variables were created to check for out-of-range values across each of the serial list question sets.

Thirteen of the serial list question sets had fewer than 10 response values, thus allowing for the possibility of an out-ofrange value (the answer sheets allowed for 10 responses per question). The 13 sets of serial list questions are printed below with their corresponding level 1 logic variables. Serial List Question Sets Checked for Out-Of-Range Values

Level 1 Logic Variables

T051 T115	(A-I) (A-D)	L1_T051 L1_T115
T116	(A-I)	L1 T116
T117	(A-I)	LIT117
T118	(A-H)	LI <sup>T</sup> I18
T119	(A-D)	LI <sup>T</sup> T119
T221	(A-F)	L1 <sup>T</sup> 221
T222	(A-F)	L1 <sup>T</sup> 222
U228	(A-G)	L1 <sup>-</sup> U228
U229	(A-F)	L1 <sup>-</sup> U229
T232	(A-G)	L1 <sup>T</sup> 232
T233	(A-G)	L1 <sup>-</sup> T233
U242	(A-C)	L1_U242

Level 2 editing was also performed on the 1984 Summer NRS data. This editing stage involved comparing individual responses among related survey items which were expected to have similar answers.

When responses to a group of related survey items were found to be inconsistent, the value "1" was assigned to a corresponding logic variable. For example, respondents who indicated that they appreciated receiving a letter telling the location of an Army recruiting station (T118B=1) should not have stated in previous questions that they had not received such a letter (T116C and T117C). The identification of such a logical inconsistency would be recorded in the logic variable L2A\_T118.

In some instances, logic variables checked only one variable against one other variable. In other instances, as in the above example, the response consistency among a series of related variables was checked and the results recorded in a single logic variable. Survey items on which internal consistency checks were performed identify the pertinent logic variable name(s) in a footnote on the codebook page.

Table 2 lists and briefly describes each of the logic variables created to evaluate the internal consistency of survey responses. Codebook entries for the logic variables are presented on pages 4-347 to 4-380.

# Table 2

2000

11222222

# Descriptions of 1984 Summer NRS Logic Variables (USAR/ARNG Components)

Logic Variable Name 	Description
L2_HSED	If you did not receive either a high school diplome or a GED for your high school education (HSED=3), then your college education, as reported in COLLED, should be "none" (COLLED=1).
L2_WEEKS	The number of weeks worked during the past year (WKSWORK) plus the number of weeks you were not working but were looking for work (WKSLOOK), cannot be greater than 52.
L2A_T115	If you responded to an Army advertisement by sending in a card (T115A=1), then what you received should be specified in T116 (T116B,C,D,E,F,G,H, and/or I=1).
L2B_T115	If you did not respond to an Army advertisement by sending in a card (T115A NE 1), then you should have specified 'I never sent a card in response to an Army ad' in T116 (T116A=1).
L2C_T115	If you did not respond to any Army advertisement (T115D=1), then you should have specified 'I never sent a card in response to an Army ad' in T116 (T116A=1), 'I never called a toll-free number in response to an Army ad' in T117 (T117A=1), and 'I never received any of this material in response to a toll-free call or card' in T118 (T118A=1) and T119 (T119A=1).
L2D_T115	If you responded to an Army advertisement by calling a toll-free number (T115B=1), then what you received should be specified in T117 (T117B,C,D,E,F,G,H, and/or I=1).
L2A_T118	If you appreciated receiving a 'letter telling me location of Army recruiting station' (T118B=1), then you should have specified that you received a letter in T116 (T116C=1) or T117 (T117C=1).
L2B_T118	If you appreciated having 'a gift like tube socks or wrist bands' (T118C=1), then you should have specified that you received that gift in T116 (T116D=1) or T117 (T117D=1).
L2C_T118	If you appreciated having 'a poster" (T118D=1), then you should have specified that you received a poster in T116 (T116E=1) or T117 (T117E=1).
L2D_T118	If you appreciated having a 'booklet about Army service' (T118E=1), then you should have specified that you received that booklet in T116 (T116F=1) or T117 (T117F=1).
L2E_T118	If you appreciated having a 'booklet about Army College Fund' (T118F=1), then you should have specified that you received that booklet in T116 (T116G=1) or T117 (T117G=1).
L2F_T118	If you appreciated having 'a bumper sticker' (T118G=1), then you should have specified that you received a bumper sticker in T116 (T116H=1) or T117 (T117H=1).
L2G_T118	If you appreciated having 'Army bookcovers' (T118H=1), then you should have specified that that that you received bookcovers in T116 (T116I=1) or T117 (T117I=1).
L2A_T119	If a booklet about Army service helped you decide to enlist in the Army (T119B=1), then you should have specified that you received a booklet in T116 (T116F=1) or T117 (T117F=1).
L2B_T119	If a booklet about the Army College Fund helped you decide to enlist in the Army (T119C=1), then you should have specified that you received a booklet in T116 (T116G=1) or T117 (T117G=1).
L2A_U231	If you specified the total amount of your cash enlistment bonus in U231 (U231=2,3,4,5, or 6), then you should have specified that you received a bonus in U228 (U228A-U228D, U228G NE 1).
L2B_U231	If you specified that you did not receive a cash enlistment bonus in U231 (U231=1), then you should not have specified that you received a bonus in U228 (U228E-U228F NE 1).
L2B_T211	If you had not worked for pay before joining the Army (T211=45), then you should have specified either "Not working but looking for work" or "Not working and not looking for work" in T279W (T279W=3 or 4).
L2_T221	If you don't regularly listen to the radio during the week (T221F=1), then T221A-T221E should have been skipped (T221A-T221E=0).
L2_T222	If you don't regularly listen to the radio during the weekend (T222F=1), then T222A-T221E should have been skipped (T222A-T222E=0).
L2_T049	If you specified 'I do not know what job I signed up for' in T049 (T049=1), then you should have specified the same reply to T050 (T050=1), and vice-versa.

#### Response Error Variables

The 1984 Summer NRS was a self-administered survey. The surveys were conducted in group settings at Army reception stations. The conditions of survey administration would lead one to expect some data problems since respondents taking the survey in large groups may not have asked for help in interpreting directions or clarifying the meaning of certain survey items. In addition, the survey administrators were not involved in the instrument design phase of the project, and thus may not have been able to provide appropriate explanations or clarification regarding question interpretation in response to questions occurring during survey administrations. The 1974 Privacy Act was printed on the outside cover of each survey. The Privacy Act emphasizes the voluntary nature of answering the survey and any particular survey items. Thus, it is possible that respondents simply skipped over survey items or even sections that they did not wish to complete.

Given these possible sources of faulty data, a series of variables was created to provide an accounting of respondent reliability. Four variables were developed to calculate the occurrence of survey item response errors for each survey respondent. The four types of response errors and their respective variable names are: (1) missing data - MISSDOT; (2) out-of-range responses - MISSB; (3) multiple responses provided when a single response was required - MISSA; and (4) logic failures - MISSLOG. A fifth variable, MISSTOT, summed all four response error counts to provide an overall measure of respondent reliability. The frequency distributions for each of these variables are presented in the codebook, pages 4-409 to 4-420.

#### Recoded Survey Items

New versions of three 1984 NRS items were created in order to enhance their presentation in the tabulations. Recoded versions of original survey items were developed in order to: (1) regroup response alternatives so as to reduce the original number of answer categories; and (2) to construct crossing variables. The three variables recoded for presentation in the analyses are treated below in Tables 3 and 4. Crossing variables are discussed in the next section of this chapter.

Table 3 lists the question number, variable names, and recoded variable names for each of the survey items that were reformatted for presentation in the NRS tabulations. This is followed by Table 4 which documents the regrouping and collapsing of original variable values and labels into the recoded values.

#### Table 3

#### Recoded Variables with Regrouped Response Alternatives for Tabular Presentation

Variable Name	Recoded Variable
WKSWORK	RWKSWORK
WKSLOOK	RWKSLOOK
ZIP	RBRIGADE
	WKSWORK WKSLOOK

\*Question numbers preceded by the letter "A" indicate that the question was presented in the background section of the survey, and thus did not have question numbers. The number provided after the "A" indicates the approximate sequence of item presentation in the background section of the survey.

#### ORMF/ORMF-Derived Variables

Thirteen variables were taken directly or were created using data from the ORMF for merging with the NRS data files. Many of these variables were subsequently reformatted for use as crossing variables in the tabulation volumes. This section presents a series of tables (Table 5) documenting the merged variables' original formats as presented on the ORMF (MEPRS and REQUEST formats are both provided where applicable) and variables' formats and labeling as they appear on the SAS database.

In some instances, the original ORMF variable values were simply regrouped or collapsed into a smaller number of response cateogries. In other instances, multiple MEPRS and REQUEST variables were used to create a single new SAS variable. When several different ORMF variables were used to create a new SAS variable, the original MEPRS/REQUEST variables are included in the same table with the derived SAS variable; explanations of the variable creation are also provided in the table itself.

#### Table 4

### Documentation of 1984 Summer NRS Item Recoding for Tabular Presentation (USAR/ARNG Components)

WKSLOOK RWKSLOOK

How many weeks were you not working and looking for a job in the past year? Recoded - How many weeks were you not working and looking for a job in the past year?

ORIGINAL FORMAT			RECODED FORMAT		
Variable Name	Original Valu <del>e</del> s	Value Labels	Recoded Variable Name	Regrouping of Original Values	Recoded Values/Labels
WKSLOOK	A B D 0 1 2	No response Multiple response error Out-of-range Question not on survey No weeks 1 weeks 2 weeks	RWKSLOOK	., <b>A,B,D</b> 0 01-04 05-12 13-26 27-52	. = No response/missing 0 = 0 weeks 1 = 1-4 weeks 2 = 5-12 weeks 3 = 13-26 weeks 4 = 27-52 weeks
	52	52 weeks			

WKSWORK RWKSWORK

How many weeks did you work in the past year? Recoded - How many weeks did you work in the past year?

ORIGINAL FORMAT			RECODED FORMAT		
Variable Name	Original Values	Value Labels	Recoded Variable Name	Regrouping of Original Values	Recoded Values/Labels
WKSWORK		No response	RWKSWORK	., <b>A</b> , <b>B</b> ,D	. = No response/missing
	Α	Multiple response error	i	0	0 = 0 weeks
	В	Out-of-range		01-04	1 = 1-4 weeks
	D	Question not on survey	i	05 - 12	2 = 5-12 weeks
	0	No weeks		13-26	3 = 13-26 weeks
	1	1 weeks	i	27-52	4 = 27-52 weeks
	2	2 weeks			
	•				
	•				
	52	52 weeks			

ZIP Zipcode of the house where you spent your teenage years. RBRIGADE Recoded - Zipcode of teen home collapsed into BRIGADE

ORIGINAL FORMAT			RECODED FORMAT		
Variable Name	Original Values	Value Labels	Recoded Variable Name	Regrouping of Original Values	Recoded Values/Labels
ZIP	B D 000000	No response Multiple response error Out-of-range Question not in survey	RBRIGADE Zipcodes crosswalked correspondi Recruiting Brigade (Region).		. = No response/ missing 1 = NE 2 = SE 3 = MW 4 = WEST 5 = SW

Table 5 lays out the values of the SAS variables (always located in the right-most column) adjacent to the original values of the MEPRS/REQUEST variable for ease in interpreting the regrouping and relabeling of value categories. When this was not possible, special notations are included on the table. Tables 6 and 7 in the next section of this chapter document any further transformation of the SAS versions of the merged variables to create crossing variables for the USAR and ARNG components, respectively.

#### Crossing Variables

Thirteen crossing variables were created for tabular analyses of the 1984 Summer NRS data for the USAR and ARNG components, although only eleven of these were used to produce the tabulations. Two of these crossing variables are different versions of the ethnic group variable, POPGRP. The crossing variable, XPOPGRP was created for the USAR component using ORMF data. However, the ARNG component had insufficient personnel data on the ORMF. Thus, survey data was used to create the variable, XGPOPGRP for this component.

Three different versions of the AFQT category variable were created as well, although only one, XMCAT80, appears in the USAR tabulations. Every NRS respondent for whom AFQT was available (from MEPRS/REQUEST) was given an MCAT variable. The MCAT variable for each of the Summer 1984 NRS respondents was renormed using the 1980 youth norms (i.e., MCAT80). This renormed mental category variable was used as the crossing variable in the tabulations for the USAR component. The third AFQT variable, MCAT44, was set equal to MCAT. The National Guard component had large amounts of missing data for the AFQT variable, thus it was not included as a crossing variable in the ARNG tabulation volume.

A two-volume set of tabulations were produced for the USAR, and the RA. A single tabulation volume using five crossing variables was produced for the ARNG. Volume 1 in the USAR tabular descriptions presents tables of 1984 NRS survey responses (on Form D) crossed by respondent gender, highest level of education, ethnic group, marital status, and AFQT category. Volume 2 crossing variables for USAR respondents include program (respondent participation in the ROTC Simultaneous Membership Program and/or the Split Training Program), receipt of a cash bonus (GMA and GMB<sup>4</sup> response only), recruiting region, rural/urban nature of preenlistment residence, and age at accessioning. The ARNG tabulation volume will present survey responses crossed by gender,

<sup>&</sup>lt;sup>4</sup>GMA refers to male, high school diploma graduates and post-high school graduates in AFQT categories 1-3A. GMB signifies the same information as GMA but includes AFQT category 3B.

highest level of education, ethnic group, rural/urban nature of preenlistment residence, and age at accessioning. Three of the crossing variables are based upon survey items. The other eight crossing variables were derived from ORMF data elements.

Survey items were used to construct three of the eleven crossing variables for the 1984 Summer NRS USAR and ARNG tabulations. Survey items, U224 and U225, were used to construct the crossing variable, XPROG, for the USAR tabulations. The survey variable, ETHNIC, was used to create XGPOPGRP for ARNG respondents, as a result of insufficient personnel data for this component. (ORMF data was used to create XPOPGRP for the USAR component.) And, finally, XRURURB was constructed for both components from survey item T187. The original variable values were regrouped prior to inclusion in the tabulations as shown below:

Survey Item(s)		Cr	<u>ossing Variable</u>	Values and Labels	
	Form D				
U224 U225	Q039 Q043	XPROG	(Split Training/ Simultaneous Membership Program Participation)	1 = Neither 2 = ST 3 = Both 4 = SMP	
ETHNIC	A006	XGPOPGRP	(Self-Reported Ethnic Group)	1 = White 2 = Black 3 = Hispanic 4 = Other	
T 187	Q103	XRURURB	(Rural/Urban Nature of Preenlistment Residence)	1 = LG_CITY 2 = MED_CITY 3 = SUBURB 4 = TOWN 5 = RURAL/FARM	

The remaining eight crossing variables were created using In some instances, crossing variables were taken ORMF data. directly as they had appeared on both files which comprise the ORMF, e.g., the SAS variable SEX is the equivalent of the MEPRS variable, MSEX and the REQUEST variable, RSEX. In other instances, the values of ORMF variables were regrouped or were combined with other ORMF variables to create the crossing variable. Table 5, which was discussed earlier in this chapter, documents the original ORMF variables which were used to produce SAS versions of the ORMF variables. Tables 6 and 7 document the transformation of ORMF data elements and NRS items into crossing variables for the USAR and ARNG components, respectively. The values presented in these tables report the legitimate or allowable ranges, not the actual values reported. Actual frequency counts are reported on the codebook pages documenting the crossing variables.

Table 5

Creation of Summer 1984 NRS Database Variables from ORMF Data (AR/NG Components)

ITEM: ENLISTMENT TYPE

MEPRS VAR LOCATION:	MEPRS VARIABLE NAME: RETYPE LOCATION: 704-705	RETYPE 704 - 705	SAS VARI	SAS VARIABLE NAME: ETYPE
VALUE	LABEL		VALUE	LABEL
1 16 0THERS MISSING	= UNDEFINED = UNDEFINED = UNDEFINED = UNDEFINED = BLANK			= UNDEFINED = . = . = . = . = . = . = . = . = . = .

ITEM: RESERVE INCENTIVE PROGRAM

MEPRS VAR LOCATION:	MEPRS VARIABLE MAME: MVINCN LOCATION: 400	SAS VARI	SAS VARIABLE NAME: RIPGM
VALUE	LABEL	VALUE	LABEL
*	= ENLISTED IN THE SELECTED RESERVE WITH A BONIC CASH INCENTIVES	<	<pre>= SELECTED RESERVE WITH A CASH INCENTIVE</pre>
80	= ENLISTED IN THE SELECTED RESERVE WITH	œ	= SELECTED RESERVE WITH EDUCATIONAL ASSISTANCE
2	EDUCATIONAL ASSISTANCE = ENLISTED WITHOUT INCENTIVE - WAS A PREVIOUS INCENTIVE DECTIDENT INCENTIVE	Z	<pre>= ENLISTED W/OUT INCENTIVE - UAS A PRIOR INCENTIVE DECTOTENT</pre>
a	RECIPIENT CONTACT = ENLISTED WITHOUT INCENTE - NOT A DEFUTIVE - NOT A	a	= ENLISTED W/OUT INCENTIVE - WAS NOT A DOTOD INCENTIVE
>	RECIPIENT = PRIOR SERVICE ENLIST- MENT IN THE IRR WITH	>	RECIPIENT = PRIOR SERVICE ENLIST MENT IN THE IRR WITH
OTHERS MISSING	= UNDEFINED = BLANK	OTHERS BLANK ~	BONUS = UNDEFINED = missing on meprs/request = no match on meprs/request
	-		

Ċ,

ITEM: MARITAL STATUS

MEPRS VAR LOCATION:	MEPRS VARIABLE NAME: MMSTAF LOCATION: 189	SAS VARI	SAS VARIABLE NAME: MARST
VALUE	LABEL		LABEL
<	= ANNULLED	<del>م</del>	= ANNULLED
۵	= DIVORCED	4	= DIVORCED
1	= INTERLOCUTORY	4	= DIVORCED
-	= SEPARATED	m	= SEPARATED
I	= MARRIED	2	= MARRIED
s	= SINGLE	-	= SINGLE
3	= WIDOWED	~	= WIDOWED
7	= MARRIED-SPOUSE ALSO	~	= MARRIED
	IN ARMY		
٩	= SOLE PARENT	•	= PARENT
<b>MISSING</b>	= BLANK	•	= MISSING ON MEPRS/REQUEST
		5	= NO MATCH ON MEPRS/REQUEST

ITEM: SEX

MEPRS VARIABLE NAME: MSEX	MSEX	REQUEST VARIABLE NAME: RSEX	SAS VARIABLE NAME: SEX
LOCATION: 192	192	LOCATION: 535	
VALUE LABEL		VALUE LABEL	VALUE LABEL
M = MALE		1 = MALE	1 = MALE
F = FEMALE		2 = FEMALE	2 = FEMALE
Z = LUNKNOLN		0 = LINKNOWN	= MISSING ON MEPRS/REGUEST
MISSING = BLANK		MISSING = BLANK	<ul> <li>= MISSING ON MEPRS/REQUEST</li> <li>G = NO MATCH ON MEPRS/REQUEST</li> </ul>

.

٠.

...

•

.

ITEM: COMPONENT

ť

.

.RA

MEPRS VARIABLE NAME: LOCATION:	MSPF 154	REQUEST VARIABLE NAME: RSPF LOCATION: 533	SAS VARIABLE NAME: COMP
VALUE LABEL		VALUE LABEL	VALUE LABEL
R = REGULAR V = RESERVE GUARD MISSING = BLANK		R = REGULAR V = RESERVE G = GUARD MISSING = BLANK	1 = REGULAR 2 = RESERVE 3 = GJARD 5 = MISSING NO MEPRS/REQUEST 6 = NO MATCH ON MEPRS/REQUEST

# ITEM: PRIOR SERVICE/NON-PRIOR SERVICE INDICATOR

MEPRS VARIABLE NAME: LOCATION:	MPSNPS 155-156	REQUEST VARIABLE NAME: RPSNPS LOCATION: 588	SAS VARIABLE NAME: PRMILSER
VALUE LABEL		VALUE LABEL	VALUE LABEL
YY = YES NN = NO MISSING = BLANK		1 = YES 2 = NO MISSING = BLANK	1 = YES 2 = NO . = MISSING ON MEPRS/REQUEST G = NO MATCH ON MEPRS/REQUEST

ITEM: EDUCATION CERTIFICATION

MEPRS VAR LOCATION:	MEPRS VARIABLE NAME: MEDLEV LOCATION: 203	REQUEST V	REQUEST VARIABLE NAME: REDLEV LOCATION: 540	SAS VAR	SAS VARIABLE NAME: EDLEV
VALUE	LABEL	VALUE	LABEL	VALUE	LABEL
-	= < HS DIPLOWA	-	= < HS DIPLOMA	0	WOTDID SH > =
~	= HS DIPLOMA	2	= HS DIPLOMA	4	= HSDG
×	= CERT OF HS EQUIVALENCY	m	= CERT OF HS EQUIVALENCY	2	= GED
4	= CERT COMPLETE	t	= CERT COMPLETE	-	= CERT COMP OR ATTEND
	OCCUPAT I ONAL		OCCUPATIONAL		
~	= CERT ATTEND OCCUPATIONAL	S	= CERT ATTEND OCCUPATIONAL	-	= CERT COMP OR ATTEND
\$	= CERT ATTEND HIGH SCHOOL	•	= CERT ATTEND HIGH SCHOOL	-	= CERT COMP OR ATTEND
0	= CURRENTLY IN HIGH SCHOOL	٥	= CURRENTLY IN HIGH SCHOOL	m	= IN HIGH SCHOOL
<	= 1 YR COLLEGE EQUIVALENCY	<	= 1 YR COLLEGE EQUIVALENCY	2	= COLLEGE EQUIVALENCY
s	= HS SENIOR	S	= HS SENIOR	ñ	= IN HIGH SCHOOL
۵	= ASSOCIATE DEGREE	۵	= ASSOCIATE DEGREE	~	= ASSOCIATE (AA)
9	= NURSE DIPLOMA	IJ	= NURSE DIPLOMA	∞	= NURSE
¥	= BS/BA DEGREE	¥	= BS/BA DEGREE	<u>ہ</u>	= BA/BS OR HIGHER
z	= MS/MA DEGREE	z	= MS/MA DEGREE	ه	= BA/BS OR HIGHER
œ	= POST MA/MS	~	= POST MA/MS	0	= BA/BS OR HIGHER
2	= PHD DEGREE	Þ	= PHD DEGREE	ہ	= BA/BS OR HIGHER
3	= 1ST PROFESSIONAL	3	= 1ST PROFESSIONAL	0	= BA/BS OR HIGHER
ပ ¥	= IN COLLEGE	ບ +	= IN COLLEGE	6	= IN COLLEGE
MISSING	= BLANK	<b>MISSING</b>	= BLANK	•	= MISSING ON MEPRS/REQUEST
				9	= NO MATCH ON MEPRS/REQUEST

\*The "C" value was introduced in the second quarter of FY 85 to identify applicants attending college at the time they signed their DEP contracts. It was included in the NRS Summer 1984 database in order to minimize the programming changes needed for the construction of databases for subsequent NRS.

ITEM: BATTALION

with the second

MEPRS VARI LOCATION:	MEPRS VARIABLE NAME: LOCATION:	MRSID (RA/NG) 437-438				
MEPRS VARI LOCATION:	MEPRS VARIABLE NAME: LOCATION:	WVRSID (USAR) REQUEST VARIABLE NAME: 418-419 LOCATION:	REQUEST VI LOCATION:	ARIABLE NAME: RRSID 589-590	SAS VARI.	SAS VARIABLE NAME: BN
VALUE	LABELS*		VALUE	LABELS*	VALUE	rABELS*
14-11, 14,11, 18,11, 34-31, 48-4K, 54-58, 68-61 MISSING =	*Range is to report = BLANK	Range is too large to report all labels BLANK	1A-11, 1K, 1L, 1K, 1L, 3A-3L, 4A, 5A-5F, 5A-5F, 5A-5F, 66A, MISSING	*Range is too large to report all labels = BLANK	1A-11, 1A-11, 1X, 1L 3A-31, 4A-44, 46-44, 5A-55, 5A-55, 5A-55, 5A-56, BLANK	*Range is too large to report all labels = MISSING ON MEPRS/REQUEST = NO MATCH ON MEPRS/REQUEST

S. Child

15.50

à

ITEM: MENTAL CATEGORY (ENLISTMENT RECORD)

	REQUEST VARIABLE NAME: RAFOT LOCATION: 547-548	SAS VARIABLE NAME: MCAT
00 = 00	00 = 00	7 = 1 (93-99)
		6 = 2 (65-92)
•		5 = 3A (50-64)
		4 = 38 (31-49)
- 88 -	8 = 8	3 = 4A (21-30)
MISSING = BLANK	MISSING = BLANK	2 = 4B (16-20)
		1 = 4C, 5 (BELOW 16)
		= MISSING ON MEPRS/REQUEST
		G = NO MATCH ON MEPRS/REQUEST

ITEM: MENTAL CATEGORY (1985 RENORMING/1980 YOUTH NORMS)

MEPRS VARIABLE NAME: MAFQT LOCATION: 231-232	REQUEST VARIABLE NAME: RAFOT LOCATION: 547-548	SAS VARIABLE NAME: MCAT80
VALUE LABEL		VALUE LABEL
00 = 00	00 = 00	7 = 1 (90-99)
•	•	6 = 2 (66-89)
•	•	5 = 3A (54-65)
•	•	4 = 38 (32-53)
66 = 66	8 = 8	j 3 = 4A (21-31)
MISSING = BLANK	MISSING = BLANK	2 = 48 (17-20)
		1 1 = 4C,5 (BELOW 17)
		= missing on meprs/request
		G = NO MATCH ON MEPRS/REQUEST

32

10.00

ITEM: MENTAL CATEGORY (WUII NORMS)

MEPRS VARIABLE NAME: MAFQT LOCATION: 231-232	REQUEST VARIABLE NAME: RAFQT LOCATION: 547-548	SAS VARIABLE NAME: MCAT44
VALUE LABEL	VALUE LABEL	VALUE LABEL
00 = 00	00 = 00	7 = 1 (93-99)
	•	6 = 2 (65-92)
		5 = 3A (50-64)
•		4 = 38 (31-49)
- 80 -	8 = 8	3 = 4A (21-30)
MISSING = BLANK	MISSING = BLANK	2 = 48 (16-20)
		1 = 4c,5 (BELOW 16)
		= MISSING ON MEPRS/REQUEST
		G = NO MATCH ON MEPRS/REQUEST

Ľ

Table 5. (continued)

ITEM: POPULATION GROUP

MEPRS VAR LOCATION:	MEPRS VARIABLE NAME: METHNIC LOCATION: 194	REQUEST VARIABLE NAME: MRACE LOCATION: 193	MEPRS VARIABLE NAME: RRACE Location: 537	SAS VARIABLE NAME: POPGRP* LOCATION:
VALUE	LABEL	VALUE LABEL	VALUE LABEL	VALUE LABEL
-	= OTHER HISPANIC	C = WHITE	C = WHITE	1 = WHITE
~ 1		N = BLACK	N = BLACK	
<b>n</b> ~				S = HISPANIC
4 U	= FUERIU RICAN	D = ASIAN/FONGULIAN D = AMFDICAN INDIAN	P = ASIAN/FORGULIAN	4 = UIAEK
1 40			H	
~	= ESKIMO	Z = UNKNOWN	Z = UNKNOWN	. = MISSING ON MEPRS/REQUEST
60	= ALEUT	MISSING = BLANK	MISSING = BLANK	G = NO MATCH ON MEPRS/REQUEST
0	= CUBAN			
S	= LATIN AMERICAN			
U	= CHINESE			
٦	= JAPANESE			
¥	= KOREAN			<pre>*The MEPRS variable, METHNIC, was</pre>
0	= INDIAN			<pre>used to select respondents of</pre>
>	= VIETNAMESE			Hispanic descent [values: 1=
ω	= MELANESIAN			COTHER HISP), 4=(PUERTO RICAN),
3	= MICRONESIAN			6=(MEXICAN), 9=(CUBAN), and S=
_	= POLYNESIAN			(LATIN AMERICAN)]. POPGRP WAS
a	= OTHER PACIFIC ISLAND			given the value 3 for these cases,
×	= OTHER			regardless of their value on
7	= 0THER			MRACE/RRACE.
2	= UNKNOWN			
<b>WISSING</b>	= BLANK			

ITEM: AGE AT ACCESSION

BINS AND AND

MEPRS VARIABLE NAME: MDOB	REQUEST VARIABLE NAME: RDOB	MEPRS VARIABLE NAME: MADOE	REQUEST VARIABLE NAME: RDOE	SAS VARIABLE NAME: AGEATACC
LOCATION: 195-200	LOCATION: 541-546	LOCATION: 315-320	LOCATION: 597-602	
	VALUE LABEL		VALUE LABEL	VALUE LABEL
481211 = DEC. 11, 1948	481211 = DEC. 11, 1948	820722 = JULY 22, 1982	630704 = JULY 4, 1963	17 = 17
•••	•••	•••	•••	•••
670719 = JULY 19,1967	671007 = 0c1. 7, 1967	860222 = FEB. 22, 1986	851028 = OCT. 28, 1985	37 = 37
WISSING = BLANK	MISSING = BLANK	MISSING = BLANK	MISSING = BLANK	. = MISSING ON MEPRS/REQUEST
				G = NO MATCH ON MEPRS/REQUEST

### Table 6

### Creation of 1984 Summer NRS Crossing Variables (USAR Component)

### Crossing Variable: XSEX Crossing Variable - Gender

SAS Variable: SEX Sex (MSEX/RSEX) as Reported on MEPRS/REQUEST\*

ORIGINA	AL FORMAT		RECODED FORMAT	
SAS Variable Name	Original Values and Labels	Crossing Variable Name	Regrouping of Original Values	Collapsed Values/Labels
SEX	1 = Male 2 = Female	XSEX	1 2	1 = Male 2 = Female

Crossing Variable: XEDLEV2 Crossing Variable - Highest Education AR/NG

SAS Variable: EDLEV Education Certification Derived from MEDLEV/REDLEV on MEPRS/REQUEST\*

ORI	GINAL FORMAT	RECODED FORMAT		
SAS Variable Name	Original Values and Labels	Crossing Variable Name	Regrouping of Original Values	Collapsed Values/Labels
EDLEV	0 = Less than high school diplome 1 = Certificate of completion or attendance 2 = GED 3 = In high school 4 = HSDG 5 = College equivalency 6 = In college 7 = Associate (AA) 8 = Nurse 9 = BA/BS or higher	XEDLEV2	5,6,7,8,9 4 3 0,1,2	1 = Post 2 = HSDG 3 = HSST 4 = NHSG

SHANNE, RECEIPTER

bisisisis id

00000000

Crossing Variable: XINCENT Crossing Variable - Incentives Male I-IIIB HSST/HSDG/POST (USAR only)

SAS Variable: RIPGN Reserve Incentive Program (MVINCN) as Reported on MEPRS/REQUEST\* (USAR only)

ORI	GINAL FORMAT		RECODED FORMAT	
SAS Variable Name	Original Values and Labels	Crossing Variable Name	Regrouping of Original Values	Collapsed Values/Labels
RIPGMR	<ul> <li>A = Selected Reserve with a cash incentive</li> <li>B = Selected Reserve with educational assistance</li> <li>N = Enlisted w/out incentive - was a prior incentive recipient</li> <li>Q = Enlisted w/out incentive - was not a prior incentive recipient</li> <li>V = Prior enlistment in the IRR with bonus</li> <li>D,G,H,P,T,Y,0,7,8</li> </ul>	XINCENT <sup>1</sup> <sup>1</sup> The only reselected we Reserve, I HSST, HSDG, graduate me (XEDLEV2=1, & MCAT80=4, 7 & COMP=2	ere 111B, , or post-HS ales , 2 or 3 , 5, 6, or	0 = Cash bonus 1 = No cash bonus

Crossing Variable: XPOPGRP Crossing Variable - Ethnic Group

SAS Variable: POPGRP Population Group Derived from MRACE & METHNIC/RRACE & METHNIC on MEPRS/REQUEST\*

ORIGI	NAL FORMAT		RECODED FORMAT	
SAS Variable Name	Original Values and Labels	Crossing Variable Name	Regrouping of Original Values	Collapsed Values/Labels
POPGRP	1 = White (Not Hispanic) 2 = Black (Not Hispanic) 3 = Hispanic 4 = Other	XPOPGRP	1 2 3 4	1 = White 2 = Black 3 = Hispanic 4 = Other

Crossing Variable: XPROG Crossing Variable - Split Training/Simultaneous Membership Program Participation

SAS Variables:

U224 Are you participating in the ROTC Simultaneous Membership Program? U225 Are you participating in the Split Training Program (take individual entry training

this summer and advance training next summer) so as not to disrupt work or school attendance?

ORIGINA	L FORMAT	RECODED FORMAT		
SAS Variable Name	Original Values and Labels	Crossing Variable Name		Collapser <sup>d</sup> Values/Labels
U224 & U225	<pre>1 = No 2 = I would not have joined the Reserve/Guard without the opportunity to participate in this program 3 = I would have joined the Reserve/Guard even if this program had not been available 4 = I do not know if I would have joined the Reserve/Guard without this program</pre>	XPROG	U224=1 & U225=1 U224=1 & U225=2,3, or 4 U224=2,3,or 4 & U225=2,3, or 4 U224=2,3,or 4 & U225=1	

Crossing Variable: XREGION Crossing Variable - Region (Recruiting Brigades)

BATTALION [First numeric digit used to group into brigades] (MRSID/MVRSID/RRSID) as Reported SAS Variable: on MEPRS/REQUEST\*

ORIGINAL	FORMAT		RECODED FORMAT	
SAS Variable Name	Original Values and Labels	Crossing Variable Name	Regrouping of Original Values	Collapsed Values/Labels
BATTALION <sup>2</sup>	1 = NE 3 = SE 4 = SW	XREGION	1 3 4	1 = NE 3 = SE 4 = SW
First digit only.	5 = MW 6 = WEST		5 6	5 = MW 6 ≖ WEST

\*Thr

Crossing Variable: XAGEACC Crossing Variable - Age at Accession

SAS Variable:

AGEATACC Age at Time of Accession [((MDOE  $\cdot$  MDOB)  $\div$  365.25)/((MDOE  $\cdot$  RDOB)  $\div$  365.25)]/ [((RDOE  $\cdot$  MDOB)  $\div$  365.25)/((RDOE  $\cdot$  RDOB)  $\div$  365.25)] as Reported on MEPRS/REQUEST\*

ORIGINA	L FORMAT		RECODED FORMAT	
SAS Variable Name	Original Values and Labels	Crossing Variable Name	Regrouping of Original Values	Collapsed Values/Labels
AGEATACC	16 - - 37	XAGEACC	16,17 18 19 20 - 24 25 - 34 (35 - 37)	1 = 16 - 17 $2 = 18$ $3 = 19$ $4 = 20 - 24$ $5 = 25 - 34$ (Missing/out-of-range)

Crossing Variable: XRMCAT80 Crossing Variable - Mental Category (1985 Renorming/1980 Youth Norms)

SAS Variable:

MCAT80 Mental Category [1985 Renorming/1980 Youth Norms] (MAFQT/RAFQT) as Reported on MEPRS/REQUEST\*

ORIGINA	L FORMAT		RECODED FORMAT	
SAS Variable Name	Original Values and Labels	Crossing Variable Name	Regrouping of Original Values	Collapsed Values/Labels
MCAT80	$ \begin{array}{rcl} 1 &=& 4C, 5\\ 2 &=& 48\\ 3 &=& 4A\\ 4 &=& 38\\ 5 &=& 3A\\ 6 &=& 2\\ 7 &=& 1\end{array} $	XRMCAT80	3,2 4 5 6,7 (1)	1 = 4 2 = 38 3 = 3A 4 = 1 & 2 (Missing/ out-of-range)

Crossing Variable: XMARST Crossing Variable - Marital Status

SAS Variables: MARST Marital Status Derived from (MMSTAT) on MEPRS/REQUEST\*

ORIGINA	L FORMAT		RECODED FORMAT	
SAS Variable Name	Original Values and Labels	Crossing Variable Name	Regrouping of Original Values	Collapsed Values/Labels
MARST	1 = Single 2 = Married 3 = Separated 4 = Divorced 5 = Widowed 6 = Parent 8 = Annulled	XMARST	1 2 3 4 5,6,8	1 = Single 2 = Married 3 = Separated 4 = Divorced 5 = Other

Crossing Variable: XRURURB Crossing Variable - Rural/Urban

T187

SAS Variable:

Which of these best describes the place where you were living when you enlisted?

ORIGINAL FORMAT		RECODED FORMAT		
SAS Variable Name	Original Values and Labels	Crossing Variable Name	Regrouping of Original Values	Collapsed Values/Labels
T187		XRURURB		
	1 = In a large city		1	$1 = Lg_{city}$
	(Over 250,000 people)		3	2 = Med_city
	2 = In a suburb of a large city		2,4	3 = Suburb
	3 = In a medium-sized city		5	4 = Town
	(50,000 - 250,000 people)		6,7	5 = Rural/Farm
	4 = In a suburb of a medium-sized city			
	5 = In a small city or town (Under 50,000 people)			
	6 = In a rural area, but not on a farm or ranch			
	7 = On a farm or ranch			

### Table 7

### Creation of 1984 Summer NRS Crossing Variables (ARNG Component)

### Crossing Variable: XSEX Crossing Variable - Gender

SAS Variable: SEX Sex (MSEX/RSEX) as Reported on MEPRS/REQUEST\*

ORIGINA	L FORMAT		RECODED FORMAT	
SAS Variable Name	Original Values and Labels	Crossing Variable Name	Regrouping of Original Values	Collapsed Values/Labels
SEX	1 = Male 2 = Female	XSEX	1 2	1 = Male 2 = Female

Crossing Variable: XEDLEV2 Crossing Variable - Highest Education AR/NG

SAS Variable:

5522228

Contraction of the second s

EDLEV Education Certification Derived from MEDLEV/REDLEV on MEPRS/REQUEST\*

ORIGINAL FORMAT		RECODED FORMAT		
SAS Variable Name	Original Values and Labels	Crossing Variable Name	Regrouping of Original Values	Collapsed Values/Labels
EDLEV	<pre>0 = Less than high school diploma 1 = Certificate of completion or attendance 2 = GED 3 = In high school 4 = HSDG 5 = College equivalency 6 = In college 7 = Associate (AA) 8 = Nurse 9 = BA/BS or higher</pre>	XEDLEV2	5,6,7,8,9 4 3 0,1,2	1 = Post 2 = HSDG 3 = HSST 4 = NHSG

Crossing Variable: XAGEACC Crossing Variable · Age at Accession

SAS Variable:

AGEATACC Age at Time of Accession [((MDOE - MDOB) - 365.25)/((MDOE - RDOB) - 365.25)]/ [((RDOE - MDOB) 365.25)/((RDOE - RDOB) 365.25)] as Reported on MEPRS/REQUEST\*

ORIGINAL FORMAT			RECODED FORMAT		
SAS Variable Name	Original Values and Labels	Crossing Variable Name	Regrouping of Original Values	Collapsed Values/Labels	
AGEATACC	16 : : 37	XAGEACC	16,17 18 19 20 - 24 25 - 34 (35 - 37)	1 = 16 - 17 $2 = 18$ $3 = 19$ $4 = 20 - 24$ $5 = 25 - 34$ (Missing/out-of-range)	

Crossing Variable: XGPOPGRP Crossing Variable - Self-Reported Ethnic Group (NG only)

SAS Variable:

ETHNIC

Ethnic Group: Do you consider yourself to be....

ORIGINAL FORMAT				
SAS Variable Name	Original Values and Labels	Crossing Variable Name	Regrouping of Original Values	Collapsed Values/Labels
ETHNIC	1 = White, not Hispanic 2 = Black, not Hispanic 3 = Hispanic 4 = Asian 5 = Other	XGPOPGRP <sup>1</sup> <sup>1</sup> The only respondents selected were in the National Guard (Comp=3).	1 2 3 4,5	1 = White 2 = Black 3 = Hispanic 4 = Other


125012503

فتتتنين

Crossing Variable: XRURURB Crossing Variable - Rural/Urban

SAS Variable: T187 Which of these best describes the place where you were living when you enlisted?

ORIGINAL FORMAT		RECODED FORMAT		
SAS Variable Name	Original Values and Labels	Crossing Variable Name	Regrouping of Original Values	Collapsed Values/Labels
T187	<ol> <li>In a large city (Over 250,000 people)</li> <li>In a suburb of a large city</li> <li>In a medium-sized city (50,000 - 250,000 people)</li> <li>In a suburb of a medium-sized city</li> <li>In a small city or town (Under 50,000 people)</li> <li>In a rural area, but not on a farm or ranch</li> <li>On a farm or ranch</li> </ol>	XRURURB	1 3 2,4 5 6,7	1 = Lg_city 2 = Med_city 3 = Suburb 4 = Town 5 = Rural/Farm



CODEBOOK INDEX FOR THE SUMMER 1984 ARI SURVEY OF USAR & ARNG SURVEY RESPONDENTS

1.4



ġ

χ.

1. Y. A.Y.

### CODEBOOK INDEX FOR THE SUMMER 1984 ARI

20.02

5325355×1

Seconds:

K

676

### SURVEY OF USAR & ARNG SURVEY RESPONDENTS

VARIABLE NAME	LABEL SOCIAL SECURITY NUMBER STATION WHERE SURVEY WAS TAKEN SURVEY FORM INTRAN PROCESS ID DAY OF INTERVIEW YEAR OF INTERVIEW SELF-REPORTED GENDER ETHNIC GROUP COLLEGE EDUCATION HIGH SCHOOL EDUCATION YEAR GRAD. OR LAST YEAR IN HIGH SCHOOL NAME OF YOUR FAVORITE EVENING TV PROGRAM HOUSEHOLD GROSS INCOME (FORCED CHOICE) EXPECTED SATISFACTION WITH ARMY LIFE AFFECT BY INFO IN AN ARMY RADIO AD AFFECT BY INFO IN AN ARMY MAGAZINE AD AFFECT BY INFO IN NONSOLICIT ARMY MAIL AFFECT BY INFORMATION FROM REACT AFFECT BY INFORMATION FROM AFFECT DUREQUESTED INFO FROM:ALL SERV REC'D UNREQUESTED INFO FROM:ALL SERVES DON'T RECALL RECEIVING UNREQUESTED INFO IMPORT OF A CHANCE TO BETTER MYSELF IMPORT OF A CHANCE TO BETTER MYSELF IMPORT OF A CHANCE TO B	PAGE
ID	SOCIAL SECURITY NUMBER	001
STATION	STATION WHERE SURVET WAS TAKEN	002
	SURVET FURM	003
	INTRAN PRULESS ID	004
SUAT	DAT OF INTERVIEW	005-006
STIU	MUNIA UP INTERVIEM	007
	TEAK UF INIEKVIEW Sele, dedogted cended	008
RJEA ETUNIO	SELF-REFURIED GENDER	009
	COLLEGE EDUCATION	010
	LULLEGE EDUCATION	012
	NEAD ODAD OD LAST VEAD TALHTCH SCHOOL	017
	NAME OF YOUR FAVORITE EVENING TV PROCRAM	015
1430UM 8478	HAME OF TOUR FAVORITE EVENING TV FROORAM Household gross throade (Egored Chotce)	014
D170 T001	EVECTED CATISEACTION WITH ADMY LIFE	015
T010	ACCEPT BY THEO IN AN ADMY DADIO AD	017
T011	AFFECT BY INCO IN AN ADMY TV AD	012
T012	AFFECT BY INFO IN AN ARMY MAGAZINE AD	010
	AFFECT BY INFORMATION POSTED AT SCHOOL	020
T014	AFFECT BY INFORMATION FROM REACT	021
T015	AFFECT BY INFO IN NONSOLICIT ARMY MATL	022
T016	AFFECT BY RECRUITER WHO CONTACTED ME	023
T017	AFFECT BY JOB REJECT - LACK EXPERITRATN	024
T047	CERTAINTY OF ARMY COMPONENT	025
T049	SATISFACTION WITH INFO FROM COUNSELOR	026
T050	SATISFACTION WITH INFO FROM RECRUITER	027
T051A	DID NOT RECEIVE UNREQUESTED RECRUIT INFO	028
T051B	REC'D UNREQUESTED INFO FROM:AIR FORCE	029
T051C	REC'D UNREQUESTED INFO FROM:ARMY	030
T051D	REC'D UNREQUESTED INFO FROM:MARINES	031
T051E	REC'D UNREQUESTED INFO FROM:NAVY	032
T051F	REC'D UNREQUESTED INFO FROM:ALL SERV	033
T051G	REC'D UNREQUESTED INFO FROM:NATL GUARD	034
T051H	REC'D UNREQUESTED INFO FROM:RESERVES	035
T051I	DON'T RECALL RECEIVING UNREQUESTED INFO	036
T069	IMPORT OF UNEMPLOYMENT	037
1071	IMPORT OF A CHANCE TO BETTER MYSELF	038
1074	IMPORT OF SERVING MY COUNTRY	039
1075	IMPORT OF EARNING EXTRA MONEY P-1 JUB	040
10/6	IMPORT OF FAMILY TRADITION TO SERVE	041
10/8	IMPURI UF SKILL IKAINING	042
	IMPURI UF MUNET FUR CULLEGE	045
1080	IMPORT OF MONEY COD VOTECH/BUSINESS EDVO	044
1 UOZ T08 Z	IMPORT OF MUNET FUR VUIELM/BUSINESS EDUC	045
1003	INFORT OF FRIDICAL TRAINING	040
1075	IPIFURI UF DECUMING A RESPUNSIBLE FERSUN	047

### CODEBOOK INDEX FOR THE SUMMER 1984 ARI Survey of USAR & Arng Survey Respondents

### LABELPAGEIMPORT OF GETTING A BETTER JOB CSUM JOB)043MOST IMPORT REASON FOR ENLIST SELECTION:043MOST IMPORT REASON FOR ENLIST SELECTION:043MOST IMPORT REASON FOR ENLIST SELECTION:043RECALL JOINT SERVICES AD: NM MGAZINES052RECALL JOINT SERVICES AD: NM MGAZINES053RECALL JOINT SERVICES AD: NM MGAZINES054RECALL JOINT SERVICES AD: NM MGAZINES054RECALL JOINT SERVICES AD: NM MGAZINES055RECALL JOINT SERVICES AD: NM MGAZINES056RECALL JOINT SERVICES AD: NM MGAZINES061RECALL JOINT SERVICES AD: NM MGAZINES062RECALL AIR FORCE AD: NM MEADIN065RECALL AIR FORCE AD: NM HE RADIO063RECALL AIR FORCE AD: NM HE RADIO065RECALL AIR FORCE AD: NM HE RADIO066RECALL AIR FORCE AD: NM HE RADIO066RECALL AIR FORCE AD: NM HE RADIO073RECALL NAVY AD: NM HE RADIO074</t PAGE LABEL VARIABLE NAME T096 T097 T098 T110A T110B T110C T110C T110C T110F T110F T110F T110F T110F T110H T110I T110H T110I T1110 T1112 T112C T113C T114C T114C

### CODEBOOK INDEX FOR THE SUMMER 1984 ARI Survey of Usar & Arng Survey Respondents

0232323

55.555.555

ALL DESCRIPTION CONTRACTOR

Š

(iri

VARIABLE NAME	LABEL RESPOND TO ARMY AD: NONE OF ABOVE RESPOND TO REACT CARD:NEVER SENT A CARD RESPOND TO REACT CARD:SUEVER RECEIVED RESPOND TO REACT CARD:SUEVER RECEIVED RESPOND TO REACT CARD:SUEVER RESPOND TO REACT CARD:SUEVER RESPOND TO REACT CARD:BOOKLET ABOUT ACF RESPOND TO CALL:NEVER CALLED RESPOND TO CALL:SUEVER RESPOND TO CALL:SUEVER	PAGE
T115D	RESPOND TO ARMY AD: NONE OF ABOVE	104
T116A	RESPOND TO REACT CARD: NEVER SENT A CARD	105
T116B T116C	RESPOND TO REACT CARDINEVER RECEIVED RESPOND TO REACT CARDISTATION LOCS LETTR	106
T116D	RESPOND TO REACT CARDISTATION LOCS LETTR	108
T116E	RESPOND TO REACT CARD: POSTER	109
T116F	RESPOND TO REACT CARD: ARMY SERVICE BKLT	110
T116G	RESPOND TO REACT CARD: BOOKLET ABOUT ACF	111
T116H T116I	RESPOND TO REACT CARD BUMPER STICKER	112
T117A	RESPOND TO REACT CARD ARMI DOURCOVERS RESPOND TO CALL:NEVER CALLED	113
T117B	RESPOND TO CALL NEVER REC'D REPLY	115
T117C	RESPOND TO CALL:STATION LOCS LETTR	116
T117D	RESPOND TO CALL:SOCKS/WRIST BANDS	117
T117E T117F	RESPOND TO CALL PUSTER	118
T117G	RESPOND TO CALL ARMIT SERVICE DALET RESPOND TO CALL ARMIT SERVICE DALET	120
T117H	RESPOND TO CALL: BUMPER STICKER	121
T117I	RESPOND TO CALL ARMY BOOKCOVERS	122
T118A	USED/VALUED:NOTHING RECV FROM CARD/CALL	123
T118B	USED/VALUED:STATION LOCATIONS LETTER	124
T118C T118D	USED/VALUED:FUBE SUCKS UK WRIST BANDS	125
T118E	USED/VALUED:ARMY SERVICE BOOKLET	127
T118F	USED/VALUED:ACF BOOKLET	128
T118G	USED/VALUED: BUMPER STICKER	129
T118H	USED/VALUED: ARMY BOOKCOVERS	130
T119A T119B	AIDED ENLIST DECISNINU MATERIAL RECEIVED	131
T119C	AIDED ENLIST DECISIONARI SERVICE DURLET	132
T119D	DID NOT AID ENLIST DECISN: ACF/ARMY BKLT	134
T142	FATHER'S REACTION	135
T143	MOTHER'S REACTION	136
T146 T147	REACTIONS OF ERTENDS W/ OTHER MILT EXPER	13/
T148	REACTIONS OF FRIENDS W/OUT MILT EXPER	130
T152	REACTIONS OF CO-WORKERS	140
T153	REACTIONS OF FELLOW STUDENTS	141
T154	NUMBER OF SIBLINGS EVER IN MILITARY	142
T 1 57 A T 1 57 B	FAIMER'S MILIIART SERVINU KNUWLEDGE,N/A	145
T157C	FATHER'S MILITARY SERV: ARMY RESERVE	145
T157D	FATHER'S MILITARY SERV:NATIONAL GUARD	146
T157E	FATHER'S MILITARY SERV:AIR FORCE	147
T157F	FATHER'S MILITARY SERV: AIR RESERVE/ NG	148
T157G T157H	FAINER'S MILLIART SERVINAVT EATHERIS MILLIART SERVINAVY RESERVE	149
T1571	FATHER'S MILITARY SERV:MARINES	151
T157Ĵ	FATHER'S MILITARY SERV: MARINE RESERVE	152
T163	FATHER'S HIGHEST SCHOOL GRADE	153
T164	FATHER'S HIGHEST DIPLOMA	154
T165 T166	MUTHER'S HIGHEST SCHUUL GRADE	155
T167	FATHER'S OCCUPATION	157
T168	MOTHER'S OCCUPATION	158
T173	CABLE TV IN HOUSEHOLD	159

### CODEBOOK INDEX FOR THE SUMMER 1984 ARI Survey of USAR & Arng Survey Respondents

VARIABLE NAME	LABEL NUMBER OF CARS IN HOUSEHOLD HO LIVES IN HOUSEHOLD:MY OWN MOTHER HO LIVES IN HOUSEHOLD:MY OWN FATHER HO LIVES IN HOUSEHOLD:MY STEPFATHER HO LIVES IN HOUSEHOLD:MY STEPFATHER HO LIVES IN HOUSEHOLD:BROTHERS &/OR SIS HO LIVES IN HOUSEHOLD:MY STEPFATHER HO LIVES IN HOUSEHOLD:MY CHILDREN HO LIVES IN HOUSEHOLD:MY CHILDREN HO LIVES IN HOUSEHOLD:OTHERS HO LIVES IN HOUSEHOLD:OTHERS HO LIVES IN HOUSEHOLD:MY CHILDREN HO CORPACE SCHOOL SPORTS PARTICIPATION/LEADERSHIP NON-SCHOOL SPORTS PARTICIPATION/LEADERSHIP NON-SCHOOL SPORTS PARTICIPATION/LEADERSHIP NON-SCHOOL SPORTS PARTICIPATION/LEADERSHIP NON-SCHOOL SPORTS PARTICIPATION/LEADERSHIP NON-SCHOOL PROGRAM TOK/PASS IN HIGH SCHOOL:ELEM ALGEBRA TOK/PASS IN HIGH SCHOOL:ENSIMESS MATH TOK/PASS IN HIGH SCHOOL:ENSIMES TOK/PASS IN HIGH SCHOOL:INTRMED ALGERA TOK/PASS IN HIGH SCHOOL:ENSIMES TOK/PASS IN HIGH SCHOOL:ENSIMES TOK/PASS IN HIGH SCHOOL:ENSIMES TOK/PASS IN HIGH SCHOOL:PHYSICS TOK/PASS IN HIGH SCHOOL:ENSIMENT TOK/PASS IN HIGH SCHOOL:ENSIMENT TOK/PASS IN HIGH SCHOOL:ENSIMENT TOK/PASS IN HIGH SCHOOL:ENSIMENT TOK/PASS IN HIGH SCHOOL:PHYSICS TOK/PASS IN HIGH SCHOOL:PHYSICS TOK/PASS IN HIGH SCHOOL:PHYSICS TOK/PASS IN HIGH SCHOOL:PHYSICS TOK/PASS IN HIGH SCHOOL:PHYSICS GOSS EARNINGS MONTH BEFORE ENLISTMENT HAG LISTEN TO WEKANY RADIO:ADM REG LISTEN TO WEEKANY RADIO:ADM REG LISTEN TO WEEKANY RADIO:ADM REG LISTEN TO WEEKAND RADIO:ADM REG LISTEN TO WEEKAND RAD	PAGE
T175	NUMBER OF CARS IN HOUSEHOLD	160
T176A	WHO LIVES IN HOUSEHOLD: MY OWN MOTHER	161
T176B	WHO LIVES IN HOUSEHOLD:MY OWN FATHER	162
T176C	WHO LIVES IN HOUSEHOLD: MY STEPMOTHER	163
T176D	WHO LIVES IN HOUSEHOLD:MY STEPFATHER	164
T176E T176F	WHO LIVES IN HOUSEHOLD: GRANDPARENT(S)	165
T176G	WHO LIVES IN HOUSEHOLD BRUINERS &/UK SIS	160
T176H	WHO LIVES IN HOUSEHOLD: MY CHILDREN	168
T176I	WHO LIVES IN HOUSEHOLD: OTHERS	169
T176J	WHO LIVES IN HOUSEHOLD: DON'T KNOW, N/A	170
T177	HOUSEHOLD BILLS PAID BY WHOM	171
T182	RECRUIT INDEPENDENCE ESTABLISHED	172
T187	SIZE OF PLACE LIVING WHEN ENLISTED	173
T188	NUMBER OF CHILDREN	1/4
T189 T190	NON-SCHOOL SPORTS PARTICIPATION/LEADERSHP	176
T196	GRADES MADE WHEN LAST IN SCHOOL	170
T197	HIGH SCHOOL PROGRAM	178
T198A	TOOK/PASS IN HIGH SCHOOL:ELEM ALGEBRA	179
T198B	TOOK/PASS IN HIGH SCHOOL:PLANE GEOMETRY	180
T198C	TOOK/PASS IN HIGH SCHOOL: BUSINESS MATH	181
T198D	TOOK/PASS IN HIGH SCHOOL:COMPUTE SCI	182
T198E	TOUK/PASS IN HIGH SCHOOL:INTRMED ALGBRA	183
T198F T198G	TOOK/PASS IN HIGH SCHOOL (IKIGUNUMEIKI	194
T198H	TOOK/PASS IN HIGH SCHOOL: CHECOLOS	186
T198I	TOOK/PASS IN HIGH SCHOOL FLECTRONICS	187
T198J	TOOK/PASS IN HIGH SCHOOL:NONE OF THESE	188
T201	EDUCATIONAL ASPIRATIONS	189
T203	VOTECH/BUSINESS SCHOOL ACCEPTANCES	190
T204	COLLEGE ACCEPTANCES	191
T209 T210	GRUSS EARNINGS MUNIM BEFURE ENLISIMENT	192
T211	TYPE DE LOB LAST HOPKED	193
T212	P-T CIVIL JOB COULD GET IF NOT ENTR ARMY	195
T221A	REG LISTEN TO WKDAY RADIO:6AM-10AM	196
T221B	REG LISTEN TO WKDAY RADIO:10AM-3PM	197
T221C	REG LISTEN TO WKDAY RADIO: 3PM-7PM	198
T221D	REG LISTEN TO WEEKDAY RADIO:7PM-MIDNIGHT	199
T221E	REG LISTEN TO WEEKDAY RADIU:12AM-6AM	200
T221F T222A	I DUN'I REGULAR LISIEN IU WEENDAT RADIU Reg listen to weekend radio:44m-104m	201
T222B	REG LISTEN TO WEEKEND RADIO:00M-TOAM-	202
T222C	REG LISTEN TO WKEND RADIO: 3PM-7PM	204
T222D	REG LISTEN TO WEEKEND RADIO:7PM-MIDNIGHT	205
T222E	REG LISTEN TO WEEKEND RADIO:12AM-6AM	206
T222F	I DON'T LISTEN REGULAR TO WEEKEND RADIO	207
T223	RADIO PROG YOU LISTEN TO:SPORTS	208
T224 T225	RADIU FRUG LISTEN IU: MISTURT UF RUCK Panto Prog Listen to-kting rischitt eid ud	209
1225	RADIO FROG LISTEN TO ANFR TOP 40 CASEY K	211
T227	RADIO PROG YOU LISTEN TO:METAL SHOP	212
T228	RADIO PROG YOU LISTEN TO:ROCKLINE	213
T229	RADIO PROG YOU LISTEN TO: POWER CUTS	214
T230	RADIO PROG LISTEN TO:OFF THE RECORD SPEC	215

CHOROLAN SECOND

### CODEBOOK INDEX FOR THE SUMMER 1984 ARI Survey of USAR & Arng Survey Respondents

VARIABLE NAME	LABEL RADIO PROG LISTEM TO:CONCERT SPECIALS REG MATCH WEEKDAY TV:9AM-4PM REG MATCH WEEKDAY TV:9AM-4PM REG MATCH WEEKDAY TV:3PM-11PM REG MATCH WEEKDAY TV:3PM-11PM REG MATCH WEEKDAY TV:3PM-11PM REG MATCH WEEKDAY TV:11PM-1AM REG MATCH WEEKDAY TV:11PM-1AM REG MATCH WEEKEND TV:0AM-0AON REG MATCH WEEKEND TV:0AM-0AON REG MATCH WEEKEND TV:1PM-11PM REG MATCH WEEKEND TV:1PM-1AM REG MATCH WEEKEND TV:1AM-6AM I DON'T REGULARLY WATCH WEEKEND TV WATCH TV PROG:SOUL TRAIN WATCH TV PROG:SOUL TRAIN WATCH TV PROG:ONCH TRAIN WATCH TV PROG:SOUL PROB WATCH TV PROG:SOUL FOOTBALL WEEKEND GAMES WATCH TV PROG:SUSFL FOOTBALL WEEKEND GAMS WATCH TV PROG:SUSFL FOOTBALL MONDAY GAMES WATCH TV PROG:SOULEGE FOOTBALL MONDAY GAMES WATCH TV PROG:MJR LEAG BASEBALL PLAYOFFS WATCH TV PROG:MJR LEAG BASEBALL REG SEASN WATCH TV PROG:MJR LEAG BASEBALL PLAYOFFS WATCH TV PROG	PAGE
T231	RADIO PROG LISTEN TO:CONCERT SPECIALS	216
T232A	REG WATCH WEEKDAY TV:6AM-9AM	217
T232B	REG WATCH WEEKDAY TV:9AM-4PM	218
1232C	REG WAICH WEEKDAY IV:4PM-8PM	219
12320	REG WAICH WEEKDAY IV:0000-1100	220
T232E	PEG WATCH WEEKDAY TV:1AM-6AM	221
T232G	I DON'T REGULARLY WATCH WEEKDAY TV	223
T233A	REG WATCH WEEKEND TV:6AM-NOON	224
T233B	REG WATCH WEEKEND TV:NOON-6PM	225
T233C	REG WATCH WEEKEND TV:6PM-7PM	226
T233D	REG WATCH WEEKEND TV:7PM-11PM	227
1233E	REG WATCH WEEKEND TV:11PM-1AM	228
12335	KEG WAICH WEEKEND IV:1AM-6AM	229
T260	I DUN'I REGULARLI MAICH MEEKEND IV MATCH TV PROGISOLID GOLD	230
T241	WATCH TV PROG:SOUL TRAIN	232
T242	WATCH TV PROG: AMERICAN BANDSTAND	233
T243	WATCH TV PROG: DANCE FEVER	234
T244	WATCH TV PROG:MOVIES ON NETWORK TV	235
T245	WATCH TV PROG:LATE NIGHT PROGRAMS	236
1246	WATCH IV PRUGENIGHTLY NETWORK NEWS	237
124/	WATCH IV PRUGELULAL NEWS	238
T240	WATCH IV PROGEDER BOULING	239
T250	WATCH TV PROGENEL EDOTBALL WEEKEND GAMES	241
T251	WATCH TV PROG:NEL FOOTBALL MONDAY GAMES	242
T252	WATCH TV PROG:NFL PLAYOFFS	243
T253	WATCH TV PROG:SUPERBOWL	244
T254	WATCH TV PROG:USFL FOOTBALL WEEKEND GAMS	245
1255	WATCH IV PRUG:USFL FOOTBALL MONDAY GAMES	246
T257	WATCH TV PROG:COLLEGE FOOTBALL REG SEASN	247
T258	WATCH TV PROG:MUR LEAG BASEBALL REG SEAS	249
T259	WATCH TV PROG: MJR LEAG BASEBALL PLAYOFFS	250
T260	WATCH TV PROG:WORLD SERIES	251
T261	WATCH TV PROG:NBA BASKETBALL	252
1262	WATCH TV PROG:COLLEGE BASKETBALL	253
1203	WAICH IV PRUGENHL HUCKEY	254
T265	WATCH IV PROGECAP PACES	255
T266	WATCH TV PROG:GOLF TOURNAMENTS	257
T267	WATCH TV PROG: TENNIS TOURNAMENTS	258
T268	WATCH TV PROG:WKEND SPORTS SH/WIDE WORLD	259
T276	TIME ZONE YOU LIVED IN	260
12/7	EFFECT OF F-T CIVIL JOB OFFER AT SHIPING	261
12/95 T279W	WORK STATUS WHEN CONTRACTED	262
T280S	SCHOOL STATUS IF NOT FNITSTED	265
T280W	WORK STATUS IF NOT ENLISTED	265
T 36 1 A	HELP W/ JOB DEC: FATHER	266
T361B .	HELP W/ JOB DEC: MOTHER	267
T361C	HELP W/ JOB DEC: BROTHERS/SISTERS	268
1 36 1 D T 7 4 F	HELP W/ JOB DEC:FRIENDS	269
1 JOIE T361E	HELP W/ JUD DEC:GIKL/DUTEKIEND, SPUUSE HELP W/ IOR DEC:TEACHEP(S)	274
IJUIT	HELI AZ JUD DECHEACHER(3)	611

R KING DUNK

### CODEBOOK INDEX FOR THE SUMMER 1984 ARI Survey of Usar & Arng Survey Respondents

ł

10 10

VARIABLE NAME	LABEL HELP W. JOB DEC: SCHOOL COUNSELOR HELP W. JOB DEC: MILITARY RECRUITERS HELP W. JOB DEC: NO ONE BUT MYSELF SEEK CAREER INFO:FATHER SEEK CAREER INFO:FRIENDS SEEK CAREER INFO:FRIENDS SEEK CAREER INFO:FRIENDS SEEK CAREER INFO:FRIENDS SEEK CAREER INFO:SCHOOL COUNSELOR SEEK CAREER INFO:SCHOOL COUNSELOR SEEK CAREER INFO:SCHOOL COUNSELOR SEEK CAREER INFO:NO ONE BUT MYSELF LIKE TO PLEASE:FATHER IKE TO PLEASE:FATHER IKE TO PLEASE:FRIENDS LIKE TO PLEASE:FRIENDS LIKE TO PLEASE:FRIENDS LIKE TO PLEASE:SCHOOL COUNSELOR IKE TO PLEASE:SCHOOL COUNSELOR SEEK CAREER INFO:STHERS SEEK CAREER INFO:STHERS SEEK CAREER INFO:STHERS SEEK CAREER INFO:STHERS LIKE TO PLEASE:FRIENDS LIKE TO PLEASE:FRIENDS LIKE TO PLEASE:SCHOOL COUNSELOR IKE TO PLEASE:SCHOOL COUNSELOR SEEK CAREER INFO:STHERS IKE TO PLEASE:SCHOOL COUNSELOR IKE TO PLEASE:SCHOOL COUNSELOR SEEK CAREER INFO:STHERS IKE TO PLEASE:SCHOOL COUNSELOR SEEK CAREER INFO:STHERS IKE TO PLEASE:SCHOOL COUNSELOR IKE TO PLEASE:SCHORS IMFORT JOB FACTS:SISTERS IKE TO PLEASE:STHERS IKE TO PLEASE:STHERS IKE TO PLEASE:SCHORS IMFORT JOB FACTS:SISTERS IKE TO PLEASE:SCHORS IMFORT JOB FACTS:FROMDTION OPPORTUNITIES IMFORT JOB FACTS:FROMOTION OF JOB IMFORT JOB FACTS:FROMOTION OF JOB IMFORT JOB FACTS:FROMENT OF MORK TYPE MOST IMFORT JOB FACTS:FROMOTION OF MORK TYPE MOST IMFORT JOB FACTS:FROMENT OF MORK TYPE MOST IMFORT JOB FACTS:FROMENT RAVEL TIME FOR DRILL RANSPORTATION TYPE OR DRILL PLANS TO TRANSFER TO REGULAR ACTIVE DUTY FONS SON JOBJUNIT CHOSEN:NOT FOR UNIT BONUS FOR JOBJUNIT CHOSEN:NOT FOR UNIT BONUS FOR JOBJUNIT CHOSEN:NOT FOR UNIT DOJUNIT BONUS:YES, FOR THE JOB JOBJUNIT BONUS:YES, FOR THE JOB JOBJUNIT BONUS:YES, FOR THE JOB JOBJUNIT BONUS:YES, FOR	PAGE
T361G	HELP W/ JOB DEC: SCHOOL COUNSELOR	272
T361H	HELP W/ JOB DEC: MILITARY RECRUITERS	273
T361I	HELP W/ JOB DEC: OTHERS	274
T361J	HELP W/ JOB DEC:NO ONE BUT MYSELF	275
T 36 2 A	SEEK CAREER INFO:FATHER	276
T 362B	SEEK CAREER INFU:MUIHER	2//
T362C	SEEK CAREER INFU: BRUIMERS/SISIERS	278
T362D	SEEK CAREER INFU:FRIENDS	2/9
T362E T362F	SEEK CAREER INFO-GIRL/DUTFRIEND, SPUUSE	200
T 362G	SEEN CAREER INFO-TEACHER(S) SEEN CAREER INFO-SCHOOL COUNSELOP	201
T362H	SEEK CAREER INFO:SCHOOL COUNSELOR	283
T362I	SEEK CAREER INFO:OTHERS	284
T362J	SEEK CAREER INFO:NO ONE BUT MYSELF	285
T363A	LIKE TO PLEASE FATHER	286
T 36 3 B	LIKE TO PLEASE: MOTHER	287
T 36 3C	LIKE TO PLEASE: BROTHERS/SISTERS	288
T 36 3 D	LIKE TO PLEASE:FRIENDS	289
T363E	LIKE TO PLEASE:GIRL/BOYFRIEND, SPOUSE	290
T363F	LIKE TO PLEASE: TEACHER(S)	291
T 36 3G	LIKE TO PLEASE: SCHOOL COUNSELOR	292
T 36 3H	LIKE TO PLEASE: MILITARY RECRUITERS	293
T363I	LIKE TO PLEASE: OTHERS	294
T363J	LIKE TO PLEASE: NU UNE BUT MYSELF	295
T364A	IMPURI JUB FACIS:DIFFICULIT UF JUB	296
T 36 4 B T 36 4 C	IMPURI JUD FALISFEUPLE WURKING WITH	297
T364D	INFORT JUD FACTS DUSSES CHARACTERISTICS	270
T364E	IMPORT ION FACTS: WORKING CONDITIONS	300
T364F	IMPORT JOB FACTS: PROMOTION OPPORTUNITIES	301
T 36 4G	IMPORT JOB FACTS: FRIENDS OPINION OF JOB	302
T364H	IMPORT JOB FACTS: PARENTS OPINION OF JOB	303
T364I	IMPORT JOB FACTS: HEALTH/RETIRE BENEFITS	304
T364J	IMPORT JOB FACTS: ENJOYMENT OF WORK TYPE	305
T 3 6 5	MOST IMPORT JOB FACT KNOWN BEFORE TAKING	306
T370	EMPLOYER'S REACTION TO YOU ENLISTING	307
U219	ARMY COMPONENT	308
U220	TRAVEL MILES FOR DRILL	309
U221	TRAVEL TIME FUR DRILL	310
U222 U223	IRANSPURIATION THE FUR DRILL	212
U224	FEFECT OF POTC STMILLTANEOUS MEMBERSHIP	312
U225	FFFECT OF SPITT TRAINING	314
U226	PLANS AFTER THIS ENLISTMENT	315
U228A	BONUS FOR JOB/UNIT CHOSEN: DIDN'T QUALIFY	316
U228B	BONUS FOR JOB/UNIT CHOSEN:NOT FOR UNIT	317
U228C	JOB/UNIT BONUS:NONE FOR JOB I SELECTED	318
U228D	JOB/UNIT BONUS:DIDN'T KNOW OF ANY BONUS	319
U228E	JOB/UNIT BONUS:YES, FOR THE UNIT	320
U228F	JOB/UNIT BONUS:YES, FOR THE JOB	321
U228G	JUB/UNIT BONUS: DON'T KNOW IF I GET ONE	322
U229A	ED ASST/LOAN REPAY:NO, DID NOT QUALIFY	523
U229B	ED ASSI/LUAN REPAY:NU, ALKEADY GOT BONUS	524
U229C	ED ASSI/LUAN KEPATIDIN'I KNUW UP IMEM	325
U229D U229E	ED ASSIZIOAN KEPATITES ED ASSI PRUUKAM Ed Assizioan dedayives ioan dedav deoodm	320 ' 327
VZZ7E	LU AJJI/LUAN KEFATITEJ LUAN KEFAT PRUURM	JEI

### CODEBOOK INDEX FOR THE SUMMER 1984 ARI SURVEY OF USAR & ARNG SURVEY RESPONDENTS

VARIABLE NAME	LABEL ED ASST/LOAN REPAY:I DON'T KNOW EFFECT OF NO INCENTIVE CASH BONUS AMOUNT IMPORT OF BEING AT HOME IMPORT OF TRAINING - BETTER JOB IMPORT OF TRAINING - START NEW CAREER IMPORT OF TRAINING - START NEW CAREER IMPORT OF NOT QUALIFYING FOR ACTIVE DUTY REASON FOR ENLISTING IN UNIT ZIP BEFORE ENLIST: FRONT OF ANSWER SHEET ZIP BEFORE ENLIST: JON'T KNOW AFFECT BY EMPLOYER # OF WEEKS LOXING FOR WORK # OF WEEKS WORKING IN THE PAST YEAR ZIPCODE OF HOUSE DURING TEENS REC'D UNREQUESTED INFO FROM:OUT OF RANGE RESPOND TO CALL:OUT OF RANGE RESPOND TO REACT CARD:OUT OF RANGE REG LISTEN TO WEEKDAY RADID:OUT OF RANGE REG LISTEN TO WEEKDAY TV:OUT OF RANGE REGULARLY WATCH WEEKEND TV:OUT OF RANGE REGULARLY WATCH WEEKEND TV:OUT OF RANGE REGULARLY WATCH REPLY CONSISTENCY CHECK NON-RESPONSE TO ARMY AD CONSISTENCY CHECK RECV'D STAL LETTER AS REPLY TO AD CHECK RECV'D STAL LETTER AS REPLY TO AD CHECK RECV'D SERVICE BKLET AS REPLY TO AD CHECK RECV'D DESTER AS REPLY TO AD CHECK RECV'D BUMPER STKR AS REPLY TO AD CHECK RECV'D DESTER AS REPLY TO AD CHECK RECV'D BUMPER STKR AS REP	PAGE
U229F	ED ASST/LOAN REPAY:I DON'T KNOW	328
U230	EFFECT OF NO INCENTIVE	329
U231	CASH BONUS AMOUNT	330
U232	IMPORT OF BEING AT HOME	331
U233	IMPORT OF TRAINING - BETTER JOB	332
U234	IMPORT OF TRAINING - PROMOT/SAL INCREASE	333
0235	IMPORT OF TRAINING - START NEW CAREER	334
0236	IMPORT OF NU OPENINGS IN ACTIVE DUTY	335
023/	IMPURI UF NUI QUALIFTING FUR ACTIVE DULY	336
12628	READUN FUR ENLISIING IN UNII 710 Beende Enlist-Edont of Anglied Sheet	33/
11242B	ZIF DEFORE ENLIST FROM OF ANSWER SHEET	220
112420	ZIP REFORE ENLIST TO NIT KNOW	339
U318	AFFECT BY EMPLOYER	340
WKSLOOK	# OF WEEKS LOOKING FOR WORK	342-343
WKSWORK	# OF WEEKS WORKING IN THE PAST YEAR	344-345
ZIP	ZIPCODE OF HOUSE DURING TEENS	346
L1_T051	REC'D UNREQUESTED INFO FROM:OUT OF RANGE	347
L1_T115	RESPOND TO ARMY AD: OUT OF RANGE	348
L1_T116	RESPOND TO REACT CARD:OUT OF RANGE	349
	RESPOND TO CALL: OUT OF RANGE	350
	USED/VALUED:UUI OF RANGE	351
	AIDED ENLISIMENT DECISION:UUT OF RANGE	352
LI_1441 11 T222	REG LISTEN TO WEEKDAT KADIU-UUT UF KANGE Deg itsten to weekend padto-out of pange	333
	INRZUNIT RONUS: OUT OF PANCE	334
11 1229	FD ASST/LOAN REPAY: OUT OF RANGE	356
L1 T232	REGULARLY WATCH WEEKDAY TV: OUT OF RANGE	357
L1 T233	REGULARLY WATCH WEEKEND TV: OUT OF RANGE	358
L1_U242	ZIP BEFORE ENLIST: OUT OF RANGE	359
L2_HSED	HIGH SCHOOL/COLLEGE CONSISTENCY CHECK	360
L2_WEEKS	WKSWORK/WKSLOOK CONSISTENCY CHECK	361
LZA_T115	SENT CARD/RECV'D REPLY CONSISTENCY CHECK	362
	TULL CALL/CONTACT RCTR CONSISTENCY CHECK	363
	NUN-KESPUNSE IU ARMY AD CUNSISIENI CHECK	364
	NO WORK EOR RAY PRIOR TO ARMY CHECK	303
	RCTR/COUNSELOR INFO AROUT LOB CHECK	367
	RECVID STA LETTER AS REPLY TO AD CHECK	368
L2B T118	RECV'D GIFT AS REPLY TO AD CHECK	369
L2C_T118	RECV'D POSTER AS REPLY TO AD CHECK	370
L2D_T118	RECV'D SERVICE BKLET AS REPLY TO AD CHK	371
L2E_T118	RECV'D ACF BOOKLET AS REPLY TO AD CHECK	372
L2F_T118	RECV'D BUMPER STKR AS REPLY TO AD CHECK	373
	RECVID BUUKCUVERS AS REPLY TO AD CHECK	3/4
128 T110	ARMI SERVICE BRLEI HELPED DECISION CHECK	3/3
	PECETVER CASH BONNS CONSISTENCY CHECK	370
128 0231	DID NOT RECEIVE CASH BONUS CHECK	378
L2 T221	NON-REGULAR WEEKDAY RADIO LISTENER CHECK	379
L2_T222	NON-REGULAR WEEKEND RADIO LISTENER CHECK	380
RWKSLOOK	RECODED - WKS NOT WORKING,BUT LOOKING	381
RWKSWORK	RECODED - WKS WORKING DURING PAST YEAR	382
RBRIGADE	RECODED - ZIP COLLAPSED INTO BRIGADE	383
	NUMBER OF ITEMS CHECKED 10518 - T051I	584
CNI_IIIU	NUMBER OF TIEMS CHECKED IIIUA - IIIUI	202

ANX XMENTRA AND ANALYSIS AND

### CODEBOOK INDEX FOR THE SUMMER 1984 ARI Survey of USAR & Arng Survey Respondents

VARIABLE NAME

Second and

LABEL

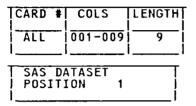
PAGE

CNT T111	NUMBER OF ITEMS CHECKED TILLA - TILLE	386
	NUMBER OF ITEMS CHECKED TI12A - T112I	300
	NUMBER OF ITEMS CHECKED TITZA - TITZI	299
	NUMBER OF ITEMS CHECKED TITSA - TITSI Number of Items Checked Titsa - Titat	300
	NUMBER OF TIEMS CHECKED TITAA - TITAT	389
CN1_1115	NUMBER OF ITEMS CHECKED TITSA - TITSC	390
CNT_T116	NUMBER OF ITEMS CHECKED T116C - T116I	391
CNT_T117	NUMBER OF ITEMS CHECKED T117C - T117I	392
CNT_T118	NUMBER OF ITEMS CHECKED T118B - T118H	393
CNTT119	NUMBER OF ITEMS CHECKED T119B - T11	394
CNT_T157	NUMBER OF ITEMS CHECKED T1578 - T15;	395
CNT_T176	NUMBER OF ITEMS CHECKED T176A - T176T	396
CNT_T198	NUMBER OF ITEMS CHECKED T1984 - T1981	397
CNT_T221	NUMBER OF ITEMS CHECKED T221A - T221E	308
CNT T222	NUMBER OF ITEMS CHECKED T222A - T222E	300
CNT T232	NUMBER OF ITENS CHECKED T222A - T222E	600
CNT T232	NUMBER OF ITEMS CHECKED 1232A - 1232F	400
	NUMBER OF ITEMS CHECKED 1255A - 1255F	401
	NUMBER OF TIEMS CHECKED IS61A - IS611	402
CN1_1362	NUMBER OF TIEMS CHECKED 1362A - 13621	403
CN1_1363	NUMBER OF TIEMS CHECKED 1363A - 13631	404
CNT_T364	NUMBER OF ITEMS CHECKED T364A - T364J	405
CNT_U228	NUMBER OF ITEMS CHECKED U228A - U228G	406
CNT_U229	NUMBER OF ITEMS CHECKED U229A - U229E	407
CNT_U242	NUMBER OF ITEMS CHECKED U242A - U242B	408
MISSDOT	NUMBER OF 'NO RESPONSE' RESPONSES	409-412
MISSA	NUM OF 'MULT RESPONSE ERROR' RESPONSES	413
MISSB	NUMBER OF 'OUT OF RANGE' RESPONSES	414-415
MISSLOG	NUMBER OF FAILED LOGIC CHECKS	416
MISSTOT	NUM MISSING VALUES + FAILED LOGIC CHKS	417-420
COMP	COMPONENT SIGNED UP FOR	421
PRMILSER	PRIOR MILITARY SERVICE	422
SEX	SEX AS REPORTED ON MEPRSZREQUEST	423
POPGRP	POPULATION GROUP	424
MARST	MARITAL STATUS	425
FDLEV	EDUCATION CERTIFICATION	426
AGFATACC	AGE AT TIME OF ACCESSION	427
RN	RATTALION	428-420
PTPGM	RESERVE INCENTIVE PROGRAM	630
FTYPE	FNLISTMENT TYPE	631
MCAT	MENTAL CATEGORY (ENLISTMENT RECORD)	632
MCATRO	MENTAL CATEGORY (1080 YOUTH NORMS)	432
MCATGO	MENTAL CATEGORY (1980 TOUTH NORMS)	433
	CROSSING VARIARIE-CENDER	434
	CRUSSING VARIABLE-GENDER Y-ING VARIABLE-GENDER	435
XEDLEVZ	X-ING VARGHIGHEST EDUCATION ARZING	430
	X~ING VAR:AFQI (ENLISIMENI RECURD)	437
	X-ING VAR:AFUI(1985 KENUKM/'80 TIM NUKM)	438
XRMLA 144	X-ING VAR:AFUT (WWII NURM)	439
XPUPGRP	X-ING VAR:EIMNIC GROUP	440
XUPUPGKP	ATING VARISELF-REPURTED ETHNIC GROUP	441
XMAKSI	X-ING VAR:MARITAL STATUS	44Z
XKEGIUN	X-ING VAR:REGION (RECRUITING BRIGADES)	443
XKUKUKB	X-ING VAR:RURAL/URBAN	444
XPRUG	X-ING VAR: SI/SMP PRUGRAM PARTICIPATION	445
XINCENT	X-ING VAR: INCEN MALE 1-3B HSST/HSDG/POST	446
XTIMEZON	X-ING VAR:TIME ZONE	447
XAGEACC	NUMBER OF ITEMS CHECKED T111A - T111I NUMBER OF ITEMS CHECKED T112A - T112I NUMBER OF ITEMS CHECKED T113A - T113I NUMBER OF ITEMS CHECKED T114A - T114I NUMBER OF ITEMS CHECKED T115A - T115C NUMBER OF ITEMS CHECKED T115C - T116I NUMBER OF ITEMS CHECKED T117C - T117I NUMBER OF ITEMS CHECKED T117B - T117' NUMBER OF ITEMS CHECKED T17BB - T118H NUMBER OF ITEMS CHECKED T17FB - T15', NUMBER OF ITEMS CHECKED T176A - T176I NUMBER OF ITEMS CHECKED T221A - T221E NUMBER OF ITEMS CHECKED T224A - T222E NUMBER OF ITEMS CHECKED T23A - T232F NUMBER OF ITEMS CHECKED T36AA - T363I NUMBER OF ITEMS CHECKED T36AA - T363I NUMBER OF ITEMS CHECKED T364A - T363I NUMBER OF ITEMS CHECKED T364A - T364J NUMBER OF ITEMS CHECKED U228A - U228E NUMBER OF ITEMS CHECKED U228A - U229E NUMBER OF ITEMS CHECKED T100 ACCESSION BATTALION RESERVE INCENTIVE PROGRAM ENLISTMENT TYPE MENTAL CATEGORY (WWI NORMS) CROSSING VARIABLE-GENDER X-ING VAR: AFQT (1985 RENORM'80 YTH NORM)	448

The data presented on the following pages summarize the attitudes of the Army recruits who responded in this research effort. They do not necessarily represent the actual percentages that would have been obtained had the entire population of new Army recruits been surveyed during the survey quarters of interest or across the entire fiscal year.

ID - SOCIAL SECURITY NUMBER

RAW DATA



VALUE RANGES: 000000001-059999999.

ALL RESPONDENTS' SOCIAL SECURITY NUMBERS WERE SET TO A MISSING VALUE CODE (.U) TO PRESERVE CONFIDENTIALITY ON THE PUBLIC USE DATA TAPES.

STATION - RECEPTION STATION WHERE SURVEY WAS ADMINISTERED

### RAW DATA

CARD	#	COLS	1	LENGTH
01	_	012-01	3	2
			_ ' 	·'
PUSI			۲	

FREQ	PERCENT	VALUE	MEANING
51	1.2		NO RESPONSE
1	0.0	A B	MULTIPLE RESPONSE ERROR OUT OF RANGE
107	2.5	1	FORT DIX
783 372	18.2     8.6	2 3	FORT LEONARD WOOD FORT SILL
64	1.5	4	FORT BLISS
983 392	22.8	5	FORT JACKSON Fort Mcclellan
734	17.0	7	FORT KNOX
823	19.1	8	FORT BENNING
4311	100.0	TOTALS	

FORM - SURVEY FORM

Ľ

RAW DATA

CARD #	COLS	LENGTH
	014-015	2
SAS DA		

FREQ	PERCENT	VALUE	MEANING
4311	100.0		FORM D
4311	100.0	TOTALS	

INTRAN - INTRAN PROCESS ID

### RAW DATA

CARD #	COLS	LENGTH
	016-021	<u> </u>
SAS DA		··

THIS VARIABLE REPRESENTS THE ID ASSIGNED TO SURVEY CASES BY THE OPTICAL SCANNING COMPANY, INTRAN.

VALUE RANGES: 010000-090000.

### SDAY - DAY OF INTERVIEW

X

### RAW DATA

Ţ	LENGTH	COLS	) #	CARD
-	2	022-023		01
_  _		· ·	İ	l
				SAS   POSI
		ATASET ION 5		

FREQ	PERCENT	VALUE	MEANING
14	0.3	B	OUT OF RANGE
17	0.4	1	
97	2.3	2	2
62	1.4	2 3	2 3
72	1.7	5	6
129	3.0	6 7	7
167	3.9	2 2	
158	3.7	8 9	8
	5.7	10	
217			
55	1.3	11	
38	0.9	12	12
58	1.3	13	13
34	0.8	14	14
190	4.4	15	15
87	2.0	16	16
196	4.5	17	17
144	3.3	18	18
194	4.5	19	19
179	4.2	20	20
37	0.9	21	21
42	1.0	22	22
83	1.9	23	23
113	2.6	24	24
459	10.6	25	25
423	9.8	26	26
	1		İ

(CONTINUED)

### SDAY - DAY OF INTERVIEW

FREQ	PERCENT	VALUE	MEANING
488 340 130 12 76	11.3 7.9 3.0 0.3 1.8	27 28 29 30 31	27 28 29 30 31
4311	100.0	TOTALS	

N	Á	В	С	D
R	A001B	A001B	A001B	A001B
	· ·			··
	E	G	н	
Į P	BOOIC	BOOIC	BOOIC	
S	l	·		

1982	1983
YES	YES

4 - 006

### SMO - MONTH OF INTERVIEW

### RAW DATA

CARD #	COLS	LENGTH
01	024-025	2
SAS DA	ATASET ION 6	۱۱ ۲

FREQ	PERCENT	VALUE	MEANING
22	0.5		NO RESPONSE
8 2149	0.2 49.8	B 6	OUT OF RANGE Jun
1254 878	29.1	7	JUL AUG
4311	100.0	TOTALS	

N	A	В	C	D
	A001A	A001A	A001A	A001A
Ţ M	E	G	I H	Ţ
E   P   S	B001B	BOO1B	B001B	-

1982	1983	-
YES	YES	

4 - 007

# SYEAR - YEAR OF INTERVIEW

# RAW DATA

CARD	#	COLS	LENGTH
01	-	026-027	2
			' <u> </u>

POSITION 7

FREQ	PERCENT	VALUE	MEANING
4311	100.0	84	1984
4311	100.0	TOTALS	

N	A	В	С	D
R	A001C	A001C	A001C	A001C
M	E	G	н	
	BOOIA	BOOIA	BOOIA	

1982	1983	T
YES	YES	

RSEX - SEX: ARE YOU MALE OR FEMALE?

# RAW DATA

CARD #	COLS	LENGTH
01	028-029	2
		··
POSIT		

FREQ	PERCENT	VALUE	MEANING
79 3808 424	1.8 88.3 9.8	i 2	NO RESPONSE MALE FEMALE
4311	100.0	TOTALS	

N	A	В	С	D
R	A009	A009	A009	A009
T	·	·	·	r
I M	<u>с</u>	G	n	
P   S	Q159	Q130	Q130	

1982	1983	Ţ
YES	YES	Ì

بر المراجع المراجع المراجع المراجع المراجع المراجع المراجع المراجع المراجع المراجع المراجع المراجع المراجع الم

ETHNIC - ETHNIC GROUP: DO YOU CONSIDER YOURSELF TO BE...

## RAW DATA

CARD #	COLS	LENGTH
01	030-031	2
SAS DA		

FREQ	PERCENT	VALUE	MEANING
52 2945 893 267 59 93 4311	1.2 0.0 68.3 20.7 6.2 1.4 2.2	A 1 2 3 4 5 TOTALS	NO RESPONSE MULTIPLE RESPONSE ERROR WHITE NOT HISPANIC BLACK NOT HISPANIC HISPANIC ASIAN OTHER

	A	В	С	D
I R	A006	A006	A006	A006
1.3	J	· ·	·	ا <u></u> ا
M	E	G	Н	
	Q168	Q139	Q139	
I S		l!		

1982	1983	Γ
YES	YES	

NO RESPONSE MULTIPLE RESPONSE ERROR

NONE 1 YEAR OR LESS OF COLLEGE 2-3 YEARS OF COLLEGE ASSOCIATES DEGREE BA OR BS PROFESSIONAL/MS/MA/PHD

COLLED - WHAT IS YOUR POST-HIGH-SCHOOL EDUCATION?

2

PERCENT| VALUE | MEANING

A

5 6

RAW DATA CARD # COLS LENGTH 032-033

10

3.7

0.1

5.8 0.9 1.0

0.1

100.0 | TOTALS

77.6

01

FREQ

160

464 249

38 44 5

4311

6 3345

SAS DATASET POSITION

A	В	С	D
A007	A007	A007	A007
·		·	rr
E	G	I H	
Q167	Q138	Q138	
	Е	E G	II E G H

1982	1983	-
YES	YES	

4 - 011

TO CHECK FOR INCONSISTENCIES IN DATA, SEE THE FOLLOWING: L2\_HSED

HSED - WHAT IS YOUR HIGH SCHOOL EDUCATION?

# RAW DATA

CARD	#	COLS	LENGTH
01		034-035	2
SAS	 D/		·'

POSITION	11
I	

FREQ	PERCENT	VALUE	MEANING
43 4 2452 252	1.0 0.1 56.9 5.8	A 1 2	NO RESPONSE MULTIPLE RESPONSE ERROR HIGH SCHOOL DIPLOMA GED
1560	36.2	3	NEITHER OF THESE
4311	100.0	TOTALS	

TO CHECK FOR INCONSISTENCIES IN DATA, SEE THE FOLLOWING: L2\_HSED

	A	В	С	D
N   R   S	A008	A008	A008	A008
M	E	G	н	Γ
E P S	Q162	Q133	Q133	

1983
YES

HSYEAR - WHAT YEAR DID YOU LAST ATTEND HIGH SCHOOL?

# RAW DATA

CARD	#	COLS	LENGTH
01	-	036-037	2
SAS POSI		TASET ION 12	··

FREQ	PERCENT	VALUE	MEANING
337	7.8	— <u> </u>	NO RESPONSE
259	6.0	B	OUT OF RANGE
11	0.3	70	70
6	0.1	71	71
8	0.2	72	72
17	0.4	73	73
12	0.3	74	74
23	0.5	75	75
24	0.6	76	76
38	0.9	77	77
55	1.3	78	78
76	1.8	79	79
129	3.0	80	80
162	3.8	81	81
254	5.9	82	82
485	11.3	83	83
2415	56.0	84	84
	l		
4311	100.0	TOTALS	

N R S	A A005	B 	C A005	D A005
M E P S	E Q163	G Q134	H Q1-4	

1982	1983	
YES	YES	

TVSHOW - NAME OF YOUR FAVORITE EVENING (PRIME TIME) TV PROGRAM.

RAW DATA

ICARD	# COLS	LENGTH
01	038-046	9
	DATASET TION 13	···

THIS IS A CONTINUOUS VARIABLE. RESPONSE CATEGORIES ARE TOO NUMEROUS FOR FREQUENCY REPORTING.

N R S	A A010	B A010	C A010	D A010
M E P S	E	<u> </u>	H	

1982	1983
NA	

B178 - WHAT WOULD YOU SAY IS THE TOTAL YEARLY INCOME OF YOUR PARENTS OR GUARDIANS AND ALL FAMILY MEMBERS WHO LIVE WITH THEM, BEFORE TAXES AND OTHER DEDUCTIONS? DO NOT INCLUDE YOUR INCOME. GIVE YOUR BEST ESTIMATE.

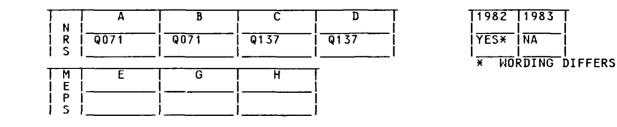
RAW	DATA
-----	------

1	CARD	#	COLS	LENGTH
	01		047-048	2
-	SAS	D	TASET	· <u> </u>

POSI	TION	14	
1			
			-

مرجعه والمواجع والموجع والموجع والموجع والموجع والموجع

FREQ	PERCENT	VALUE	MEANING
797	18.5		NO RESPONSE
23	0.5	A	MULTIPLE RESPONSE ERROR
10	0.2	B	OUT OF RANGE
287	6.7		LESS THAN \$2,599 A YEAR (LESS THAN \$50 A WEEK)
290	6.7	2	\$2,600-\$5,199 A YEAR (ABOUT \$50-\$99 A WEEK)
482	11.2	3	\$5,200-\$10,399 A YEAR (ABOUT \$100-\$199 A WEEK)
494	11.5	4	\$10,400-\$15,599 A YEAR (ABOUT \$200-\$299 A WEEK)
422	9.8	5	\$15,600-\$20,799 A YEAR (ABOUT \$300-\$399 A WEEK)
401	9.3	6	\$20,800-\$25,999 A YEAR (ABOUT \$400-\$499 A WEEK)
364	8.4	7	\$26,000-\$31,199 A YEAR (ABOUT \$500-\$599 A WEEK)
741	17.2	8	\$31,200 OR MORE A YEAR (ABOUT \$600 A WEEK OR
			MORE)
		1	
4311	100.0	TOTALS	



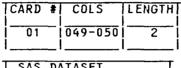
4 - 015

1.1

۰.

T001 - BASED ON WHAT YOU KNOW NOW, HOW SATISFIED DO YOU THINK YOU WILL BE WITH ARMY LIFE?

## RAW DATA



SAS DATASET POSITION 15

FREQ	PERCENT	VALUE	MEANING
544 9 10 925 804 907 743 240 55 74	12.6 0.2 0.2 21.5 18.6 21.0 17.2 5.6 1.3 1.7	· A B 1 2 1 2 3 4 5 6 7 7 1	NO RESPONSE MULTIPLE RESPONSE ERROR OUT OF RANGE VERY SATISFIED SATISFIED SOMEWHAT SATISFIED NEITHER SATISFIED NOR DISSATISFIED SOMEWHAT DISSATISFIED DISSATISFIED VERY DISSATISFIED
4311	100.0	TOTALS	

N	A	В	С	D
	Q001	Q001	Q001	Q001
	·	1	·	۱۱
I M	E	I G		
P   S	E001	E001	E001	

1982	1983	
YES	YES	

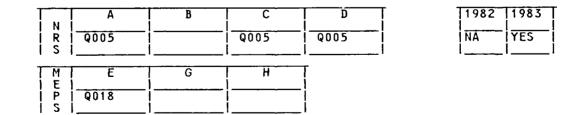
T010 - PLEASE USE THE FOLLOWING SCALE TO DESCRIBE HOW IMPORTANT EACH OF THE FOLLOWING WAS IN YOUR DECISION TO TALK TO AN ARMY RECRUITER: INFORMATION IN AN ARMY AD ON THE RADIO.

RA	M	DA	Т	Α

56665

CARD #	COLS	LENGTH
	051-052	2
SAS DA		· ·

320.7.NO RESPONSE40.1AMULTIPLE RESPONSE ERROR611.4BOUT OF RANGE170739.61NOT APPLICABLE; EVENT DID NOT OCCUR126729.42NOT AT ALL IMPORTANT92021.33SOMEWHAT IMPORTANT2245.24VERY IMPORTANT	FREQ	PERCENT	VALUE	MEANING
4311 100.0 TOTALS	4 61 1707 1267 920	0.1 1.4 39.6 29.4 21.3 5.2 2.2	B 1 2 3 4 5	MULTIPLE RESPONSE ERROR DUT OF RANGE NOT APPLICABLE; EVENT DID NOT OCCUR NOT AT ALL IMPORTANT SOMEWHAT IMPORTANT VERY IMPORTANT I WOULD NOT HAVE TALKED TO AN ARMY RECRUITER



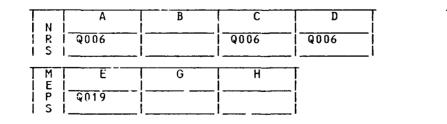
T011 - PLEASE USE THE FOLLOWING SCALE TO DESCRIBE HOW IMPORTANT EACH OF THE FOLLOWING WAS IN YOUR DECISION TO TALK TO AN ARMY RECRUITER: INFORMATION IN AN ARMY AD ON TV.

RAW DATA

CARD	#	COLS	LENGTH
01	_	053-054	2
			··

POSITION 17

FREQ	PERCENT	VALUE	MEANING
28 i2 49 1416 1161 1128 403 114	0.6 0.3 1.1 32.8 26.9 26.2 9.3 2.6	A B 1 2 3 4 5	NO RESPONSE MULTIPLE RESPONSE ERROR OUT OF RANGE NOT APPLICABLE; EVENT DID NOT OCCUR NOT AT ALL IMPORTANT SOMEWHAT IMPORTANT VERY IMPORTANT I WOULD NOT HAVE TALKED TO AN ARMY RECRUITER EXCEPT FOR THIS REASON
4311	100.0	TOTALS	



1982	1983	Ţ
NA	YES	ł
		i

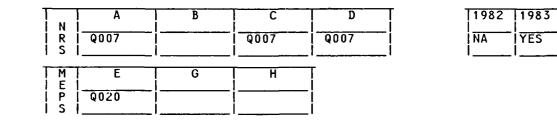
T012 - PLEASE USE THE FOLLOWING SCALE TO DESCRIBE HOW IMPORTANT EACH OF THE FOLLOWING WAS IN YOUR DECISION TO TALK TO AN ARMY RECRUITER: INFORMATION IN AN ARMY AD IN A MAGAZINE.

1	CARD	#	COLS	LENGTH
	01		055-056	2
	SAS		TASET	'' Ţ

POSITION 18

FREQ	PERCENT	VALUE	MEANING

31 0.7 1 . I NO RESPONSE	
31 0.7 J . J NO RESPONSE	
8 0.2 A MULTIPLE RESPONSE ERROR	
63   1.5   B   OUT OF RANGE	
1483   34.4   1   NOT APPLICABLE; EVENT DID NOT OCCUR	
1274 29.6 2 NOT AT ALL IMPORTANT	
1045 24.2 3 SOMEWHAT IMPORTANT	
309 7.2 4 VERY IMPORTANT	
98 2.3 5 I I WOULD NOT HAVE TALKED TO AN ARMY RECRUI	ER
EXCEPT FOR THIS REASON	
4311   100.0   TOTALS	



4 - 019

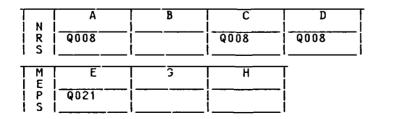
11

T013 - PLEASE USE THE FOLLOWING SCALE TO DESCRIBE HOW IMPORTANT EACH OF THE FOLLOWING WAS IN YOUR DECISION TO TALK TO AN ARMY RECRUITER: INFORMATION POSTED AT SCHOOL.

RAW DATA

CARD #	COLS	LENGTH
01	057-058	2
SAS DA		'' 

FREQ	PERCENT	VALUE	MEANING
29 8 73 1659 1161 783 445 153	0.7 0.2 1.7 38.5 26.9 18.2 10.3 3.5	A B 1 2 3 4 5	NO RESPONSE MULTIPLE RESPONSE ERROR OUT OF RANGE NOT APPLICABLE; EVENT DID NOT OCCUR NOT AT ALL IMPORTANT SOMEWHAT IMPORTANT VERY IMPORTANT I WOULD NOT HAVE TALKED TO AN ARMY RECRUITER EXCEPT FOR THIS REASON
4311	100.0	TOTALS	



1982	1983
NA	YES
i	

4 - 020

٠,

 $(\mathbf{r})$ 

~

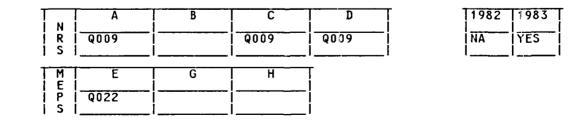
.

T014 - PLEASE USE THE FOLLOWING SCALE TO DESCRIBE HOW IMPORTANT EACH OF THE FOLLOWING WAS IN YOUR DECISION TO TALK TO AN ARMY RECRUITER: INFORMATION I RECEIVED IN THE MAIL AFTER I SENT A CARD OR CALLED A TOLL FREE NUMBER IN RESPONSE TO AN ARMY AD.

#### RAW DATA

CARD #	COLS	LENGTH
01	059-060	2
SAS DA		·

FREQ	PERCENT	VALUE	MEANING
31 8 66 2143 827 583 495 158	0.7 0.2 1.5 49.7 19.2 13.5 11.5 3.7	A B 1 2 3 4 5	NO RESPONSE MULTIPLE RESPONSE ERROR OUT OF RANGE NOT APPLICABLE; EVENT DID NOT OCCUR NOT AT ALL IMPORTANT SOMEWHAT IMPORTANT VERY IMPORTANT I WOULD NOT HAVE TALKED TO AN ARMY RFCRUITER EXCEPT FOR THIS REASON
4311	100.0	TOTALS	



4 - 021

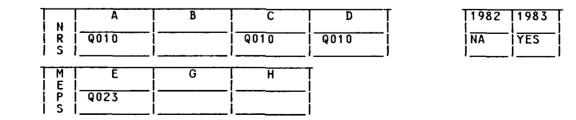
1.56

T015 - PLEASE USE THE FOLLOWING SCALE TO DESCRIBE HOW IMPORTANT EACH OF THE Following was in your decision to talk to an army recruiter: Information I received in the mail from the army (which I had not requested).

KAN DATA	R/	M/	DA	TA
----------	----	----	----	----

Ţ	CARD #	COLS	LENGTH
	01	061-062	2
Ţ	SAS D POSIT	ATASET ION 21	·'

FREQ	PERCENT	VALUE	MEANING
35	0.8	Å	NO RESPONSE MULTIPLE RESPONSE ERROR
57	1.3	В	OUT OF RANGE
2186	50.7	1	NOT APPLICABLE; EVENT DID NOT OCCUR
1084 587	25.1 13.6	2	NOT AT ALL IMPORTANT
243	5.6	34	SOMEWHAT IMPORTANT VERY IMPORTANT
114	2.6	5	I WOULD NOT HAVE TALKED TO AN ARMY RECRUITER
			EXCEPT FOR THIS REASON
4311	100.0	TOTALS	

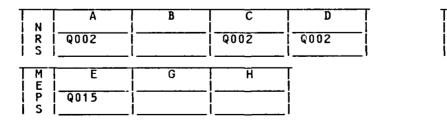


T016 - PLEASE USE THE FOLLOWING SCALE TO DESCRIBE HOW IMPORTANT EACH OF THE FOLLOWING WAS IN YOUR DECISION TO TALK TO AN ARMY RECRUITER: RECRUITER CONTACTED ME AND SOLD ME ON THE IDEA.

RAW DATA
----------

1	CARD	ŧ	COLS	LENGTH
	01	-	063-064	2
]			TASET	'' '
	POSI	[T]	ION 22	

FREQ	PERCENT	VALUE	MEANING
26 13 35 2031 732 708 483 283	0.6 0.3 0.8 47.1 17.0 16.4 11.2 6.6	A B 1 2 3 4 5	NO RESPONSE MULTIPLE RESPONSE ERROR OUT OF RANGE NOT APPLICABLE; EVENT DID NOT OCCUR NOT AT ALL IMPORTANT SOMEWHAT JMPORTANT VERY IMPORTANT I WOULD NOT HAVE TALKED TO AN ARMY RECRUITER EXCEPT FOR THIS REASON
4311	100.0	TOTALS	

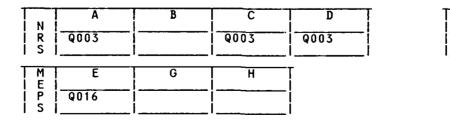


1982	1983	ŗ
NA	YES	
	120	i

T017 - PLEASE USE THE FOLLOWING SCALE TO DESCRIBE HOW IMPORTANT EACH OF THE FOLLOWING WAS IN YOUR DECISION TO TALK TO AN ARMY RECRUITER: WHEN I APPLIED FOR A CIVILIAN JOB THEY SAID I NEEDED MORE EXPERIENCE OR TRAINING.

Ţ	CARD	\$ COLS	LENGTH
	01	 065-066	2
ļ	SAS POSI	TASET ION 23	·

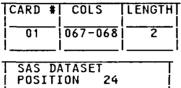
FREQ	PERCENT	VALUE	MEANING
29 64 2613 715 340 456 88	0.7 0.1 1.5 60.6 16.6 7.9 10.6 2.0	A B 1 2 3 4 5	NO RESPONSE MULTIPLE RESPONSE ERROR OUT OF RANGE NOT APPLICABLE; EVENT DID NOT OCCUR NOT AT ALL IMPORTANT SOMEWHAT IMPORTANT VERY IMPORTANT I WOULD NOT HAVE TALKED TO AN ARMY RECRUITER EXCEPT FOR THIS REASON
4311	100.0	TOTALS	



1982	1983	ŗ
NA	YES	

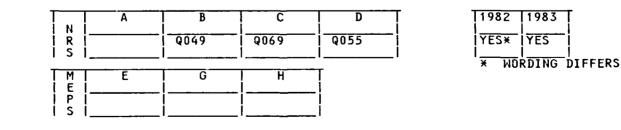
T047 - WHE! YOU DECIDED TO ENLIST HOW SURE WERE YOU ABOUT WHAT PART OF THE ARM, (ACTIVE, RESERVE, NATIONAL GUARD) YOU WANTED TO JOIN?

RAW DATA
----------



24

FREQ	PERCENT	VALUE	MEANING
82 3 81 406 506 1143 2090	1.9 0.1 1.9 9.4 11.7 26.5 48.5	Å B 1 2 3 4	NO RESPONSE MULTIPLE RESPONSE ERROR OUT OF RANGE NOT AT ALL SURE NOT TOO SURE SOMEWHAT SURE VERY SURE
4311	100.0	TOTALS	



4 - 025

T049 - HOW SATISFIED ARE YOU WITH THE INFORMATION THE ARMY GUIDANCE COUNSELOR GAVE YOU ABOUT THE KIND OF WORK YOU WILL BE DOING IN YOUR MILITARY WORK?

RAW DATA

CARD #	COLS	LENGTH				
01	069-070	2				
SAS DATASET POSITION 25						

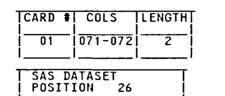
FREQ	PERCENT	VALUE	MEANING
136	3.2		NO RESPONSE MULTIPLE RESPONSE ERROR
39	0.9	В	OUT OF RANGE
231	5.4	1	I DO NOT KNOW WHAT JOB I SIGNED UP FOR
1031	23.9	2	VERY SATISFIED
1110	25.7	3	SOMEWHAT SATISFIED
1089	25.3	4	NEITHER SATISFIED NOR DISSATISFIED
354	8.2	5	SOMEWHAT DISSATISFIED
298	6.9	6	VERY DISSATISFIED
4311	100.0	TOTALS	

TO CHECK FOR INCONSISTENCIES IN DATA, SEE THE FOLLOWING: L2\_T049.

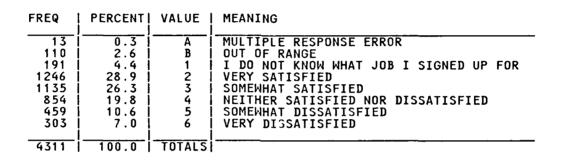
Q071	Q057
'	
Н	Г
Q095	
_	H Q095

1982	1983	Ţ
YESX	YES	-
× WOR	RDING	DIFFERS

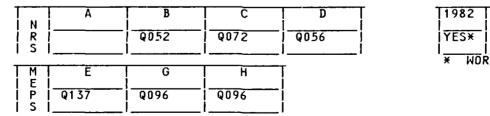
T050 - HOW SATISFIED ARE YOU WITH THE INFORMATION YOUR RECRUITER GAVE YOU ABOUT THE KIND OF WORK YOU WILL BE DOING IN YOUR MILITARY WORK?

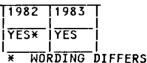


RAW DATA



TO CHECK FOR INCONSISTENCIES IN DATA, SEE THE FOLLOWING: L2\_T049.





DID YOU RECEIVE MILITARY RECRUITING LITERATURE IN THE MAIL WITHOUT ASKING FOR IT? T051A - NO.

#### RAW DATA

CARD #	COLS	LENGTH
01	073-074	2
۱ <u> </u>		۱ <u> </u> ۱

SAS DATASET POSITION 27

FREQ	PERCENT	VALUE	MEANING
83 201 1957 2070	1.9 4.7 45.4 48.0	A 0 1	NO RESPONSE MULTIPLE RESPONSE ERROR NOT CHECKED CHECKED - NO
4311	100.0	TOTALS	

TO CHECK FOR OUT OF RANGE VALUES FOR THIS 'MARK ALL THAT APPLY' VARIABLE L1\_T051.

N R S	A	B	С 	D Q013A
M   E   P   S	E	G	H	ſ

İ

DID YOU RECEIVE MILITARY RECRUITING LITERATURE IN THE MAIL WITHOUT ASKING FOR IT? T051B - AIR FORCE.

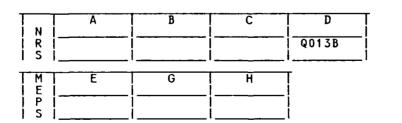
### RAW DATA

CARD	#	COLS	LENGTH
01	-	075-076	2
ــــــــــــــــــــــــــــــــــــــ			۱۱

SAS DATASET POSITION 28

FREQ	PERCENT	VALUE	MEANING
83 3289 939	1.9 76.3 21.8	0 1	NO RESPONSE NOT CHECKED CHECKED - AIR FORCE
4311	100.0	TOTALS	

TO CHECK FOR OUT OF RANGE VALUES FOR THIS 'MARK ALL THAT APPLY' VARIABLE L1\_T051.



1982	1983	ſ
NA	YES	

4 - 029

and the second and the second second

DID YOU RECEIVE MILITARY RECRUITING LITERATURE IN THE MAIL WITHOUT ASKING FOR IT? T051C - ARMY.

## RAW DATA

CARD #	COLS	LENGTH
01	077-078	2
SAS DA		

FREQ	PERCENT	VALUE	MEANING	
83 3238 990	1.9 75.1 23.0	0 1	NO RESPONSE Not checked Checked - Army	_
4311	100.0	TOTALS		

TO CHECK FOR OUT OF RANGE VALUES FOR THIS 'MARK ALL THAT APPLY' VARIABLE L1\_T051.

N R S	A	B	C	D Q013C
M E P S	E	G	Н	

1982	1983	Ţ
NA	YES	
NA		İ

DID YOU RECEIVE MILITARY RECRUITING LITERATURE IN THE MAIL WITHOUT ASKING FOR IT? T051D - MARINE CORPS.

### RAW DATA

CARD #	COLS	LENGTH
01	079-080	2
SAS D POSIT	ATASET ION 30	

FREQ	PERCENT	VALUE	MEANING
83 3420 808	1.9 79.3 18.7	0 1	NO RESPONSE NOT CHECKED CHECKED - MARINE CORPS
4311	100.0	TOTALS	

TO CHECK FOR OUT OF RANGE VALUES FOR THIS 'MARK ALL THAT APPLY' VARIABLE L1\_T051.

	Α	В	С	D
				Q013D
	 E	G	H	Γ
E -				
I S I				

1982	1983
NA	YES

DID YOU RECEIVE MILITARY RECRUITING LITERATURE IN THE MAIL WITHOUT ASKING FOR IT? T051E - NAVY.

#### RAW DATA

CARD	#	COLS	LENGTH	•
01	-	081-082	2	
1 5 4 5		TASET	··	

POSITION 31

FREQ	PERCENT	VALUE	MEANING
83 3588 640	1.9 83.2 14.8	0 1	NO RESPONSE Not checked Checked – Navy
4311	100.0	TOTALS	

TO CHECK FOR OUT OF RANGE VALUES FOR THIS 'MARK ALL THAT APPLY' VARIABLE L1\_T051.

N _	A	B	C	D
R     S  _			 	Q013E
	E	G 	H	

1982	1983	•
NA	YES	

4 - 032

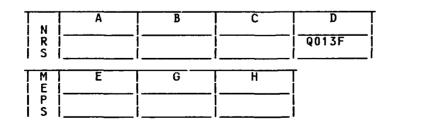
DID YOU RECEIVE MILITARY RECRUITING LITERATURE IN THE MAIL WITHOUT ASKING FOR IT? T051F - ALL SERVICES TOGETHER.

## RAW DATA

CARD	COLS	LENGTH
01	083-084	2
I	_ /	··
POSI	DATASET TION 32	

FREQ	PERCENT	VALUE	MEANING
83 3662 566	1.9 84.9 13.1	0 1	NO RESPONSE Not checked Checked - All Services together
4311	100.0	TOTALS	

TO CHECK FOR OUT OF RANGE VALUES FOR THIS 'MARK ALL THAT APPLY' VARIABLE L1\_T051.



1982	1983	
NA	YES	

DID YOU RECEIVE MILITARY RECRUITING LITERATURE IN THE MAIL WITHOUT ASKING FOR IT? T051G - NATIONAL GUARD.

### RAW DATA

CARD #	COLS	LENGTH
01	085-086	2
l :	l	ا <u></u> ا

SAS DATASET Position 33

FREQ	PERCENT	VALUE	MEANING
83 3762 466	1.9 87.3 10.8	0 1	NO RESPONSE Not Checked Checked – National Guard
4311	100.0	TOTALS	

TO CHECK FOR OUT OF RANGE VALUES FOR THIS 'MARK ALL THAT APPLY' VARIABLE L1\_T051.

N R S	A	B	С 	D Q013G
S   M   E   P	E	G	H	·

1982	1983	•
NA	YES	

DID YOU RECEIVE MILITARY RECRUITING LITERATURE IN THE MAIL WITHOUT ASKING FOR IT? T051H - RESERVES.

## RAW DATA

CARD #	COLS	LENGTH
01	087-088	2
1		اا

SAS DATASE	Т
POSITION	34
1	

FREQ	PERCENT	VALUE	MEANING
83 3803 425	1.9 88.2 9.9	0 1	NO RESPONSE Not checked Checked - reserves
4311	100.0	TOTALS	

TO CHECK FOR OUT OF RANGE VALUES FOR THIS 'MARK ALL THAT APPLY' VARIABLE L1\_T051.

N	A	В	C	D
R				Q013H
		·		''
["]	<b>E</b>		H	
E  _   E  _   P	<u> </u>	G	н 	

1982	1983	
NA	YES	

T0511 - DID YOU RECEIVE MILITARY RECRUITING LITERATURE IN THE MAIL WITHOUT ASKING FOR IT? - I DO NOT REMEMBER WHICH.

RAW DATA

CARD #	COLS	LENGTH
01	089-090	2
SAS DA		

FREQ	PERCENT	VALUE	MEANING
83 4054 174	1.9 94.0 4.0		NO RESPONSE Not checked Checked - I do not remember which
4311	100.0	TOTALS	

TO CHECK FOR OUT OF RANGE VALUES FOR THIS 'MARK ALL THAT APPLY' VARIABLE L1\_T051.

	A	В	С	D
İRİ				Q013I
		· ١	I	I I
M	E	G	Н	ſ
İSİ				

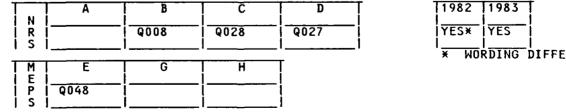
1982	1983
NA	NA

T069 - PLEASE USE THE FOLLOWING SCALE TO RATE HOW IMPORTANT THE FOLLOWING REASON WAS IN YOUR DECISION TO ENLIST: I ENLISTED BECAUSE I WAS UNEMPLOYED AND COULDN'T FIND A JOB.

CARD #	COLS	LENGTH
01	091-092	2
SAS DA		

RAW DATA

FREQ	PERCENT	VALUE	MEANING
60 18 66 2417 1037 490 223	1.4 0.4 1.5 56.1 24.1 11.4 5.2	B 1 2 3 4	NO RÊSPONSE MULTIPLE RESPONSE ERROR OUT OF RANGE NOT AT ALL IMPORTANT SOMEWHAT IMPORTANT VERY IMPORTANT I WOULD NOT HAVE ENLISTED EXCEPT FOR THIS REASON
4311	100.0	TOTALS	



WORDING DIFFERS

1\_

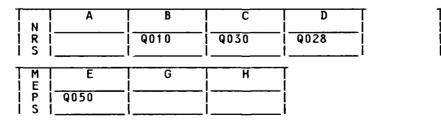
T071 - PLEASE USE THE FOLLOWING SCALE TO RATE HOW IMPORTANT THE FOLLOWING REASON WAS IN YOUR DECISION TO ENLIST: I ENLISTED BECAUSE THE MILITARY WILL GIVE ME A CHANCE TO BETTER MYSELF IN LIFE.

CARD #	COLS	LENGTH
01	093-094	2
SAS DA		

L

RAW DATA

FREQ	PERCENT	VALUE	MEANING
55 10 61 500 1289 2132 264	1.3 0.2 1.4 11.6 29.9 49.5 6.1	A B 1 2 3 4	NO RESPONSE MULTIPLE RESPONSE ERROR OUT OF RANGE NOT AT ALL IMPORTANT SOMEWHAT IMPORTANT VERY IMPORTANT I WOULD NOT HAVE ENLISTED EXCEPT FOR THIS REASON
4311	100.0	TOTALS	



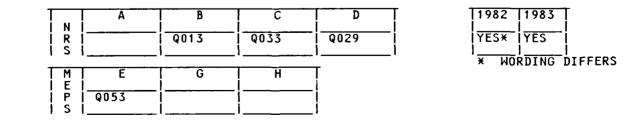


T074 - PLEASE USF THE FOLLOWING SCALE TO RATE HOW IMPORTANT THE FOLLOWING REASON WAS IN YOUR DECISION TO ENLIST: I ENLISTED BECAUSE I WANT TO SERVE MY COUNTRY.

RA	W	DA	Т	Α	

CARD	*	COLS	LENGTH	Ţ
01	-	095-096	6 2	ļ
T SAS	'	TASET	_'	'
POSI			8	

FREQ	PERCENT	VALUE	MEANING
55 9 45 589 1547 1817 249	1.3 0.2 1.0 13.7 35.9 42.1 5.8	Å B 1 2 3 4	NO RESPONSE MULTIPLE RESPONSE ERROR OUT OF RANGE NOT AT ALL IMPORTANT SOMEWHAT IMPORTANT VERY IMPORTANT I WOULD NOT HAVE ENLISTED EXCEPT FOR THIS REASON
4311	100.0	TOTALS	

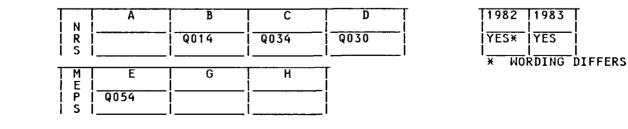


T075 - PLEASE USE THE FOLLOWING SCALE TO RATE HOW IMPORTANT THE FOLLOWING REASON WAS IN YOUR DECISION TO ENLIST: I ENLISTED BECAUSE I NEED THE EXTRA MONEY OF A PART-TIME JOB.

RAW DATA

CARD #	COLS	LENGTH
01	097-098	2
I	1	۱۱
I SAS D POSIT	ATASET	
1 10311	1014 34	

FREQ PER	CENT VALUE	MEANING
58 978 22 1661 38 1302 30 245 2	1.3     .       0.3     A       1.3     B       2.7     1       8.5     2       0.2     3       5.7     4       0.0     TOTALS	NO RESPONSE MULTIPLE RESPONSE ERROR OUT OF RANGE NOT AT ALL IMPORTANT SOMEWHAT IMPORTANT VERY IMPORTANT I WOULD NOT HAVE ENLISTED EXCEPT FOR THIS REASON

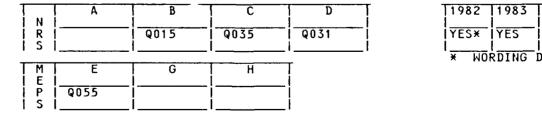


T076 - PLEASE USE THE FOLLOWING SCALE TO RATE HOW IMPORTANT THE FOLLOWING REASON WAS IN YOUR DECISION TO ENLIST: I ENLISTED BECAUSE IT IS A FAMILY TRADITION TO SERVE.

CARD	ŧ	COLS	LENGTH
۱ <u> </u>	_	· ·	· !
01		099-100	2
I	_!	. <u> </u>	اا
_			
SAS	D/	TASET	
POSI	T I	[ON 40	1

RAW DATA

FREQ	PERCENT	VALUE	MEANING
64 10 69 2777 857 387 147	1.5 0.2 1.6 64.4 19.9 9.0 3.4	B 1 2 3 4	NO RESPONSE MULTIPLE RESPONSE ERROR OUT OF RANGE NOT AT ALL IMPORTANT SOMEWHAT IMPORTANT VERY IMPORTANT I WOULD NOT HAVE ENLISTED EXCEPT FOR THIS REASON
4311	100.0	TOTALS	





4 - 041

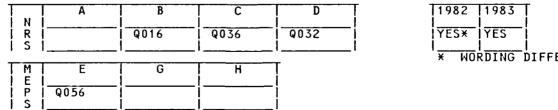
. . .

T078 - PLEASE USE THE FOLLOWING SCALE TO RATE HOW IMPORTANT THE FOLLOWING REASON WAS IN YOUR DECISION TO ENLIST: I ENLISTED TO GET TRAINED IN A SKILL THAT WILL HELP ME GET A BETTER/NEW CIVILIAN JOB WHEN I GET OUT.

### RAW DATA CARD # COLS LENGTH 101-102 2 01

SAS DATASE	T
POSITION	41
I	

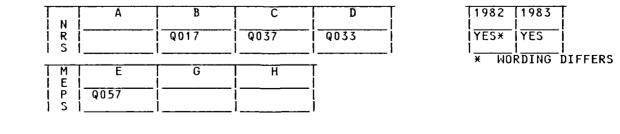
FREQ	PERCENT	VALUE	MEANING
56 9 61 1105 1143 1543 394	1.3 0.2 1.4 25.6 26.5 35.8 9.1	B 1 2 3 4	NO RESPONSE MULTIPLE RESPONSE ERROR OUT OF RANGE NOT AT ALL IMPORTANT SOMEWHAT IMPORTANT VERY IMPORTANT I WOULD NOT HAVE ENLISTED EXCEPT FOR THIS REASON
4311	100.0	TOTALS	



T079 - PLEASE USE THE FOLLOWING SCALE TO RATE HOW IMPORTANT THE FOLLOWING REASON WAS IN YOUR DECISION TO ENLIST: I ENLISTED BECAUSE I CAN GET MONEY FOR A COLLEGE EDUCATION.

CARD	#	COL	S	LENGI	Π
01	-	103-	104	2	-
SAS POSI		TASE ON	T 42	•	—'   

FREQ	PERCENT	VALUE	MEANING
61 10 59 1287 1094 1225 575	1.4 0.2 1.4 29.9 25.4 28.4 13.3	A B 1 2 3 4	NO RESPONSE MULTIPLE RESPONSE ERROR OUT OF RANGE NOT AT ALL IMPORTANT SOMEWHAT IMPORTANT VERY IMPORTANT I WOULD NOT HAVE ENLISTED EXCEPT FOR THIS REASON
4311	100.0	TOTALS	



TO80 - PLEASE USE THE FOLLOWING SCALE TO RATE HOW IMPORTANT THE FOLLOWING REASON WAS IN YOUR DECISION TO ENLIST: I ENLISTED BECAUSE I WANT TO BE A SOLDIER.

#### RAW DATA

155668 W277674

CARD #	COLS	LENGTH
	105-106	2
SAS DA		

FREQ	PERCENT	VALUE	MEANING
67 14 60 1075 1721 1156 218	1.6 0.3 1.4 24.9 39.9 26.8 5.1	B 1 2 3 4	NO RESPONSE MULTIPLE RESPONSE ERROR OUT OF RANGE NOT AT ALL IMPORTANT SOMEWHAT IMPORTANT VERY IMPORTANT I WOULD NOT HAVE ENLISTED EXCEPT FOR THIS REASON
4311	100.0	TOTALS	

	A	В	C	D
N R		Q018	Q038	Q034
	·	·	· ·	r
I E	E	G	п 	
P   S	Q058		l	

1982	1983	Ţ
YES	YES	

T082 - PLEASE USE THE FOLLOWING SCALE TO RATE HOW IMPORTANT THE FOLLOWING REASON WAS IN YOUR DECISION TO ENLIST: I ENLISTED BECAUSE I CAN GET MONEY FOR CIVILIAN VOCATIONAL, TECHNICAL, OR BUSINESS SCHOOL EDUCATION.

### RAW DATA

222222

CARD #	COLS	LENGTH
01	107-108	2
	TASET	·

POSI	FION	44

FREQ	PERCENT	VALUE	MEANING
67 17 50 1625 1279 1025 248	1.6 0.4 1.2 37.7 29.7 23.8 5.8	Å B 1 2 3 4	NO RESPONSE MULTIPLE RESPONSE ERROR OUT OF RANGE NOT AT ALL IMPORTANT SOMEWHAT IMPORTANT VERY IMPORTANT I WOULD NOT HAVE ENLISTED EXCEPT FOR THIS REASON
4311	100.0	TOTALS	

N	1
R	
M   E   G   H	
E	

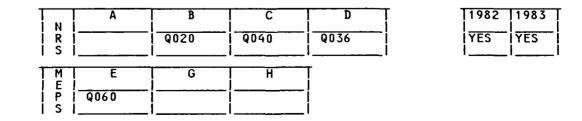
1982	1983	Ţ
NA	YES	

T083 - PLEASE USE THE FOLLOWING SCALE TO RATE HOW IMPORTANT THE FOLLOWING REASON WAS IN YOUR DECISION TO ENLIST: I ENLISTED FOR THE PHYSICAL TRAINING AND CHALLENGE.

RAW	I DAT.	Α

CARD #	COLS	LENGTH
01	109-110	2
SAS D POSIT	ATASET ION 45	

FREQ	PERCENT	VALUE	MEANING
62 14	1.4	 Å	NO RESPONSE MULTIPLE RESPONSE ERROR
68	1.6	B	OUT OF RANGE
657 1580	15.2	2	NOT AT ALL IMPORTANT Somewhat important
1698 232	39.4	3	VERY IMPORTANT I WOULD NOT HAVE ENLISTED EXCEPT FOR THIS
232	5.4	4	REASON
4311	100.0	TOTALS	

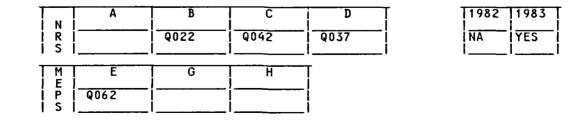


T095 - PLEASE USE THE FOLLOWING SCALE TO RATE HOW IMPORTANT THE FOLLOWING REASON WAS IN YOUR DECISION TO ENLIST: I ENLISTED TO LEARN TO BE A RESPONSIBLE, MATURE PERSON.

RAW DATA

CARD #	COLS	LENGTH
01	111-112	2
SAS D POSIT	ATASET ION 46	··

FREQ	PERCENT	VALUE	MEANING
63 14 59 785 1328 1826 236	1.5 0.3 1.4 18.2 30.8 42.4 5.5	B 1 2 3 4	NO RESPONSE MULTIPLE RESPONSE ERROR OUT OF RANGE NOT AT ALL IMPORTANT SOMEWHAT IMPORTANT VERY IMPORTANT I WOULD NOT HAVE ENLISTED EXCEPT FOR THIS REASON
4311	100.0	TOTALS	



4 - 047

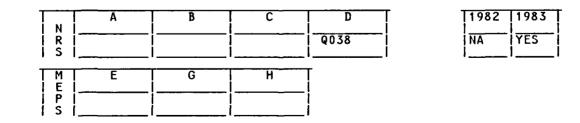
ر می از مراجع از می و می میشود. در مراجع از مراجع از می میشود می در می موجع از می و می مراجع

T096 - PLEASE USE THE FOLLOWING SCALE TO RATE HOW IMPORTANT THE FOLLOWING REASON WAS IN YOUR DECISION TO ENLIST: I ENLISTED TO HAVE A SUMMER JOB.

#### RAW DATA

CARD #	COLS	LENGTH
01	113-114	2
SAS DA		

FREQ	PERCENT	VALUE	MEANING
58_			NO RESPONSE
14	0.3		MULTIPLE RESPONSE ERROR
		A I	
72		B	OUT OF RANGE
2499	58.0	1	NOT AT ALL IMPORTANT
1073	24.9	2	SOMEWHAT IMPORTANT
446	10.3	3	VERY IMPORTANT
149	3.5	4	I WOULD NOT HAVE ENLISTED EXCEPT FOR THIS REASON
4311	100.0	TOTALS	



4 - 048

ما موجع المراجع المراجع المراجع المراجع المراجع المراجع المراجع المراجع المراجع المراجع المراجع المراجع المراجع والموجع المراجع المراجع المراجع المراجع المراجع المراجع المراجع المراجع المراجع المراجع المراجع المراجع المراجع

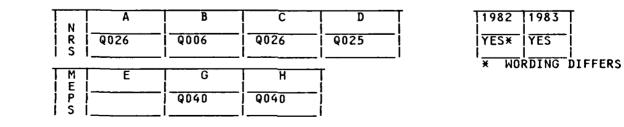
T097 - WHICH OF THESE REASONS IS YOUR MOST IMPORTANT REASON FOR ENLISTING?

# RAW DATA

CARD #	COLS	LENGTH
01	115-116	2
SAS D	ATASET ION 48	' <u></u> '

1 - 1 X X X X X X

FREQ	PERCENT	VALUE	MEANING
56 435 307 176 97 116 611 461 106 436 638	1.3 10.1 7.1 4.1 2.3 2.7 14.2 10.7 2.5 10.1 14.8	A 1 2 3 4 5 6 7 8 9	NO RESPONSE MULTIPLE RESPONSE ERROR I WAS UNEMPLOYED TO BE AWAY FROM HOME ON MY OWN I WANT TO TRAVEL TO GET AWAY FROM A PERSONAL PROBLEM TO SERVE MY COUNTRY EARN MORE MONEY FAMILY TRADITION TO SERVE TO PROVE THAT I CAN MAKE IT TO GET TRAINED IN A SKILL
872	20.2	9 10	MONEY FOR A COLLEGE EDUCATION
4311	100.0	TOTALS	



T098 - WHICH OF THESE REASONS IS YOUR MOST IMPORTANT REASON FOR ENLISTING?

## RAW DATA

CARD #	COLS	LENGTH
01	117-118	2
SAS DA		··

FREQ	PERCENT	VALUE	MEANING
61	1.4		NO RESPONSE
300	7.0	A	MULTIPLE RESPONSE ERROR
267	6.2	1	I WAS UNEMPLOYED
140	3.2	2	TO BE AWAY FROM HOME ON MY OWN
904	į 21.0 į	3	CHANCE TO BETTER MYSELF
103	2.4	4	TO GET AWAY FROM A PERSONAL PROBLEM
502	11.6	5	TO SERVE MY CONTRY
460	10.7	6	EARN MORE MONEY
111	2.6	7	FAMILY TRADITION TO SERVE
310	7.2	8	TO PROVE THAT I CAN MAKE IT
466	10.8	9	TO GET TRAINED IN A SKILL
687	15.9	10	MONEY FOR A COLLEGE EDUCATION
	i i		
4311	100.0	TOTALS	

R Q027 Q007 Q027 Q026 S Q026 Q026 M E G H	N	A	B	C	D
 М Е G H I Е I I I I I I I I I I I I I I I I I I		Q027	Q007	Q027	Q026
		'E	_'G	_' Т Н	' 
P   QU63   QU41   QU41		<u> </u>	- Q041	Q041	-

1982	1983
YES	YES

DO YOU REMEMBER SEEING, HEARING, OR RECEIVING (BEFORE YOU ENLISTED) ANY ADVERTISING OR PROMOTIONAL MATERIAL FROM ALL THE MILITARY SERVICES TOGETHER: T110A - ON TELEVISION?

#### RAW DATA

CARD #	COLS	LENGTH
01	119-120	2
SAS DA		·'

.

FREQ	PERCENT	VALUE	MEANING	
40	0.9	·	NO RESPONSE	

1787 2484	41.5 57.6	0 1	NOT CHECKED Checked - on television
4311	100.0	TOTALS	

A	B	C C	D	Τ
Q015A	Q002A	Q015A	Q014A	-
۰ <u>۰</u>	ſ	_ !		- '
Ε	G	н	Ţ	
Q024	Q015	Q015	-	
Ι   Ε	  G	_1   н		

1982	1983
NA	YES

DO YOU REMEMBER SEEING, HEARING, OR RECEIVING (BEFORE YOU ENLISTED) ANY ADVERTISING OR PROMOTIONAL MATERIAL FROM ALL THE MILITARY SERVICES TOGETHER: T110B - IN MAGAZINES?

#### RAW DATA

CARD #	COLS	LENGTH
01	121-122	2
SAS DA		·

FREQ	PERCENT	VALUE	MEANING
40 2607 1664	0.9 60.5 38.6	0 1	NO RESPONSE NOT CHECKED CHECKED - IN MAGAZINES
4311	100.0	TOTALS	

N	A	В	C	D
	Q015B	Q002B	Q015B	Q014B
		·	·	۱ ۱ <del>۰</del>
I M	E	G	н н	1
İΡ	Q025	Q016	Q016	1
S	li	l	l	

1982	1983	-
NA	YES	

DO YOU REMEMBER SEEING, HEARING, OR RECEIVING (BEFORE YOU ENLISTED) ANY ADVERTISING OR PROMOTIONAL MATERIAL FROM ALL THE MILITARY SERVICES TOGETHER: T110C - ON THE RADIO?

#### RAW DATA

CARD #	COLS	LENGTH
01	123-124	2
SAS DA		' <u></u> '   

FREQ	PERCENT	VALUE	MEANING
40	0.9		NO RESPONSE
2769 1502	64.2	0	NOT CHECKED   CHECKED - ON THE RADIO
4311	100.0	TOTALS	

A	B	C	D
Q015C	Q002C	Q015C	Q014C
·	···	-' - <del></del>	_11 ~_
		н	
Q026	Q017	Q017	-
	E	Q015C Q002C	Q015C Q002C Q015C

1983
YES

DO YOU REMEMBER SEEING, HEARING, OR RECEIVING (BEFORE YOU ENLISTED) ANY ADVERTISING OR PROMOTIONAL MATERIAL FROM ALL THE MILITARY SERVICES TOGETHER: T110D - IN THE HELP WANTED SECTION OF A NEWSPAPER?

#### RAW DATA

CARD #	COLS	LENGTH
01	125-126	2
	TASET	'' 
POSITI		

FREQ	PERCENT	VALUE	MEANING
40 3709	0.9	 n	NO RESPONSE NOT CHECKED
562	13.0	1 1	CHECKED - IN THE HELP WANTED SECTION OF A NEWSPAPER
4311	100.0	TOTALS	

N R S	A Q015D	B Q002D	C Q015D	D Q014D
M E P S	E Q027	G Q018	H Q018	

1982	1983
NA	YES

DO YOU REMEMBER SEEING, HEARING, OR RECEIVING (BEFORE YOU ENLISTED) ANY ADVERTISING OR PROMOTIONAL MATERIAL FROM ALL THE MILITARY SERVICES TOGETHER: T110E - IN OTHER PARTS OF A NEWSPAPER?

RAW DATA

R.449.

CARD #	COLS	LENGTH
01	127-128	2
SAS D POSIT	ATASET ION 54	·/

FREQ	PERCENT	VALUE	MEANING
40 3932 339	0.9 91.2 7.9	0 1	NO RESPONSE Not checked Checked – in other parts of a newspaper
4311	100.0	TOTALS	

Ţ		A	В	С	D	Ţ19	982
	N R	Q015E	Q002E	Q015E	Q014E	N/	<u>,                                    </u>
-	<u> </u>		·	·	!1 _	۱ <u> </u>	I
	M	E	G	Н			
	P	Q028	Q019	Q019			
1	S			l	1		

In the state of the state of the

4 - 055

1983 YES

DO YOU REMEMBER SEEING, HEARING, OR RECEIVING (BEFORE YOU ENLISTED) ANY ADVERTISING OR PROMOTIONAL MATERIAL FROM ALL THE MILITARY SERVICES TOGETHER: T110F - IN THE MAIL?

#### RAW DATA

CARD #	COLS	LENGTH
01	129-130	2
ii	i	ii
SAS DA		

FREQ	PERCENT	VALUE	MEANING
40 3129	0.9 72.6		NO RESPONSE NOT CHECKED
4311	26.5	1 TOTALS	CHECKED - IN THE MAIL

A	В	С	D
Q015F	Q002F	Q015F	Q014F
E	G	Т	т. Т
Q029	Q020	Q020	-
	E	I EG	II EGH

1982	1983	-
NA	YES	

DO YOU REMEMBER SEEING, HEARING, OR RECEIVING (BEFORE YOU ENLISTED) ANY ADVERTISING OR PROMOTIONAL MATERIAL FROM ALL THE MILITARY SERVICES TOGETHER: T110G - IN AN ARMY RECRUITING STATION?

### RAW DATA

CARD #	COLS	LENGTH
02	012-013	2
SAS DA		·

FREQ   PERCENT  VALUE   MEANING	EQ I PERCI	ENIĮ VA	LUE I I	MEANING
---------------------------------	------------	---------	---------	---------

40	0.9		NO RESPONSE
3328	77.2	0	NOT CHECKED
943	21.9	1	CHECKED - IN AN ARMY RECRUITING STATION
4311	100.0	TOTALS	

	A	В	С	D
I R	Q0156	Q002G	Q015G	Q014G
TM	'	<u> </u>	'	' <u></u> ' T
I E	0030			
5	I	4021	I	l

1982	1983	
NA	YES	

DO YOU REMEMBER SEEING, HEARING, OR RECEIVING (BEFORE YOU ENLISTED) ANY ADVERTISING OR PROMOTIONAL MATERIAL FROM ALL THE MILITARY SERVICES TOGETHER: T110H - AT SCHOOL?

#### RAW DATA

CARD #	COLS	LENGTH
02	014-015	
SAS DA		

FREQ	PERCENT	VALUE	MEANING
40	0.9		NO RESPONSE NOT CHECKED
1343	31.2	1	CHECKED - AT SCHOOL
4311	100.0	TOTALS	

N R S	A Q015H	B Q002H	C Q015H	D Q014H
M	E	G	н	Ţ
	Q031	Q022	Q022	

والأسارية المسترين والمرجع والموجع والمرجع والموجع والموجع والموجع والموجع والموجع والموجع والموجع والموجع

1982	1983	
NA	YES	

## 4 - 058

DO YOU REMEMBER SEEING, HEARING, OR RECEIVING (BEFORE YOU ENLISTED) ANY ADVERTISING OR PROMOTIONAL MATERIAL FROM ALL THE MILITARY SERVICES TOGETHER: T110I - FROM A FRIEND?

## RAW DATA

CARD #	COLS	LENGTH
02	016-017	2
SAS D POSIT	ATASET ION 58	··

FREQ	PERCENT	VALUE	MEANING
40	0.9		NO_RESPONSE
2980 1291	69.1 29.9	0 1	NOT CHECKED Checked – From A Friend
4311	100.0	TOTALS	

N	A	В	C	D
R	Q015I	Q0021	Q015I	Q014I
TM	E	 	н	, <u></u> , Γ
I E P	Q032	Q023	Q023	
S S	İ			İ

1982	1983
NA	YES

DO YOU REMEMBER SEEING, HEARING, OR RECEIVING (BEFORE YOU ENLISTED) ANY ADVERTISING OR PROMOTIONAL MATERIAL FROM ALL THE MILITARY SERVICES TOGETHER: T110J - NONE OF THE ABOVE.

RAW DATA

CARD #	COLS	LENGTH
02	018-019	2
SAS DA		·

FREQ	PERCENT	VALUE	MEANING
40 83	0.9	Å	NO RESPONSE MULTIPLE RESPONSE ERROR
3713 475	86.1 11.0	0 1	NOT CHECKED Checked - None of the Above
4311	100.0	TOTALS	

	A	В	С	D	1	1982	1983
N R S	Q015J	Q002J	Q015J	Q014J		NA	YÉS
	· ·	·	··	··		<u>_</u>	۰
I M I E	E	G	н				
P	Q033	Q024	Q024				
E P	Q033	-	Q024				

DO YOU REMEMBER SEEING, HEARING, OR RECEIVING ANY AIR FORCE ADVERTISING OR PROMOTIONAL MATERIAL BEFORE YOU ENLISTED: T111A - ON TELEVISION?

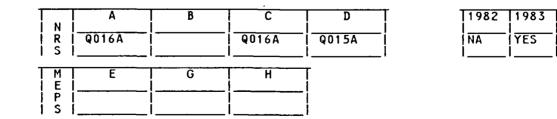
#### RAW DATA

1.5.5.5.5.5.1

CARD #	COLS	LENGTH
02	020-021	2
SAS D		··

i	POSITION	60	
1_			

FREQ	PERCENT	VALUE	MEANING
	1.0		NO RESPONSE
1983	46.0	0	NOT CHECKED
2284	53.0	1	CHECKED - ON TELEVISION
4311	100.0	TOTALS	



4 - 061

DO YOU REMEMBER SEEING, HEARING, OR RECEIVING ANY AIR FORCE ADVERTISING OR PROMOTIONAL MATERIAL BEFORE YOU ENLISTED: T111B - IN MAGAZINES?

## RAW DATA

CARD #	COLS	LENGTH
02	022-023	2
SAS DA		' <u> </u>

FREQ	PERCENT	VALUE	MEANING
44 2546 1721	1.0 59.1 39.9	0 1	NO RESPONSE Not checked Checked - in Magazines
4311	100.0	TOTALS	

N R S	A Q016B	B	C Q016B	D Q015B
M E P S	E	G	Н	

1982	1983	•
NA	YES	

DO YOU REMEMBER SEEING, HEARING, OR RECEIVING ANY AIR FORCE ADVERTISING OR PROMOTIONAL MATERIAL BEFORE YOU ENLISTED: T111C - ON THE RADIO?

## RAW DATA

CARD	#	COLS	LENGTH
02	-	024-025	2
·			··

SAS DATASET POSITION 62

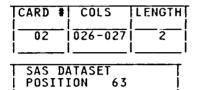
FREQ	PERCENT	VALUE	MEANING
44 2987 1280	1.0 69.3 29.7	 0 1	NO RESPONSE Not checked Checked - on the Radio
4311	100.0	TOTALS	

N R S	A Q016C	B	C Q016C	015C
M E P S	E 	<u> </u>	H	T .

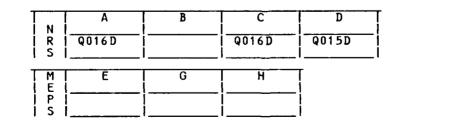
		_
1982	1983	Г
		i
NA	YES	1
PIA	LIC3	!
		i.

## DO YOU REMEMBER SEEING, HEARING, OR RECEIVING ANY AIR FORCE ADVERTISING OR PROMOTIONAL MATERIAL BEFORE YOU ENLISTED: T111D - IN THE HELP WANTED SECTION OF A NEWSPAPER?

#### RAW DATA



FREQ	PERCENT	VALUE	MEANING
44 3980 287	1.0 92.3 6.7	0 1	NO RESPONSE NOT CHECKED CHECKED - IN THE HELP WANTED SECTION OF A NEWSPAPER
4311	100.0	TOTALS	



1.55

1982	1983	•
NA	YES	

## DO YOU REMEMBER SEEING, HEARING, OR RECEIVING ANY AIR FORCE ADVERTISING OR PROMOTIONAL MATERIAL BEFORE YOU ENLISTED: T111E - IN OTHER PARTS OF A NEWSPAPER?

#### RAW DATA

Ţ	CARD	ŧ	COLS	LENGTH
ŀ	02		028-029	2
١.				

SAS DATASET	
POSITION 64	
1	

FREQ	PERCENT	VALUE	MEANING
44 3996 271	1.0 92.7 6.3	0 1	NO RESPONSE Not checked Checked – in other parts of a newspaper
4311	100.0	TOTALS	

	A	В	Ċ	D
	Q016E		Q016E	Q015E
3	۱ <u>ــــــ</u> ۱		·	ll
M	E	G	Н	ſ
ΪÞ				
1 5				Ì

1982	1983
NA	YES

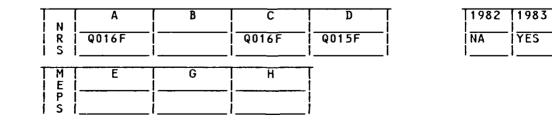
DO YOU REMEMBER SEEING, HEARING, OR RECEIVING ANY AIR FORCE ADVERTISING OR PROMOTIONAL MATERIAL BEFORE YOU ENLISTED: T111F - IN THE MAIL?

#### RAW DATA

1	CARD	Ŧ	COLS	LENGTH
	02	-	030-031	2
1		- 1		ا <u></u> ا

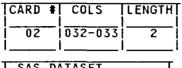
Г	SAS DATASE	ET	
L	POSITION	65	

FREQ	PERCENT	VALUE	MEANING
44 2790 1477	1.0 64.7 34.3	0 1	NO RESPONSE Not Checked Checked - In the Mail
4311	100.0	TOTALS	



#### DO YOU REMEMBER SEEING, HEARING, OR RECEIVING ANY AIR FORCE ADVERTISING OR PROMOTIONAL MATERIAL BEFORE YOU ENLISTED: T111G - IN AN AIR FORCE RECRUITING STATION?

### RAW DATA



SAS DATASET POSITION 66

FREQ	PERCENT	VALUE	MEANING
44 3743	1.0 86.8		NO RESPONSE NOT CHECKED
524 	12.2 <u>100.0</u>	TOTALS	CHECKED - IN AN AIR FORCE RECRUITING STATION

N R S	A Q016G	B	C Q016G	D Q015G
M E P S	E	G	H 	T I I

1982	1983
NA	YES

DO YOU REMEMBER SEEING, HEARING, OR RECEIVING ANY AIR FORCE ADVERTISING OR PROMOTIONAL MATERIAL BEFORE YOU ENLISTED: T111H - AT SCHOOL?

# RAW DATA

CARD	#	COLS	LENGTH
02		034-035	2
SAS POSI		TASET	·

FREQ	PERCENT	VALUE	MEANING
44 3026 1241	1.0 70.2 28.8	0 1	NO RESPONSE Not checked Checked - At school
4311	100.0	TOTALS	

N	A	В	C	D
R	Q016H		Q016H	Q015H
	' ``	·	·	ו1 ד
I E		<u> </u>	H	
P   S				

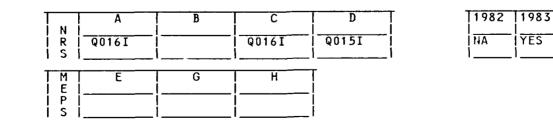
1982	1983	Ţ
NA	YES	l

DO YOU REMEMBER SEEING, HEARING, OR RECEIVING ANY AIR FORCE ADVERTISING OR PROMOTIONAL MATERIAL BEFORE YOU ENLISTED: T1111 - FROM A FRIEND?

#### RAW DATA

CARD #	COLS	LENGTH
02	036-037	2
I	l	۱۱
	ATASET	ſ
POSIT	ION 68	

FREQ	PERCENT	VALUE	MEANING
44 3543 724	1.0 82.2 16.8	0 1	NO RESPONSE NOT CHECKED CHECKED - FROM A FRIEND
4311	100.0	TOTALS	



4 - 069

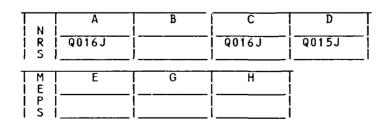
م مرجع محمد موجع محمد م

DO YOU REMEMBER SEEING, HEARING, OR RECEIVING ANY AIR FORCE ADVERTISING OR PROMOTIONAL MATERIAL BEFORE YOU ENLISTED: T111J - NONE OF THE ABOVE.

#### RAW DATA

CARD	COLS	LENGTH
02	038-039	2
I	_ I	۱۱
SAS I Posi	ION 69	

FREQ	PERCENT	VALUE	MEANING
44	1.0	À	NO RESPONSE MULTIPLE RESPONSE ERROR
3240 916	75.2	0	NOT CHECKED Checked - None of the Above
4311	100.0	TOTALS	



رار و از موجود و و در موجود از م

1982	1983	Γ
NA	YES	

## DO YOU REMEMBER SEEING, HEARING, OR RECEIVING ANY NAVY ADVERTISING OR PROMOTIONAL MATERIAL BEFORE YOU ENLISTED: T112A - ON TELEVISION?

#### RAW DATA

CARD #	COLS	LENGTH
02	040-041	2
I	I	۱۱
	ATASET	
POSIT	ION 70	

FREQ	PERCENT	VALUE	MEANING
49 2123 2139	1.1 49.2 49.6	0 1	NO RESPONSE NOT CHECKED CHECKED - ON TELEVISION
4311	100.0	TOTALS	

A	В	С	D
R Q017A		Q017A	Q016A
S II	··		ll
M E I	G	Н	
p			

1982	1983
NA	YES

DO YOU REMEMBER SEEING, HEARING, OR RECEIVING ANY NAVY ADVERTISING OR PROMOTIONAL MATERIAL BEFORE YOU ENLISTED: T112B - IN MAGAZINES?

## RAW DATA

CARD #	COLS	LENGTH			
02	042-043	2			
SAS DATASET					

FREQ	PERCENT	VALUE	MEANING
49 2675 1587	1.1 62.1 36.8	0 1	NO RESPONSE NOT CHECKED CHECKED - IN MAGAZINES
4311	100.0	TOTALS	

N	A	В	С	D	
İRİ	Q017B		Q017B	Q016B	
		·	·	۱۱	
	Ε	G	Н		
P     S					

1982	1983	ſ
NA	YES	

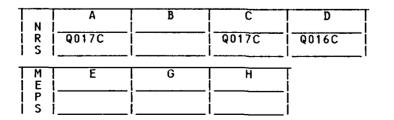
DO YOU REMEMBER SEEING, HEARING, OR RECEIVING ANY NAVY ADVERTISING OR PROMOTIONAL MATERIAL BEFORE YOU ENLISTED: T112C - ON THE RADIO?

#### RAW DATA

CARD	#	COLS	LENGTH
02	-	044-045	2
·	- 1	· ·	ا <u> </u>

Γ	SAS DATASE	ET
Ł	POSITION	72
1		

FREQ	PERCENT	VALUE	MEANING
49 3037 1225	1.1 70.4 28.4		NO RESPONSE NOT CHECKED CHECKED - ON THE RADIO
4311	100.0	TOTALS	



1982	1983	Γ
NA	YES	

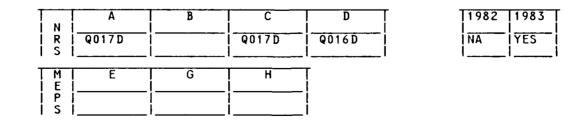
## DO YOU REMEMBER SEEING, HEARING, OR RECEIVING ANY NAVY ADVERTISING OR PROMOTIONAL MATERIAL BEFORE YOU ENLISTED: T112D - IN THE HELP WANTED SECTION OF A NEWSPAPER?

#### RAW DATA

CARD #	COLS	LENGTH				
02	046-047	2				
SAS DATASET						

	SAS DATASI POSITION	-T 73	
1			

FREQ	PERCENT	VALUE	MEANING
49	1.1		
3997 265	92.7	U 1	NOT CHECKED CHECKED - IN THE HELP WANTED SECTION OF A
			NEWSPAPER
4311	i <u>100.0</u> i	TOTALS	



#### DO YOU REMEMBER SEEING, HEARING, OR RECEIVING ANY NAVY ADVERTISING OR PROMOTIONAL MATERIAL BEFORE YOU ENLISTED: T112E - IN OTHER PARTS OF A NEWSPAPER?

#### RAW DATA

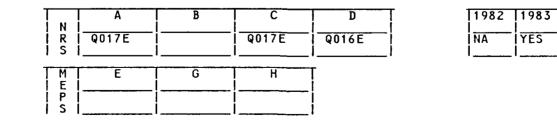
ALC: N

CARD #	COLS	LENGTH		
02	048-049	2		
SAS DATASET				

i

i

FREQ	PERCENT	VALUE	MEANING
49 4018 244	1.1 93.2 5.7		NO RESPONSE Not checked Checked - in other parts of a newspaper
4311	100.0	TOTALS	



4 - 075

DO YOU REMEMBER SEEING, HEARING, OR RECEIVING ANY NAVY ADVERTISING OR PROMOTIONAL MATERIAL BEFORE YOU ENLISTED: T112F - IN THE MAIL?

#### RAW DATA

CARD	F	COLS	LENGTH
02	-	050-051	2
۱ <u></u>	- 1	·	· ·

SAS DATASET POSITION 75

FREQ	PERCENT	VALUE	MEANING
49 2993 1269	1.1 69.4 29.4	0 1	NO RESPONSE NOT CHECKED CHECKED - IN THE MAIL
4311	100.0	TOTALS	

N R S	A Q017F	B	C Q017F	D Q016F
M   E   P   S	E	G	H	

1982	1983	ſ
NA	YES	

## DO YOU REMEMBER SEEING, HEARING, OR RECEIVING ANY NAVY ADVERTISING OR PROMOTIONAL MATERIAL BEFORE YOU ENLISTED: T112G - IN A NAVY RECRUITING STATION?

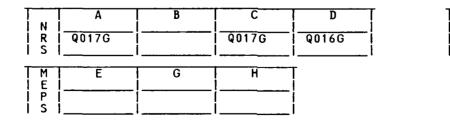
#### RAW DATA

CARD #	COLS	LENGTH
-02	052-053	2
	TASET	··
POSITI		

1

ĺ

FREQ	PERCENT	VALUE	MEANING
49 5751 511	1.1 87.0 11.9		NO RESPONSE NOT CHECKED CHECKED - IN A NAVY RECRUITING STATION
4311	100.0	TOTALS	



1982	1983	ſ
NA	YES	

4 - 077

1. Salation

DO YOU REMEMBER SEEING, HEARING, OR RECEIVING ANY NAVY ADVERTISING OR PROMOTIONAL MATERIAL BEFORE YOU ENLISTED: T112H - AT SCHOOL?

#### RAW DATA

CARD	#	COLS	LENGTH
02	-	054-055	2
۱ <u></u>	_ '	· ·	··

I SAS DATAS	El
POSITION	77

FREQ	PERCENT	VALUE	MEANING
49 3149 1113	1.1 73.0 25.8	0 1	NO RESPONSE Not Checked Checked – At School
4311	100.0	TOTALS	

A	В	С	D
Q017H		Q017H	Q016H
			·
E	G	Н	
			i
	A Q017H E	A B Q017H E G	A         B         C           Q017H         Q017H         Q017H           E         G         H

1982	1983	٢
NA	YES	

DO YOU REMEMBER SEEING, HEARING, OR RECEIVING ANY NAVY ADVERTISING OR PROMOTIONAL MATERIAL BEFORE YOU ENLISTED: T112I - FROM A FRIEND?

## RAW DATA

CARD #	COLS	LENGTH
02	056-057	2
		·
SAS DA		

1.2

1

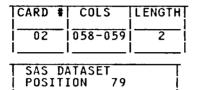
FREQ	PERCENT	VALUE	MEANING
49 3567 695	1.1 82.7 16.1	0 1	NO RESPONSE NOT CHECKED CHECKED - FROM A FRIEND
4311	100.0	TOTALS	

N	A	В	С	D	T T
R	Q017I		Q0171	Q016I	Ī
13		·	·	_11 <del>_7</del>	۱_
	E	G	H 		
P				-	

1982 | 1983 | NA | YES

DO YOU REMEMBER SEEING, HEARING, OR RECEIVING ANY NAVY ADVERTISING OR PROMOTIONAL MATERIAL BEFORE YOU ENLISTED: T112J - NONE OF THE ABOVE.

# RAW DATA



FREQ	PERCENT	VALUE	MEANING
	1.1		NO RESPONSE
80	1.9	Á Í	MULTIPLE RESPONSE ERROR
3163	73.4	0	NOT CHECKED
1019	23.6	1	CHECKED - NONE OF THE ABOVE
	II		
4311	100.0	TOTALS	

N	A	В	C	D
R	Q017J		Q017J	Q016J
M			H	' F
E				
Ś		}		1

1982	1983	Т
	YES	ļ
NA	TES	ł

الموالي والموالي

DO YOU REMEMBER SEEING, HEARING, OR RECEIVING ANY MARINE CORPS ADVERTISING OR PROMOTIONAL MATERIAL BEFORE YOU ENLISTED: T113A - ON TELEVISION?

## RAW DATA

CARD #	COLS	LENGTH						
02	060-061	2						
SAS DATASET								

	POSI 		80			
1		I DEDC	CNTE	VALUE	- 1	MEANING

FKEW	FERCENT	VALUE	MEANING
62 1957	1.4		NO RESPONSE Not checked
2292	53.2	1	CHECKED - ON TELEVISION
4311	100.0	TOTALS	· · · · · · · · · · · · · · · · · · ·

	A	В	С	D	1982
N R	Q018A		Q018A	Q017A	NA
	۱	l	·	11	۱
I M I E	E	G	Н		
P   S				5	

.

. . . . . .

···. <. \*. \*. \*

4 - 081

÷.,

1.1.1

1983 YES

والمراجع والمراجع والمراجع والمراجع والمراجع والمراجع والمراجع والمراجع والمراجع والمراجع والمراجع والمراجع

DO YOU REMEMBER SEEING, HEARING, OR RECEIVING ANY MARINE CORPS ADVERTISING OR PROMOTIONAL MATERIAL BEFORE YOU ENLISTED: T113B - IN MAGAZINES?

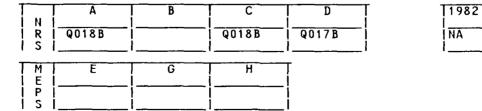
#### RAW DATA

<u>ارا ا</u>

Same and the

CARD #	COLS	LENGTH
02	062-063	2
SAS DA		'' 

FREQ	PERCENT	VALUE	MEANING
62 2548 1701	1.4 59.1 39.5	0 1	NO RESPONSE NOT CHECKED CHECKED - IN MAGAZINES
4311	100.0	TOTALS	



1982 1983 NA YES

DO YOU REMEMBER SEEING, HEARING, OR RECEIVING ANY MARINE CORPS ADVERTISING OR PROMOTIONAL MATERIAL BEFORE YOU ENLISTED: T113C - ON THE RADIO?

## RAW DATA

CARD #	COLS	LENGTH
02	064-065	2
	TASET	··

POSITION 82

FREQ	PERCENT	VALUE	MEANING
62 2987	<u> </u>		NO RESPONSE NOT CHECKED
1262	29.3	1	CHECKED - ON THE RADIO
4311	100.0	TOTALS	

N	A	В	C	D
	Q018C	·	Q018C	Q017C
1 5	··		·	· [ [ ] ] ]
	t	<u> </u>	н	
P     S				

1982	1983
NA	YES

### DO YOU REMEMBER SEEING, HEARING, OR RECEIVING ANY MARINE CORPS ADVERTISING OR PROMOTIONAL MATERIAL BEFORE YOU ENLISTED: T113D - IN THE HELP WANTED SECTION OF A NEWSPAPER?

# RAW DATA

CARD #	COLS	LENGTH
02	066-067	2
SAS DA		'' 

FREQ	PERCENT	VALUE	MEANING
62 4004 245	1.4 92.9 5.7	0 1	NO RESPONSE NOT CHECKED CHECKED - IN THE HELP WANTED SECTION OF A NEWSPAPER
4311	100.0	TOTALS	

	А	В	С	D	Γ
N     R     S	Q018D		Q018D	Q017D	
M	É	G	н	ſ	
P   S					

Ţ	Γ
-	
-	-

DO YOU REMEMBER SEEING, HEARING, OR RECEIVING ANY MARINE CORPS ADVERTISING OR PROMOTIONAL MATERIAL BEFORE YOU ENLISTED: T113E - IN OTHER PARTS OF A NEWSPAPER?

## RAW DATA

TCARD	#	CO	LS	LENGTH
02		068	-069	2
I				
		ATAS	ΕT	1
POS	IT	[ 0 N	84	

FREQ	PERCENT	VALUE	MEANING
62 3991 258	1.4 92.6 6.0	0 1	NO RESPONSE NCT CHECKED CHECKED - IN OTHER PARTS OF A NEWSPAPER
4311	100.0	TOTALS	

	A	В	С	D
	Q018E		Q018E	Q017E
13	·	·	·	··
M	E	G	Н	
P				
I S				

1982	1983	
NA	YES	

DO YOU REMEMBER SEEING, HEARING, OR RECEIVING ANY MARINE CORPS ADVERTISING OR PROMOTIONAL MATERIAL BEFORE YOU ENLISTED: T113F - IN THE MAIL?

## RAW DATA

COLS	LENGTH
070-071	2
·	··
IASEI	l
	070-071

FREQ	PERCENT	VALUE	MEANING
62 2825 1424	1.4 65.5 33.0		NO RESPONSE NOT CHECKED CHECKED - IN THE MAIL
4311	100.0	TOTALS	

N R S	A Q018F	B	C Q018F	D Q017F
M E P S	E	G	Н	T I I

1982	1983
NA	YES

DO YOU REMEMBER SEEING, HEARING, OR RECEIVING ANY MARINE CORPS Advertising or promotional material before you enlisted: T113G - In a marines recruiting station?

# RAW DATA

CARD #	COLS	LENGTH
02	072-073	2
SAS DA		

FREQ	PERCENT	VALUE	MEANING
62 3676	1.4	i	NO RESPONSE NOT CHECKED
573	13.3	1	CHECKED - IN A MARINES RECRUITING STATION
4311	100.0	TOTALS	

	A	В	C	D
N   R   S	Q018G	·	Q018G	Q017G
	· ·	· · · · · · · · · · · · · · · · · · ·	·	··
M	E	G	н	Ē.
İS	i		i	

1982	1983	-
NA	YES	

DO YOU REMEMBER SEEING, HEARING, OR RECEIVING ANY MARINE CORPS ADVERTISING OR PROMOTIONAL MATERIAL BEFORE YOU ENLISTED: T113H - AT SCHOOL?

## RAW DATA

CARD	COLS	LENGTH
02	074-075	2
SAS POSI	DATASET	··

FREQ	PERCENT	VALUE	MEANING
62 3005 1244	1.4 69.7 28.9	0 1	NO RESPONSE Not Checked Checked - At School
4311	100.0	TOTALS	

N R S	A Q018H	B	C Q018H	D Q017H
M E P S	E	G	Н	

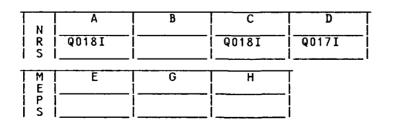
1982	1983
NA	YES

DO YOU REMEMBER SEEING, HEARING, OR RECEIVING ANY MARINE CORPS ADVERTISING OR PROMOTIONAL MATERIAL BEFORE YOU ENLISTED: T113I - FROM A FRIEND?

# RAW DATA

CARD #	COLS	LENGTH
02	076-077	2
SAS D	ATASET	·

FREQ	PERCENT	VALUE	MEANING
62 3392 857	1.4 78.7 19.9	0 1	NO RESPONSE NOT CHECKED CHECKED - FROM A FRIEND
4311	100.0	TOTALS	



1982	1983	Γ
NA	YES	

DO YOU REMEMBER SEEING, HEARING, OR RECEIVING ANY MARINE CORPS ADVERTISING OR PROMOTIONAL MATERIAL BEFORE YOU ENLISTED: T113J - NONE OF THE ABOVE.

## RAW DATA

CARD	#	COLS	LENGTH
02	-	078-079	2
I	!		ا <sub></sub> ا

SAS	DATASE	ÉT	
POSI	TION	89	
1			

FREQ	PERCENT	VALUE	MEANING
62 236	1.4	i	NO RESPONSE MULTIPLE RESPONSE ERROR
3192	74.0	0	NOT CHECKED
821	19.0	1	CHECKED - NONE OF THE ABOVE
4311	100.0	TOTALS	

THIS CATEGORY WAS UNINTENTIONALLY OMITTED FROM 1984 SURVEY FORMS A, B, C.

N A	B	С	D	1982 1983
R	-		Q017J	NA YES
- З Г М Г Е			ri	۱ <u> </u>
E				

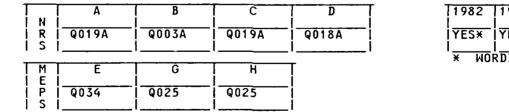
DO YOU REMEMBER SEEING, HEARING, OR RECEIVING ANY ARMY ADVERTISING OR PROMOTIONAL MATERIAL BEFORE YOU ENLISTED: T114A - ON TELEVISION?

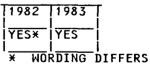
# RAW DATA

TCARD	#	COLS	LENGTH
02	-	080-081	2
·	- '		··

I SAS DATASE	1
POSITION	90
1	

FREQ	PERCENT	VALUE	MEANING
42 1430 2839	1.0 33.2 65.9	0 1	NO RESPONSE Not checked Checked - on television
4311	100.0	TOTALS	



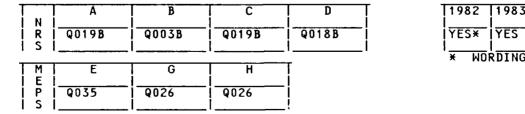


# DO YOU REMEMBER SEEING, HEARING, OR RECEIVING ANY ARMY ADVERTISING OR PROMOTIONAL MATERIAL BEFORE YOU ENLISTED: T114B - IN MAGAZINES?

## RAW DATA

CARD #	COLS	LENGTH
02	082-083	2
SAS D	ATASET	· '

FREQ	PERCENT	VALUE	MEANING
42 1991 2278	1.0 46.2 52.8	0 1	NO RESPONSE NOT CHECKED CHECKED - IN MAGAZINES
4311	100.0	TOTALS	





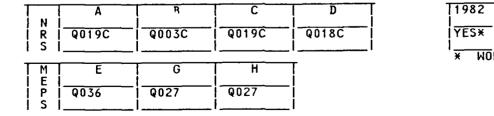
DO YOU REMEMBER SEEING, HEARING, OR RECEIVING ANY ARMY ADVERTISING OR PROMOTIONAL MATERIAL BEFORE YOU ENLISTED: T114C - ON THE RADIO?

## RAW DATA

22.24

CARD	#	COLS	LENGTH
02		084-085	2
SAS POSI		ATASET ION 92	

FREQ	PERCENT	VALUE	MEANING
42 2232 2037	1.0 51.8 47.3	0 1	NO RESPONSE Not checked Checked – on the Radio
4311	100.0	TOTALS	



T1982 | 1983 | |YES\* |YES | | X WORDING DIFFERS

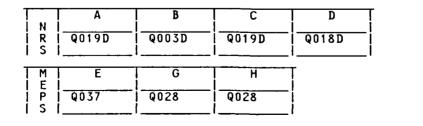
# DO YOU REMEMBER SEEING, HEARING, OR RECEIVING ANY ARMY ADVERTISING OR PROMOTIONAL MATERIAL BEFORE YOU ENLISTED: T114D - IN THE HELP WANTED SECTION OF A NEWSPAPER?

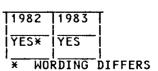
## RAW DATA

ļ	CARD	#	COLS	LENGTH
	02	-	086-087	2
I	I		·	ا ا

SAS I	DATASET	
POSI1	ION	93
ł		

FREQ	PERCENT	VALUE	MEANING
42 3591	1.0 83.3		NO RESPONSE Not checked
678	15.7	1	CHECKED - IN THE HELP WANTED SECTION OF A NEWSPAPER
4311	100.0	TOTALS	





# DO YOU REMEMBER SEEING, HEARING, OR RECEIVING ANY ARMY ADVERTISING OR PROMOTIONAL MATERIAL BEFORE YOU ENLISTED: T114E - IN OTHER PARTS OF A NEWSPAPER?

## RAW DATA

CARD #	COLS	LENGTH
02	088-089	2

SAS	DATAS	ET	
POSI	ITION	94	
ł			

FREQ	PERCENT	VALUE	MEANING
42 3773 496	1.0 87.5 11.5	0 1	NO RESPONSE Not checked Checked – in other parts of a newspaper
4311	100.0	TOTALS	

В	C	D	19
Q003E	Q019E	Q018E	YE
l	!	_1	۱ ۱ <u>.</u>
G	Н	Ţ	
Q029	Q029	-	
	 G	111 GH	G H

1982	1983	Ţ
<b>YES</b> *	YES	-
× WO	RDING	.  DIFFERS

DO YOU REMEMBER SEEING, HEARING, OR RECEIVING ANY ARMY ADVERTISING OR PROMOTIONAL MATERIAL BEFORE YOU ENLISTED: T114F - IN THE MAIL?

# RAW DATA

CARD	#	COLS	LENGTH
02	-	090-091	2
I		I <u></u> I	I

SAS DATASET POSITION 95

FREQ	PERCENT	VALUE	MEANING
42 2442 1827	1.0 56.6 42.4	0 1	NO RÉSPONSE NOT CHECKED CHECKED - IN THE MAIL
4311	100.0	TOTALS	

N	A	В	С	D
R	Q019F	Q003F	Q019F	Q018F
	· ·		·	-
M	E	G	Н	
	Q039	Q030	Q030	
s		4050	4050	

1982	1983	Ţ
YESX	YES	
1 <u>× wo</u> i	RDING	.I DIFFERS

100 B.

1.00

Ner Co

.

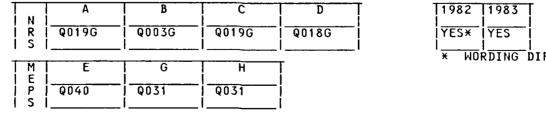
# DO YOU REMEMBER SEEING, HEARING, OR RECEIVING ANY ARMY ADVERTISING OR PROMOTIONAL MATERIAL BEFORE YOU ENLISTED: T114G - IN AN ARMY RECRUITING STATION?

## RAW DATA

CARD #	COLS	LENGTH
02	092-093	2
!	1	I I

SAS DATAS	ET
POSITION	96
1	

FREQ	PERCENT	VALUE	MEANING
42 2741 1528	1.0 63.6 35.4	0 1	NO RESPONSE NOT CHECKED CHECKED - IN AN ARMY RECRUITING STATION
4311	100.0	TOTALS	

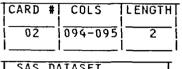


\* WORDING DIFFERS



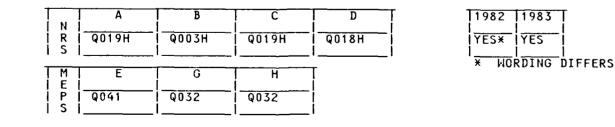
DO YOU REMEMBER SEEING, HEARING, OR RECEIVING ANY ARMY ADVERTISING OR PROMOTIONAL MATERIAL BEFORE YOU ENLISTED: T114H - AT SCHOOL?

## RAW DATA



POSITION	97

FREQ	PERCENT	VALUE	MEANING
42 2373 1896	1.0 55.0 44.0	0 1	NO RESPONSE NOT CHECKED CHECKED - AT SCHOOL
4311	100.0	TOTALS	



۰. **۲**.

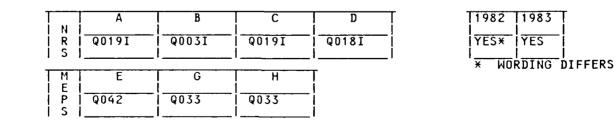
DO YOU REMEMBER SEEING, HEARING, OR RECEIVING ANY ARMY ADVERTISING OR PROMOTIONAL MATERIAL BEFORE YOU ENLISTED: T114I - FROM A FRIEND?

### RAW DATA

CARD	ŧ	COLS	LENGTH
02		096-097	2
I			II

SAS DATASET Position 98

FREQ	PERCENT	VALUE	MEANING
42	1.0	·	NO RESPONSE
2717	63.0	0	NOT CHECKED
1552	36.0	1	CHECKED - FROM A FRIEND
4311	100.0	TOTALS	



4 - 099

ويادي والموجع والمحاج والمراجع المارية

DO YOU REMEMBER SEEING, HEARING, OR RECEIVING ANY ARMY ADVERTISING OR PROMOTIONAL MATERIAL BEFORE YOU ENLISTED: T114J - NONE OF THE ABOVE.

# RAW DATA

CARD #	COLS	LENGTH
02	098-099	2
SAS DA		

FREQ	PERCENT	VALUE	MEANING
42	1.0	Å	NO RESPONSE
423	9.8		MULTIPLE RESPONSE ERROR
3553	82.4	0	NOT CHECKED
293	6.8	1	Checked – None of the Above
4311	100.0	TOTALS	

A   N     R   Q019J	B Q003J	C Q019J	D
		QUI9J 	Q018J   
M   E   E	G	H H	
P   Q043   S	Q034	Q034	

·\* •

1982	1983
NA	YES

# 4 - 100

11.5

DID YOU EVER RESPOND TO ANY OF THESE ARMY ADVERTISEMENTS: T115A - BY SENDING IN A CARD?

# RAW DATA

CARD #	COLS	LENGTH
02	100-101	2
		··
POSIT		i

1	1	
FREQ	PERCENT  VALUE   MEANING	

44 2841	1.0	Ō	NO RESPONSE NOT CHECKED
1426	33.1	1	CHECKED - BY SENDING IN A CARD
4311	100.0	TOTALS	

TO CHECK FOR OUT OF RANGE VALUES FOR THIS 'MARK ALL THAT APPLY' VARIABLE SEE THE FOLLOWING: L1\_T115.

TO CHECK FOR INCONSISTENCIES IN DATA, SEE THE FOLLOWING: L2A\_T115, L2B\_T115

N R S	A Q020A	B Q004A	C Q020A	D Q019A
M	Ē	G	н	Г I
I P I S	Q044	Q035	Q035	

1982	1983	ŗ
YESX	YES	
<u> </u>	I RDING I	 DIFFERS

DID YOU EVER RESPOND TO ANY OF THESE ARMY ADVERTISEMENTS: T115B - BY CALLING A TOLL FREE NUMBER?

# RAW DATA

CARD	#	COLS	LENGTH	
02	_	102-103	2	
11				

POSITION 101

FREQ | PERCENT| VALUE | MEANING

44	1.0		NO RESPONSE
3969	92.1	0	NOT CHECKED
298	6.9	1	CHECKED - BY CALLING A TOLL FREE NUMBER
4311	100.0	TOTALS	

TO CHECK FOR OUT OF RANGE VALUES FOR THIS 'MARK ALL THAT APPLY' VARIABLE SEE THE FOLLOWING: L1\_T115.

TO CHECK FOR INCONSISTENCIES IN DATA, SEE THE FOLLOWING: L2D\_T115

N R S	A Q020B	B Q004B	C Q020B	D Q019B
M E P S	E Q045	G Q036	H Q036	

1982	1983	ŗ
YESX	YES	
× WOI	RDING	DIFFERS

DID YOU EVER RESPOND TO ANY OF THESE ARMY ADVERTISEMENTS: T115C - BY CONTACTING AN ARMY RECRUITER?

# RAW DATA

CARD #	COLS	LENGTH
02	104-105	2
SAS DA	TASET ION 102	· ·

FREQ | PERCENT| VALUE | MEANING

44	1.0		NO RESPONSE
2348	54.5	0	Not checked
1919	44.5	1	Checked - by contacting an army recruiter
4311	100.0	TOTALS	

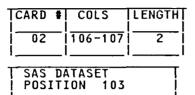
TO CHECK FOR OUT OF RANGE VALUES FOR THIS 'MARK ALL THAT APPLY' VARIABLE SEE THE FOLLOWING: L1\_T115.

N R S	A Q020C	B Q004C	C Q020C	D 
	E	G	н	'' Ţ
P S	Q046	Q037	Q037	1

1982	1983
YESX	YES
× WOF	RDING DIFFERS

DID YOU EVER RESPOND TO ANY OF THESE ARMY ADVERTISEMENTS: T115D - NONE OF THE ABOVE.

## RAW DATA



FREQ	PERCENT	VALUE	MEANING
44 610 2971 686	1.0 14.1 68.9 15.9	 A 0	NO RESPONSE MULTIPLE RESPONSE ERROR NOT CHECKED CHECKED - NONE OF THE ABOVE
4311	100.0	TOTALS	

TO CHECK FOR OUT OF RANGE VALUES FOR THIS 'MARK ALL THAT APPLY' VARIABLE SEE THE FOLLOWING: L1\_T115.

TO CHECK FOR INCONSISTENCIES IN DATA, SEE THE FOLLOWING: L2C\_T115

N R S	A Q020D	B Q004D	C Q020D	D Q019D
M E P S	E Q047	G Q038	H Q038	

1982	1983
NA	YES

WHAT DID YOU RECEIVE WHEN YOU SENT A CARD IN RESPONSE TO AN ARMY AD? T116A - I NEVER SENT A CARD IN RESPONSE TO AN ARMY AD.

### RAW DATA

1	CARD #	COLS	LENGTH
	02	108-109	2
ר	SAS D		'''
j	POSIT	ION 104	i

FREQ | PERCENTI VALUE | MEANING

	TERCENT	NALUL	INCALINO
88	2.0		NO RESPONSE
84	1.9	A	MULTIPLE RESPONSE ERROR
1746	40.5	i 0	NOT CHECKED
2393	55.5	1	CHECKED - I NEVER SENT A CARD IN RESPONSE TO AN
			ARMY AD
4311	100.0	TOTALS	

TO CHECK FOR OUT OF RANGE VALUES FOR THIS 'MARK ALL THAT APPLY' VARIABLE SEE THE FOLLOWING: L1\_T116.

1983

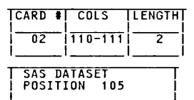
YES

TO CHECK FOR INCONSISTENCIES IN DATA, SEE THE FOLLOWING: L2B\_T115, L2C\_T115

N	A	В	С	D	1982
R   S	Q021A		Q021A	Q020A	NA
	· ·	·	·	۱۱ ۲	Ι
I M	E	G	Н		
I P I S				1	

WHAT DID YOU RECEIVE WHEN YOU SENT A CARD IN RESPONSE TO AN ARMY AD? T116B - I NEVER RECEIVED A RESPONSE IN THE MAIL FROM THE CARD I SENT IN.

## RAW DATA



FREQ | PERCENT| VALUE | MEANING

88 3986 237	2.0 92.5 5.5		NO RESPONSE NOT CHECKED CHECKED - I NEVER RECEIVED A RESPONSE IN T MAIL FROM THE CARD I SENT IN	THE
4311	100.0	TOTALS	· · · · · · · · · · · · · · · · · · ·	

TO CHECK FOR OUT OF RANGE VALUES FOR THIS 'MARK ALL THAT APPLY' VARIABLE SEE THE FOLLOWING: L1\_T116.

TO CHECK FOR INCONSISTENCIES IN DATA, SEE THE FOLLOWING: L2A\_T115

	A	В	С	D
N R S	Q021B		Q021B	QO20B
<u></u>	'	·G	Ч Гн	
M E P	E	G	H	-   -

1982	1983	
NA	YES	

WHAT DID YOU RECEIVE WHEN YOU SENT A CARD IN RESPONSE TO AN ARMY AD? TIIGC - LETTER TELLING ME LOCATION OF ARMY RECRUITING STATION.

# RAW DATA

Ţ	CARD #	COLS	LENGTH				
ļ	02	112-113	2				
Ţ	IIIII I SAS DATASET I POSITION 106						

İ

 FREQ
 PERCENT
 VALUE
 MEANING

 88
 2.0
 .
 NO RESPONSE

 3742
 86.8
 0
 NOT CHECKED

 481
 11.2
 1
 CHECKED - LETTER TELLING ME LOCATION OF ARMY

 4311
 100.0
 TOTALS

TO CHECK FOR OUT OF RANGE VALUES FOR THIS 'MARK ALL THAT APPLY' VARIABLE SEE THE FOLLOWING: L1\_T116.

TO CHECK FOR INCONSISTENCIES IN DATA, SEE THE FOLLOWING: L2A\_T115, L2A\_T118

N	A	B	С	D
R S	Q021C		Q021C	Q020C
M	E	G	н	ŗ

1982	1983
NA	YES
	1 1

WHAT DID YOU RECEIVE WHEN YOU SENT A CARD IN RESPONSE TO AN ARMY AD? T116D - A GIFT LIKE TUBE SOCKS OR WRIST BANDS.

# RAW DATA

Ţ	CARD	ŧ	CO	LS	LENGTH
	02	_	114	-11!	5 2
Ţ	SAS			ËT	_,,

POSITION 107

FREQ | PERCENT| VALUE | MEANING

88 3600	2.0		NO RESPONSE NOT CHECKED
623	14.5	Ĩ	CHECKED - A GIFT LIKE TUBE SOCKS OR WRIST BANDS
4311	100.0	TOTALS	

TO CHECK FOR OUT OF RANGE VALUES FOR THIS 'MARK ALL THAT APPLY' VARIABLE SEE THE FOLLOWING: L1\_T116.

TO CHECK FOR INCONSISTENCIES IN DATA, SEE THE FOLLOWING: L2A\_T115, L2B\_T118

	A	В	C	D
N R S	Q021D		Q021D	Q020D
12		l I		I I
M	E	G	Н	F
E				
i s				

3

WHAT DID YOU RECEIVE WHEN YOU SENT A CARD IN RESPONSE TO AN ARMY AD? T116E - A POSTER.

# RAW DATA

CARD #	COLS	LENGTH
02	116-117	2
SAS DA		·'

FREQ | PERCENT| VALUE | MEANING

İ

88	2.0		NO RESPONSE
4053	94.0	0	Not Checked
170	3.9	1	Checked - A Poster
4311	100.0	TOTALS	

TO CHECK FOR OUT OF RANGE VALUES FOR THIS 'MARK ALL THAT APPLY' VARIABLE SEE THE FOLLOWING: L1\_T116.

TO CHECK FOR INCONSISTENCIES IN DATA, SEE THE FOLLOWING: L2A\_T115, L2C\_T118

N R S	A Q021E	B	C Q021E	D Q020E
M	E	G	H	Г <u></u> . Г
P     S			 	1

1982	1983	ſ
NA	YES	
1		

WHAT DID YOU RECEIVE WHEN YOU SENT A CARD IN RESPONSE TO AN ARMY AD? TI16F - BOOKLET ABOUT ARMY SERVICE.

# RAW DATA

CARD	ŧ	COLS	LENGTH		
02	-	118-119	2		
·	'		··		
SAS DATASET POSITION 109					

1

FREQ | PERCENT| VALUE | MEANING

1

88	2.0		NO RESPONSE	_
3280	76.1	0	NOT CHECKED	
943	21.9	1	CHECKED - BOOKLET ABOUT ARMY SERVICE	
4311	100.0	TOTALS		_

TO CHECK FOR OUT OF RANGE VALUES FOR THIS 'MARK ALL THAT APPLY' VARIABLE SEE THE FOLLOWING: L1\_T116.

TO CHECK FOR INCONSISTENCIES IN DATA, SEE THE FOLLOWING: L2A\_T115, L2D\_T118, L2A\_T119

N	A	В	C	D
R	Q021F		Q021F	Q020F
1 3 1			·	!I <del>_</del>
I M	E	G	н 	1
P     S				

1982	1983
NA	YES
i i	1 1

WHAT DID YOU RECEIVE WHEN YOU SENT A CARD IN RESPONSE TO AN ARMY AD? T116G - BOOKLET ABOUT ARMY COLLEGE FUND.

# RAW DATA

ļ	CARD	ŧ	COLS	LENGTH
ļ	02	-	120-121	2
י ר				۱ <u></u> ۱
ļ			IN 110	

193555 C

FREQ | PERCENT| VALUE | MEANING

	2.0	 ō	NO RESPONSE NOT CHECKED
686	15.9	1	CHECKED - BOOKLET ABOUT ARMY COLLEGE FUND
4311	100.0	TOTALS	

TO CHECK FOR OUT OF RANGE VALUES FOR THIS 'MARK ALL THAT APPLY' VARIABLE SEE THE FOLLOWING: L1\_T116.

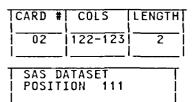
TO CHECK FOR INCONSISTENCIES IN DATA, SEE THE FOLLOWING: L2A\_T115, L2E\_T118, L2B\_T119

Γ		A	B	С	D
	N R S	Q021G		Q021G	Q020G
T	M	E	G	н	Г I
Ì	P S				

1982	1983	Ţ
NA	YES	
		1

WHAT DID YOU RECEIVE WHEN YOU SENT A CARD IN RESPONSE TO AN ARMY AD? T116H - A BUMPER STICKER.

# RAW DATA



FREQ | PERCENT| VALUE | MEANING

88	2.0		NO RESPONSE
4007	92.9	0	Not Checked
216	5.0	1	Checked - A bumper sticker
4311	100.0	TOTALS	

TO CHECK FOR OUT OF RANGE VALUES FOR THIS 'MARK ALL THAT APPLY' VARIABLE SEE THE FOLLOWING: L1\_T116.

TO CHECK FOR INCONSISTENCIES IN DATA, SEE THE FOLLOWING: L2A\_T115, L2F\_T118

	A	В	C	D
N   R   S	Q021H		Q021H	QOZOH
	·			「 <u>····································</u>
IM IE	E 	G	н	
ÌΡ.	i			
I S	l	l		

1982	1983	Ţ
NA	YES	i

WHAT DID YOU RECEIVE WHEN YOU SENT A CARD IN RESPONSE TO AN ARMY AD? T116I - ARMY BOOKCOVERS.

## RAH DATA

Ţ	CARD	#	COLS	LENGTH
1	02		124-125	2
-			·	
			ATASET ION 112	
İ				i

FREQ | PERCENT| VALUE | MEANING

88	2.0		NO RESPONSE
4078	94.6	0	NOT CHECKED
145	3.4	1	CHECKED - ARMY BOOKCOVERS
4311	100.0	TOTALS	

TO CHECK FOR OUT OF RANGE VALUES FOR THIS 'MARK ALL THAT APPLY' VARIABLE SEE THE FOLLOWING: L1\_T116.

TO CHECK FOR INCONSISTENCIES IN DATA, SEE THE FOLLOWING: L2A\_T115, L2G\_T118

N R S	A Q021I	B	C Q0211	D Q020I
M   E   P   S	E	<u> </u>	H	T 1 1

1982	1983	•
NA	YES -	

WHAT DID YOU RECEIVE WHEN YOU CALLED A TOLL FREE NUMBER IN RESPONSE TO AN ARMY AD? T117A - I NEVER CALLED A TOLL FREE NUMBER IN RESPONSE TO AN ARMY AD.

#### RAW DATA

TCARD	#	COLS	LENGTH
02		126-127	2
I		i	I I

SAS DATASET POSITION 113

FREQ	PERCENT	VALUE	MEANING
73 55 622 3561	1.7 1.3 14.4 82.6	A 0 1	NO RESPONSE MULTIPLE RESPONSE ERROR NOT CHECKED CHECKED - I NEVER CALLED A TOLL FREE NUMBER IN RESPONSE TO AN ARMY AD
4311	100.0	TOTALS	

TO CHECK FOR OUT OF RANGE VALUES FOR THIS 'MARK ALL THAT APPLY' VARIABLE SEE THE FOLLOWING: L1\_T117.

TO CHECK FOR INCONSISTENCIES IN DATA, SEE THE FOLLOWING: L2C\_T115

N R S	A QU22A	B	C Q022A	D Q021A	1982 NA	1983 YES
M E P. S	E	G	н			

WHAT DID YOU RECEIVE WHEN YOU CALLED A TOLL FREE NUMBER IN RESPONSE TO AN ARMY AD? T117B - I NEVER RECEIVED A RESPONSE TO THE CALL I MADE.

RAW DATA

CARD #		COLS	LENGTH	
02	—	128-129	2	
l				

SAS DATASET POSITION 114

FREQ	PERCENT	VALUE	MEANING
73 4105 133	1.7 95.2 3.1	0 1	NO RESPONSE NOT CHECKED CHECKED - I NEVER RECEIVED A RESPONSE TO THE CALL I MADE
4311	100.0	TOTALS	

TO CHECK FOR OUT OF RANGE VALUES FOR THIS 'MARK ALL THAT APPLY' VARIABLE SEE THE FOLLOWING: L1\_T117.

TO CHECK FOR INCONSISTENCIES IN DATA, SEE THE FOLLOWING: L2D\_T115

N R S	A Q022B	B	C Q022B	D Q021B
M   E   P	E	G	н	Ţ

1982	1983
NA	YES
1	11

WHAT DID YOU RECEIVE WHEN YOU CALLED A TOLL FREE NUMBER IN RESPONSE TO AN ARMY AD? T117C - LETTER TELLING ME LOCATION OF ARMY RECRUITING STATION.

#### RAW DATA

CARD	#	COLS	LENGTH
02	-	130-131	2
1 646			··

SAS DATASET POSITION 115

FREQ	PERCENT	VALUE	MEANING	
73	1.7		NO RESPONSE NOT CHECKED	
241	5.6	1	CHECKED - LETTER TELLING ME LOCATION OF RECRUITING STATION	ARMY
4311	100.0	TOTALS		

TO CHECK FOR OUT OF RANGE VALUES FOR THIS 'MARK ALL THAT APPLY' VARIABLE SEE THE FOLLOWING: L1\_T117.

TO CHECK FOR INCONSISTENCIES IN DATA, SEE THE FOLLOWING: L2D\_T115, L2A\_T118

Ţ	D	C	В	A	
-	Q021C	Q022C		Q022C	N   R     S
'	' <u></u>	·		··	
		H	G	E	
				I	P
		Н	G	E	M E P

1982	1983	Ţ
NA	YES	-
	TES	ł

WHAT DID YOU RECEIVE WHEN YOU CALLED A TOLL FREE NUMBER IN RESPONSE TO AN ARMY AD? T117D - A GIFT LIKE TUBE SOCKS OR WRIST BANDS.

#### RAW DATA

CARD	ł	COLS	LENGTH
03	-	012-013	2
I	-		

SAS DATASET POSITION 116

FREQ	PERCENT	VALUE	MEANING
73 4142 96	1.7 96.1 2.2	0 1	NO RESPONSE NOT CHECKED CHECKED - A GIFT LIKE TUBE SOCKS OR WRIST BANDS
4311	100.0	TOTALS	

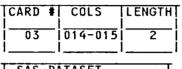
TO CHECK FOR OUT OF RANGE VALUES FOR THIS 'MARK ALL THAT APPLY' VARIABLE SEE THE FOLLOWING: L1\_T117.

TO CHECK FOR INCONSISTENCIES IN DATA, SEE THE FOLLOWING: L2D\_T115, L2B\_T118

	A	B	C	D	1982	1983
	Q022D		Q022D	Q021D	NA	YES
T M	Ē	G	н	'' Ţ	· ·	·
				1		

WHAT DID YOU RECEIVE WHEN YOU CALLED A TOLL FREE NUMBER IN RESPONSE TO AN ARMY AD? T117E - A POSTER.

#### RAW DATA



SAS DATASET POSITION 117

FREQ	PERCENT	VALUE	MEANING
73 4165 73	1.7 96.6 1.7	0 1	NO RESPONSE Not Checked Checked – A Poster
4311	100.0	TOTALS	

TO CHECK FOR OUT OF RANGE VALUES FOR THIS 'MARK ALL THAT APPLY' VARIABLE L1\_T117.

TO CHECK FOR INCONSISTENCIES IN DATA, SEE THE FOLLOWING: L2D\_T115, L2C\_T118

N R S	A Q022E	B	C Q022E	D Q021E
M   E   P   S	E 	G	Н	ſ

1983	ļ
YES	
YES	•

WHAT DID YOU RECEIVE WHEN YOU CALLED A TOLL FREE NUMBER IN RESPONSE TO AN ARMY AD? T117F - BOOKLET ABOUT ARMY SERVICE.

## RAW DATA

فكمكمك

CARD	COLS	LENGTH
03	016-017	2
SAS I POSIT	ATASET ION 118	

FREQ	PERCENT	VALUE	MEANING
73	1.7		NO RESPONSE
4022 216	93.3 5.0	0	NOT CHECKED Checked – booklet about army service
4311	100.0	TOTALS	

TO CHECK FOR OUT OF RANGE VALUES FOR THIS 'MARK ALL THAT APPLY' VARIABLE SEE THE FOLLOWING: L1\_T117.

TO CHECK FOR INCONSISTENCIES IN DATA, SEE THE FOLLOWING: L2D\_T115, L2D\_T118, L2A\_T119

A	В	С	D
Q022F		Q022F	Q021F
l			.!! - <del>7</del>
E	G	H	
			Ϊ
	A Q022F E	A B Q022F E G	A B C Q022F Q022F E G H

1982	1983
NA	YES

WHAT DID YOU RECEIVE WHEN YOU CALLED A TOLL FREE NUMBER IN RESPONSE TO AN ARMY AD? T117G - BOOKLET ABOUT ARMY COLLEGE FUND.

RA	W	DA	TA	

CARD	#	COLS	LENGTH
03	-	018-019	2
I			II

SAS DATASET POSITION 119

FREQ	PERCENT	VALUE	MEANING
73 4112 126	1.7 95.4 2.9	0 1	NO RESPONSE Not checked Checked - booklet about army college fund
4311	100.0	TOTALS	

TO CHECK FOR OUT OF RANGE VALUES FOR THIS 'MARK ALL THAT APPLY' VARIABLE SEE THE FOLLOWING: L1\_T117.

TO CHECK FOR INCONSISTENCIES IN DATA, SEE THE FOLLOWING: L2D\_T115, L2E\_T118, L2B\_T119

N	A	В	С	D	1982	1983
R	Q022G		Q022G	Q021G	NA	YES
TM	E	G	' ————————————————————————————————————	۲۲	۰	•
E						
s	ľ					

WHAT DID YOU RECEIVE WHEN YOU CALLED A TOLL FREE NUMBER IN RESPONSE TO AN ARMY AD? T117H - A BUMPER STICKER.

#### RAW DATA

CARD	#	COLS	LENGTH
03		020-021	2
			·

POSITION 120

FREQ	PERCENT	VALUE	MEANING
73 4174 64	1.7 96.8 1.5	0 1	NO RESPONSE NOT CHECKED CHECKED - A BUMPER STICKER
4311	100.0	TOTALS	

TO CHECK FOR OUT OF RANGE VALUES FOR THIS 'MARK ALL THAT APPLY' VARIABLE SEE THE FOLLOWING: L1\_T117.

TO CHECK FOR INCONSISTENCIES IN DATA, SEE THE FOLLOWING: L2D\_T115, L2F\_T118

N R S	A Q022H	B	C Q022H	D Q021H
M E P S	E	G	н	T

1982	1983
NA	YES

WHAT DID YOU RECEIVE WHEN YOU CALLED A TOLL FREE NUMBER IN RESPONSE TO AN ARMY AD? T117I - ARMY BOOKCOVERS.

#### RAW DATA

CARD	#	COLS	LENGTH
03	-	022-023	2
۱	_		

SAS DATASET POSITION 121

FREQ	PERCENT	VALUE	MEANING
73 4207 31	1.7 97.6 0.7	0 1	NO RESPONSE Not checked Checked - Army Bookcovers
4311	100.0	TOTALS	

TO CHECK FOR OUT OF RANGE VALUES FOR THIS 'MARK ALL THAT APPLY' VARIABLE SEE THE FOLLOWING: L1\_T117.

TO CHECK FOR INCONSISTENCIES IN DATA, SEE THE FOLLOWING: L2D\_T115, L2G\_T118

C	D	1982 1983
Q0221	Q021I	NA YES
	Т	۲ <u>ـــــ</u> ۲ <u>ـــــ</u> ۲
<b> </b>	-}	
	C Q0221 H	C D Q022I Q021I H

WHICH OF THESE ITEMS DID YOU USE OR APPRECIATE HAVING? T118A - I NEVER RECEIVED ANY OF THIS MATERIAL IN RESPONSE TO A TOLL FREE CALL OR CARD.

#### RAW DATA

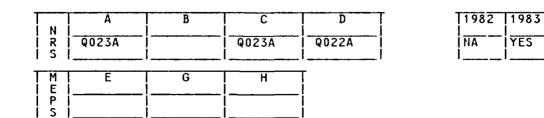
CARD #	COLS	LENGTH
03	024-025	2
I		I

I SAS DATAS	ET	
POSITION	122	

FREQ	PERCENT	VALUE	MEANING
139 44 2005	3.2 1.0 46.5	 A 0	NO RESPONSE MULTIPLE RESPONSE ERROR NOT CHECKED
2123	49.2 	TOTALS	CHECKED - I NEVER RECEIVED ANY OF THIS MATERIAL IN RESPONSE TO A TOLL FREE CALL OR CARD

TO CHECK FOR OUT OF RANGE VALUES FOR THIS 'MARK ALL THAT APPLY' VARIABLE SEE THE FOLLOWING: L1\_T118.

TO CHECK FOR INCONSISTENCIES IN DATA, SEE THE FOLLOWING: L2C\_T115



WHICH OF THESE ITEMS DID YOU USE OR APPRECIATE HAVING? T118B - LETTER TELLING ME LOCATION OF ARMY RECRUITING STATION.

# RAW DATA

CARD	#	COLS	LENGTH
03	-	026-027	2
	'	TASET	' <u></u> '

POSITION 123

FREQ	PERCENT	VALUE	MEANING
139 3784	3.2 87.8		NO RESPONSE NOT CHECKED
388	9.0	1	CHECKED - LETTER TELLING ME LOCATION OF ARMY RECRUITING STATION
4311	100.0	TOTALS	

TO CHECK FOR OUT OF RANGE VALUES FOR THIS 'MARK ALL THAT APPLY' VARIABLE SEE THE FOLLOWING: L1\_T118.

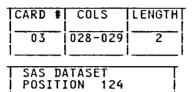
1983 YES

TO CHECK FOR INCONSISTENCIES IN DATA, SEE THE FOLLOWING: L2A\_T118

N	A	В	С	D	1982
R	Q023B		Q023B	Q022B	NA
Ţ-M-	E	G	' Н	''' T	1

WHICH OF THESE ITEMS DID YOU USE OR APPRECIATE HAVING? T118C - A GIFT LIKE TUBE SOCKS OR WRIST BANDS.

### RAW DATA



FREQ | PERCENT| VALUE | MEANING

139	3.2		NO RESPONSE
3610	83.7	0	NOT CHECKED
562	13.0	1	CHECKED - A GIFT LIKE TUBE SOCKS OR WRIST BANDS
4311	100.0	TOTALS	

TO CHECK FOR OUT OF RANGE VALUES FOR THIS 'MARK ALL THAT APPLY' VARIABLE SEE THE FOLLOWING: L1\_T118.

TO CHECK FOR INCONSISTENCIES IN DATA, SEE THE FOLLOWING: L2B\_T118

N R S	A Q023C	B	C Q023C	D Q022C
M   E   P   S	E	<u> </u>	н  н	

1982	1983	Γ
NA	YES	

WHICH OF THESE ITEMS DID YOU USE OR APPRECIATE HAVING? T118D - A POSTER.

### RAW DATA

CARD	#	COLS	LENGTH
03		030-031	2
T SAS	DA	TASET	'' 

POSITION 125

FREQ | PERCENT| VALUE | MEANING

139	3.2		NO RESPONSE
3929	91.1	0	NOT CHECKED
243	5.6	1	CHECKED - A POSTER
4311	100.0	- FOTALS	

TO CHECK FOR OUT OF RANGE VALUES FOR THIS 'MARK ALL THAT APPLY' VARIABLE SEE THE FOLLOWING: L1\_T118.

TO CHECK FOR INCONSISTENCIES IN DATA, SEE THE FOLLOWING: L2C\_T118

Ţ	A	В	C	D	<b>[</b> ]	1982	1983	ſ
	Q023D		Q023D	Q022D		NA	YES	
	Ε	G	н	۱ <u>ــــــ</u> ۲	I	·	I I	1

# WHICH OF THESE ITEMS DID YOU USE OR APPRECIATE HAVING? T118E - BOOKLET ABOUT ARMY SERVICE.

#### RAW DATA

CARD #	COLS	LENGTH
03	032-033	2
I		
SAS DA	ATASET	T
POSITI	[ON 126	1

FREQ	PERCENT	VALUE	MEANING

1 3 9	3.2		NO RESPONSE
3 2 5 8	75.6		NOT CHECKED
914 4311	21.2 	TOTALS	CHECKED - BOOKLET ABOUT ARMY SERVICE

TO CHECK FOR OUT OF RANGE VALUES FOR THIS 'MARK ALL THAT APPLY' VARIABLE SEE THE FOLLOWING: L1\_T118.

TO CHECK FOR INCONSISTENCIES IN DATA, SEE THE FOLLOWING: L2D\_T118

N   R   S	A Q023E	B	C Q023E	D Q022E
M   E   P   S	Е 	G	н	

1982	1983	Ţ
NA	YES	

WHICH OF THESE ITEMS DID YOU USE OR APPRECIATE HAVING? T118F - BOOKLET ABOUT ARMY COLLEGE FUND.

## RAW DATA

Ţ	CARD #	COLS	LENGTH
l	03	034-035	2
T.	<u> </u>	1	ا۱ 
	POSIT	ATASET ION 127	

FREQ | PERCENT| VALUE | MEANING

139	3.2		NO RESPONSE
3526	81.8	0	Not checked
646	15.0	1	Checked - booklet about Army college fund
4311	100.0	TOTALS	

TO CHECK FOR OUT OF RANGE VALUES FOR THIS 'MARK ALL THAT APPLY' VARIABLE SEE THE FOLLOWING: L1\_T118.

TO CHECK FOR INCONSISTENCIES IN DATA, SEE THE FOLLOWING: L2E\_T118

N R S	A Q023F	B	C Q023F	D Q022F
M E P	E	G	H	Т -

1982	1983
NA	YES
	1

WHICH OF THESE ITEMS DID YOU USE OR APPRECIATE HAVING? T118G - A BUMPER STICKER.

# RAW DATA

Ţ	CARD	ŧ	COLS	LENGTH
	03	-	036-037	2
T	SAS Posi		TASET ION 128	

FREQ	PERCENT	VALUE	MEANING
139 3934 238	3.2 91.3 5.5		NO RESPONSE Not checked Checked - A bumper sticker
4311	100.0	TOTALS	

TO CHECK FOR OUT OF RANGE VALUES FOR THIS 'MARK ALL THAT APPLY' VARIABLE SEE THE FOLLOWING: L1\_T118.

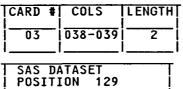
TO CHECK FOR INCONSISTENCIES IN DATA, SEE THE FOLLOWING: L2F\_T118

N R S	A Q023G	B	C Q023G	D Q022G
M   E   P   S	E	G	Н	

1982	1983	Γ
NA	YES	

WHICH OF THESE ITEMS DID YOU USE OR APPRECIATE HAVING? T118H - ARMY BOOKCOVERS.

## RAW DATA



FREQ | PERCENT| VALUE | MEANING

139	3.2		NO RESPONSE
3957	91.8	0	Not checked
215	5.0	1	Checked – Army Bookcovers
4311	100.0	TOTALS	

TO CHECK FOR OUT OF RANGE VALUES FOR THIS 'MARK ALL THAT APPLY' VARIABLE SEE THE FOLLOWING: L1\_T118.

TO CHECK FOR INCONSISTENCIES IN DATA, SEE THE FOLLOWING: L2G\_T118

N   R   Q023H S	B B	Q023H	D Q022H
M E E	G	H	T

ļ	1983	1982
-¦	YES	NA
	YES	NA

DID EITHER OF THESE ITEMS HELP YOU DECIDE TO ENLIST IN THE ARMY? T119A - I NEVER RECEIVED ANY OF THIS MATERIAL IN RESPONSE TO A TOLL FREE CALL OR CARD.

## RAW DATA

CARD	#	COLS	LENGTH
03	-	040-041	2
	D	TASET	'' 

I JUS DULLAS	
POSITION	130
L LOTITON	130
t	

FREQ	PERCENT	VALUE	MEANING
91 25 2493 1702	2.1 0.6 57.8 39.5	Å 0 1	NO PESPONSE MULTIPLE RESPONSE ERROR NOT CHECKED CHECKED - I NEVER RECEIVED ANY OF THIS MATERIAL IN RESPONSE TO A TOLL FREE CALL OR CARD
4311	100.0	TOTALS	

TO CHECK FOR OUT OF RANGE VALUES FOR THIS 'MARK ALL THAT APPLY' VARIABLE SEE THE FOLLOWING: L1\_T119.

TO CHECK FOR INCONSISTENCIES IN DATA, SEE THE FOLLOWING: L2C\_T115

N R S	A Q024A	B B	C Q024A	D Q023A
M	E	G	H	T -
P   S				

1982	1983	Ţ
NA	YES	

DID EITHER OF THESE ITEMS HELP YOU DECIDE TO ENLIST IN THE ARMY? T119B - BOOKLET ABOUT ARMY SERVICE.

RAW DATA

CARD #	COLS	LENGTH
03	042-043	2
T SAS DA		·
POSITI		

FREQ | PERCENT| VALUE | MEANING

91	2.1		NO RESPONSE
3340	77.5	0	Not checked
880	20.4	1	Checked - booklet about army service
4311	100.0	TOTALS	

TO CHECK FOR OUT OF RANGE VALUES FOR THIS 'MARK ALL THAT APPLY' VARIABLE SEE THE FOLLOWING: L1\_T119.

TO CHECK FOR INCONSISTENCIES IN DATA, SEE THE FOLLOWING: L2A\_T119

N R S	A Q024B	B	C Q024B	D Q023B
M E P S	E	<u> </u>	Н	Ţ

1982	1983
NA	YES
I	11

DID EITHER OF THESE ITEMS HELP YOU DECIDE TO ENLIST IN THE ARMY? T119C - BOOKLET ABOUT ARMY COLLEGE FUND.

## RAW DATA

CARD	COLS	LENGTH
03	044-045	2
	DATASET TION 132	·

FREQ | PERCENT| VALUE | MEANING

91	2.1		NO RESPONSE
3594	83.4	0	Not checked
626	14.5	1	Checked - booklet about army college fund
4311	100.0	TOTALS	

TO CHECK FOR OUT OF RANGE VALUES FOR THIS 'MARK ALL THAT APPLY' VARIABLE SEE THE FOLLOWING: L1\_T119.

TO CHECK FOR INCONSISTENCIES IN DATA, SEE THE FOLLOWING: L2B\_T119

N	A	В	С	D
R	Q024C		Q024C	Q023C
M	E	G	н	Ţ
I E I I P		·		-

1982	1983
NA	YES

DID EITHER OF THESE ITEMS HELP YOU DECIDE TO ENLIST IN THE ARMY? T119D - NEITHER OF THESE ITEMS.

## RAW DATA

and the second states of the second

CARD #	COLS	LENGTH
03	046-047	2
	ATASET ION 133	··

FREQ | PERCENT| VALUE | MEANING

	2.1		NO RESPONSE
2951	68.5	0	NOT CHECKED
1269	29.4	1	CHECKED - NEITHER OF THESE ITEMS
4311	100.0	TOTALS	

TO CHECK FOR OUT OF RANGE VALUES FOR THIS 'MARK ALL THAT APPLY' VARIABLE SEE THE FOLLOWING: L1\_T119.

N	A	В	С	D
R	Q024D		Q024D	Q023D
5		·		11
M	E	G	Н	T
iōi		·		i

1982	1983
NA	YES

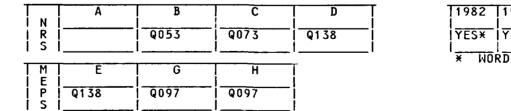
T142 - HOW DID THE PEOPLE LISTED BELOW GENERALLY FEEL ABOUT YOUR ENLISTING IN THE ARMY? - FATHER (OR MALE GUARDIAN).

RAW DATA

CARD #	COLS	LENGTH
03	048-049	2
		··

ļ	POSITION 134	
Ł		

FREQ	PERCENT	VALUE	MEANING
875	20.3	i	NO RESPONSE
_8	0.2	A	MULTIPLE RESPONSE ERROR
31	0.7	В	OUT OF RANGE
434	10.1	1	DOES NOT APPLY
297	6.9	2	DID NOT TALK TO THE PERSON(S) ABOUT ENLISTING
1368	31.7	3	PERSON(S) LISTED MOSTLY THOUGHT IT WAS A VERY GOOD IDEA
953	22.1	4	PERSON(S) LISTED MOSTLY THOUGHT IT WAS A GOOD
195	4.5	5	PERSON(S) LISTED MOSTLY THOUGHT IT WAS NOT A GOOD IDEA
91	2.1	6	PERSON(S) LISTED MOSTLY THOUGHT IT WAS A BAD
59	1.4	7	PERSON(S) LISTED MOSTLY THOUGHT IT WAS A VERY BAD IDEA
4311	100.0	TOTALS	



T1982 1983 T YESX YES X WORDING DIFFERS

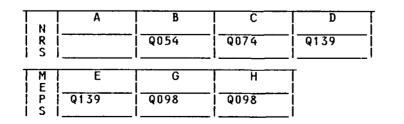
T143 - HOW DID THE PEOPLE LISTED BELOW GENERALLY FEEL ABOUT YOUR ENLISTING IN THE ARMY? - MOTHER (OR FEMALE GUARDIAN).

#### RAW DATA

CARD	COLS	LENGTH
03	050-051	2
	NATASET	''

SAS DATASET POSITION 135

FREQ	PERCENT	VALUE	MEANING
878	20.4	 ·	NO RESPONSE
10	0.2	A	MULTIPLE RESPONSE ERROR
22	0.5	B	OUT OF RANGE
230	5.3	1	DOES NOT APPLY
223	5.2	2	DID NOT TALK TO THE PERSON(S) ABOUT ENLISTING IN THE ARMY
1269	29.4	3	PERSON(S) LISTED MOSTLY THOUGHT IT WAS A VERY GOOD IDEA
1120	26.0	4	PERSON(S) LISTED MOSTLY THOUGHT IT WAS A GOOD
362	8.4	5	PERSON(S) LISTED MOSTLY THOUGHT IT WAS NOT A GOOD IDEA
115	2.7	6	PERSON(S) LISTED MOSTLY THOUGHT IT WAS A BAD
82	1.9	7	PERSON(S) LISTED MOSTLY THOUGHT IT WAS A VERY BAD IDEA
4311	100.0	TOTALS	



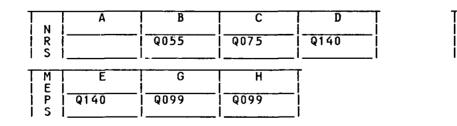
1982	1983	Ţ
YESX	YES	-
× WO	RDING	_  DIFFERS

T146 - HOW DID THE PEOPLE LISTED BELOW GENERALLY FEEL ABOUT YOUR ENLISTING IN THE ARMY? - FRIEND(S) WITH ARMY EXPERIENCE.

#### RAW DATA

CARD #	COLS	LENGTH
03	052-053	2
SAS DA		

FREQ	PERCENT	VALUE	MEANING
906	21.0	 Å	NO RESPONSE MULTIPLE RESPONSE ERROR
20 489	0.5	B 1	OUT OF RANGE Does not apply
286	6.6	2	DID NOT TALK TO THE PERSON(S) ABOUT ENLISTING IN THE ARMY
1058	24.5	3	PERSON(S) LISTED MOSTLY THOUGHT IT WAS A VERY GOOD IDEA
1013	23.5	4	PERSON(S) LISTED MOSTLY THOUGHT IT WAS A GOOD
271	6.3	5	PERSON(S) LISTED MOSTLY THOUGHT IT WAS NOT A GOOD IDEA
150	3.5	6	PERSON(S) LISTED MOSTLY THOUGHT IT WAS A BAD
106	2.5	7	PERSON(S) LISTED MOSTLY THOUGHT IT WAS A VERY BAD IDEA
4311	100.0	TOTALS	





T147 - HOW DID THE PEOPLE LISTED BELOW GENERALLY FEEL ABOUT YOUR ENLISTING IN THE ARMY? - FRIEND(S) WITH OTHER MILITARY EXPERIENCE.

RAW DATA

CARD	#	COLS	LENGTH
03	-	054-055	2
		TACET	··

ł	SAS DATAS		
1	POSITION	137	
1			

FREQ	PERCENT	VALUE	MEANING
906	21.0		NO RESPONSE
9	0.2	Á	MULTIPLE RESPONSE ERROR
8	0.2 I	В	OUT OF RANGE
622	14.4	1	DOES NOT APPLY
318	7.4	2	DID NOT TALK TO THE PERSON(S) ABOUT ENLISTING IN THE ARMY
979	22.7	3	PERSON(S) LISTED MOSTLY THOUGHT IT WAS A VERY GOOD IDEA
967	22.4	4	PERSON(S) LISTED MOSTLY THOUGHT IT WAS A GOOD
275	6.4	5	PERSON(S) LISTED MOSTLY THOUGHT IT WAS NOT A
129	3.0	6	PERSON(S) LISTED MOSTLY THOUGHT IT WAS A BAD
98	2.3	7	PERSON(S) LISTED MOSTLY THOUGHT IT WAS A VERY BAD IDEA
4311	100.0	TOTALS	

A	В	C	D
	Q056	Q076	Q141
· ·	·	۱ <u></u>	··
E	G	Н	Ţ
<b>W</b> 141	<b>W</b> 100	เผาบย	
	A E E 	E G	E G H

1982	1983	Ţ
YES*	YES	
1 <u>× WO</u> I	RDING	.I DIFFERS

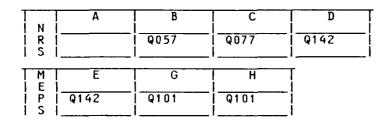
T148 - HOW DID THE PEOPLE LISTED BELOW GENERALLY FEEL ABOUT YOUR ENLISTING IN THE ARMY? - FRIEND(S) WITH NO MILITARY EXPERIENCE.

## RAW DATA

CARD	#	COLS	LENGTH
03	-	056-057	2
I	_ 1		۱ <u> </u>

SAS DATASET POSITION 138

FREQ	PERCENT	VALUE	MEANING
913	21.2		NO RESPONSE
		:	
14	0.3	A	MULTIPLE RESPONSE ERROR
11	0.3	B	OUT OF RANGE
258	6.0	1 1	DOES NOT APPLY
309	7.2	Ż İ	DID NOT TALK TO THE PERSON(S) ABOUT ENLISTING
507	/ · C		IN THE ARMY
(00	44.0	-	
699	16.2	3	PERSON(S) LISTED MOSTLY THOUGHT IT WAS A VERY
			GOOD IDEA
923	21.4	4	PERSON(S) LISTED MOSTLY THOUGHT IT WAS A GOOD
			IDEA
568	13.2	5	
200	13.4	ן כ	PERSON(S) LISTED MOSTLY THOUGHT IT WAS NOT A
			GOOD IDEA
341	7.9	6	PERSON(S) LISTED MOSTLY THOUGHT IT WAS A BAD
		i i	IDEA
275	6.4	7 İ	PERSON(S) LISTED MOSTLY THOUGHT IT WAS A VERY
215	0.4		
		1	BAD IDEA
4311	100.0	TOTALS	



1982	1983	ŗ
YESX	YES	
<u>× WO</u> I	I RDING I	 DIFFERS

T152 - HOW DID THE PEOPLE LISTED BELOW GENERALLY FEEL ABOUT YOUR ENLISTING IN THE ARMY? - YOUR CO-WORKERS.

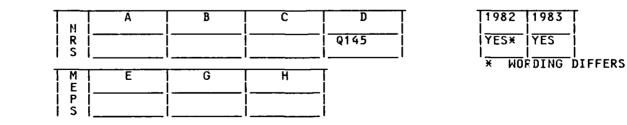
RAW DATA

CARD	#	COLS	LENGTH
03	-	058-059	2
·	<sup>1</sup>		۱۱ ۲

SAS DATASET POSITION 139

 $\mathbf{v}_{i}^{*}$ 

FREQ	PERCENT	VALUE	MEANING
1138	26.4		NO RESPONSE
9	0.2	Å	MULTIPLE RESPONSE ERROR
16	0.4	B	OUT OF RANGE
1146	26.6	1	DOES NOT APPLY
· · · · •			
336	7.8	2	DID NOT TALK TO THE PERSON(S) ABOUT ENLISTING
1			IN THE ARMY
531	12.3	3	PERSON(S) LISTED MOSTLY THOUGHT IT WAS A VERY
	i i	i	GOOD IDEA
711	16.5 İ	4	PERSON(S) LISTED MOSTLY THOUGHT IT WAS A GOOD
			IDEA
238	5.5	5	PERSON(S) LISTED MOSTLY THOUGHT IT WAS NOT A
230	5.5	2	
			GOOD IDEA
106	2.5	6	PERSON(S) LISTED MOSTLY THOUGHT IT WAS A BAD
			IDEA
80	1.9	7	PERSON(S) LISTED MOSTLY THOUGHT IT WAS A VERY
		-	BAD IDEA
4311	100.0	TOTALS	
111	1 100.0 1	TOTALS	



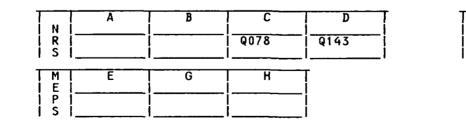
T153 - HOW DID THE PEOPLE LISTED BELOW GENERALLY FEEL ABOUT YOUR ENLISTING IN THE ARMY? - YOUR FELLOW STUDENTS.

#### RAW DATA

Sec. Sec. S

CARD #	COLS	LENGTH
03	060-061	2
SAS DA		· •

FREQ	PERCENT	VALUE	MEANING
931	21.6	•	NO RESPONSE
16	0.4		MULTIPLE RESPONSE ERROR
6	0.1	B	OUT OF RANGE
518	12.0	1	DOES NOT APPLY
359	8.3	2	DID NOT TALK TO THE PERSON(S) ABOUT ENLISTING IN THE ARMY
651	15.1	3	PERSON(S) LISTED MOSTLY THOUGHT IT WAS A VERY GOOD IDEA
914	21.2	4	PERSON(S) LISTED MOSTLY THOUGHT IT WAS A GOOD
490	11.4	5	PERSON(S) LISTED MOSTLY THOUGHT IT WAS NOT A GOOD IDEA
252	5.8	6	PERSON(S) LISTED MOSTLY THOUGHT IT WAS A BAD
174	4.0	7	PERSON(S) LISTED MOSTLY THOUGHT IT WAS A VERY BAD IDEA
4311	100.0	TOTALS	



1982	1983	T
NA	YES	ļ

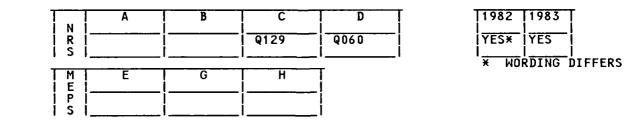
T154 - HOW MANY OF YOUR BROTHERS AND SISTERS HAVE SERVED IN THE ARMY OR ANOTHER SERVICE? (INCLUDE ANY STEPBROTHERS AND STEPSISTERS).

# RAW DATA

CARD #	COLS	LENGTH
03	062-063	2
SAS D POSIT	ATASET ION 141	

 $\sim$ 

FREQ	PERCENT	VALUE	MEANING
98	2.3		NO RESPONSE
19	0.4	A	MULTIPLE RESPONSE ERROR
27	0.6	B	OUT OF RANGE
2712	62.9	0	NONE
769	17.8	1	1
332	7.7	2	2
176	4.1	3	3
91	2.1	4	4
37	0.9	5	5
50	1.2	6	6 OR MORE
	lİ		
4311	100.0	TOTALS	



4 - 142

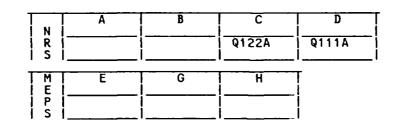
HAS YOUR FATHER (OR MALE GUARDIAN) EVER SERVED OR IS HE NOW SERVING IN THE MILITARY? T157A - NOT TO MY KNOWLEDGE OR DOESN'T APPLY.

### RAW DATA

CARD	COLS	LENGTH
03	064-065	2
I	·'	II

SAS DATASET Position 142

FREQ	PERCENT	VALUE	MEANING
223 14 2486 1588 4311	5.2 0.3 57.7 36.8	Å 0 1 TOTALS	NO RESPONSE MULTIPLE RESPONSE ERROR NOT CHECKED CHECKED - NOT TO MY KNOWLEDGE OR DOESN'T APPLY





والمراجع والمراجع والمراجع والمراجع والمراجع والمراجع والمراجع والمراجع والمراجع والمراجع والمراجع والمراجع وال

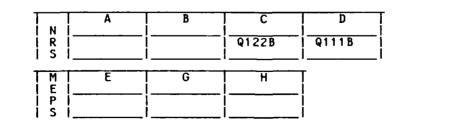
HAS YOUR FATHER (OR MALE GUARDIAN) EVER SERVED OR IS HE NOW SERVING IN THE MILITARY? T157B - ARMY (REGULAR ACTIVE DUTY).

#### RAW DATA

CARD	COLS	LENGTH
03	066-067	2
SAS	DATASET	·'

POSITION 143

FREQ	PERCENT	VALUE	MEANING
223 2921 1167	5.2 67.8 27.1	0 1	NO RESPONSE Not checked Checked - Army (regular active duty)
4311	100.0	TOTALS	



1982	1983	Ţ
YESX	YES	-
<u></u>	RDING	_  DIFFERS

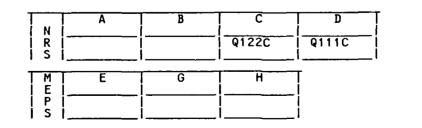
HAS YOUR FATHER (OR MALE GUARDIAN) EVER SERVED OR IS HE NOW SERVING IN THE MILITARY? T157C - ARMY RESERVE.

#### RAW DATA

CARD	#	COLS	LENGTH
03		068-069	2
SAS	D	TASET	

PUS 	 144	l		
EPEO	CENTI	VALUE	,	MEANTNO

FREW	PERCENT	VALUE	MEANING
223	5.2	 0	NO RESPONSE NOT CHECKED
242	5.6	1	CHECKED - ARMY RESERVE
4311	100.0	TOTALS	



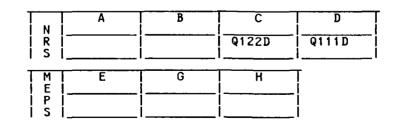


HAS YOUR FATHER (OR MALE GUARDIAN) EVER SERVED OR IS HE NOW SERVING IN THE MILITARY? T157D - ARMY NATIONAL GUARD.

#### RAW DATA

CARD	#	COLS	LENGTH
03	_	070-071	2
SAS POSI		ATASET ION 145	

FREQ	PERCENT	VALUE	MEANING
223 3781 307	5.2 87.7 7.1	0 1	NO RESPONSE Not checked Checked - Army National Guard
4311	100.0	TOTALS	





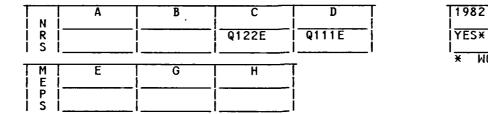
HAS YOUR FATHER (OR MALE GUARDIAN) EVER SERVED OR IS HE NOW SERVING IN THE MILITARY? T157E - AIR FORCE (REGULAR ACTIVE DUTY).

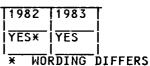
## RAW DATA

X.

CARD	COLS	LENGTH
03	072-073	2
	DATASET TION 146	· ·

FREQ	PERCENT	VALUE	MEANING	
223 3759 329	5.2 87.2 7.6	0 1	NO RESPONSE Not Checked Checked - Air Force (regular active du	 JTY)
4311	100.0	TOTALS		





HAS YOUR FATHER (OR MALE GUARDIAN) EVER SERVED OR IS HE NOW SERVING IN THE MILITARY? T157F - AIR FORCE RESERVE OR AIR NATIONAL GUARD.

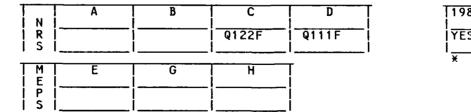
# RAW DATA

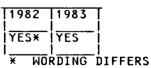
CARD #	COLS	LENGTH
03	074-075	2
ـــــــــــــــــــــــــــــــــــــ	۱ <u></u>	اا

SAS DATASET POSITION 147

1.5.1.

FREQ	PERCENT	VALUE	MEANING
223 4031 57	5.2 93.5 1.3		NO RESPONSE NOT CHECKED CHECKED - AIR FORCE RESERVE OR AIR NATIONAL GUARD
4311	100.0	TOTALS	





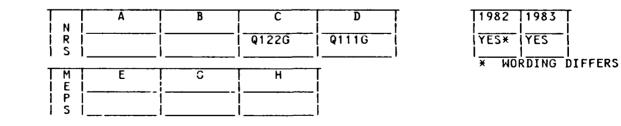
HAS YOUR FATHER (OR MALE GUARDIAN) EVER SERVED OR IS HE NOW SERVING IN THE MILITARY? T157G - NAVY (REGULAR ACTIVE DUTY).

#### RAW DATA

CARD	#	COLS	LENGTH
03		076-077	2
		TASET	··

POSITION 148

FREQ	PERCENT	VALUE	MEANING
223 3696 392	5.2 85.7 9.1	0 1	NO RESPONSE Not checked Checked - Navy (regular active duty)
4311	100.0	TOTALS	

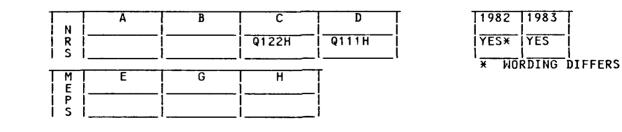


HAS YOUR FATHER (OR MALE GUARDIAN) EVER SERVED OR IS HE NOW SERVING IN THE MILITARY? T157H - NAVY RESERVE.

#### RAW DATA

CARD	#	COLS	LENGTH
03	-	078-079	2
SAS DATASET     POSITION			

FREQ	PERCENT	VALUE	MEANING
223 4022	5.2 93.3	 ò	NO RESPONSE NOT CHECKED
66	1.5	1	CHECKED - NAVY RESERVE
4311	100.0	TOTALS	



4 - 150

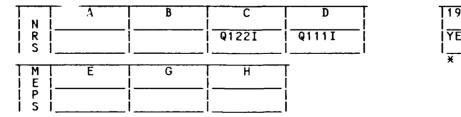
HAS YOUR FATHER (OR MALE GUARDIAN) EVER SERVED OR IS HE NOW SERVING IN THE MILITARY? T157I - MARINES (REGULAR ACTIVE DUTY).

#### RAW DATA

-	CARD	#	COLS	LENGTH
	03	_	080-081	2
T SAS DATASET				

POSITION 150

FREQ	PERCENT	VALUE	MEANING
223 3960 128	5.2 91.9 3.0	 0 1	NO RESPONSE NOT CHECKED CHECKED - MARINES (REGULAR ACTIVE DUTY)
4311	100.0	TOTALS	





and a content of

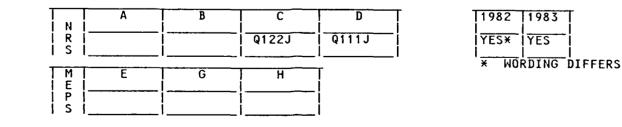
HAS YOUR FATHER (OR MALE GUARDIAN) EVER SERVED OR IS HE NOW SERVING IN THE MILITARY? T157J - MARINE RESERVE.

# RAW DATA

CARD	#	COLS	LENGTH
03	_	082-083	2
I			

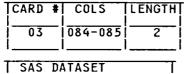
SAS DATASET POSITION 151

FREQ	PERCENT	VALUE	MEANING
223 4056 32	5.2 94.1 0.7	0 1	NO RESPONSE NOT CHECKED CHECKED - MARINE RESERVE
4311	100.0	TOTALS	



T163 - WHAT IS THE HIGHEST LEVEL OF SCHOOL YOUR FATHER (OR MALE GUARDIAN) COMPLETED?

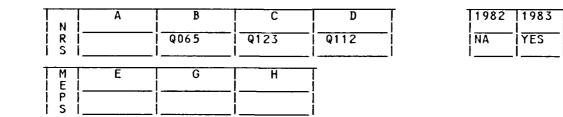
KAN DAIA	R	AW	DA	TΑ
----------	---	----	----	----



POSITI	ON	152

and the second states and the second second

FREQ	PERCENT	VALUE	MEANING
227	5.3		NO RESPONSE
23	0.5	Á	MULTIPLE RESPONSE ERROR
378	8.8	1	8TH GRADE OR BELOW
273	6.3	2	9TH GRADE
283	6.6	3	10TH GRADE
289	6.7	4	11TH GRADE
1071	24.8	5	12TH GRADE
175	4.1	6	1 YEAR OF COLLEGE
260	6.0	7	2 YEARS OF COLLEGE
89	2.1	8	3 YEARS OF COLLEGE
539	12.5	9	4 OR MORE YEARS OF COLLEGE
704	16.3	10	I DON'T KNOW
	!!		
4311	100.0	TOTALS	



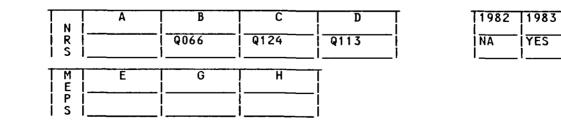
# 4 ~ 153

T164 - WHAT IS THE HIGHEST DIPLOMA OR DEGREE THAT YOUR FATHER (OR MALE GUARDIAN) HAS?

# RAW DATA

CARD	#	COLS	LENGTH
03	-	086-087	2
		TASET ION 153	··

FREQ	PERCENT	VALUE	MEANING
269 22 198	6.2 0.5 4.6	Á B	NO RESPONSE MULTIPLE RESPONSE ERROR OUT OF RANGE
375	8.7	1 2	MASTERS, DOCTORATE, OR PROFESSIONAL B.A. OR B.S. DEGREE
332	7.7	3	ASSOCIATE DEGREE (A.A.) FROM A JUNIOR OR COMMUNITY COLLEGE
1067	24.8	4	A HIGH SCHOOL DIPLOMA
228	5.3	5	A GED CERTIFICATE
1481	34.4	6	I DON'T KNOW
4311	100.0	TOTALS	



4 - 154

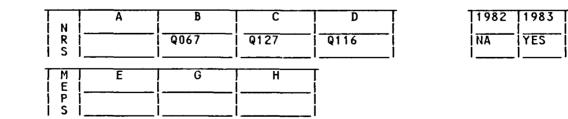
T165 - WHAT IS THE HIGHEST LEVEL OF SCHOOL YOUR MOTHER (OR FEMALE GUARDIAN) COMPLETED?

CARD #	COLS	LENGTH
03	088-089	2
·	I	۱۱

SAS DATASET POSITION 154

والمراجع والمراجع والمراجع والمراجع والمراجع والمراجع والمراجع والمراجع والمراجع والمراجع والمراجع والمراجع وال

FREQ	PERCENT	VALUE	MEANING
323 59 276 239 318 298 1315 218 299 71 350 545	7.5 1.4 6.4 5.5 7.4 6.9 30.5 5.1 6.9 1.6 8.1 12.6	A 1 2 3 4 5 6 7 8 9 10	NO RESPONSE MULTIPLE RESPONSE ERROR 8TH GRADE OR BELOW 9TH GRADE 10TH GRADE 11TH GRADE 12TH GRADE 1 YEAR OF COLLEGE 2 YEARS OF COLLEGE 3 YEARS OF COLLEGE 4 OR MORE YEARS OF COLLEGE I DON'T KNOW
4311	100.0	TOTALS	

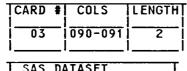


4 - 155

بالمرجع والمشامل في

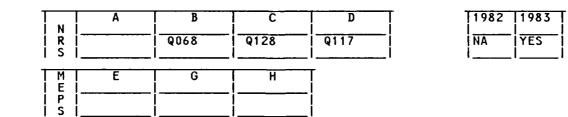
T166 - WHAT IS THE HIGHEST DIPLOMA OR DEGREE THAT YOUR MOTHER (OR FEMALE GUARDIAN) HAS?

# RAW DATA



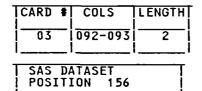
SAS DATASET Position 155

FREQ	PERCENT	VALUE	MEANING
346 23 223	8.0 0.5 5.2	Å Å	NO RESPONSE Multiple response error Out of range
256	5.9	1	MASTERS, DOCTORATE, OR PROFESSIONAL
337 372	7.8	2	B.A. OR B.S. DEGREE ASSOCIATE DEGREE (A.A.) FROM A JUNIOR OR
1307	30.3	4	COMMUNITY COLLEGE A HIGH SCHOOL DIPLOMA
233	5.4	5	A GED CERTIFICATE
1214	28.2	6	I DON'T KNOW
4311	100.0	TOTALS	······································



T167 - WHAT TYPE OF WORK DOES YOUR FATHER (OR MALE GUARDIAN) DO? (IF DECEASED, INDICATE HIS LAST JOB.)

RAW DATA



FREQ	PERCENT	VALUE	MEANING
376	8.7		NO RESPONSE
35	0.8	Á	MULTIPLE RESPONSE ERROR
728	16.9	i Bi	OUT OF RANGE
104	2.4	12	SALESWORKER
93	2.2	12 13	OFFICE OR CLERICAL WORKER
69	1.6	14	SERVICE OR RESTAURANT WORKER
499	11.6	15	TRADES OR CRAFTS WORKER
220	5.1	16	TRANSPORTATION OPERATOR
265	6.1	17	MANUFACTURING OR PRODUCING
118	2.7	18	PROTECTION SERVICE
10	0.2	19	ART, ENTERTAINMENT, RECREATION
352	8.2	20	LABORER, EXCEPT ON FARM
44	1.0	23	FARM LABORER
32	0.7	24	PARAPROFESSIONAL
221	5.1	25	PROFESSIONAL
178	4.1	26	TECHNICAL
169	3.9	27	MANAGER OR ADMINISTRATOR, EXCEPT ON FARM
202	4.7	28	OWNER OR PROPRIETOR
48	1.1	29	FARMER OR FARM MANAGER
38	0.9	34	MILITARY OFFICER
59	1.4	35	MILITARY ENLISTED
39	0.9	45	DOES NOT WORK FOR PAY OR HOMEMAKER
186	4.3	46	WORKS FOR PAY BUT I AM NOT SURE WHICH CATEGORY
226	5.2	47	NOT APPLICABLE
	l	ll	
4311	100.0	TOTALS	

N	Α	B	C	D
R     S		Q064	Q125	Q114
M	Ε	G	I Н	Ţ
P     S			 	

1982	1983
NA	YES

T168 - WHAT TYPE OF WORK DOES YOUR MOTHER (OR FEMALE GUARDIAN) DO? (IF DECEASED, INDICATE HER LAST JOB.)

### RAW DATA

RD	#	COLS	LENGTH
03	-	094-095	2
		TASET ION 157	·'

FREQ	PERCENT	VALUE	MEANING
405	9.4		NO RESPONSE
29	0.7		MULTIPLE RESPONSE ERROR
844	19.6	I A I I B I	OUT OF RANGE
124	2.9	12	SALESWORKER
526	12.2	13	OFFICE OR CLERICAL WORKER
	6.7		SERVICE OR RESTAURANT WORKER
289		14 15	
38	0.9		TRADES OR CRAFTS WORKER
25	0.6	16	TRANSPORTATION OPERATOR
207	4.8	17	MANUFACTURING OR PRODUCING
28	0.6	18	PROTECTION SERVICE
20	0.5	19	ART, ENTERTAINMENT, RECREATION
80	1.9	20	LABORER, EXCEPT ON FARM
13	0.3	23	FARM LABORER
239	5.5	24	PARAPROFESSIONAL
200	4.6	25	PROFESSIONAL
71	1.6	26	TECHNICAL
89	2.1	28	OWNER OR PROPRIETOR
12	0.3	29	FARMER OR FARM MANAGER
6	0.1	34	MILITARY OFFICER
4	0.1	35	MILITARY ENLISTED
616	14.3	45	DOES NOT WORK FOR PAY OR HOMEMAKER
176	i 4.1	46	WORKS FOR PAY BUT I AM NOT SURE WHICH CATEGORY
270	6.3	47	NOT APPLICABLE
	I	lĺ	
4311	100.0	TOTALS	

R	NA	В	С	D	1982 1983
	R		Q126	Q115	NA YES
IMIEIGIHI FI			·	 	۱ <u></u> ۱ <u></u>
	M E I	G	і н І		


T173 - ANSWER THE FOLLOWING QUESTION ABOUT THE HOUSEHOLD YOU WERE LIVING IN BEFORE YOUR ENLISTMENT--THE HOUSEHOLD WHERE THE RECRUITER WAS ABLE (OR WOULD HAVE BEEN ABLE) TO CONTACT YOU DURING THE YEAR BEFORE YOUR ENLISTMENT: IS THERE CABLE TV IN THIS HOUSEHOLD?

TCARD	COLS	LENGTH
03	096-097	2
	DATASET	··

RAW DATA

POSITION 158

FREQ	PERCENT	VALUE	MEANING
375	8.7	Å	NO RESPONSE
14	0.3		MULTIPLE RESPONSE ERROR
185	4.3		OUT OF RANGE
1538	35.7	1	NO
1971	45.7	2	YES
228	5.3	3	DOES NOT APPLY/I DON'T KNOW
4311	100.0	TOTALS	



1982 1983 NA YES

1.1

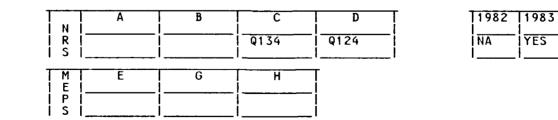
T175 - ANSWER THE FOLLOWING QUESTION ABOUT THE HOUSEHOLD YOU WERE LIVING IN BEFORE YOUR ENLISTMENT--THE HOUSEHOLD WHERE THE RECRUITER WAS ABLE (OR WOULD HAVE BEEN ABLE) TO CONTACT YOU DURING THE YEAR BEFORE YOUR ENLISTMENT: HOW MANY CARS ARE OWNED BY PEOPLE IN THIS HOUSEHOLD?

# RAW DATA

CARD #	COLS	LENGTH
03	098-099	2
		·

SAS DATAS	Eſ
POSITION	159

FREQ	PERCENT	VALUE	MEANING
384	8.9		NO RESPONSE
31	0.7	Á	MULTIPLE RESPONSE ERROR
307	7.1	0	0 CARS
771	17.9	1	1 CAR
1097	25.4	2	2 CARS
858	19.9	3	3 CARS
450	10.4	4	4 CARS
194	4.5	5 (	5 CARS
84	1.9	6	6 CARS
42		7	7 CARS
42	1.0	8	8 OR MORE CARS
51	1.2	9	DOES NOT APPLY/I DON'T KNOW
4311	100.0	TOTALS	



ANSWER THE FOLLOWING QUESTION ABOUT THE HOUSEHOLD YOU WERE LIVING IN BEFORE YOUR ENLISTMENT--THE HOUSEHOLD WHERE THE RECRUITER WAS ABLE (OR WOULD HAVE BEEN ABLE) TO CONTACT YOU DURING THE YEAR BEFORE YOUR ENLISTMENT: WHO LIVES IN THIS HOUSEHOLD? T176A - MY OWN MOTHER.

RAW DATA

S. Carlos S. C.

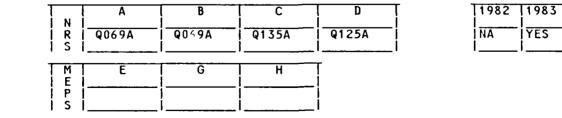
COLOR STREET

CARD	#	COLS	LENGTH
03	-	100-101	2
!	_		اا

ł	SAS DATASET
ł	POSITION 160
Í	

FREQ | PERCENT| VALUE | MEANING

411 1322 2578	9.5 30.7 59.8	0 1	NO RESPONSE Not checked Checked - My own mother
4311	100.0	TOTALS	



4 - 161

I

YES

ANSWER THE FOLLOWING QUESTION ABOUT THE HOUSEHOLD YOU WERE LIVING IN BEFORE YOUR ENLISTMENT--THE HOUSEHOLD WHERE THE RECRUITER WAS ABLE (OR WOULD HAVE BEEN ABLE) TO CONTACT YOU DURING THE YEAR BEFORE YOUR ENLISTMENT: WHO LIVES IN THIS HOUSEHOLD? T176B - MY OWN FATHER.

RAW DATA

CARD	#	COLS	LENGTH
03		102-103	2
l		·	í <u> </u>

T	SAS DATASET
I	POSITION 161
1	

FREQ	PERCENT	VALUE	MEANING
411 2014 1886	9.5 46.7 43.7	0 1	NO RESPONSE Not checked Checked - My own father
4311	100.0	TOTALS	

N	A	B	С	D
R	Q069B	Q069B	Q135B	Q125B
				, <u> </u>
E I	£	<u> </u>	н	
P   S				

1982	1983	Γ
NA	YES	

ANSWER THE FOLLOWING QUESTION ABOUT THE HOUSEHOLD YOU WERE LIVING IN BEFORE YOUR ENLISTMENT--THE HOUSEHOLD WHERE THE RECRUITER WAS ABLE (OR WOULD HAVE BEEN ABLE) TO CONTACT YOU DURING THE YEAR BEFORE YOUR ENLISTMENT: WHO LIVES IN THIS HOUSEHOLD? T176C - MY STEPMOTHER.

RAW DATA

CARD #	COLS	LENGTH
03	104-105	2
1	I	ll

SAS DATA	SET
POSITION	162
1	

Section States and the

FREQ	PERCENT	VALUE	MEANING
411 3599 301	9.5 83.5 7.0	0 1	NO RESPONSE Not Checked Checked - My Stepmother
4311	100.0	TOTALS	

N A	B	С	D
R Q0690	Q069C	Q135C	Q125C
S I	(	l	_11
M E E	G	Н	
P		- j	-i

1982	1983	ſ
NA	YES	

ANSWER THE FOLLOWING QUESTION ABOUT THE HOUSEHOLD YOU WERE LIVING IN BEFORE YOUR ENLISTMENT--THE HOUSEHOLD WHERE THE RECRUITER WAS ABLE (DR WOULD HAVE BEEN ABLE) TO CONTACT YOU DURING THE YEAR BEFORE YOUR ENLISTMENT: WHO LIVES IN THIS HOUSEHOLD? T176D - MY STEPFATHER.

## RAW DATA

È

CARD #	COLS	LENGTH
03	106-107	2
I	l i	II

1	SAS DATASET
	POSITION 163

FREQ	PERCENT	VALUE	MEANING
411 3454	9.5	i	NO RESPONSE NOT CHECKED
446	10.3	ĩ	CHECKED - MY STEPFATHER
4311	100.0	TOTALS	

N	A	В	С	D	1982	1983
R	Q069D	Q069D	Q135D	Q125D	NA	YES
M	E	G	н			
P   S						

ANSWER THE FOLLOWING QUESTION ABOUT THE HOUSEHOLD YOU WERE LIVING IN BEFORE YOUR ENLISTMENT--THE HOUSEHOLD WHERE THE RECRUITER WAS ABLE (OR WOULD HAVE BEEN ABLE) TO CONTACT YOU DURING THE YEAR BEFORE YOUR ENLISTMENT: WHO LIVES IN THIS HOUSEHOLD? T176E - GRANDPARENT(S).

RAN DATA

CARD #	COLS	LENGTH
03	108-109	2
I i		۱۱

SAS DATASET	•
POSITION 1	64
1.	

الروثية ومرجعه

FREQ	PERCENT	VALUE	MEANING
411 3682 218	9.5 85.4 5.1	0 1	NO RESPONSE Not checked Checked - grandparent(s)
4311	100.0	TOTALS	

	A	В	С	D	1982	1983
N R S	Q069E	Q069E	Q135E	Q125E	<u>11</u>	YES
M	E	G	н	·		
P   S						



Т

ANSWER THE FOLLOWING QUESTION ABOUT THE HOUSEHOLD YOU WERE LIVING IN BEFORE YOUR ENLISTMENT--THE HOUSEHOLD WHERE THE RECRUITER WAS ABLE (OR WOULD HAVE BEEN ABLE) TO CONTACT YOU DURING THE YEAR BEFORE YOUR ENLISTMENT: WHO LIVES IN THIS HOUSEHOLD? T176F - BROTHERS AND/OR SISTERS (INCLUDE STEPBROTHERS OR STEPSISTERS).

LENGTH

2

110-111

CARD # COLS

03

RAW DATA

SAS DATASET POSITION 165

FREQ	PERCENT	VALUE	MEANING
411 1739 2161	9.5 40.3 50.1	0 1	NO RESPONSE NOT CHECKED CHECKED - BROTHERS AND/OR SISTERS
4311	100.0	TOTALS	

	A	В	<u> </u>	D	r T
	Q069F	Q069F	Q135F	Q125F	
		·	·	「	
M     E	Ε	G	Н		
P     S					

4 - 166

1982

NA

1983

YES

ANSWER THE FOLLOWING QUESTION ABOUT THE HOUSEHOLD YOU WERE LIVING IN BEFORE YOUR ENLISTMENT--THE HOUSEHOLD WHERE THE RECRUITER WAS ABLE (OR WOULD HAVE BEEN ABLE) TO CONTACT YOU DURING THE YEAR BEFORE YOUR ENLISTMENT: WHO LIVES IN THIS HOUSEHOLD? T176G - MY SPOUSE.

# RAW DATA

CARD	#	COLS	LENGTH
03		112-113	- 2
			اا

 ET	S DATAS
166	SITION
166	SITION

FREQ	PERCENT	VALUE	MEANING
411 3687 213	9.5 85.5 4.9	0 1	NO RESPONSE NOT CHECKED CHECKED - MY SPOUSE
4311	100.0	TOTALS	

	A	В	C	D
R	Q069G	Q069G	Q135G	Q125G
			'	' T
E	L			
P S		 	l	

1982	1983
NA	YES

ANSWER THE FOLLOWING QUESTION ABOUT THE HOUSEHOLD YOU WERE LIVING IN BEFORE YOUR ENLISTMENT--THE HOUSEHOLD WHERE THE RECRUITER WAS ABLE (OR WOULD HAVE BEEN ABLE) TO CONTACT YOU DURING THE YEAR BEFORE YOUR ENLISTMENT: WHO LIVES IN THIS HOUSEHOLD? T176H - MY CHILDREN.

### RAW DATA

CARD	#	COLS	LENGTH
03	-1	114-115	
	_ (		II

1	SAS DATASET	
1	POSITION 167	
1		

FREQ	PERCENT	VALUE	MEANING
411 3751 149	9.5 87.0 3.5	0 1	NO RESPONSE NOT CHECKED CHECKED - MY CHILDREN
4311	100.0	TOTALS	

	Δ	R		n	T198
N R	Q069H	Q069H	Q135H	Q125H	NA
İS		·			l l
M E	Ē	G	Н	F I	
P   S			 	t I	

1982 1983 | NA YES

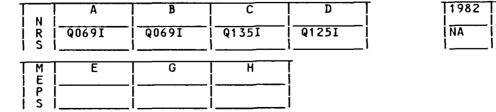
ANSWER THE FOLLOWING QUESTION ABOUT THE HOUSEHOLD YOU WERE LIVING IN BEFORE YOUR ENLISTMENT--THE HOUSEHOLD WHERE THE RECRUITER WAS ABLE (OR WOULD HAVE BEEN ABLE) TO CONTACT YOU DURING THE YEAR BEFORE YOUR ENLISTMENT: WHO LIVES IN THIS HOUSEHOLD? T176I - OTHERS.

RAW DATA
----------

CARD #	COLS	LENGTH
03	116-117	- 2
1		I

SAS DATASE	T 168	

FREQ	PERCENT	VALUE	MEANING
411 3562 338	9.5 82.6 7.8	 0 1	NO RESPONSE Not checked Checked – others
4311	100.0	TOTALS	



1983 YES

ANSWER THE FOLLOWING QUESTION ABOUT THE HOUSEHOLD YOU WERE LIVING IN BEFORE YOUR ENLISTMENT--THE HOUSEHOLD WHERE THE RECRUITER WAS ABLE (OR WOULD HAVE BEEN ABLE) TO CONTACT YOU DURING THE YEAR BEFORE YOUR ENLISTMENT: WHO LIVES IN THIS HOUSEHOLD? T176J - DOES NOT APPLY/I DON'T KNOW.

RAW DATA

CARD #	COLS	LENGTH
03	118-119	2
		II

SAS DATASET   POSITION 169
l

FREQ	PERCENT	VALUE	MEANING
411 14 3789	9.5 0.3 87.9	Å	NO RESPONSE MULTIPLE RESPONSE ERROR NOT CHECKED
97	2.3	1	CHECKED - DOES NOT APPLY/I DON'T KNOW
4311	100.0	TOTALS	

N	A	В	С	D
R	Q069J	Q069J	Q135J	Q125J
T-11-			۱ 	יי ד
I M I E	Ι <u>Ε</u>	G	н 1	Ì
P   S				

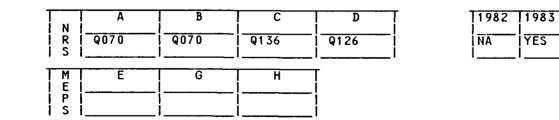
1982	1983	ſ
NA	YES	

T177 - ANSWER THE FOLLOWING QUESTION ABOUT THE HOUSEHOLD YOU WERE LIVING IN BEFORE YOUR ENLISTMENT--THE HOUSEHOLD WHERE THE RECRUITER WAS ABLE (OR WOULD HAVE BEEN ABLE) TO CONTACT YOU DURING THE YEAR BEFORE YOUR ENLISTMENT: WHO IS RESPONSIBLE FOR PAYING MOST OF THE BILLS IN THIS HOUSEHOLD?

RAW DATA

TCARD	#	COLS	LENGTH
03	-	120-121	2
SAS POSI		TASET ON 170	··

FREQ	PERCENT	VALUE	MEANING
426	9.9		NO RESPONSE
464	10.8	A I	MULTIPLE RESPONSE ERROR
954	22.1	1	MY OWN MOTHER
1457	33.8	2	MY OWN FATHER
164	3.8	3	MY STEPMOTHER
265	6.1	4	MY STEPFATHER
98	2.3	5	GRANDPARENT(S)
126	2.9	6	OTHER ADULT RELATIVE(S)
63	1.5	7	MY SPOUSE
17	0.4	8	MY IN-LAWS
77	1.8	9	PERSON(S) NOT RELATED TO ME
200	4.6	10	MYSELF
4311	100.0	TOTALS	



and the second second second

T182 - WHEN DID YOU FIRST ESTABLISH YOUR OWN HOUSEHOLD BY MOVING OUT OF YOUR PARENTS' (OR GUARDIANS') HOUSEHOLD AND LIVING ON YOUR OWN INCOME? STUDENTS WHO DEPEND ON RELATIVES FOR SUPPORT AND RETURN HOME FOR VACATIONS ARE NOT CONSIDERED TO HAVE ESTABLISHED A SEPARATE HOUSEHOLD.

RAW DATA

CARD	#	COLS	LENGTH
03	_	122-123	2
SAS POSI		TASET ION 171	''

FREQ	PERCENT	VALUE	MEANING
607	14.1	· · ·	NO RESPONSE
19	0.4	A	MULTIPLE RESPONSE ERROR
24	0.6	B	OUT OF RANGE
2287	53.1	1	JOINING THE ARMY IS THE FIRST TIME I HAVE BEEN
			AWAY FROM HOME TO LIVE ON MY OWN INCOME.
358	8.3	2	IN THE LAST 6 MONTHS
323	7.5	3	7-12 MONTHS AGO
199	4.6	4	13-18 MONTHS (1 TO 1 1/2 YEARS) AGO
121	2.8	5	19-24 MONTHS (1 1/2 TO 2 YEARS) AGO
110	2.6	6	25-36 MONTHS (2 TO 3 YEARS) AGO
263	6.1	7	MORE THAN 3 YEARS AGO
	l	l	
4311	100.0	TOTALS	

N	A	B	С	D
R	Q072	Q072	Q138	Q127
M	E	G	Н Н	·
P				

1982	1983	r
1902	1902	
NA	YES	İ
		L

T187 - WHICH OF THESE BEST DESCRIBES THE PLACE WHERE YOU WERE LIVING WHEN YOU ENLISTED?

### RAW DATA

CAR	D #	COLS	LENGTH
0	3	124-125	2
<u>ا</u>		I	۱۱

SAS DATASET POSITION 172

FREQ	PERCENT	VALUE	MEANING
161 19	3.7 0.4	 Å	NO RESPONSE MULTIPLE RESPONSE ERROR
13 702	0.3	в 1	OUT OF RANGE In a large city (over 250,000 people)
414 701	9.6	2	IN A SUBURB OF A LARGE CITY In a medium-sized city (50,000 to 250,000
303	7.0	4	PEOPLE) IN A SUBURB OF A MEDIUM-SIZED CITY
1056	24.5	5	IN A SMALL CITY OR TOWN (UNDER 50,000 PEOPLE)
683 259	15.8 6.0	6   7	IN A RURAL AREA, BUT NOT ON A FARM OR RANCH ON A FARM OR RANCH
4311	100.0	TOTALS	

N	A	В	С	D	ן ד
İR	Q062	Q058	Q115	Q103	Ī
S			۱ ۰	l i <del>-</del>	۱ ۱ <u>-</u>
M   E	E	G	H		
P	Q144	Q115	Q115		

1982 1983 YES YES

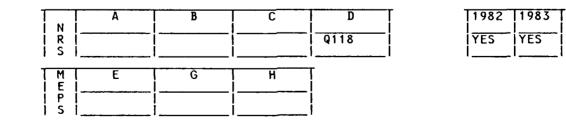
T188 - HOW MANY CHILDREN DO YOU HAVE?

İ

# RAW DATA

CARD	#	COLS	LENGTH
03		126-127	2
SAS POSI		ATASET ION 173	

FREQ	PERCENT	VALUE	MEANING
301	7.0		NO RESPONSE
22	0.5	Å	MULTIPLE RESPONSE ERROR
27	0.6	В	OUT OF RANGE
3173	73.6	0	NONE
310	7.2	1	1 CHILD
204	4.7	2	2 CHILDREN
130	3.0	3	3 CHILDREN
61	1.4	4	4 CHILDREN
44		5	5 CHILDREN
39	0.9	6	6 CHILDREN
4311	100.0	TOTALS	

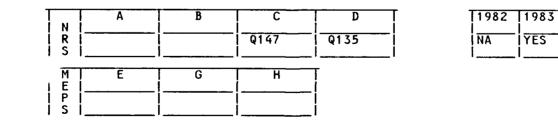


T189 - MARK THE ONE LETTER THAT TELLS WHAT YOU HAVE DONE IN A SCHOOL SPORTS TEAM IN THE LAST YEAR.

### RAW DATA

CARD #	COLS	LENGTH	
03	128-129	2	
SAS DATASET			

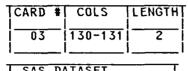
FREQ	PERCENT	VALUE	MEANING
616 41	14.3	À	NO RESPONSE MULTIPLE RESPONSE ERROR
288	6.7	B	OUT OF RANGE
717	16.6	1	I HAVE BEEN A LEADER OR OFFICER
1052	24.4	2	I HAVE BEEN A MEMBER, BUT NOT A LEADER
1597	37.0	3	I HAVE NOT BEEN IN THIS KIND OF GROUP
4311		TOTALS	



4 - 175

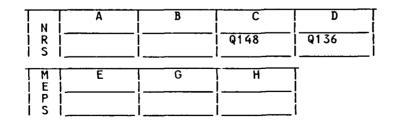
T190 - MARK THE ONE LETTER THAT TELLS WHAT YOU HAVE DONE IN A SPORTS TEAM OUTSIDE OF SCHOOL IN THE LAST YEAR.

# RAW DATA



SAS DATASET POSITION 175

FREQ	PERCENT	VALUE	MEANING
627 22	14.5	i	NO RESPONSE MULTIPLE RESPONSE ERROR
279	6.5	B	OUT OF RANGE
675 1037	15.7 24.1	1 2	I HAVE BEEN A LEADER OR OFFICER I HAVE BEEN A MEMBER, BUT NOT A LEADER
1671	38.8	3	I HAVE NOT BEEN IN THIS KIND OF GROUP
4311	100.0	TOTALS	



1982	1983
NA	YES

T196 - HOW WOULD YOU DESCRIBE THE GRADES YOU WERE MAKING WHEN YOU WERE LAST IN SCHOOL?

# RAW DATA

CARD #	COLS	LENGTH		
04	012-013	2		
		··		
SAS DATASET				

FREQ	PERCENT	VALUE	MEANING
188	4.4	· · ·	NO RESPONSE
22	0.5	Â	MULTIPLE RESPONSE ERROR
13	0.3	В	OUT OF RANGE
287	6.7	1	MOSTLY A
636	14.8	2	ABOUT HALF A AND HALF B
662	15.4	3	MOSTLY B
1209	28.0	4	ABOUT HALF B AND HALF C
609	14.1	5	MOSTLY C
502	11.6	6	ABOUT HALF C AND HALF D
121	2.8	7	MOSTLY D
62	1.4	8	MOSTLY BELOW D
4311	100.0	TOTALS	

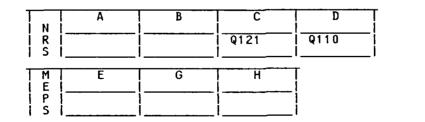
N	A	В	С	D	Ţ	1982	1983
	Q065	Q061	Q117	Q106		YES	YES
-1 C	E	 G	I H	r	I	·	·
Eİ_	Q156	0127	0127				

T197 - WHAT HIGH SCHOOL EDUCATION PROGRAM ARE YOU/WERE YOU IN?

# RAW DATA

CARD	ŧ	COLS	LENGTH
04	-	014-015	2
		TASET	ا <u></u> ا
POSI			ļ

FREQ	PERCENT	VALUE	MEANING
236	5.5		NO RESPONSE
65	1.5	A	MULTIPLE RESPONSE ERROR
49	1.1	B	OUT OF RANGE
1096	25.4	1	COLLEGE PREPARATORY
1473	34.2	2	GENERAL
325	7.5	3	COMMERCIAL OR BUSINESS
709	16.4	4	VOCATIONAL
358	8.3	5	OTHER
4311	100.0	TOTALS	



1982	1983
NA	YES

# WHICH OF THE FOLLOWING MATHEMATICS AND TECHNICAL COURSES, IF ANY, DID YOU TAKE AND PASS IN HIGH SCHOOL? T198A - ELEMENTARY ALGEBRA.

#### RAW DATA

CARD	ŧ	COLS	LENGTH
04	-	016-017	2
1			II

SAS DATASET POSITION 178

FREQ	PERCENT	VALUE	MEANING
190 1816 2305	4.4 42.1 53.5	0 1	NO RESPONSE Not Checked Checked - Elementary Algebra
4311	100.0	TOTALS	

N R S	A Q064A	B Q059A	C Q116A	D Q105A
M E P S	E Q145	G Q116	H Q116	

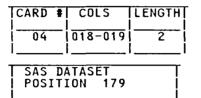
1982	1983
NA	YES

4 - 179

ار از این مرکز میکند. این از این مرکز میکند این مرکز میکند این میکند این میکند این میکند.

WHICH OF THE FOLLOWING MATHEMATICS AND TECHNICAL COURSES, IF ANY, DID YOU TAKE AND PASS IN HIGH SCHOOL? T198B - PLANE GEOMETRY.

# RAW DATA



FREQ	PERCENT	VALUE	MEANING
190 2514 1607	4.4 58.3 37.3	0 1	NO RESPONSE Not Checked Checked - Plane Geometry
4311	100.0	TOTALS	

N R S	A Q064B	B Q059B	C Q116B	D Q105B
M E P S	E Q146	G Q117	H Q117	

1982	1983	Г
NA	<b>YES</b>	

WHICH OF THE FOLLOWING MATHEMATICS AND TECHNICAL COURSES, IF ANY, DID YOU TAKE AND PASS IN HIGH SCHOOL? T198C - BUSINESS MATH.

#### RAW DATA

1	CARD	#	COLS	LENGTH
ļ	04	-	020-021	2
	l <u></u>			<u></u>

SAS DATASET POSITION 180

FREQ	PERCENT	VALUE	MEANING
190 2864 1257	4.4 66.4 29.2	0 1	NO RESPONSE NOT CHECKED CHECKED - BUSINESS MATH
4311	100.0	TOTALS	

N R S	A Q064C	B Q059C	C Q116C	D Q105C
M E P	E Q147	G Q118	н  Q118	

1982	1983	
NA	YES	

WHICH OF THE FOLLOWING MATHEMATICS AND TECHNICAL COURSES, IF ANY, DID YOU TAKE AND PASS IN HIGH SCHOOL? T198D - COMPUTER SCIENCE.

## RAW DATA

CARD	#	COLS	LENGTH
04	-	022-023	2
	_		··

SAS DATASET	
POSITION 181	
105111011 101	

FREQ	PERCENT	VALUE	MEANING
190 3355 766	4.4 77.8 17.8		NO RESPONSE NOT CHECKED CHECKED - COMPUTER SCIENCE
4311	100.0	TOTALS	

I N	A	В	C	D
R   S	Q064D	Q059D	Q116D	Q105D
I M	E	Ġ	I H	ſ
I P I S	Q148	Q119	Q119	

1982	1983
NA	YES

WHICH OF THE FOLLOWING MATHEMATICS AND TECHNICAL COURSES, IF ANY, DID YOU TAKE AND PASS IN HIGH SCHOOL? T198E - INTERMEDIATE ALGEBRA.

# RAW DATA

CARD I	COLS	LENGTH
04	024-025	2
1	.!	

SAS DATASET POSITION 182

FREQ	PERCENT	VALUE	MEANING
190			NO RESPONSE
2539	58.9	o i	NOT CHECKED
1582	36.7	1 i	CHECKED - INTERMEDIATE ALGEBRA
4311	100.0	TOTALS	

N	A	В	С	D
R	Q064E	Q059E	Q116E	Q105E
	· ·	·	·	··
M	E	G	Н	
P	Q149	Q120	Q120	
İŚİ	-		İ	Ī

1982	1983
NA	YES

WHICH OF THE FOLLOWING MATHEMATICS AND TECHNICAL COURSES, IF ANY, DID YOU TAKE AND PASS IN HIGH SCHOOL? T198F - TRIGONOMETRY.

### RAW DATA

CARD #	COLS	LENGTH
04	026-027	2
۰	·	۱ <u> </u>

SAS DATASET POSITION 183

FREQ	PERCENT	VALUE	MEANING
190 3365 756	4.4 78.1 17.5	0 1	NO RESPONSE NOT CHECKED CHECKED - TRIGONOMETRY
4311	100.0	TOTALS	

N	A B	c	D	
R Q06	4F Q059	F Q116F	Q105F	
M	E   G	н		I
E   P   Q15	0 Q121			

1982	1983	Γ
NA	YES	

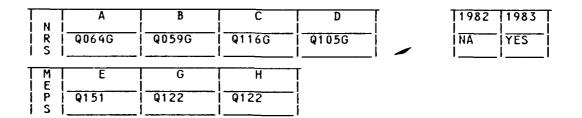
WHICH OF THE FOLLOWING MATHEMATICS AND TECHNICAL COURSES, IF ANY, DID YOU TAKE AND PASS IN HIGH SCHOOL? T198G - CALCULUS.

## RAW DATA

1	CARD	#	COLS	LENGTH
ĺ	04	_	028-029	2
1	SAS		TASET	· ·

POSITION	184	1
I		1

FREQ	PERCENT	VALUE	MEANING
190 3876 245	4.4 89.9 5.7		NO RESPONSE Not Checked Checked - Calculus
4311	100.0	TOTALS	



WHICH OF THE FOLLOWING MATHEMATICS AND TECHNICAL COURSES, IF ANY, DID YOU TAKE AND PASS IN HIGH SCHOOL? T198H - PHYSICS.

# RAW DATA

CARD	#	COLS	LENGTH
04	-	030-031	2
1	- '		۱ <u></u> ۱
		ATASET ION 185	

POSITION	185	
		_

FREQ	PERCENT	VALUE	MEANING
190 3585 536	4.4 83.2 12.4	0 1	NO RESPONSE Not Checked Checked - Physics
4311	100.0	TOTALS	

	A	B	С	D
N   R   S	Q064H	Q059H	Q116H	Q105H
	· · ·	·	·	יי ד
M   E	E	G	I H	
	Q152	Q123	Q123	

1982	1983
NA	YES

WHICH OF THE FOLLOWING MATHEMATICS AND TECHNICAL COURSES, IF ANY, DID YOU TAKE AND PASS IN HIGH SCHOOL? T198I - SCIENCE COURSE THAT COVERED ELECTRICITY OR ELECTRONICS.

NO RESPONSE NOT CHECKED CHECKED - SCIENCE COURSE THAT COVERED ELECTRICITY OR ELECTRONICS

#### RAW DATA

4.4 75.4 20.2

MEANING

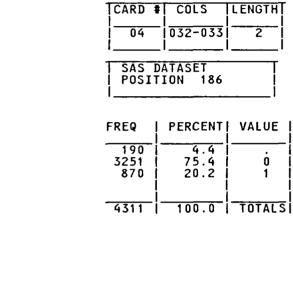
1

ò

1

LENGTH

2



N	А	В	С	D	198	2 1983
R	Q064I	Q0591	Q116I	Q105I	NA	YES
1 3 1		·	·	۱۱	1	
	E	<u> </u>	н			
P     S	Q153	Q124	Q124			

4 - 187

WHICH OF THE FOLLOWING MATHEMATICS AND TECHNICAL COURSES, IF ANY, DID YOU TAKE AND PASS IN HIGH SCHOOL? T198J - I TOOK NONE OF THESE.

## RAW DATA

	CARD	#	COLS	LENGTH
	- 04		034-035	2
l		_		ا <u></u> ا
	SAS POS		ATASET	
i				1

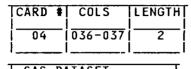
FREQ	PERCENT	VALUE	MEANING
190 22 3608 491	4.4 0.5 83.7 11.4	Á 0 1	NO RESPONSE Multiple response error Not checked Checked - I took none of these
4311	100.0	TOTALS	

	A	В	C	D
	Q064J	Q059J	Q116J	Q105J
1 3	· ·	·		ا <u></u> ا -
M	E	G	н	
İΡ	Q154	Q125	Q125	5
I S				ļ

1982	1983
NA	YES

T201 - WHAT IS THE HIGHEST DEGREE OR DIPLOMA YOU THINK YOU WILL EVER COMPLETE IN THE FUTURE?

# RAW DATA



SAS DATASET POSITION 188

FREQ	PERCENT	VALUE	MEANING
217 24 36 937	5.0 0.6 0.8 21.7	 A B 1	NO RESPONSE MULTIPLE RESPONSE ERROR OUT OF RANGE MASTER'S OR DOCTORATE
1076 695	25.0 16.1	2 3	B.A. OR B.S. DEGREE ASSOCIATE DEGREE (A.A.) FROM A JUNIOR OR COMMUNITY COLLEGE
821 223 282	19.0 5.2 6.5	4 5 6	A HIGH SCHOOL DIPLOMA A GED CERTIFICATE None of the Above
4311	100.0	TOTALS	

	A	В	C	D	-	1982	1983
N   R   S	Q066	Q062	Q118	Q107		YES	YES
M	E	G	н	[			
1 1 1	1						

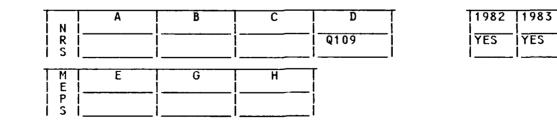


T203 - IN THE PAST YEAR, DID YOU APPLY TO AND WERE YOU ACCEPTED TO ATTEND ANY VOCATIONAL, TECHNICAL, OR BUSINESS SCHOOLS?

## RAW DATA

CARD	#  CO	LS	LENGTH
04	- 038	-039	2
	DATAS	ET	··
POSI	TION	189	į

FREQ	PERCENT	VALUE	MEANING
232 9 92	5.4 0.2 2.1	Å B	NO RESPONSE MULTIPLE RESPONSE ERROR OUT OF RANGE
2965 211	68.8 4.9	1	I DID NOT APPLY TO ANY VOCATIONAL, TECHNICAL, OR BUSINESS SCHOOLS I APPLIED BUT HAVE NOT HEARD YET
160 642	3.7 14.9		I APPLIED BUT WAS NOT ACCEPTED I WAS ACCEPTED AT ONE OR MORE SCHOOLS
4311	100.0	TOTALS	



4 - 190

. .

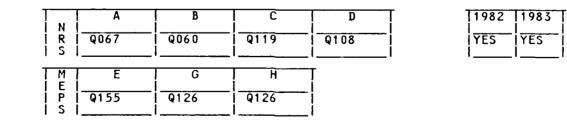
T204 - IN THE PAST YEAR, DID YOU APPLY TO AND WERE YOU ACCEPTED TO ATTEND ANY COLLEGES OR UNIVERSITIES?

#### RAW DATA

CARD #	COLS	LENGTH
04	040-041	2
I	·	ا۱

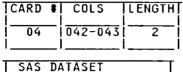
SAS DATASET POSITION 190

FREQ	PERCENT	VALUE	MEANING
223 11 82 2377 270 193 1155 4311	5.2 0.3 1.9 55.1 6.3 4.5 26.8	A B 1 2 3 4 TOTALS	NO RESPONSE MULTIPLE RESPONSE ERROR OUT OF RANGE I DID NOT APPLY TO ANY COLLEGES OR UNIVERSITIES I APPLIED BUT HAVE NOT HEARD YET I APPLIED BUT WAS NOT ACCEPTED I WAS ACCEPTED AT ONE OR MORE SCHOOLS



T209 - HOW MUCH DID YOU EARN (BEFORE TAXES) IN THE MONTH BEFORE YOU SIGNED YOUR CONTRACT?

RAW	DATA
-----	------



	TION	
1001	1100	

FREQ	PERCENT	VALUE	MEANING
540	12.5	<u> </u>	NO RESPONSE
19	0.4	A	MULTIPLE RESPONSE ERROR
1208	28.0	0	\$0
668	15.5	1	\$1-\$99 PER MONTH
547	12.7	2 3	\$100-\$199 PER MONTH
384	8.9	3	\$200-\$299 PER MONTH
270	6.3	4	\$300-\$399 PER MONTH
198	4.6	5	\$400-\$499 PER MONTH
144	3.3	6	\$500-\$599 PER MONTH
147	3.4	7	\$600-\$799 PER MONTH
82	1.9	8	\$800-\$999 PER MONTH
104	2.4	9	OVER \$1000 PER MONTH
	li		
4311	100.0	TOTALS	

N	A	В	С	D
	Q074	Q074	Q140	Q129
TM	Ĕ	· G	н	Υ <u></u> Υ
	Q176	Q147	Q147	

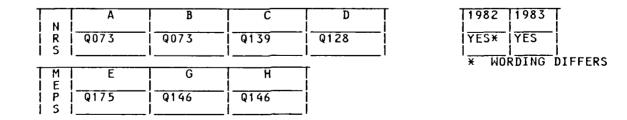
1982	1983
YES	YES

T210 - IN 1983 HOW MUCH DID YOU EARN (BEFORE TAXES) FROM ALL THE DIFFERENT KINDS OF WORK YOU DID? (INCLUDE WAGES, SALARIES, TIPS, AND COMMISSIONS).

RAW DATA
----------

Ţ	CARD	#	COLS	LENGTH
-	04	_	044-045	2
Ţ			TASET	' <u></u> '

FREQ	PERCENT	VALUE	MEANING
523	12.1		NO RESPONSE
10	0.2	A	MULTIPLE RESPONSE ERROR
928	21.5	1	I HAD NO 1983 EARNINGS
1305	30.3	2	LESS THAN \$2,599 A YEAR (LESS THAN \$50 A WEEK)
675	15.7	3	\$2,600-\$5,199 A YEAR (ABOUT \$50~\$99 A WEEK)
391	9.1	4	\$5,200-\$7,799 A YEAR (ABOUT \$100-\$149 A WEEK)
193	4.5	5	\$7,800-\$10,399 A YEAR (ABOUT \$150-\$199 A WEEK)
117	2.7	6	\$10,400-\$12,999 A YEAR (ABOUT \$200-\$249 A WEEK)
62	1.4	7	\$13,000-\$15,599 A YEAR (ABOUT \$250-\$299 A WEEK)
64	1.5	8	\$15,600-\$20,799 A YEAR (ABOUT \$300-\$399 A WEEK)
18	0.4	9	\$20,800-\$25,999 A YEAR (ABOUT \$400-\$499 A WEEK)
25	0.6	10	\$26,000 OR MORE A YEAR (MORE THAN \$500 A WEEK)
4311	100.0	TOTALS	



T211 - WHAT TYPE OF JOB WERE YOU LAST WORKING?

# RAW DATA

CARD #	COLS	LENGTH
04	046-047	2
SAS DA	TASET ION 193	'' 

1.2.2.2.2.5

FREQ	PERCENT	VALUE	MEANING
644	14.9	:	NO RESPONSE
_28	0.6	A A	MULTIPLE RESPONSE ERROR
790	18.3	В	OUT OF RANGE
229	5.3	12	SALESWORKER
181	4.2	13	OFFICE OR CLERICAL WORKER
545	12.6	14	SERVICE OR RESTAURANT WORKER
277	6.4	15	TRADES OR CRAFTS WORKER
38	0.9	16	TRANSPORTATION OPERATOR
127	2.9	17	MANUFACTURING OR PRODUCING
64	1.5	18	PROTECTION SERVICE
42	1.0	19	ART, ENTERTAINMENT, RECREATION
405	9.4	20	LABORER, EXCEPT ON FARM
127	2.9	23	FARM LABORER
44	1.0	24	PARAPROFESSIONAL
34	0.8	25	PROFESSIONAL
48	1.1	26	TECHNICAL
32	i 0.7	27	MANAGER OR ADMINISTRATOR, EXCEPT ON FARM
24	0.6	28	OWNER OR PROPRIETOR
67	1.6	29	FARMER OR FARM MANAGER
6	0.1	34	MILITARY OFFICER
18	0.4	35	MILITARY ENLISTED
350	8.1	45	I HAD NOT WORKED FOR PAY BEFORE JOINING THE
350	0.1	J	ARMY
191	4.4	46	I AM NOT SURE WHICH CATEGORY
4311	100.0	TOTALS	
TOCHE			CTES IN DATA SEE THE COLLOWING, 120 T214

TO CHECK FOR INCONSISTENCIES IN DATA, SEE THE FOLLOWING: L2B\_T211

	A	В	С	D
N   R   S	Q077	Q077	Q143	Q132
TM	Ē	G	н	Γ
E   P	Q182		Q153	
İs				

1982	1983
NA	YES

T212 - WHAT TYPE OF PART TIME CIVILIAN JOB COULD YOU GET IF YOU WERE NOT ENTERING THE ARMY?

CARD # COLS  L	ENGTH
04 048-049	2

SAS DATASET POSITION 194

FREQ	PERCENT	VALUE	MEANING
603	14.0		NO RESPONSE
59	1.4	Å	MULTIPLE RESPONSE ERROR
781	18.1	B	OUT OF RANGE
253	5.9	12	SALESWORKER
224	5.2	13	OFFICE OR CLERICAL WORKER
405	9.4	14	SERVICE OR RESTAURANT WORKER
374	8.7	15	TRADES OR CRAFTS WORKER
51	1.2	16	TRANSPORTATION OPERATOR
118	2.7	17	MANUFACTURING OR PRODUCING
125	2.9	18	PROTECTION SERVICE
79	1.8	19	ART, ENTERTAINMENT, RECREATION
325	7.5	20	LABORER, EXCEPT ON FARM
102	2.4	23	FARM LABORER
48	1.1	24	PARAPROFESSIONAL
68	1.6	25	PROFESSIONAL
110	2.6	26	TECHNICAL
43	1.0	27	MANAGER OR ADMINISTRATOR, EXCEPT ON FARM
35	0.8	28	OWNER OR PROPRIETOR
46	1.1	29	FARMER OR FARM MANAGER
9	0.2	34	MILITARY OFFICER
12	0.3	35	MILITARY ENLISTED
77	1.8	45	I HAD NOT WORKED FOR PAY BEFORE JOINING THE
			ARMY
364	8.4	46	I AM NOT SURE WHICH CATEGORY
		TOTAL	
4311	100.0	TOTALS	

N	A	В	С	D
R	Q076	Q076	Q142	Q131
Тм	· ·		'	·
	Q180		Q151	
	עוסט		וכוש	

1982	1983
NA	YES

WHEN DO YOU REGULARLY LISTEN TO THE RADIO DURING THE WEEK-MONDAYS THROUGH FRIDAY? T221A - MORNINGS --- 6AM TO 10AM.

RAW DATA

CARD	#	COLS	LENGTH
04	-	050-051	2
I			

SAS DATASET POSITION 195

FREQ	PERCENT	VALUE	MEANING
83 2666 1562	1.9 61.8 36.2	0 1	NO RESPONSE NOT CHECKED CHECKED - MORNINGS 6AM TO 10AM
4311	100.0	TOTALS	

TO CHECK FOR OUT OF RANGE VALUES FOR THIS 'MARK ALL THAT APPLY' VARIABLE SEE THE FOLLOWING: L1\_T221.

TO CHECK FOR INCONSISTENCIES IN DATA, SEE THE FOLLOWING: L2\_T221.

	A	В	С	D	1982
R	Q043A			Q061A	NA
TM	Ē	 G	н	· •	· <u></u>
I E					
İs					

WHEN DO YOU REGULARLY LISTEN TO THE RADIO DURING THE WEEK-MONDAYS THROUGH FRIDAY? T221B - DAYTIME --- 10AM TO 3PM.

#### RAW DATA

CARD	#	COLS	LENGTH
04		052-053	2
l		·	۱۱

SAS DATASET POSITION 196

FREQ	PERCENT	VALUE	MEANING
83 3071 1157	1.9 71.2 26.8		NO RÉSPONSE NOT CHECKED CHECKED - DAYTIME 10AM TO 3PM
4311	100.0	TOTALS	

TO CHECK FOR OUT OF RANGE VALUES FOR THIS 'MARK ALL THAT APPLY' VARIABLE SEE THE FOLLOWING: L1\_T221.

TO CHECK FOR INCONSISTENCIES IN DATA, SEE THE FOLLOWING: L2\_T221.

N R S	A Q043B	B	C	D Q061B
T M I E I P I S	E	G	H	T

1982	1983	ŗ
NA	NA	
		L

and the second second second second second second second second second second second second second second second

WHEN DO YOU REGULARLY LISTEN TO THE RADIO DURING THE WEEK-MONDAYS THROUGH FRIDAY? T221C - LATE AFTERNOON --- 3PM TO 7PM.

#### RAW DATA

CARD #	COLS	LENGTH
04	054-055	2
	ATASET ION 197	''

FREQ	PERCENT	VALUE	MEANING
83 2557 1671	1.9 59.3 38.8	0 1	NO RESPONSE NOT CHECKED CHECKED - LATE AFTERNOON 3PM TO 7PM
4311	100.0	TOTALS	

TO CHECK FOR OUT OF RANGE VALUES FOR THIS 'MARK ALL THAT APPLY' VARIABLE SEE THE FOLLOWING: L1\_T221.

TO CHECK FOR INCONSISTENCIES IN DATA, SEE THE FOLLOWING: L2\_T221.

N R S	A Q043C	B	C	D Q061C
M   E   P   S	E	G	H	ſ

1982	1983
NA	NA

and the first and a first a fi

## 4 - 198

WHEN DO YOU REGULARLY LISTEN TO THE RADIO DURING THE WEEK-MONDAYS THROUGH FRIDAY? T221D - EVENINGS --- 7PM TO MIDNIGHT.

RAW DATA

CARD	#	COLS	LENGTH
04	-	056-057	2
I			I I

SAS DATASET Position 198

FREQ	PERCENT	VALUE	MEANING
83 1900 2328	1.9 44.1 54.0	0 1	NO RESPONSE NOT CHECKED CHECKED - EVENINGS 7PM TO MIDNIGHT
4311	100.0	TOTALS	

TO CHECK FOR OUT OF RANGE VALUES FOR THIS 'MARK ALL THAT APPLY' VARIABLE SEE THE FOLLOWING: L1\_T221.

TO CHECK FOR INCONSISTENCIES IN DATA, SEE THE FOLLOWING: L2\_T221.

N R S	A Q043D	B	C	D Q061D
M E P S	E	G	H	

1982	1983
NA	NA

WHEN DO YOU REGULARLY LISTEN TO THE RADIO DURING THE WEEK-MONDAYS THROUGH FRIDAY? T221E - OVERNIGHT --- MIDNIGHT TO 6AM.

RAW DATA

CARD	#	COLS	LENGTH
04	-	058-059	2
I		I	II

SAS DATASET POSITION 199

FREQ	PERCENT	VALUE	MEANING
83 3279 949	1.9 76.1 22.0	0 1	NO RESPONSE NOT CHECKED CHECKED - OVERNIGHT MIDNIGHT TO 6AM
4311	100.0	TOTALS	

TO CHECK FOR OUT OF RANGE VALUES FOR THIS 'MARK ALL THAT APPLY' VARIABLE SEE THE FOLLOWING: L1\_T221.

TO CHECK FOR INCONSISTENCIES IN DATA, SEE THE FOLLOWING: L2\_T221.

N R S	A Q043E	B		D Q061E
M   E   P   S	E	G	Н	ſ

1982	1983	
NA	NA	

WHEN DO YOU REGULARLY LISTEN TO THE RADIO DURING THE WEEK-MONDAYS THROUGH FRIDAY? T221F - I DON'T REGULARLY LISTEN TO THE RADIO DURING THE WEEK.

## RAW DATA

CARD	#	COLS	LENGTH
04		060-061	2
۱	_		<u></u>

SAS DATASET POSITION 200

FREQ	PERCENT	VALUE	MEANING
83 52 3818 358	1.9 1.2 88.6 8.3	Á 0 1	NO RESPONSE MULTIPLE RESPONSE ERROR NOT CHECKED CHECKED - I DON'T REGULARLY LISTEN TO THE RADIO DURING THE WEEK
4311	100.0	TOTALS	

TO CHECK FOR OUT OF RANGE VALUES FOR THIS 'MARK ALL THAT APPLY' VARIABLE SEE THE FOLLOWING: L1\_T221.

TO CHECK FOR INCONSISTENCIES IN DATA, SEE THE FOLLOWING: L2\_T221.

N R S	A Q043F	B	C	D Q061F
M E P S	E 	G	н	

1982	1983	ŗ
NA	NA	

WHEN DO YOU REGULARLY LISTEN TO THE RADIO DURING THE WEEKEND-SATURDAYS AND SUNDAYS? T222A - MORNINGS --- 6AM TO 10AM.

#### RAW DATA

Ţ	CARD	ŧ	COLS	LENGTH
	04	-	062-063	2
1				II

SAS DATASET POSITION 201

FREQ	PERCENT	VALUE	MEANING
90 3080 1141	2.1 71.4 26.5	0 1	NO RESPONSE Not checked Checked - Mornings 6am to 10am
4311	100.0	TOTALS	

TO CHECK FOR OUT OF RANGE VALUES FOR THIS 'MARK ALL THAT APPLY' VARIABLE SEE THE FOLLOWING: L1\_T222.

TO CHECK FOR INCONSISTENCIES IN DATA, SEE THE FOLLOWING: L2\_T222.

N R S	A Q044A	B	C	D Q062A
M   E   P   S	E	G	Н	

1982	1983	Ţ
NA	NA	- [
		i

WHEN DO YOU REGULARLY LISTEN TO THE RADIO DURING THE WEEKEND-SATURDAYS AND SUNDAYS? T222B - DAYTIME --- 10AM TO 3PM.

#### RAW DATA

Ţ	CARD	*	COLS	LENGTH
	04	-	064-065	
י ד	<u></u>	!	TASET	··

POSITION 202

FREQ	PERCENT	VALUE	MEANING
90 2703 1518	2.1 62.7 35.2	0 1	NO RESPONSE NOT CHECKED CHECKED - DAYTIME 10AM TO 3PM
4311	100.0	TOTALS	

TO CHECK FOR OUT OF RANGE VALUES FOR THIS 'MARK ALL THAT APPLY' VARIABLE SEE THE FOLLOWING: L1\_T222.

TO CHECK FOR INCONSISTENCIES IN DATA, SEE THE FOLLOWING: L2\_T222.

N R S	A C044B	B	С 	D Q062B
M E P	E	G	н	Ţ

1982	1983	
NA	NA	

WHEN DO YOU REGULARLY LISTEN TO THE RADIO DURING THE WEEKEND-SATURDAYS AND SUNDAYS? T222C - LATE AFTERNOON --- 3PM TO 7PM.

#### RAW DATA

CARD	ŧ	COLS	LENGTH
04	-	066-067	2
l	_	· '	II

SAS DATASET POSITION 203

FREQ	PERCENT	VALUE	MEANING
90 2570 1651	2.1 59.6 38.3	0 1	NO RESPONSE NOT CHECKED CHECKED - LATE AFTERNOON 3PM TO 7PM
4311	100.0	TOTALS	

TO CHECK FOR OUT OF RANGE VALUES FOR THIS 'MARK ALL THAT APPLY' VARIABLE SEE THE FOLLOWING: L1\_T222.

1983 NA

TO CHECK FOR INCONSISTENCIES IN DATA, SEE THE FOLLOWING: L2\_T222.

A	В	С	D	1982
044C			Q062C	NA
ł	۱ <u></u> ۱		ll	Ι
E	G	H		
	A 044C E	A B 044C E G	A         B         C           044C	A     B     C     D       044C

WHEN DO YOU REGULARLY LISTEN TO THE RADIO DURING THE WEEKEND-SATURDAYS AND SUNDAYS? T222D - EVENINGS --- 7PM TO MIDNIGHT.

# RAW DATA

CARD	ŧ	COLS	LENGTH
- 04		068-069	2
I	1		II

SAS DATASET POSITION 204

FREQ	PERCENT	VALUE	MEANING
90 2050 2171	2.1 47.6 50.4	0 1	NO RESPONSE Not Checked Checked - Evenings 7PM to midnight
4311	100.0	TOTALS	

TO CHECK FOR OUT OF RANGE VALUES FOR THIS 'MARK ALL THAT APPLY' VARIABLE SEE THE FOLLOWING: L1\_T222.

TO CHECK FOR INCONSISTENCIES IN DATA, SEE THE FOLLOWING: L2\_T222.

N R S	A Q044D	B	<u>с</u>	D Q062D
M F P	E 	G	н	 Г 

1982	1983
NA	NA

WHEN DO YOU REGULARLY LISTEN TO THE RADIO DURING THE WEEKEND-SATURDAYS AND SUNDAYS? T222E - OVERNIGHT --- MIDNIGHT TO 6AM.

RAW DATA

CARD #	COLS	LENGTH
04	070-071	2
I	I	۱ <u></u> ۱

SAS DATASET POSITION 205

FREQ	PERCENT	VALUE	MEANING
90 3219 1002	2.1 74.7 23.2	0 1	NO RESPONSE NOT CHECKED CHECKED - OVERNIGHT MIDNIGHT TO 6AM
4311	100.0	TOTALS	

TO CHECK FOR OUT OF RANGE VALUES FOR THIS 'MARK ALL THAT APPLY' VARIABLE SEE THE FOLLOWING: L1\_T222.

TO CHECK FOR INCONSISTENCIES IN DATA, SEE THE FOLLOWING: L2\_T222.

N     R     S	A Q044E	B	С 	D Q062E
M     E     P	E	G	н	[   

1982	1983	ſ
NA	NA	

WHEN DO YOU REGULARLY LISTEN TO THE RADIO DURING THE WEEKEND-SATURDAYS AND SUNDAYS? T222F - I DON'T REGULARLY LISTEN TO THE RADIO DURING THE WEEKEND.

# RAW DATA CARD # COLS LENGTH 04 072-073 2

SAS DATASET POSITION 206

FREQ	PERCENT	VALUE	MEANING
90 34 3722 465	2.1 0.8 86.3 10.8	Å 0 1	NO RESPONSE MULTIPLE RESPONSE ERROR NOT CHECKED CHECKED - I DON'T REGULARLY LISTEN TO THE RADIO DURING THE WEEKEND
4311	100.0	TOTALS	

TO CHECK FOR OUT OF RANGE VALUES FOR THIS 'MARK ALL THAT APPLY' VARIABLE SEE THE FOLLOWING: L1\_T222.

TO CHECK FOR INCONSISTENCIES IN DATA, SEE THE FOLLOWING: L2\_T222.

N R S	A Q044F	B	C	D Q062F
M E P S	E	G	H	· ·

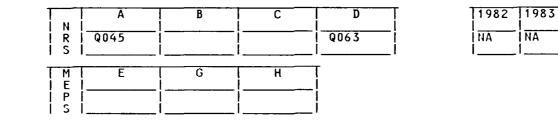
1982	1983	•
NA	NA	

T223 - DO YOU LISTEN TO ANY OF THE FOLLOWING RADIO PROGRAMS OR PROGRAMMING TYPES: SPORTS PROGRAMMING.

#### RAW DATA

CARD #	COLS	LENGTH
04	074-075	2
SAS DA		

FREQ	PERCENT	VALUE	MEANING
125 33 69 755 1324	2.9 0.8 1.6 17.5 30.7	A B 1 2	NO RESPONSE MULTIPLE RESPONSE ERROR OUT OF RANGE REGULARLY TUNE IN THE RADIO TO HEAR IT SOMETIMES HEAR IT LISTEN IF IT HAPPENS TO BE ON WHEN YOU TURN ON THE RADIO
934 1071 4311	21.7 24.8 100.0	3 4 TOTALS	HAVE LISTENED TO IT ONCE OR TWICE HAVE NEVER LISTENED TO IT



4 - 208

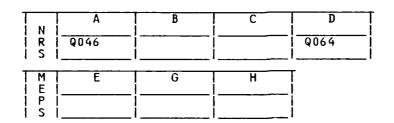
T224 - DO YOU LISTEN TO ANY OF THE FOLLOWING RADIO PROGRAMS OR PROGRAMMING TYPES: CONTINUOUS HISTORY OF ROCK AND ROLL.

## RAW DATA

	LENGTH
076-077	2
	076-077

SAS DATASET Position 208

FREQ	PERCENT	VALUE	MEANING
1 30 24 86 930 1 318 7 93 1 0 30 4 311	3.0 0.6 2.0 21.6 30.6 18.4 23.9	B 1 2 3 4 TOTALS	NO RESPONSE MULTIPLE RESPONSE ERROR OUT OF RANGE REGULARLY TUNE IN THE RADIO TO HEAR IT SOMETIMES HEAR IT LISTEN IF IT HAPPENS TO BE ON WHEN YOU TURN ON THE RADIO HAVE LISTENED TO IT ONCE OR TWICE HAVE NEVER LISTENED TO IT



1982	1983	ŗ
NA	NA	

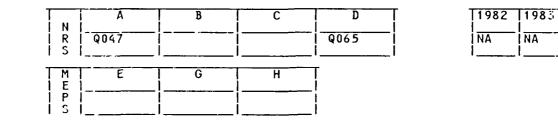
T225 - DO YOU LISTEN TO ANY OF THE FOLLOWING RADIO PROGRAMS OR PROGRAMMING TYPES: KING BISCUIT FLOUR HOUR.

RAW I	DATA
-------	------

CARD # COLS LENGTH

SAS DATASET POSITION 209

FREQ	PERCENT	VALUE	MEANING
150 18 102 461 673 448 2459 4311	3.5 0.4 2.4 10.7 15.6 10.4 57.0 100.0	B 1 2 3 4 TOTALS	NO RESPONSE MULTIPLE RESPONSE ERROR OUT OF RANGE REGULARLY TUNE IN THE RADIO TO HEAR IT SOMETIMES HEAR IT LISTEN IF IT HAPPENS TO BE ON WHEN YOU TURN ON THE RADIO HAVE LISTENED TO IT ONCE OR TWICE HAVE NEVER LISTENED TO IT



4 ~ 210

.

1 A 1 A

RAW DATA CARD # COLS LENGTH

080-081

| PERCENT| VALUE |

100.0 | TOTALS

3.0

0.9 2.3 29.9

32.9

14.1

16.9

SAS DATASET POSITION 210

2

А

B

1

2

3

4

04

FREQ

130

38

99

1290

1418

607

729

4311

T226 - DO YOU LISTEN TO ANY OF THE FOLLOWING RADIO PROGRAMS OR PROGRAMMING TYPES: AMERICAN TOP 40 WITH CASEY KASEM.

MEANING

NO RESPONSE

NO RESPONSE MULTIPLE RESPONSE ERROR OUT OF RANGE REGULARLY TUNE IN THE RADIO TO HEAR IT SOMETIMES HEAR IT -- LISTEN IF IT HAPPENS TO BE ON WHEN YOU TURN ON THE RADIO HAVE LISTENED TO IT ONCE OR TWICE HAVE NEVER LISTENED TO IT

N R S	A Q048	B	C	D Q066
M   E   P   S	E	G	H	

1982	1983
NA	NA

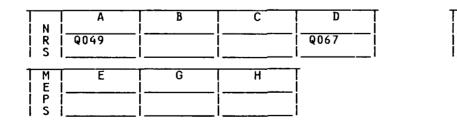
4 - 211

T227 - DO YOU LISTEN TO ANY OF THE FOLLOWING RADIO PROGRAMS OR PROGRAMMING TYPES: METAL SHOP.

#### RAW DATA

CARD #	COLS	LENGTH
04	082-083	2
SAS DA	ATASET ION 211	

FREQ	PERCENT	VALUE	MEANING
148 20 95 630 561	3.4 0.5 2.2 14.6 13.0	Å B 1 2	NO RESPONSE MULTIPLE RESPONSE ERROR OUT OF RANGE REGULARLY TUNE IN THE RADIO TO HEAR IT SOMETIMES HEAR IT LISTEN IF IT HAPPENS TO BE ON WHEN YOU TURN ON THE RADIO
437 2420 4311	10.1 56.1 100.0	3 4 TOTALS	HAVE LISTENED TO IT ONCE OR TWICE HAVE NEVER LISTENED TO IT



1982	1983	ŗ
NA	NA	

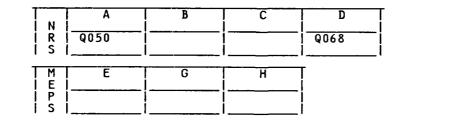
T228 - DO YOU LISTEN TO ANY OF THE FOLLOWING RADIO PROGRAMS OR PROGRAMMING TYPES: ROCKLINE.

## RAW DATA

CARD	ŧ	COLS	LENGTH		
04	-	084-085	2		

	SAS DATAS	ET	
1	POSITION	212	
1_			

FREQ	PERCENT	VALUE	MEANING
144 14 108	3.3 0.3 2.5	Å	NO RESPONSE MULTIPLE RESPONSE ERROR
850 832	19.7 19.3	в 1 2	OUT OF RANGE REGULARLY TUNE IN THE RADIO TO HEAR IT SOMETIMES HEAR IT LISTEN IF IT HAPPENS TO BE ON WHEN YOU TURN ON THE RADIO
523 1840	12.1 42.7	3 4	HAVE LISTENED TO IT ONCE OR TWICE HAVE NEVER LISTENED TO IT
4311	100.0	TOTALS	



1982	1983	ſ
NA	NA	

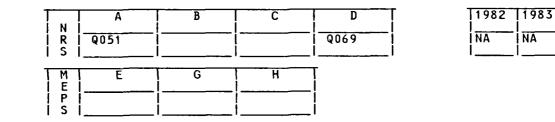
T229 - DO YOU LISTEN TO ANY OF THE FOLLOWING RADIO PROGRAMS OR PROGRAMMING TYPES: POWER CUTS.

## RAW DATA

NXX NZZZZZ

CARD #	COLS	LENGTH	
04	086-087	2	
SAS DATASET			

FREQ	PERCENT	VALUE	MEANING
162 19 106 562 640 470 2352	3.8 0.4 2.5 13.0 14.8 10.9 54.6	Å B 1 2 3 4	NO RESPONSE MULTIPLE RESPONSE ERROR OUT OF RANGE REGULARLY TUNE IN THE RADIO TO HEAR IT SOMETIMES HEAR IT LISTEN IF IT HAPPENS TO BE ON WHEN YOU TURN ON THE RADIO HAVE LISTENED TO IT ONCE OR TWICE HAVE NEVER LISTENED TO IT
4311	100.0	TOTALS	



T230 - DO YOU LISTEN TO ANY OF THE FOLLOWING RADIO PROGRAMS OR PROGRAMMING TYPES: OFF THE RECORD SPECIALS.

#### RAW DATA

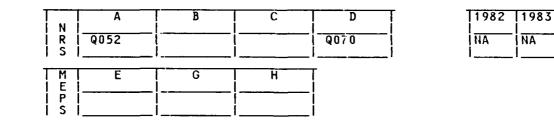
51.55

Contraction Contractions

6.4444

CARD #	COLS	LENGTH
04	088-089	2
SAS DA	ATASET ION 214	·

FREQ	PERCENT	VALUE	MEANING
145 18 89 681 924 613 1841 4311	3.4 0.4 2.1 15.8 21.4 14.2 42.7 100.0	B 1 2 3 4 TOTALS	NO RESPONSE MULTIPLE RESPONSE ERROR OUT OF RANGE REGULARLY TUNE IN THE RADIO TO HEAR IT SOMETIMES HEAR IT LISTEN IF IT HAPPENS TO BE ON WHEN YOU TURN ON THE RADIO HAVE LISTENED TO IT ONCE OR TWICE HAVE NEVER LISTENED TO IT



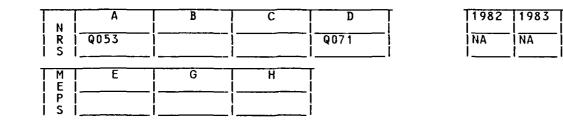
T231 - DO YOU LISTEN TO ANY OF THE FOLLOWING RADIO PROGRAMS OR PROGRAMMING TYPES. CONCERT SPECIALS.

# RAW DATA

CARD	COLS	LENGTH
04	090-091	2
	DATASET	·'

POSITION 215

FREQ	PERCENT	VALUE	MEANING
136 25 130 1194 1161 675 990	3.2 0.6 3.0 27.7 26.9 15.7 23.0	Å B 1 2 3 4	NO RESPONSE MULTIPLE RESPONSE ERROR OUT OF RANGE REGULARLY TUNE IN THE RADIO TO HEAR IT SOMETIMES HEAR IT LISTEN IF IT HAPPENS TO BE ON WHEN YOU TURN ON THE RADIO HAVE LISTENED TO IT ONCE OR TWICE HAVE NEVER LISTENED TO IT
4311	100.0	TOTALS	



WHEN DO YOU REGULARLY WATCH TV DURING THE WEEK-MONDAYS THROUGH FRIDAY? T232A - MORNINGS --- 6AM TO 9AM.

## RAW DATA

CARD #	COLS	LENGTH
04	092-093	2
	ATASET ION 216	' <u> </u>

FREQ	PERCENT	VALUE	MEANING
	1 1		

113	2.6		NO RESPONSE
3758	87.2	0	NOT CHECKED
440	10.2	1	CHECKED - MORNINGS 6AM TO 9AM
4311	100.0	TOTALS	

TO CHECK FOR OUT OF RANGE VALUES FOR THIS 'MARK ALL THAT APPLY' VARIABLE SEE THE FOLLOWING: L1\_T232.

I N	A	B	С	D
İR	Q054A			Q072A
S	ـــــــــــــــــــــــــــــــــــــ		I	
M   F	E	G	н	
P				

1982	1983	ŗ
NA	NA -	
1		i

WHEN DO YOU REGULARLY WATCH TV DURING THE WEEK-MONDAYS THROUGH FRIDAY? T232B - DAYTIME --- 9AM TO 4PM.

#### RAW DATA

ŢC	ARD	ŧ	COLS	LENGTH
-	04		094-095	2
1_ 	<u></u>		TASET	······································
ļ	POSI			

FREQ | PERCENT| VALUE | MEANING

113	2.6		NO RESPONSE
3405	79.0		Not checked
793	18.4		Checked - daytime 9AM to 4PM
4311	100.0	TOTALS	

TO CHECK FOR OUT OF RANGE VALUES FOR THIS 'MARK ALL THAT APPLY' VARIABLE SEE THE FOLLOWING: L1\_T232.

N R S	A Q05413	B	C	D Q072B
M E P S	E	G	H	ſ

1982	1983
NA	NA

WHEN DO YOU REGULARLY WATCH TV DURING THE WEEK-MONDAYS THROUGH FRIDAY? T232C - LATE AFTERNOON --- 4PM TO 8PM.

## RAW DATA

Ţ	CARD	#	COLS	LENGTH
ļ	04	-	096-097	2
1				
T			ATASET	
	POSI	[T]	EON 218	

FREQ | PERCENT| VALUE | MEANING

113	2.6		NO RESPONSE
3023	70.1	0	Not checked
1175	27.3	1	Checked - late Afternoon 4pm to 8pm
4311	100.0	TOTALS	

TO CHECK FOR OUT OF RANGE VALUES FOR THIS 'MARK ALL THAT APPLY' VARIABLE SEE THE FOLLOWING: L1\_T232.

N R S	A Q054C	B	C	D Q072C
M   E   P   S	E	G	н	T -

1982	1983	F
NA	NA	

WHEN DO YOU REGULARLY WATCH TV DURING THE WEEK-MONDAYS THROUGH FRIDAY? T232D - PRIME TIME --- 8PM TO 11PM.

## RAW DATA

CARD #	COLS	LENGTH			
04	098-099	2			
I	I !	II			
SAS DATASET					
POSIT	ION 219				

FREQ	PERCENT	VALUE	MEANING
113 2213 1985	2.6 51.3 46.0	0 1	NO RESPONSE NOT CHECKED CHECKED - PRIME TIME 8PM TO 11PM
4311	100.0	TOTALS	

TO CHECK FOR OUT OF RANGE VALUES FOR THIS 'MARK ALL THAT APPLY' VARIABLE SEE THE FOLLOWING: L1\_T232.

	A	В	С	D
	Q054D			Q072D
	··			،، ۲
E	E		n	
P   S			l	

1982	1983	
NA	NA	

4 - 220

WHEN DO YOU REGULARLY WATCH TV DURING THE WEEK-MONDAYS THROUGH FRIDAY? T232E - LATE NIGHT --- 11PM TO 1AM.

# RAW DATA

CARD	#	COLS	LENGTH
04		100-101	2
   SAS DATASET			
POSITION 220			

FREQ | PERCENT| VALUE | MEANING

i

113	2.6		NO RESPONSE
3173	73.6	0	Not checked
1025	23.8	1	Checked - late night 11PM to 1AM
4311	100.0	TOTALS	

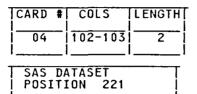
TO CHECK FOR OUT OF RANGE VALUES FOR THIS 'MARK ALL THAT APPLY' VARIABLE SEE THE FOLLOWING: L1\_T232.

N R S	A Q054E	B	C	D Q072E
M E P S	E	G	H	

1982	1983	Γ
NA	NA	

WHEN DO YOU REGULARLY WATCH TV DURING THE WEEK-MONDAYS THROUGH FRIDAY? T232F - OVERNIGHT --- 1AM TO 6AM.

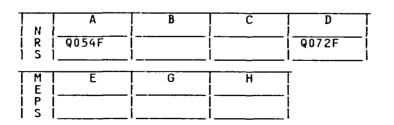
#### RAW DATA



FREQ | PERCENT| VALUE | MEANING

113	2.6		NO RESPONSE
3906	90.6	0	Not checked
292	6.8	1	Checked - Overnight 1AM to 6AM
4311	100.0	TOTAL 3	

TO CHECK FOR OUT OF RANGE VALUES FOR THIS "MARK ALL THAT APPLY' VARIABLE SEE THE FOLLOWING: L1\_T232.



1982	1983	
NA -	NA -	
	1 1	

WHEN DO YOU REGULARLY WATCH TV DURING THE WEEK-MONDAYS THROUGH FRIDAY? T232G - I DON'T REGULARLY WATCH TV DURING THE WEEK.

#### RAW DATA

ļ

CARD T	CULS	LENGTH
04	104-105	2
		· · ·

POSITION 222

FREQ | PERCENT| VALUE | MEANING

113 26 3430 742	2.6 0.6 79.6 17.2	A 0 1	NO RESPONSE MULTIPLE RESPONSE ERROR NOT CHECKED CHECKED - I DON'T REGULARLY WATCH TV DURING THE WEEK
4311	100.0	TOTALS	

TO CHECK FOR OUT OF RANGE VALUES FOR THIS 'MARK ALL THAT APPLY' VARIABLE SEE THE FOLLOWING: L1\_T232.

	A	В	С	D
R	Q054G			Q072G
M	E	G	н	Γ

1982	1983
NA	NA

WHEN DO YOU REGULARLY WATCH TV DURING THE WEEKEND -- SATURDAYS AND SUNDAYS? T233A - MORNINGS --- 6AM TO NOON.

RAW DATA

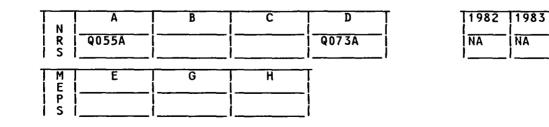
CARD	#	COLS	LENGTH
04	-	106-107	2
۱ <u></u>		· ·	··

SAS DATASET POSITION 223

FREQ	PERCENT	VALUE	MEANING
113 3336 862	2.6 77.4 20.0	0 1	NO RESPONSE Not checked Checked - Mornings 6AM to Noon
4311	100.0	TOTALS	

TO CHECK FOR OUT OF RANGE VALUES FOR THIS 'MARK ALL THAT APPLY' VARIABLE SEE THE FOLLOWING: L1\_T233.

NA



4 - 224

**n a ser de la ser de la ser de la ser de la ser de la ser de la ser de la ser de la ser de la ser de la ser de** 

WHEN DO YOU REGULARLY WATCH TV DURING THE WEEKEND -- SATURDAYS AND SUNDAYS? T233B - DAYTIME --- NOON TO 6PM.

RAW DATA

CARD	#	COLS	LENGTH
04		108-109	2
I			II

SAS DATASET Position 224

FREQ	PERCENT	VALUE	MEANING
113 3172 1026	2.6 73.6 23.8	0 1	NO RESPONSE Not checked Checked - daytime Noon to 6PM
4311	100.0	TOTALS	

TO CHECK FOR OUT OF RANGE VALUES FOR THIS 'MARK ALL THAT APPLY' VARIABLE SEE THE FOLLOWING: L1\_T233.

N R S	A Q055B	B		D Q073B
M     E   P   S	E	G	н	T

1982	1983
A	INA

4 - 225

WHEN DO YOU REGULARLY WATCH TV DURING THE WEEKEND -- SATURDAYS AND SUNDAYS? T233C - EARLY EVENING --- 6PM TO 7PM.

RAW DATA

CARD	#	COLS	LENGTH
04	-	110-111	2
I			

SAS DATASET POSITION 225

MONORODA

FREQ	PERCENT	VALUE	MEANING
113 3345 853	2.6 77.6 19.8	0 1	NO RESPONSE Not checked Checked - Early evening 6PM to 7PM
4311	100.0	TOTALS	

TO CHECK FOR OUT OF RANGE VALUES FOR THIS 'MARK ALL THAT APPLY' VARIABLE SEE THE FOLLOWING: L1\_T233.

	A	B	C	D		1982	1983
R Q05	5C			Q073C		NA	NA
T-W T-	·	' 	I		1		
		G	ні				
P		i	i				

4 - 226

WHEN DO YOU REGULARLY WATCH TV DURING THE WEEKEND -- SATURDAYS AND SUNDAYS? T233D - EVENINGS --- 7PM TO 11PM.

RAW DATA

ŢĊ	ARD	#	COLS	LENGTH
-	04	-	112-113	2
<b>ا</b> _		'		

SAS DATASET POSITION 226

FREQ	PERCENT	VALUE	MEANING
113 2665 1533	2.6 61.8 35.6	0 1	NO RESPONSE Not checked Checked - evenings 7PM to 11PM
4311	100.0	TOTALS	

TO CHECK FOR OUT OF RANGE VALUES FOR THIS 'MARK ALL THAT APPLY' VARIABLE SEE THE FOLLOWING: L1\_T233.

N	A Q055D	B	С	D Q073D
				r
E P S				

1982	1983	-
NA	NA	I
1		

WHEN DO YOU REGULARLY WATCH TV DURING THE WEEKEND -- SATURDAYS AND SUNDAYS? T233E - LATE NIGHT --- 11PM TO 1AM.

RAW DATA

CARD	#	COLS	LENGTH
04	-	114-115	2
I			I I

SAS DATASET POSITION 227

5.555

FREQ	PERCENT	VALUE	MEANING
113 3077 1121	2.6 71.4 26.0	0 1	NO RESPONSE Not Checked Checked - Late Night 11PM to 1AM
4311	100.0	TOTALS	

TO CHECK FOR OUT OF RANGE VALUES FOR THIS 'MARK ALL THAT APPLY' VARIABLE SEE THE FOLLOWING: L1\_T233.

N	A	В	С	D	1982	1983
R	Q055E			Q073E	NA	NA
T-M-	E	G	Н	Τ	•	•
E   P			•			
IS		I		İ		

WHEN DO YOU REGULARLY WATCH TV DURING THE WEEKEND -- SATURDAYS AND SUNDAYS? T233F - OVERNIGHT --- 1AM TO 6AM.

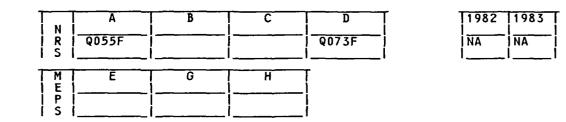
RAW DATA

1	CARD #	COLS	LENGTH
	04	116-117	2
	·	·	II

SAS DATASET POSITION 228

FREQ	PERCENT	VALUE	MEANING
113 3766 432	2.6 87.4 10.0	0 1	NO RESPONSE Not checked Checked - overnight 1AM to 6AM
4311	100.0	TOTALS	

TO CHECK FOR OUT OF RANGE VALUES FOR THIS 'MARK ALL THAT APPLY' VARIABLE SEE THE FOLLOWING: L1\_T233.



the black to be

WHEN DO YOU REGULARLY WATCH TV DURING THE WEEKEND -- SATURDAYS AND SUNDAYS? T233G - I DON'T REGULARLY WATCH TV DURING THE WEEK.

#### RAW DATA

CARD #	COLS	LENGTH
04	118-119	2
·	I	··

SAS DATASET POSITION 229

FREQ	PERCENT	VALUE	MEANING
113 34 3308 856	2.6 0.8 76.7 19.9	Å 0 1	NO RESPONSE MULTIPLE RESPONSE ERROR NOT CHECKED CHECKED - I DON'T REGULARLY WATCH TV DURING THE
4311	100.0	TOTALS	WEEK

TO CHECK FOR OUT OF RANGE VALUES FOR THIS 'MARK ALL THAT APPLY' VARIABLE SEE THE FOLLOWING: L1\_T233.

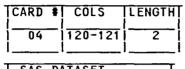
N	A	В	С	D
R	Q055G		<u> </u>	Q073G
- <u>M</u> -1	F	·	н	Υ. <u></u> Υ
E				

0.1.1.1.1.1.1.1.1

1982	1983	•
NA	NA	

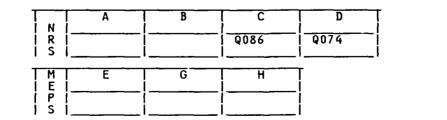
T240 - MARK ONE LETTER FOR EACH OF THE FOLLOWING PROGRAMS OR PROGRAMMING TYPES ON TV: SOLID GOLD.

RAW DATA



SAS DATASET Position 230

FREQ	PERCENT	VALUE	MEANING
139 20 82 953 1597	3.2 0.5 1.9 22.1 37.0	A B 1 2	NO RESPONSE MULTIPLE RESPONSE ERROR OUT OF RANGE REGULARLY TURN ON THE TV TO WATCH IT SOMETIMES WATCH IT YOU WATCH IF IT HAPPENS TO BE ON WHEN YOU TURN ON THE TV
957 563 4311	22.2 13.1 100.0	3 4 TOTALS	HAVE WATCHED IT ONCE OR TWICE HAVE NEVER WATCHED IT



. . . .

1982	1983	Γ
NA	NA	

4 - 231

÷.^

5 e - -

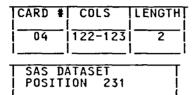
۰.

T241 - MARK ONE LETTER FOR EACH OF THE FOLLOWING PROGRAMS OR PROGRAMMING TYPES ON TV: SOUL TRAIN.

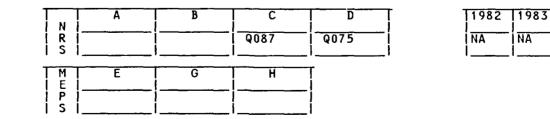
14.8"B. A.B. A.F.

# RAW DATA

555 S



FREQ	PERCENT	VALUE	MEANING
148 15 77 630 770	3.4 0.3 1.8 14.6 17.9	Å B 1 2	NO RESPONSE MULTIPLE RESPONSE ERROR OUT OF RANGE REGULARLY TURN ON THE TV TO WATCH IT SOMETIMES WATCH IT YOU WATCH IF IT HAPPENS TO BE ON WHEN YOU TURN ON THE TV
1022 1649 4311	23.7 38.3 100.0	3 4 TOTALS	HAVE WATCHED IT ONCE OR TWICE HAVE NEVER WATCHED IT



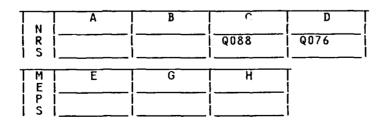
T242 - MARK ONE LETTER FOR EACH OF THE FOLLOWING PROGRAMS OR PROGRAMMING TYPES ON TV: AMERICAN BANDSTAND.

RAW DATA

CARD #	COLS	LENGTH
04	124-125	2
	TASET	

POSITION 232

FREQ	PERCENT	VALUE	MEANING
149 15 76 544 1342	3.5 0.3 1.8 12.6 31.1	A B 1 2	NO RESPONSE MULTIPLE RESPONSE ERROR OUT OF RANGE REGULARLY TURN ON THE TV TO WATCH IT SOMETIMES WATCH IT YOU WATCH IF IT HAPPENS TO BE ON WHEN YOU TURN ON THE TV
1256 929 4311	29.1 21.5 100.0	3 4 TOTALS	HAVE WATCHED IT ONCE OR TWICE HAVE NEVER WATCHED IT



1982	1983
NA	NA

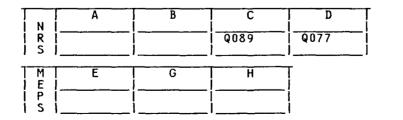
T243 - MARK ONE LETTER FOR EACH OF THE FOLLOWING PROGRAMS OR PROGRAMMING TYPES ON TV: DANCE FEVER.

RAW DATA

CARD	#	COLS	LENGTH
04	—	126-127	2
SAS	DA	TASET	'' 

POSITION 233

FREQ	PERCENT	VALUE	MEANING
150	3.5		NO RESPONSE
17	0.4	A	MULTIPLE RESPONSE ERROR
74	1.7	B	OUT OF RANGE
509	11.8	1	REGULARLY TURN ON THE TV TO WATCH IT
1001	23.2	2	SOMETIMES WATCH IT YOU WATCH IF IT HAPPENS
1204	27.9	3	TO BE ON WHEN YOU TURN ON THE TV
1356	31.5	4	HAVE WATCHED IT ONCE OR TWICE
4311		TOTALS	HAVE NEVER WATCHED IT



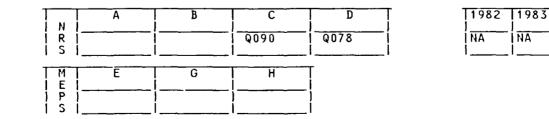
1982	1983	
NA	NA	
NA	NA	

T244 - MARK ONE LETTER FOR EACH OF THE FOLLOWING PROGRAMS OR PROGRAMMING TYPES ON TV: MOVIES ON NETWORK TV.

# RAW DATA

CARD #	COLS	LENGTH
04	128-129	2
SAS DA POSITI	TASET ION 234	

FREQ	PERCENT	VALUE	MEANING
141 16	<u> </u>	À	NO RESPONSE MULTIPLE RESPONSE ERROR
65	1.5	В	OUT OF RANGE
1297	30.1	1 1	REGULARLY TURN ON THE TV TO WATCH IT
1754	40.7	2	SOMETIMES WATCH IT YOU WATCH IF IT HAPPENS TO BE ON WHEN YOU TURN ON THE TV
622	14.4	3	HAVE WATCHED IT ONCE OR TWICE
416	9.6	4	HAVE NEVER WATCHED IT
4311	100.0	TOTALS	



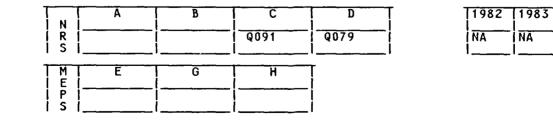
T245 - MARK ONE LETTER FOR EACH OF THE FOLLOWING PROGRAMS OR PROGRAMMING TYPES ON TV: LATE NIGHT PROGRAMS LIKE SATURDAY NIGHT LIVE.

#### RAW DATA

12.12

CARD #	COLS	LENGTH
04	130-131	2
SAS DA	ATASET ION 235	'''

FREQ	PERCENT	VALUE	MEANING
153 25 66	3.5 0.6 1.5	Å B	NO RESPONSE MULTIPLE RESPONSE ERROR OUT OF RANGE
1346 1442	31.2 33.4	1 2	REGULARLY TURN ON THE TV TO WATCH IT Sometimes watch it You watch if it happens to be on when you turn on the tv
812 467	18.8 10.8	3 4	HAVE WATCHED IT ONCE OR TWICE HAVE NEVER WATCHED IT
4311	100.0	TOTALS	



STONE STATES

4 - 236

T246 - MARK ONE LETTER FOR EACH OF THE FOLLOWING PROGRAMS OR PROGRAMMING TYPES ON TV: NIGHTLY NETWORK NEWS.

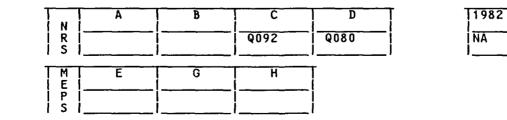
RAW DATA

CARD #	COLS	LENGTH
05	012-013	2
· · · · · · · · · · · · · · · · · · ·	· ·	·

SAS DATASET POSITION 236

 $(\lambda_{2}) \in \{\lambda_{1}, \lambda_{2}\}$ 

FREQ	PERCENT	VALUE	MEANING
160 25 65 973 1376	3.7 0.6 1.5 22.6 31.9	A B 1 2	NO RESPONSE MULTIPLE RESPONSE ERROR OUT OF RANGE REGULARLY TURN ON THE TV TO WATCH IT SOMETIMES WATCH IT YOU WATCH IF IT HAPPENS TO BE ON WHEN YOU TURN ON THE TV
889 823 4311	20.6 19.1 	3 4 TOTALS	HAVE WATCHED IT ONCE OR TWICE HAVE NEVER WATCHED IT



4 - 237

1983

NA

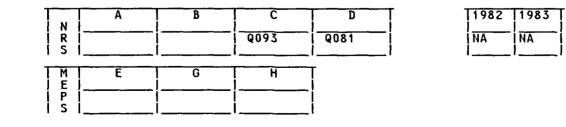
T247 - MARK ONE LETTER FOR EACH OF THE FOLLOWING PROGRAMS OR PROGRAMMING TYPES ON TV: LOCAL NEWS.

RAW DATA

CARD	#	COLS	LENGTH
- 05		014-015	2
			··

POSITION 237

FREQ	PERCENT	VALUE	MEANING
160 9 58 1441	3.7 0.2 1.3 33.4	A B 1	NO RESPONSE MULTIPLE RESPONSE ERROR OUT OF RANGE REGULARLY TURN ON THE TV TO WATCH IT
1586	36.8	2	SOMETIMES WATCH IT YOU WATCH IF IT HAPPENS To be on when you turn on the tv
613	14.2	3	HAVE WATCHED IT ONCE OR TWICE
444	10.3	4	HAVE NEVER WATCHED IT
4311	100.0	TOTALS	



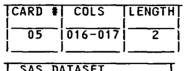
ᢑᡵᡵᠧᡄᠧᠧᠴᢢᡱᢣᢑᢣᡗᠵᢃᡣᢃ

N3N3N3N3N3N3N3N

4 - 238

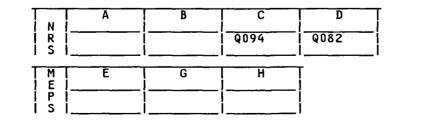
T248 - MARK ONE LETTER FOR EACH OF THE FOLLOWING PROGRAMS OR PROGRAMMING TYPES ON TV: SOAP OPERAS.

RAW DATA



SAS DATASET Position 238

FREQ	PERCENT	VALUE	MEANING
167 12 54 719 984	3.9 0.3 1.3 16.7 22.8	A B 1 2	NO RESPONSE MULTIPLE RESPONSE ERROR OUT OF RANGE REGULARLY TURN ON THE TV TO WATCH IT SOMETIMES WATCH IT YOU WATCH IF IT HAPPENS TO BE ON WHEN YOU TURN ON THE TV
982 1393 4311	22.8 32.3 100.0	3 4 TOTALS	HAVE WATCHED IT ONCE OR TWICE HAVE NEVER WATCHED IT



1982	1983	-
NA	NA	

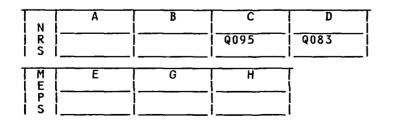
T249 - MARK ONE LETTER FOR EACH OF THE FOLLOWING PROGRAMS OR PROGRAMMING TYPES ON TV: PROFESSIONAL BOWLING.

#### RAW DATA

CARD	#	COLS	LENGTH
05	-	018-019	2
·	I	·	··

SAS DATASET POSITION 239

FREQ	PERCENT	VALUE	MEANING
172 9 61	4.0 0.2 1.4	Å Å Å	NO RESPONSE Multiple response error Out of range
306 672	7.1 15.6	1 2	REGULARLY TURN ON THE TV TO WATCH IT SOMETIMES WATCH IT YOU WATCH IF IT HAPPENS TO BE ON WHEN YOU TURN ON THE TV
1147 1944	26.6 45.1	3 4	HAVE WATCHED IT ONCE OR TWICE Have never watched it
4311	100.0	TOTALS	



1982	1983
NA	NA

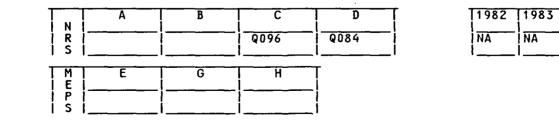
4 ~ 240

T250 - MARK ONE LETTER FOR EACH OF THE FOLLOWING PROGRAMS OR PROGRAMMING TYPES ON TV: NFL FOOTBALL--REGULAR SEASON WEEKEND GAMES.

RAW DATA

	CARD #	COLS	LENGTH
	05	020-021	2
	l	l	
1		ATASET	
ļ	POSIT:	ION 240	1

FREQ	PERCENT	VALUE	MEANING
160 5 63 1815 1036 587 645	3.7 0.1 1.5 42.1 24.0 13.6 15.0	A B 1 2 3 4	NO RESPONSE MULTIPLE RESPONSE ERROR OUT OF RANGE REGULARLY TURN ON THE TV TO WATCH IT SOMETIMES WATCH IT YOU WATCH IF IT HAPPENS TO BE ON WHEN YOU TURN ON THE TV HAVE WATCHED IT ONCE OR TWICE HAVE NEVER WATCHED IT
4311	100.0	TOTALS	



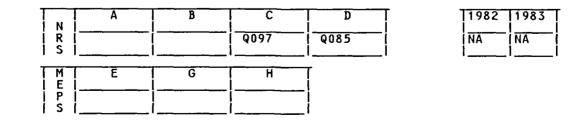
4 - 241

T251 - MARK ONE LETTER FOR EACH OF THE FOLLOWING PROGRAMS OR PROGRAMMING TYPES ON TV: NFL FOOTBALL--REGULAR SEASON MONDAY NIGHT FOOTBALL.

RAW DATA			
CARD #	COLS	LENGTH	
05	022-023	2	
· ·	·	· ·	

SAS DATASET Position 241

FREQ	PERCENT	VALUE	MEANING
161 4 59 1743 1006	3.7 0.1 1.4 40.4 23.3	A B 1 2	NO RESPONSE MULTIPLE RESPONSE ERROR OUT OF RANGE REGULARLY TURN ON THE TV TO WATCH IT SOMETIMES WATCH IT YOU WATCH IF IT HAPPENS TO BE ON WHEN YOU TURN ON THE TV
646 692 4311	15.0 16.1 	3 4 TOTALS	HAVE WATCHED IT ONCE OR TWICE HAVE NEVER WATCHED IT

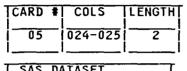


4 - 242

8. 6. 8

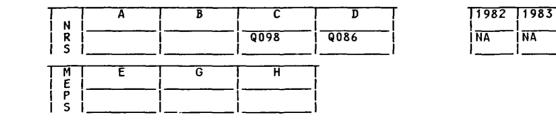
T252 - MARK ONE LETTER FOR EACH OF THE FOLLOWING PROGRAMS OR PROGRAMMING TYPES ON TV: NFL PLAYOFFS.

RAW DATA



SAS DATASET Position 242

FREQ	PERCENT	VALUE	MEANING
161 5 65	3.7 0.1 1.5	Å	NO RESPONSE MULTIPLE RESPONSE ERROR OUT OF RANGE DEGULARIA TURN ON THE TH TO HATCH IT
2123 799	49.2 18.5	2	REGULARLY TURN ON THE TV TO WATCH IT Sometimes watch it you watch if it happens to be on when you turn on the tv
538 620	12.5 14.4	3 4	HAVE WATCHED IT ONCE OR TWICE Have never watched it
4311	100.0	TOTALS	

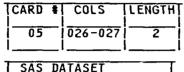


4 - 243

19 TA 19

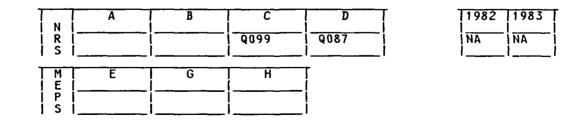
T253 - MARK ONE LETTER FOR EACH OF THE FOLLOWING PROGRAMS OR PROGRAMMING TYPES ON TV: SUPERBOWL.

RAW DATA



SAS DATASET POSITION 243

FREQ	PERCENT	VALUE	MEANING
160 20 59 2464	3.7 0.5 1.4 57.2	А В 1	NO RESPONSE Multiple response error Out of range Regularly turn on the TV to watch it
589	13.7	2	SOMETIMES WATCH IT YOU WATCH IF IT HAPPENS To be on when you turn on the tv
456 563	10.6 13.1	3 4	HAVE WATCHED IT ONCE OR TWICE HAVE NEVER WATCHED IT
4311	100.0	TOTALS	



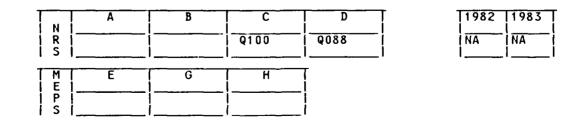
4 - 244

T254 - MARK ONE LETTER FOR EACH OF THE FOLLOWING PROGRAMS OR PROGRAMMING TYPES ON TV: USFL FOOTBALL--SPRING SEASON WEEKEND GAMES.

RAW DATA				
CARD #	COLS	LENGTH		
05	028-029	2		
SAS DATASET POSITION 244				

S. 47 . 17 . 19

FREQ	PERCENT	VALUE	MEANING
177 6 61 732 1098	4.1 0.1 1.4 17.0 25.5	A B 1 2	NO RESPONSE MULTIPLE RESPONSE ERROR OUT OF RANGE REGULARLY TURN ON THE TV TO WATCH IT SOMETIMES WATCH IT YOU WATCH IF IT HAPPENS TO BE ON WHEN YOU TURN ON THE TV
979 1258 	22.7 29.2 100.0	3 4 TOTALS	HAVE WATCHED IT ONCE OR TWICE HAVE NEVER WATCHED IT



MEANING

NO RESPONSE

NO RESPONSE MULTIPLE RESPONSE ERROR OUT OF RANGE REGULARLY TURN ON THE TV TO WATCH IT SOMETIMES WATCH IT -- YOU WATCH IF IT HAPPENS TO BE ON WHEN YOU TURN ON THE TV HAVE WATCHED IT ONCE OR TWICE HAVE NEVER WATCHED IT

RAW DATA CARD # COLS LENGTHI

030-031

SAS DATASET POSITION 245

2

Α

B

1

2

3

4

PERCENT | VALUE |

100.0 TOTALS

4.0

0.2

1.8

17.0

23.1

22.2 31.9

05

FREQ

172

8

76

731

994

955

4311

1375

T255 - MARK ONE LETTER FOR EACH OF THE FOLLOWING PROGRAMS OR PROGRAMMING TYPES ON TV: USFL FOOTBALL--SPRING SEASON MONDAY NIGHT FOOTBALL.

N R S	A	B	C Q101	D Q089
M E P S	E	G	H 	

1982	1983	ŗ
NA	NA	

RAW DATA

032-033

LENGTH

PERCENT | VALUE |

4.0

0.2

1.4

23.4

27.1

20.1

23.8 4311 100.0 TOTALS

2

A

B

1 ż

3

ž

CARD # COLS

SAS DATASET POSITION 246

05

FREQ

174

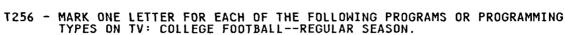
7

62

1010

1169 865

1024



MEANING

NO RESPONSE

MULTIPLE RESPONSE ERROR OUT OF RANGE

REGULARLY TURN ON THE TV TO WATCH IT SOMETIMES WATCH IT -- YOU WATCH IF IT HAPPENS TO BE ON WHEN YOU TURN ON THE TV HAVE WATCHED IT ONCE OR TWICE HAVE NEVER WATCHED IT

N	A	B	С	D I
R –			Q102	Q090
		·		·''
M     E  _	E	G 	н	
P   S				

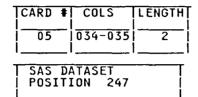
1982	1983
NA A	NA
	II

T257 - MARK ONE LETTER FOR EACH OF THE FOLLOWING PROGRAMS OR PROGRAMMING TYPES ON TV: COLLEGE FOOTBALL BOWL GAMES.

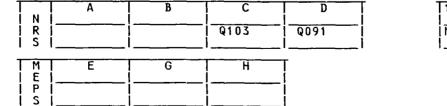
# RAW DATA

SULLINE.

3030234 V



FREQ	PERCENT	VALUE	MEANING
171	4.0		NO RESPONSE
14	0.3	A	MULTIPLE RESPONSE ERROR
71	1.6	B	OUT OF RANGE
1295	30.0	1	REGULARLY TURN ON THE TV TO WATCH IT
1015	23.5	2	SOMETIMES WATCH IT YOU WATCH IF IT HAPPENS
749	17.4	3	TO BE ON WHEN YOU TURN ON THE TV
996	23.1	4	HAVE WATCHED IT ONCE OR TWICE
4311		TOTALS	HAVE NEVER WATCHED IT



1982 1983

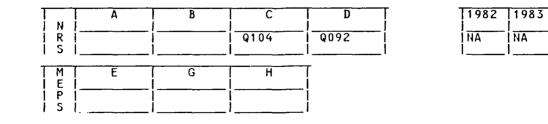
T258 - MARK ONE LETTER FOR EACH OF THE FOLLOWING PROGRAMS OR PROGRAMMING TYPES ON TV: MAJOR LEAGUE BASEBALL--REGULAR SEASON GAMES.

CARD	#	COLS	LENGTH
05		036-037	2
SAS	D4	TASET	

RAW DATA

POS 	ITION	248	 	
FREQ	PER	CENTI	VALUE	MEANING

L K L A	FERGENT	VALUE	FEANING
181	4.2		NO RESPONSE
5	0.1		MULTIPLE RESPONSE ERROR
67	1.6	B	OUT OF RANGE
941	21.8	1	REGULARLY TURN ON THE TV TO WATCH IT
1217	28.2	2	SOMETIMES WATCH IT YOU WATCH IF IT HAPPENS
			TO BE ON WHEN YOU TURN ON THE TV
893	20.7	3	HAVE WATCHED IT ONCE OR TWICE
1007	23.4	4	HAVE NEVER WATCHED IT
	l1		
4311	100.0	TOTALS	



4 - 249

and a stand when the stand of the stand of the stand of the stand of the stand of the stand of the stand of the

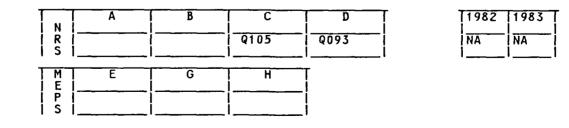
T259 - MARK ONE LETTER FOR EACH OF THE FOLLOWING PROGRAMS OR PROGRAMMING TYPES ON TV: MAJOR LEAGUE BASEBALL PLAYOFFS.

#### RAW DATA

CARD #	COLS	LENGTH
05	038-039	2
SAS DA	TASET	·'

POSITION 249

FREQ	PERCENT	VALUE	MEANING
178 7 70	4.1 0.2 1.6	A 	NO RESPONSE MULTIPLE RESPONSE ERROR OUT OF RANGE
1254 1029	29.1 23.9	1 2	REGULARLY TURN ON THE TV TO WATCH IT Sometimes watch it you watch if it happens to be on when you turn on the tv
806 967	18.7 22.4	3 4	HAVE WATCHED IT ONCE OR TWICE HAVE NEVER WATCHED IT
4311	100.0	TOTALS	



4 - 250

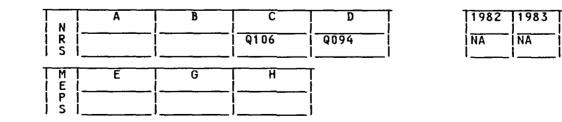
T260 - MARK ONE LETTER FOR EACH OF THE FOLLOWING PROGRAMS OR PROGRAMMING TYPES ON TV: WORLD SERIES.

RAW DATA

CARD #	COLS	LENGTH
05	040-041	2
1		۱۱

SAS DATASET Position 250

FREQ	PERCENT	VALUE	MEANING
179 12 72 1721 829	4.2 0.3 1.7 39.9 19.2	Å B 1 2	NO RESPONSE MULTIPLE RESPONSE ERROR OUT OF RANGE REGULARLY TURN ON THE TV TO WATCH IT SOMETIMES WATCH IT YOU WATCH IF IT HAPPENS TO BE ON WHEN YOU TURN ON THE TV
666 832 4311	15.4 19.3 	3 4 TOTALS	HAVE WATCHED IT ONCE OR TWICE HAVE NEVER WATCHED IT



T261 - MARK ONE LETTER FOR EACH OF THE FOLLOWING PROGRAMS OR PROGRAMMING TYPES ON TV: NBA BASKETBALL.

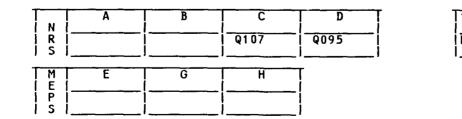
RAW DATA

CARD	#	COLS	LENGTH
05	-	042-043	2
I	_ '	<u> </u>	ا <u>ــــــ</u> ا

SAS DATASET POSITION 251

المراجع المراجع المراجع

FREQ	PERCENT	VALUE	MEANING
185 13 66 1209 984	4.3 0.3 1.5 28.0 22.8	A B 1 2	NO RESPONSE MULTIPLE RESPONSE ERROR OUT OF RANGE REGULARLY TURN ON THE TV TO WATCH IT SOMETIMES WATCH IT YOU WATCH IF IT HAPPENS TO BE ON WHEN YOU TURN ON THE TV
814 1040 4311	18.9 24.1 100.0	3 4 TOTALS	HAVE WATCHED IT ONCE OR TWICE HAVE NEVER WATCHED IT



1982	1983	-
NA	NA	

T262 - MARK ONE LETTER FOR EACH OF THE FOLLOWING PROGRAMS OR PROGRAMMING TYPES ON TV: COLLEGE BASKETBALL.

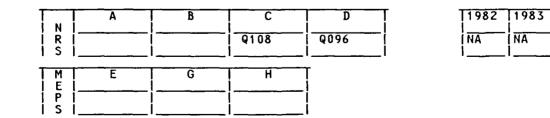
#### RAW DATA

CARD #	COLS	LENGTH
05	044-045	2
I SAS DA		·'

POSITION 252

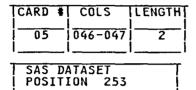
10.11

FREQ	PERCENT	VALUE	MEANING
182 20 72 1080	4.2 0.5 1.7 25.1	A B 1	NO RESPONSE Multiple Response Error Out of Range Regularly Turn on the TV to Watch IT
923	21.4	ż	SOMETIMES WATCH IT YOU WATCH IF IT HAPPENS
889 1145	20.6 26.6	3 4	TO BE ON WHEN YOU TURN ON THE TV Have watched it once or twice Have never watched it
4311	100.0	TOTALS	

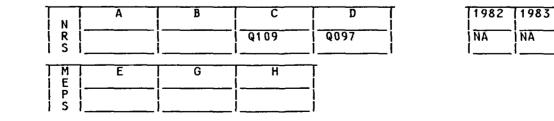


T263 - MARK ONE LETTER FOR EACH OF THE FOLLOWING PROGRAMS OR PROGRAMMING TYPES ON TV: NHL HOCKEY.

RAW DATA



FREQ	PERCENT	VALUE	MEANING
196 14 60 552 829	4.5 0.3 1.4 12.8 19.2	A B 1 2	NO RESPONSE MULTIPLE RESPONSE ERROR OUT OF RANGE REGULARLY TURN ON THE TV TO WATCH IT SOMETIMES WATCH IT YOU WATCH IF IT HAPPENS TO BE ON WHEN YOU TURN ON THE TV
1033 1627 4311	24.0 37.7 	3 4 TOTALS	HAVE WATCHED IT ONCE OR TWICE HAVE NEVER WATCHED IT



1.1.1

1. 1. 1

<u>^</u>

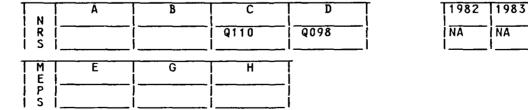
4 - 254

T264 - MARK ONE LETTER FOR EACH OF THE FOLLOWING PROGRAMS OR PROGRAMMING TYPES ON TV: PROFESSIONAL WRESTLING.

# RAW DATA

CARD #	COLS	LENGTH
05	048-049	2
	ATASET ION 254	

FREQ	PERCENT	VALUE	MEANING
180	4.2	·	NO RESPONSE
16	0.4	Â	MULTIPLE RESPONSE ERROR
65	1.5	В	OUT OF RANGE
1061	24.6	1	REGULARLY TURN ON THE TV TO WATCH IT
1072	24.9	2	SOMETIMES WATCH IT YOU WATCH IF IT HAPPENS
			TO BE ON WHEN YOU TURN ON THE TV
902	20.9	3	HAVE WATCHED IT ONCE OR TWICE
1015	23.5	4	HAVE NEVER WATCHED IT
	l		
4311	10 <u>0.0</u>	TOTALS	



NA

4 - 255

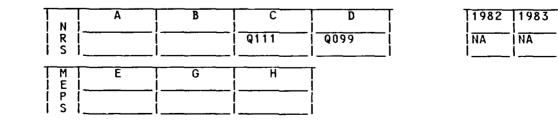
T265 - MARK ONE LETTER FOR EACH OF THE FOLLOWING PROGRAMS OR PROGRAMMING TYPES ON TV: CAR RACES.

RAW DATA

CAR	D	#	COLS	LENGTH	
1-0	5	-	050-051	2	

POSITION 255

FREQ	PERCENT	VALUE	MEANING
181 19 63	4.2 0.4 1.5	A B	NO RESPONSE MULTIPLE RESPONSE ERROR OUT OF RANGE
898	20.8		REGULARLY TURN ON THE TV TO WATCH IT
1236	28.7	2	SOMETIMES WATCH IT YOU WATCH IF IT HAPPENS
1019	23.6	3	HAVE WATCHED IT ONCE OR TWICE
895	20.8	4	HAVE NEVER WATCHED IT
4311	100.0	TOTALS	



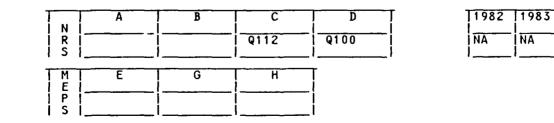
T266 - MARK ONE LETTER FOR EACH OF THE FOLLOWING PROGRAMS OR PROGRAMMING TYPES ON TV: GOLF TOURNAMENTS.

RAW DATA

CARD #	COLS	LENGTH
05	052-053	2
I		

SAS DATASET POSITION 256

FREQ	PERCENT	VALUE	MEANING
205 10 65 309 715	4.8 0.2 1.5 7.2 16.6	A B 1 2	NO RESPONSE MULTIPLE RESPONSE ERROR OUT OF RANGE REGULARLY TURN ON THE TV TO WATCH IT SOMETIMES WATCH IT YOU WATCH IF IT HAPPENS TO BE ON WHEN YOU TURN ON THE TV
982 2025 4311	22.8 47.0 100.0	3 4 TOTALS	HAVE WATCHED IT ONCE OR TWICE HAVE NEVER WATCHED IT



4 - 257

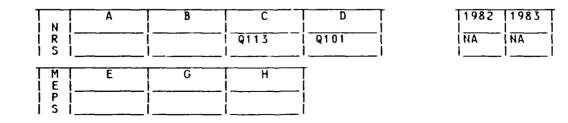
T267 - MARK ONE LETTER FOR EACH OF THE FOLLOWING PROGRAMS OR PROGRAMMING TYPES ON TV: TENNIS TOURNAMENTS.

#### RAW DATA

CARD	COLS	LENGTH			
05	054-055	2			
SAS DATASET					

POSITION 257

FREQ	PERCENT	VALUE	MEANING
195 4 74	4.5 0.1 1.7	Á B	NO RESPONSE MULTIPLE RESPONSE ERROR OUT OF RANGE
405 854	9.4	1 2	REGULARLY TURN ON THE TV TO WATCH IT   Sometimes watch it you watch if it happens
1123 1656	26.0 38.4	3	TO BE ON WHEN YOU TURN ON THE TV HAVE WATCHED IT ONCE OR TWICE HAVE NEVER WATCHED IT
4311	100.0	TOTALS	



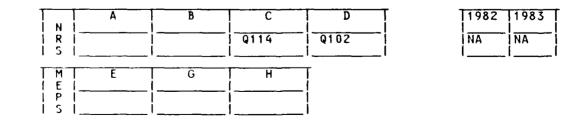
T268 - MARK ONE LETTER FOR EACH OF THE FOLLOWING PROGRAMS OR PROGRAMMING TYPES ON TV: WEEKEND SPORTS SHOWS LIKE WIDE WORLD OF SPORTS.

#### RAW DATA

CARD #	COLS	LENGTH		
05	056-057	2		
SAS DATASET				

K)

FREQ	PERCENT	VALUE	MEANING
190	4.4		NO RESPONSE
8	0.2	A	MULTIPLE RESPONSE ERROR
80	1.9	B	OUT OF RANGE
921	21.4	1	REGULARLY TURN ON THE TV TO WATCH IT
1589	36.9	2	SOMETIMES WATCH IT YOU WATCH IF IT HAPPENS
867	20.1	3	TO BE ON WHEN YOU TURN ON THE TV
656	15.2	4	HAVE WATCHED IT ONCE OR TWICE
4311		TOTALS	HAVE NEVER WATCHED IT



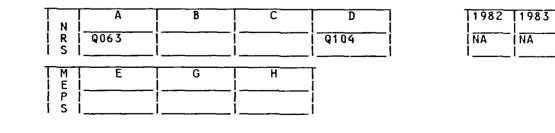
4 - 259

T276 - WHAT TIME ZONE DID YOU LIVE IN?

# RAW DATA

CARD	#	COLS	LENGTH
05		058-059	2
SAS POSI		ATASET ION 259	

FREQ	PERCENT	VALUE	MEANING
168	3.9	i	NO RESPONSE
16 22	0.4	A B	MULTIPLE RESPONSE ERROR OUT OF RANGE
1596 1222	37.0 28.3	1	EASTERN CENTRAL
327	7.6	3	MOUNTAIN
560 360	13.0	4 5	PACIFIC I DON'T KNOW
40	0.9	6	OTHER TIME ZONE (E.G., ALASKA)
4311	100.0	TOTALS	



T277 - SUPPOSE YOU HAD BEEN OFFERED A STEADY FULL TIME CIVILIAN JOB THAT BEGAN AT THE TIME YOU SHIPPED OUT. WOULD YOU HAVE TAKEN THE CIVILIAN JOB?

#### RAW DATA

CARD #	COLS	LENGTH
05	060-061	2
SAS DA	TASET ION 260	' <u></u> '

# FREQ | PERCENT| VALUE | MEANING

• • • • •			
535 66 471	12.4 1.5 10.9	Å 1	NO RESPONSE MULTIPLE RESPONSE ERROR I WOULD HAVE TAKEN THE CIVILIAN JOB OFFER NO MATTER WHAT IT PAID
243 233 285 228 160 185 95 462 1348	5.6 5.4 6.6 5.3 3.7 4.3 2.2 10.7 31.3	2 3 4 5 6 7 8 9 10	ONLY FOR \$300 A MONTH OR MORE ONLY FOR \$400 A MONTH OR MORE ONLY FOR \$500 A MONTH OR MORE ONLY FOR \$500 A MONTH OR MORE ONLY FOR \$600 A MONTH OR MORE ONLY FOR \$700 A MONTH OR MORE ONLY FOR \$800 A MONTH OR MORE ONLY FOR \$900 A MONTH OR MORE ONLY FOR \$1000 A MONTH OR MORE I WOULD HAVE JOINED THE ARMY REGARDLESS OF ANY CIVILIAN JOB OFFER
4311	100.0	TOTALS	

R Q075 Q075 Q141 Q130 NA	2
P Q177 Q148	

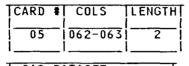
4 - 261

ζ₽.

1983 NA

T279S - WERE YOU IN SCHOOL? (CONSIDER YOURSELF "IN SCHOOL" DURING SCHOOL VACATIONS.)

# RAW DATA



SAS DATASET POSITION 261

FREQ	PERCENT	VALUE	MEANING
1275	29.6	·	NO RESPONSE
17	0.4	A	MULTIPLE RESPONSE ERROR
3	0.1	В	OUT OF RANGE
1944	45.1	1	IN SCHOOL FULL TIME
414	9.6	2	IN SCHOOL PART TIME
658	15.3	3	NOT IN SCHOOL
4311	100.0	TOTALS	

N	A	В	C	D
R	Q079A	Q079A	Q145A	Q133A
T M	E	G	Н	Γ,
	Q188	Q166	Q159	

1982	1983	Γ
NA	NA	

# T279W - WERE YOU WORKING?

# RAW DATA

CARD	#	COLS	LENGTH
05	-	064-065	2
		TASET ION 262	' <u></u> '

FREQ	PERCENT	VALUE	MEANING
1844 17	42.8	Å	NO RESPONSE MULTIPLE RESPONSE ERROR
38	0.9	В	OUT OF RANGE
570	13.2	1	WORKING FULL TIME
879	20.4	2	WORKING PART TIME
607	14.1	3	NOT WORKING BUT LOOKING FOR WORK
356	8.3	4	NOT WORKING AND NOT LOOKING FOR WORK
4311	100.0	TOTALS	

TO CHECK FOR INCONSISTENCIES IN DATA, SEE THE FOLLOWING: L2B\_T211

N R S	A Q079B	B Q079B	C Q145B	D Q133B
T M I E	E	G	н	
P   S	Q189	Q167	Q160	

1982	1983	Т
NA		-
1	1	- È

T2805 - WOULD YOU BE GOING TO SCHOOL?

# RAW DATA

ļ	CARD	#	COLS	LENGTH
ļ	05	-	066-067	2
1			·	ا <u></u> ا
			TASET ION 263	
ĺ				İ

FREQ	PERCENT	VALUE	MEANING
1566	36.3	:	NO RESPONSE
10	0.2	A	MULTIPLE RESPONSE ERROR
8	0.2	B	OUT OF RANGE
1448	33.6	1	IN SCHOOL FULL TIME
613	14.2	2	IN SCHOOL PART TIME
666	15.4	3	NOT IN SCHOOL
4311	100.0	TOTALS	

R Q080A Q080A Q146A Q134A S Q134A	N	A	B		D
M E G H		Q080A	Q080A	Q146A	Q134A
		Ε	G	- ' ТН	_,, 
S I I I I I	P	Q190	Q168	Q161	-

1982	1983	Γ
NA	NA	

NO RESPONSE MULTIPLE RESPONSE ERROR

MOUTIFLE RESPONSE ERROR OUT OF RANGE WORKING FULL TIME WORKING PART TIME NOT WORKING BUT LOOKING FOR WORK NOT WORKING AND NOT LOOKING FOR WORK

RAW DATA

068-069

37.0 0.2 0.5 24.7 24.4

10.0

3.2

100.0 TOTALS

CARD # COLS

SAS DATASET POSITION 264

ł

05

FREQ

1595 8

1064 1053

432 137

4311

22

1222 V 1222

T280W - WOULD YOU BE WORKING?

LENGTH

2

PERCENT | VALUE | MEANING

A

B

1 2

3

4

R Q080B	B Q080B	C Q146B	D Q134B
MIE	·	ј н	 Т
E   P   Q191 S	Q169	Q162	-

hard the second

1982	1983	ŗ
NA	NA	

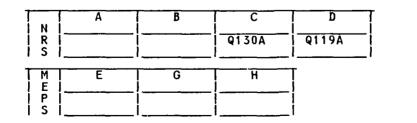
BESIDES YOURSELF, ON WHOM ARE YOU LIKELY TO RELY FOR HELP IN DECIDING About A Job or Career? T361A - My FATHER (STEPFATHER).

#### RAW DATA

CARD	#	COLS	LENGTH
05	-	070-071	2
' T	'	TASET	' <u> </u>

POSITION 265

FREQ	PERCENT	VALUE	MEANING
329 2567 1415	7.6 59.5 32.8	0 1	NO RESPONSE Not Checked Checked - My Father (Stepfather)
4311	100.0	TOTALS	



1982	1983	Γ
NA	NA	

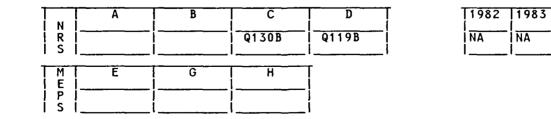
BESIDES YOURSELF, ON WHOM ARE YOU LIKELY TO RELY FOR HELP IN DECIDING ABOUT A JOB OR CAREER? T361B - MY MOTHER (STEPMOTHER).

#### RAW DATA

and a

CARD	#	COLS	LENGTH
05		072-073	2
		TASET ION 266	·

POSIT	TION 266		
FREQ	PERCENT	VALUE	MEANING
329 2614 1368	7.6 60.6 31.7		NO RESPONSE Not checked Checked - My Mother (Stepmother)
4311	100.0	TOTALS	



BESIDES YOURSELF, ON WHOM ARE YOU LIKELY TO RELY FOR HELP IN DECIDING ABOUT A JOB OR CAREER? T361C - BROTHERS/SISTERS (STEPBROTHERS/STEPSISTERS).

#### RAW DATA

CARD #	COLS	LENGTH
05	074-075	2
SAS D	TASET	··
POSIT:		

FREQ	PERCENT	VALUE	MEANING
329 3427 555	7.6 79.5 12.9	0 1	NO RESPONSE NOT CHECKED CHECKED - BROTHER/SISTERS (STEPBROTHERS/STEPSISTERS)
4311	100.0	TOTALS	

N	A	B	С	D
	- <u></u>		Q130C	Q119C
		·	·	
M	E	G	н	_1
1 P				

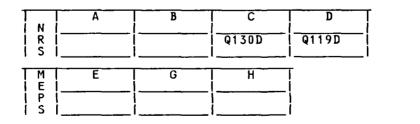
1982	1983
NA	NA

BESIDES YOURSELF, ON WHOM ARE YOU LIKELY TO RELY FOR HELP IN DECIDING About A JOB OR CAREER? T361D - FRIENDS AT SCHOOL OR IN MY NEIGHBORHOOD.

#### RAW DATA

CARD	#	COLS	LENGTH
05	_	076-077	2
		ATASET LON 268	

FREQ	PERCENT	VALUE	MEANING
32° 3551	7.6	 0	NO RESPONSE NOT CHECKED
431	10.0	1	CHECKED – FRIENDS AT SCHOOL OR IN MY Neighborhood
4311	100.0	TOTALS	



1982	1983	Γ
NĂ	NA	

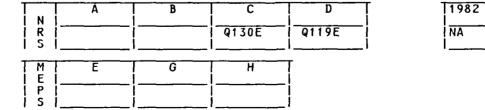
# BESIDES YOURSELF, ON WHOM ARE YOU LIKELY TO RELY FOR HELP IN DECIDING ABOUT A JOB OR CAREER? T361E - GIRLFRIEND/BOYFRIEND/SPOUSE.

#### RAW DATA

222222

CARD	COLS	LENGTH
05	078-079	2
	ATASET ION 269	'' 

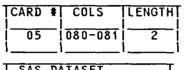
FREQ	PERCENT	VALUE	MEANING
329 3111 871	7.6 72.2 20.2	 0 1	NO RESPONSE NOT CHECKED CHECKED ~ GIRLFRIEND/BOYFRIEND/SPOUSE
4311	100.0	TOTALS	



1982 1983 NA NA

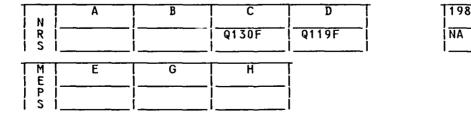
BESIDES YOURSELF, ON WHOM ARE YOU LIKELY TO RELY FOR HELP IN DECIDING ABOUT A JOB OR CAREER? T361F - TEACHER(S).

#### RAW DATA



SAS DATASET POSITION 270

FREQ	PERCENT	VALUE	MEANING
329 3678	7.6	 ò	NO RESPONSE NOT CHECKED
304	7.1	Ĩ	CHECKED - TEACHER(S)
4311	100.0	TOTALS	



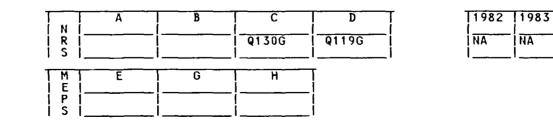
1982 1983 NA NA

BESIDES YOURSELF, ON WHOM ARE YOU LIKELY TO RELY FOR HELP IN DECIDING ABOUT A JOB OR CAREER? T361G - SCHOOL GUIDANCE/CAREER COUNSELORS.

#### RAW DATA

THT
2
I
T

FREQ	PERCENT	VALUE	MEANING
329 3580 402	7.6 83.0 9.3		NO RESPONSE NOT CHECKED CHECKED - SCHOOL GUIDANCE/CAREER COUNSELORS
4311	100.0	TOTALS	

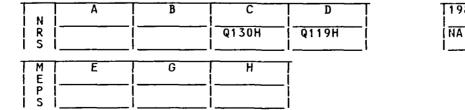


BESIDES YOURSELF, ON WHOM ARE YOU LIKELY TO RELY FOR HELP IN DECIDING ABOUT A JOB OR CAREER? T361H - MILITARY RECRUITERS.

#### RAW DATA

CARD #	COLS	LENGTH
05	084-085	2
1	·	اا
	ATASET ION 272	
		i

FREQ	PERCENT	VALUE	MEANING
329 3684 298	7.6 85.5 6.9	 0 1	NO RESPONSE NOT CHECKED CHECKED - MILITARY RECRUITERS
4311	100.0	TOTALS	



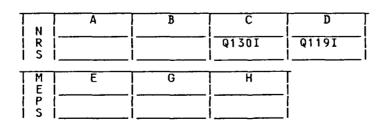
1982 | 1983 | NA | NA

BESIDES YOURSELF, ON WHOM ARE YOU LIKELY TO RELY FOR HELP IN DECIDING ABOUT A JOB OR CAREER? T361I - OTHERS.

#### RAW DATA

CARD	ŧ	COLS	LENGTH
05		086-087	2
SAS		ATASET	'' '
POSI	[T]	ION 273	

FREQ	PERCENT	VALUE	MEANING
329 3677 305	7.6 85.3 7.1	0 1	NO RESPONSE Not checked Checked - others
4311	100.0	TOTALS	



1982	1983	Γ
NA	NA	

BESIDES YOURSELF, ON WHOM ARE YOU LIKELY TO RELY FOR HELP IN DECIDING ABOUT A JOB OR CAREER? T361J ~ NO ONE BUT MYSELF.

#### RAW DATA

and a surrout the second

CARD #	COLS	LENGTH	
05	088-089	2	
	SAS DATASET POSITION 274		

FREQ	PERCENT	VALUE	MEANING
329 160 2964 858	7.6 3.7 68.8 19.9	A 0 1	NO RESPONSE MULTIPLE RESPONSE ERROR NOT CHECKED CHECKED - NO ONE BUT MYSELF
4311	100.0	TOTALS	

A A	В	C C	D
R		Q130J	Q119J
T M T F	6	- Г	-' <u></u> T
		-!	-
		i	ì

1982	1983
NA	NA

4 - 275

100

XY

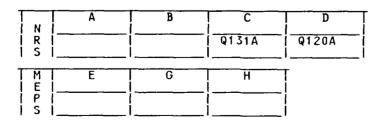
TO WHOM WOULD YOU MOST LIKELY GO TO SEEK INFORMATION ABOUT CAREER OR JOB SELECTION? T362A - MY FATHER (STEPFATHER).

# RAW DATA

CARD #	COLS	LENGTH
05	090-091	2
		··

SAS DATASET POSITION 275

FREQ	PERCENT	VALUE	MEANING
335 2714 1262	7.8 63.0 29.3	0 1	NO RESPONSE Not checked Checked - My Father (Stepfather)
4311	100.0	TOTALS	



1982	1983
NA	NA

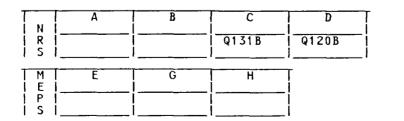
TO WHOM WOULD YOU MOST LIKELY GO TO SEEK INFORMATION ABOUT CAREER OR JOB SELECTION? T362B - MY MOTHER (STEPMOTHER).

#### RAW DATA

CARD	#	COLS	LENGTH
05	'	092-093	2
545		TASET	·

| SAS DATASET | POSITION 276 |

FREQ	PERCENT	VALUE	MEANING
335 2939 1037	7.8 68.2 24.1	0 1	NO RESPONSE Not checked Checked - My Mother (Stepmother)
4311	100.0	TOTALS	



1982	1983	F
NA	NA	

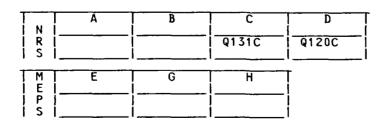
TO WHOM WOULD YOU MOST LIKELY GO TO SEEK INFORMATION ABOUT CAREER OR JOB SELECTION? T362C - BROTHERS/SISTERS (STEPBROTHERS/STEPSISTERS).

#### RAW DATA

CARD	#	COLS	LENGTH
05		094-095	2
ł	<sup>1</sup>		ا <u></u> ا

SAS DATASET POSITION 277

FREQ	PERCENT	VALUE	MEANING
335 3507 469	7.8 81.4 10.9	0 1	NO RESPONSE NOT CHECKED CHECKED - BROTHER/SISTERS (STEPBROTHERS/STEPSISTERS)
4311	100.0	TOTALS	



1982	1983	Γ
NA	NA	

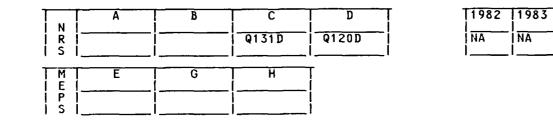
TO WHOM WOULD YOU MOST LIKELY GO TO SEEK INFORMATION ABOUT CAREER OR JOB SELECTION? T362D - FRIENDS AT SCHOOL OR IN MY NEIGHBORHOOD.

#### RAW DATA

CARD	#	COLS	LENGTH
05	-	096-097	2
I			II

SAS DATASET POSITION 278

FREQ	PERCENT	VALUE	MEANING
335 3586 390	7.8 83.2 9.0	0 1	NO RESPONSE NOT CHECKED CHECKED - FRIENDS AT SCHOOL OR IN MY NEIGHBORHOOD
4311	100.0	TOTALS	



4 - 279

NA

TO WHOM WOULD YOU MOST LIKELY GO TO SEEK INFORMATION ABOUT CAREER OR JOB SELECTION? T362E - GIRLFRIEND/BOYFRIEND/SPOUSE.

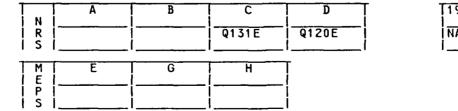
# RAW DATA

CARD	#	COLS	LENGTH
05		098-099	2
۱			II

SAS DATASET POSITION 279

. د. در در

FREQ	PERCENT	VALUE	MEANING
335 3471 505	7.8 80.5 11.7		NO RESPONSE NOT CHECKED CHECKED - GIRLFRIEND/BOYFRIEND/SPOUSE
4311	100.0	TOTALS	



1982 1983 | NA NA

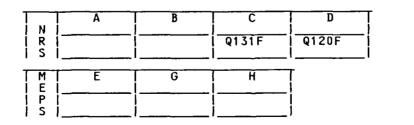
TO WHOM WOULD YOU MOST LIKELY GO TO SEEK INFORMATION ABOUT CAREER OR JOB SELECTION? T362F - TEACHER(S).

#### RAW DATA

CARD #	COLS	LENGTH
05	100-101	2
I	I <u></u>	۱ <u></u> ۱

SÁS DATÁSET Position 280

FREQ	PERCENT	VALUE	MEANING
335 3629 347	7.8 84.2 8.0	0 1	NO RESPONSE Not Checked Checked - Teacher(S)
4311	100.0	TOTALS	



1982	1983	Ţ
NA	NA	ļ

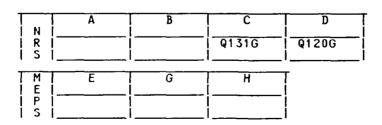
4 - 281

TO WHOM WOULD YOU MOST LIKELY GO TO SEEK INFORMATION ABOUT CAREER OR JOB SELECTION? T362G ~ SCHOOL GUIDANCE/CAREER COUNSELORS.

#### RAW DATA

Ī	CARD	#	CO	LS	LENGTH
ľ	05	-	102	-103	2
Ι.			·		۱۱
} 	SAS POSI		ATASI LON	ET 281	

FREQ	PERCENT	VALUE	MEANING
335 3020 956	7.8 70.1 22.2	0 1	NO RESPONSE NOT CHECKED CHECKED - SCHOOL GUIDANCE/CAREER COUNSELORS
4311	100.0	TOTALS	



1982	1983	ŗ
NA	NA	

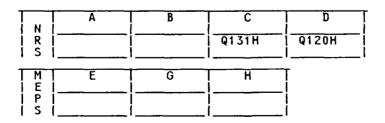
TO WHOM WOULD YOU MOST LIKELY GO TO SEEK INFORMATION ABOUT CAREER OR JOB SELECTION? T362H - MILITARY RECRUITERS.

#### RAW DATA

CARD	#	COLS	LENGTH
05		104-105	2
I	i	·	ا <u></u> ا

SAS DATASET POSITION 282

FREQ	PERCENT	VALUE	MEANING
335 3523 453	7.8 81.7 10.5	0 1	NO RESPONSE NOT CHECKED CHECKED - MILITARY RECRUITERS
4311	100.0	TOTALS	·



وموجع وتحادث وموجع ومتقال والمراجع وتراز المحا

1982	1983
NA	NA

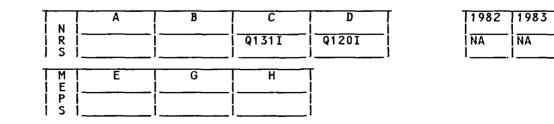
TO WHOM WOULD YOU MOST LIKELY GO TO SEEK INFORMATION ABOUT CAREER OR JOB SELECTION? T362I - OTHERS.

#### RAW DATA

CARD #	COLS	LENGTH
05	106-107	2
		··

SAS DATA	261
POSITION	283

FREQ	PERCENT	VALUE	MEANING
335 3441 535	7.8 79.8 12.4	0 1	NO RESPONSE Not checked Checked – others
4311	100.0	TOTALS	



NYC-

4 - 284

 $\sim 10^{-1}$ 

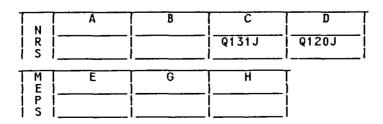
TO WHOM WOULD YOU MUST LIKELY GO TO SEEK INFORMATION ABOUT CAREER OR JOB SELECTION? T362J - NO ONE BUT MYSELF.

# RAW DATA

CARD #	COLS	LENGTH
05	108-109	2
		··

SAS DATASET POSITION 284

FREQ	PERCENT	VALUE	MEANING
335 86 3460 430	7.8 2.0 80.3 10.0	A 0 1	NO RESPONSE MULTIPLE RESPONSE ERROR NOT CHECKED CHECKED - NO ONE BUT MYSELF
4311	100.0	TOTALS	



1982	1983	F
NA	NA	

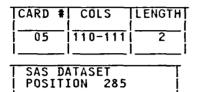
4 - 285

 $\sim$ 

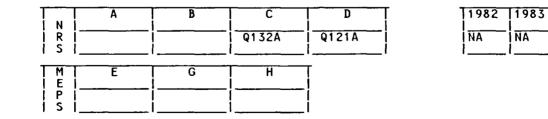
# OF THE INDIVIDUALS LISTED BELOW, WHICH WOULD YOU MOST LIKE TO PLEASE IN MAKING A JOB OR CAREER CHOICE? T363A - MY FATHER (STEPFATHER).

#### RAW DATA

فعنعدين



FREQ	PERCENT	VALUE	MEANING
339 2538 1434	7.9 58.9 33.3	0 1	NO RESPONSE Not Checked Checked - My Father (Stepfather)
4311	100.0	TOTALS	



4 - 286

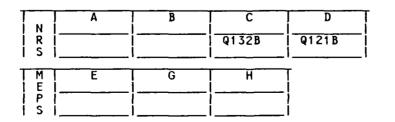
# OF THE INDIVIDUALS LISTED BELOW, WHICH WOULD YOU MOST LIKE TO PLEASE IN MAKING A JOB OR CAREER CHOICE? T363B - MY MOTHER (STEPMOTHER).

# RAW DATA

CARD #	COLS	LENGTH
05	112-113	
	ATACET	·'

SAS DATASET POSITION 286

FREQ	PERCENT	VALUE	MEANING
339 2435 1537	7.9 56.5 35.7	0 1	NO RESPONSE Not checked Checked - My Mother (Stepmother)
4311	100.0	TOTALS	



1982	1983	ſ
NA	NA	

4 - 287

· · · ·

1.0

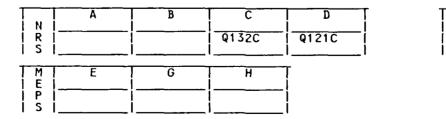
OF THE INDIVIDUALS LISTED BELOW, WHICH WOULD YOU MOST LIKE TO PLEASE IN MAKING A JOB OR CAREER CHOICE? T363C - BROTHERS/SISTERS (STEPBROTHERS/STEPSISTERS).

### RAW DATA

1	CARD	#	COLS	LENGTH
	05		114-115	2
, T	545		TASET	//

POSITION 287

FREQ	PERCENT	VALUE	MEANING
339 3430 542	7.9 79.6 12.6	0 1	NO RESPONSE NOT CHECKED CHECKED - BROTHER/SISTERS (STEPBROTHERS/STEPSISTERS)
6311	100.0	TOTALS	



83

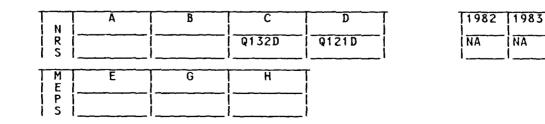
OF THE INDIVIDUALS LISTED BELOW, WHICH WOULD YOU MOST LIKE TO PLEASE IN MAKING A JOB OR CAREER CHOICE? T363D - FRIENDS AT SCHOOL OR IN MY NEIGHBORHOOD.

RAW DATA

CARD	#	COLS	LENGTH
05		116-117	
			ا ــــــا

SAS	DATAS	ET	
POSI	ITION	288	

FREQ	PERCENT	VALUE	MEANING
339 3623 349	7.9 84.0 8.1	0 1	NO RESPONSE NOT CHECKED CHECKED - FRIENDS AT SCHOOL OR IN MY NEIGHBORHOOD
4311	100.0	TOTALS	



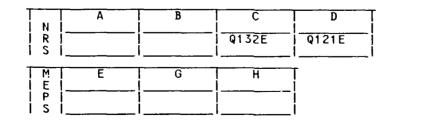
OF THE INDIVIDUALS LISTED BELOW, WHICH WOULD YOU MOST LIKE TO PLEASE IN MAKING A JOB OR CAREER CHOICE? T363E - GIRLFRIEND/BOYFRIEND/SPOUSE.

#### RAW DATA

CARD #	COLS	LENGTH
05	118-119	2
I	·	اــــــا

SAS DATASET POSITION 289

FREQ	PERCENT	VALUE	MEANING
339 3078 894	7.9 71.4 20.7	 0 1	NO RESPONSE NOT CHECKED CHECKED - GIRLFRIEND/BOYFRIEND/SPOUSE
4311	100.0	TOTALS	



ما المراجع المراجع المراجع المراجع المراجع المراجع المراجع المراجع المراجع المراجع المراجع المراجع المراجع الم المراجع المراجع المراجع المراجع المراجع المراجع المراجع المراجع المراجع المراجع المراجع المراجع المراجع المراجع

1982	1983
NA	NA

.

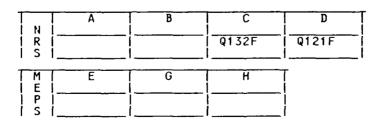
4 - 290

OF THE INDIVIDUALS LISTED BELOW, WHICH WOULD YOU MOST LIKE TO PLEASE IN MAKING A JOB OR CAREER CHOICE? T363F - TEACHER(S).

#### RAW DATA

CARD #	COLS	LENGTH
	120-121	2
SAS DA	TASET ION 290	

FREQ	PERCENT	VALUE	MEANING
339 3790 182	7.9 87.9 4.2	0 1	NO RESPONSE NOT CHECKED CHECKED - TEACHER(S)
4311	100.0	TOTALS	<u> </u>



1982	1983	Ţ
NA	NA	
		1

OF THE INDIVIDUALS LISTED BELOW, WHICH WOULD YOU MOST LIKE TO PLEASE IN MAKING A JOB OR CAREER CHOICE? T363G - School Guidance/Career Counselors.

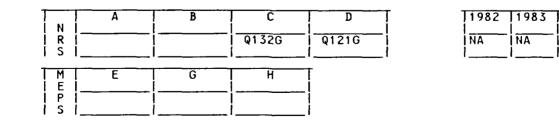
#### RAW DATA

CARD #	COLS	LENGTH
05	122-123	2
I		II

SAS DATASET POSITION 291

نور و

FREQ	PERCENT	VALUE	MEANING
339 3799 173	7.9 88.1 4.0		NO RESPONSE NOT CHECKED CHECKED - SCHOOL GUIDANCE/CAREER COUNSELORS
4311	100.0	TOTALS	<u> </u>



4 - 292

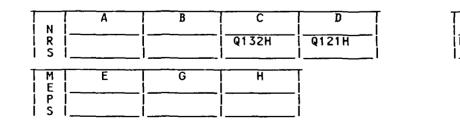
NA

OF THE INDIVIDUALS LISTED BELOW, WHICH WOULD YOU MOST LIKE TO PLEASE IN MAKING A JOB OR CAREER CHOICE? T363H - MILITARY RECRUITERS.

#### RAW DATA

CARD	#  C0	LS	LENGTH
05	- 124	-125	2
<u></u>	DATAS	FT	··
	TION		

FREQ	PERCENT	VALUE	MEANING
339 3816 156	7.9 88.5 3.6	0 1	NO RESPONSE NOT CHECKED CHECKED - MILITARY RECRUITERS
4311	100.0	TOTALS	<u> </u>



1982 1983 NA NA

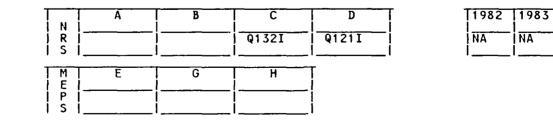
 $\mathcal{C}$ 

OF THE INDIVIDUALS LISTED BELOW, WHICH WOULD YOU MOST LIKE TO PLEASE IN MAKING A JOB OR CAREER CHOICE? T363I - OTHERS.

#### RAW DATA

CARD #	COLS	LENGTH
05	126-127	2
! <u></u>	l	ا <u></u> ا
SAS DA	ATASET ION 293	

FREQ	PERCENT	VALUE	MEANING
339 3762 210	7.9 87.3 4.9	 0 1	NO RESPONSE NOT CHECKED CHECKED - OTHERS
4311	100.0	TOTALS	



4 - 294

<u>iana</u>

OF THE INDIVIDUALS LISTED BELOW, WHICH WOULD YOU MOST LIKE TO PLEASE IN MAKING A JOB OR CAREER CHOICE? T363J - NO ONE BUT MYSELF.

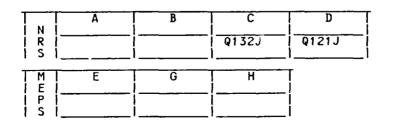
#### RAW DATA

CARD #	COLS	LENGTH
05	128-129	2
I]		<u> </u>

SAS DATASET POSITION 294

Same

FREQ	PERCENT	VALUE	MEANING
339 170 2916 886	7.9 3.9 67.6 20.6	A 0 1	NO RESPONSE MULTIPLE RESPONSE ERROR NOT CHECKED CHECKED - NO ONE BUT MYSELF
4311	100.0	TOTALS	



الرجنية والمستعم والمحاص والمحاص والمحاص والمحاص والمحاص والمحاص والمحاص والمحاص والمحاص والمحاص والمحاص والمح

1.1.1

1982	1983	ſ
NA	NA	

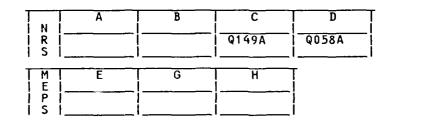
WHICH ARE MOST IMPORTANT FOR YOU TO KNOW ABOUT A JOB BEFORE YOU WOULD BE WILLING TO TAKE IT? T364A - DIFFICULTY OF JOB.

# RAW DATA

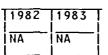
CARD	#	COLS	LENGTH
05	-	130-131	2
			··

SAS DATASET POSITION 295

FREQ	PERCENT	VALUE	MEANING
111 2750 1450	2.6 63.8 33.6		NO RESPONSE NOT CHECKED CHECKED - DIFFICULTY OF JOB
4311	100.0	TOTALS	



توجعوا مرجع المرجع



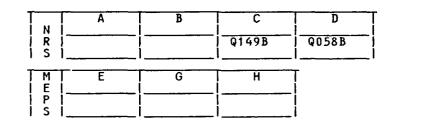
WHICH ARE MOST IMPORTANT FOR YOU TO KNOW ABOUT A JOB BEFORE YOU WOULD BE WILLING TO TAKE IT? T364B - PEOPLE WITH WHOM YOU WOULD BE WORKING.

#### RAW DATA

CARD	#	COLS	LENGTH
06	~-	012-013	2
SAS	D/	TASET	

POSITION	296	
l		

FREQ	PERCENT	VALUE	MEANING
111 2823 1377	2.6 65.5 31.9	0 1	NO RESPONSE NOT CHECKED CHECKED - PEOPLE WITH WHOM YOU WOULD BE WORKING
4311	100.0	TOTALS	



1982	1983	-
NA A	NA	

• •

4 - 297

and the second second second second second second second second second second second second second second secon

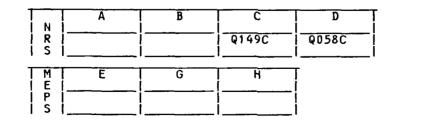
WHICH ARE MOST IMPORTANT FOR YOU TO KNOW ABOUT A JOB BEFORE YOU WOULD BE WILLING TO TAKE IT? T364C - WHAT THE BOSSES ARE LIKE.

## RAW DATA

CULS	LENGTH
014-015	

SAS DATASET POSITION 297

FREQ	PERCENT	VALUE	MEANING
111 3201 999	2.6 74.3 23.2	0 1	NO RESPONSE NOT CHECKED CHECKED - WHAT THE BOSSES ARE LIKE
4311	100.0	TOTALS	



1982	1983
NA	NA

 $\{ e_i \} \in \{e_i\}$ 

4 - 298

1. . . . .

. . .

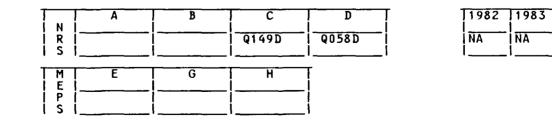
WHICH ARE MOST IMPORTANT FOR YOU TO KNOW ABOUT A JOB BEFORE YOU WOULD BE WILLING TO TAKE IT? T364D - SALARY.

## RAW DATA

CARD #	COLS	LENGTH
06	016-017	2
T SAS DA		··

I PO	SITION	298	

FREQ	PERCENT	VALUE	MEANING
111 1975 2225	2.6 45.8 51.6		NO RESPONSE Not checked Checked - Salary
4311	100.0	TOTALS	



4 - 299

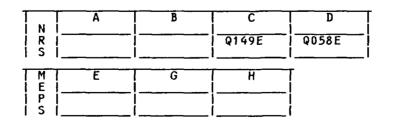
WHICH ARE MOST IMPORTANT FOR YOU TO KNOW ABOUT A JOB BEFORE YOU WOULD BE WILLING TO TAKE IT? T364E - WORKING CONDITIONS.

## RAW DATA

CARD #	COLS	LENGTH
06	018-019	2
I	l	

SAS DATASET POSITION 299

FREQ	PERCENT	VALUE	MEANING
111 2292 1908	2.6 53.2 44.3	0 1	NO RESPONSE NOT CHECKED CHECKED - WORKING CONDITIONS
4311	100.0	TOTALS	



1982	1983	Γ
NA	NA	1
MA	1WA	í

4 - 300

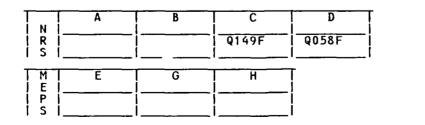
WHICH ARE MOST IMPORTANT FOR YOU TO KNOW ABOUT A JOB BEFORE YOU WOULD BE WILLING TO TAKE IT? T364F - OPPORTUNITIES FOR PROMOTION.

## RAW DATA

CARD	#	COLS	LENGTH
	-	020-021	2
I			۱۱

SAS DATASET Position 300

FREQ	PERCENT	VALUE	MEANING
111 2388 1812	2.6 55.4 42.0		NO RESPONSE NOT CHECKED CHECKED - OPPORTUNITIES FOR PROMOTION
4311	100.0	TOTALS	



1983
NA

James &

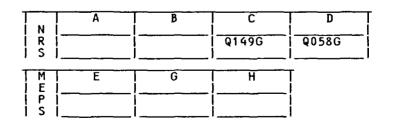
WHICH ARE MOST IMPORTANT FOR YOU TO KNOW ABOUT A JOB BEFORE YOU WOULD BE WILLING TO TAKE IT? T364G - WHAT YOUR FRIENDS THINK ABOUT THE JOB.

## RAW DATA

CARD	*	COLS	LENGTH
06	-	022-023	2
l	_ '		ا <u>ــــــ</u> ا

SAS DATASET Position 301

FREQ	PERCENT	VALUE	MEANING
111 3947 253	2.6 91.6 5.9	0	NO RESPONSE NOT CHECKED CHECKED - WHAT YOUR FRIENDS THINK ABOUT THE JOB
4311	100.0	TOTALS	



1982	1983	
NA	NA	

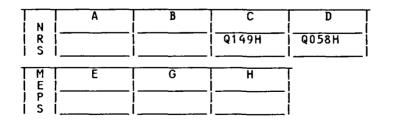
WHICH ARE MOST IMPORTANT FOR YOU TO KNOW ABOUT A JOB BEFORE YOU WOULD BE WILLING TO TAKE IT? T364H - WHAT YOUR PARENTS THINK ABOUT THE JOB.

## RAW DATA

CARD #	COLS	LENGTH
06	024-025	2
I		ll

SAS DATASET POSITION 302

FREQ	PERCENT	VALUE	MEANING
111 3747 453	2.6 86.9 10.5	0 1	NO RESPONSE NOT CHECKED CHECKED - WHAT YOUR PARENTS THINK ABOUT THE JOB
4311	100.0	TOTALS	



1982	1983	Ţ
NA	NA	

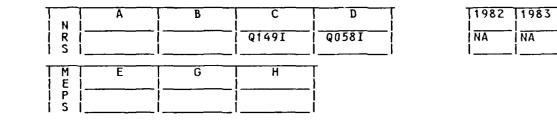
WHICH ARE MOST IMPORTANT FOR YOU TO KNOW ABOUT A JOB BEFORE YOU WOULD BE WILLING TO TAKE IT? T364I - HEALTH AND RETIREMENT BENEFITS.

#### RAW DATA

CARD	* C	DLS	LENGTH
- 06	- 020	5-027	2
<u> </u>	DATAS	NET	-''
	TION		5

<. . . .

FREQ	PERCENT	VALUE	MEANING
111 2663 1537	2.6 61.8 35.7	0 1	NO RESPONSE NOT CHECKED CHECKED - HEALTH AND RETIREMENT BENEFITS
4311	100.0	TOTALS	

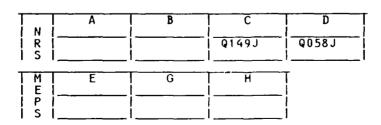


WHICH ARE MOST IMPORTANT FOR YOU TO KNOW ABOUT A JOB BEFORE YOU WOULD BE WILLING TO TAKE IT? T364J - HOW MUCH YOU LIKE THE TYPE OF WORK REQUIRED.

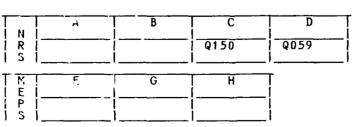
#### RAW DATA

CARD	#	COL	S	LENGTH
06		028-	029	2
		TASE ON		

FREQ	PERCENT	VALUE	MEANING
111 2017 2183	2.6 46.8 50.6	0 1	NO RESPONSE NOT CHECKED CHECKED - HOW MUCH YOU LIKE THE TYPE OF WORK REQUIRED
4311	100.0	TOTALS	



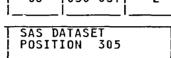
1983
NA

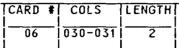


وعجبه المراجع والمراجع المراجع والمراجع والمحاج و

1982	1983	ſ
NA	NA	

FREQ	PERCENT	VALUE	MEANING
115 173 395 302 215 911 453 371 60 53 179	2.7 4.0 9.2 7.0 5.0 21.1 10.5 8.6 1.4 1.2 4.2	A 1 2 3 4 5 6 7 8 9	NO RESPONSE MULTIPLE RESPONSE ERROR DIFFICULTY OF JOB PEOPLE WITH WHOM YOU WOULD BE WORKING WHAT THE BOSSES ARE LIKE SALARY WORKING CONDITIONS OPPORTUNITIES FOR PROMOTION WHAT YOUR FRIENDS THINK ABOUT THE JOB WHAT YOUR PARENTS THINK ABOUT THE JOB HEALTH AND RETIREMENT BENEFITS
1084	25.1	10	HOW MUCH YOU LIKE THE TYPE OF WORK REQUIRED
4311	100.0	TOTALS	





RAW DATA

T365 - WHICH IS THE SINGLE MOST IMPORTANT THING THAT YOU WOULD WANT TO KNOW ABOUT A JOB BEFORE YOU WOULD BE WILLING TO TAKE IT?

THE 1984 ARI SURVEY OF ARMY RECRUITS: CODEBOOK FOR SUMMER 84 USAR & ARNG SURVEY RESPONDENTS

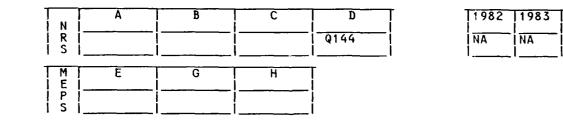
T370 - HOW DID THE PEOPLE LISTED BELOW GENERALLY FEEL ABOUT YOUR ENLISTING IN THE ARMY? - YOUR EMPLOYER.

כיו אניי אניי אניי איי

	RD #	COLS	LENGTH
1-0	06	032-033	
		TACET	··

SAS DATASET POSITION 306

FREQ	PERCENT	VALUE	MEANING		
974	22.6		NO RESPONSE		
7	0.2	Á	MULTIPLE RESPONSE ERROR		
11	0.3	В	OUT OF RANGE		
1182	27.4	1	DOES NOT APPLY		
356	8.3	2	DID NOT TALK TO THE PERSON(S) ABOUT ENLISTING IN THE ARMY		
630	14.6	3	PERSON(S) LISTED MOSTLY THOUGHT IT WAS A VERY GOOD IDEA		
759	17.6	4	PERSON(S) LISTED MOSTLY THOUGHT IT WAS A GOOD		
197	4.6	5	PERSON(S) LISTED MOSTLY THOUGHT IT WAS NOT A		
86	2.0	6	PERSON(S) LISTED MOSTLY THOUGHT IT WAS A BAD		
109	2.5	7	PERSON(S) LISTED MOSTLY THOUGHT IT WAS A VERY BAD IDEA		
4311	100.0	TOTALS			



تذرز

4 - 307

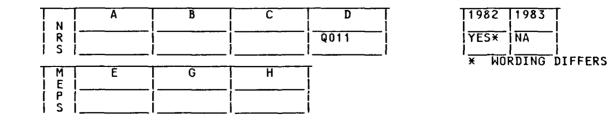
U219 - WHAT PART OF THE ARMY ARE YOU ENTERING?

# RAW DATA

1.1.1.1

CARD	#	COLS	LENGTH
06	-	034-035	2
۱ <u></u>	<sup>1</sup>	·	ا <u> </u>
SAS   POSI		TASET	
1			j

FREQ	PERCENT	VALUE	MEANING
16	0.4	•	NO RESPONSE
5	0.1	A	MULTIPLE RESPONSE ERROR
31	0.7	В	OUT OF RANGE
1822	42.3	1	ARMY RESERVE
2381	55.2	2	ARMY NATIONAL GUARD
56	1.3	3	I DO NOT KNOW
4311	100.0	TOTALS	
5 31 1822 2381	0.1 0.7 42.3 55.2		MULTIPLE RESPONSE ERROR OUT OF RANGE ARMY RESERVE ARMY NATIONAL GUARD

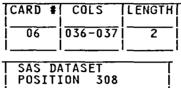


4 - 308

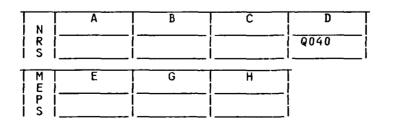
.

U220 - HOW FAR DO YOU HAVE TO TRAVEL (FROM HOME OR WORK) TO YOUR UNIT FACILITIES FOR DRILLS AND MEETINGS?

RAW DATA



FREQ	PERCENT	VALUE	MEANING
63 14 332 816 599 487 377 484 488 417 190 44	1.5 0.3 7.7 18.9 13.9 11.3 8.7 11.2 11.3 9.7 4.4 1.0	A 1 2 3 4 5 6 7 8 9 10	NO RESPONSE MULTIPLE RESPONSE ERROR LESS THAN 1 MILE 1 TO 5 MILES 6 TO 10 MILES 11 TO 15 MILES 16 TO 20 MILES 21 TO 30 MILES 31 TO 50 MILES 0VER 50 MILES I DON'T KNOW DOES NOT APPLY; I'M IN THE INDIVIDUAL READY RESERVE
4311	100.0	TOTALS	



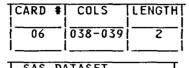
ويتبع ومعاد والمعاد والمواز والمسترك والمستر والمعاد المراجع

1982	1983	Ţ
NA	NA	ł
	1	L

4 - 309

U221 - HOW LONG DOES IT TAKE YOU TO GET (FROM HOME OR WORK) TO YOUR UNIT FACILITIES TO ATTEND DRILLS AND MEETINGS?

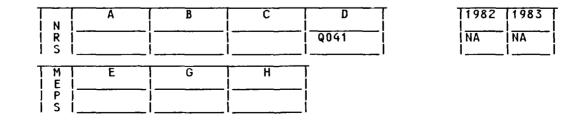
## RAW DATA



SAS DATASET POSITION 309

1.15 20.13

PERCENT	VALUE	MEANING
1.3 0.2 0.7 27.4 21.5 14.0 10.2 9.8 8.8 4.8 4.8	A B 1 2 3 4 5 6 7 8	NO RESPONSE MULTIPLE RESPONSE ERROR OUT OF RANGE 15 MINUTES OR LESS 16 TO 25 MINUTES 26 TO 35 MINUTES 36 TO 45 MINUTES 46 MINUTES TO AN HOUR MORE THAN AN HOUR I DON'T KNOW DDES NOT APPLY; I'M IN THE INDIVIDUAL READY
		RESERVE
	0.7 27.4 21.5 14.0 10.2 9.8 8.8	0.7 B 27.4 1 21.5 2 14.0 3 10.2 4 9.8 5 8.8 6 4.8 7 1.2 8



4 - 310

**MARKARARARARARARARARARARARA** 

389 C . . .

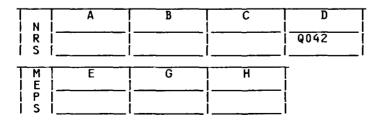
Ì

U222 - HOW DO/WILL YOU TRAVEL TO YOUR UNIT FOR DRILLS AND MEETINGS?

## RAW DATA

CARD #	COLS	LENGTH
06	040-041	2
SAS DA		· <u> </u>

FREQ	PERCENT	VALUE	MEANING
55	1.3	•	NO RESPONSE
83	1.9	A	MULTIPLE RESPONSE ERROR
10	0.2	B	OUT OF RANGE
2054	47.6	1	OWN CAR
790	18.3	2	FAMILY OWNED CAR
602	14.0	3	CARPOOL WITH OTHER UNIT MEMBERS
269	6.2	4	PUBLIC TRANSPORTATION
198	4.6	5	WALK OR BICYCLE
201	4.7	6	OTHER
49	1.1	7	DOES NOT APPLY; I'M IN THE INDIVIDUAL READY
			RESERVE
4311	100.0	TOTALS	

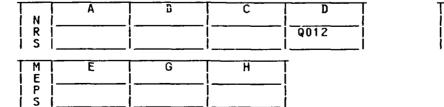


1983
NA

U223 - DO YOU PLAN TO TRY AND TRANSFER FROM THE RESERVE/GUARD TO THE REGULAR ARMY BEFORE THE END OF YOUR CURRENT ENLISTMENT?

# RAW DATA

FREQ	PERCENT	VALUE	MEANING
19	0.4	·	NO RESPONSE
9	0.2	A	MULTIPLE RESPONSE ERROR
43	i 1.0 i	В	OUT OF RANGE
1109	25.7	1	YES
1667	38.7	2	NO
1464	34.0	3	I DON'T KNOW
	II		
4311	100.0	TOTALS	



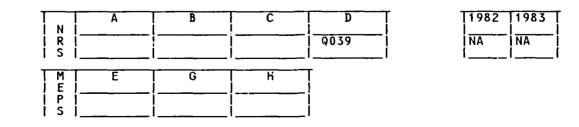


U224 - ARE YOU PARTICIPATING IN THE ROTC SIMULTANEOUS MEMBERSHIP PROGRAM?

## RAW DATA

CARD	COLS	LENGTH
06	044-045	2
		۱ <u></u> ۱
	ION 312	

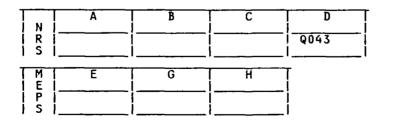
FREQ	PERCENT	VALUE	MEANING
120 18	2.8	À	NO RESPONSE MULTIPLE RESPONSE ERROR
84	1.9	B	OUT OF RANGE
3338	77.4	1	NO (GO TO THE NEXT QUESTION)
300	7.0	2	I WOULD NOT HAVE JOINED THE RESERVE/GUARD WITHOUT THE OPPORTUNITY TO PARTICIPATE IN THIS PROGRAM
249	5.8	3	I WOULD HAVE JOINED THE RESERVE/GUARD EVEN IF THIS PROGRAM HAD NOT BEEN AVAILABLE
202	4.7	4	I DO NOT KNOW IF I WOULD HAVE JOINED THE RESERVE/GUARD WITHOUT THIS PROGRAM
4311	100.0	TOTALS	



U225 - ARE YOU PARTICIPATING IN THE SPLIT TRAINING PROGRAM (TAKE INDIVIDUAL ENTRY TRAINING THIS SUMMER AND ADVANCE TRAINING NEXT SUMMER) SO AS NOT TO DISRUPT WORK OR SCHOOL ATTENDANCE?

CARD #	COLS	LENGTH
06	046-047	2
SAS DA		·

FREQ	PERCENT	VALUE	MEANING
103 14 60 2269	2.4 0.3 1.4 52.6	A B 1	NO RESPONSE MULTIPLE RESPONSE ERROR OUT OF RANGE NO (GO TO NEXT QUESTION)
1017	23.6	2	I WOULD NOT HAVE JOINED THE RESERVE/GUARD WITHOUT THE OPPORTUNITY TO PARTICIPATE IN THIS PROGRAM
384	8.9	3	I WOULD HAVE JOINED THE RESERVE/GUARD EVEN IF THIS PROGRAM HAD NOT BEEN AVAILABLE
464	10.8	4	I DO NOT KNOW IF I WOULD HAVE JOINED THE RESERVE/GUARD WITHOUT THIS PROGRAM
4311	100.0	TOTALS	



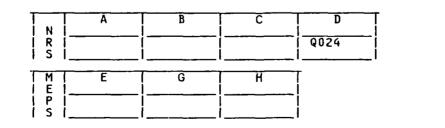
1982	1983
NA	NA

U226 - WHAT DO YOU THINK YOU WILL DO AFTER THIS ENLISTMENT?

#### RAW DATA

1	CARD	#	COLS	LENGTH
	06		048-049	2
1				··
	SAS POSI		TASET ION 314	
	l	_	_	1

FREQ	PERCENT	VALUE	MEANING
54 27 59 630 531	1.3 0.6 1.4 14.6 12.3	A B 1 2	NO RESPONSE MULTIPLE RESPONSE ERROR OUT OF RANGE LEAVE THE RESERVE/NATIONAL GUARD REENLIST, BUT PROBABLY NOT STAY IN THE
926 2084	21.5 48.3	3	RESERVE/NATIONAL GUARD LONG ENOUGH TO RETIRE STAY IN THE RESERVE/NATIONAL GUARD UNTIL I QUALIFY FOR RETIREMENT I DO NOT KNOW
4311	100.0	TOTALS	





DID YOU SIGN UP FOR A JOB OR A UNIT FOR WHICH YOU RECEIVE A CASH ENLISTMENT BONUS? U228A - NO, I DID NOT QUALIFY.

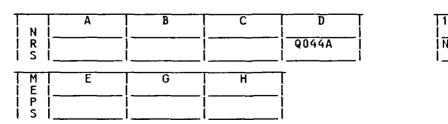
## RAW DATA

CARD	#	COLS	5	LENGTH	ŗ
	-¦7	<u>)50-0</u>	51	2	
	· · · ·	TASET		 	1
1.00					

FREQ	PERCENT	VALUE	MEANING
108 3475 728	2.5 80.6 16.9	0 1	NO RESPONSE Not checked Checked - No, I did not qualify
4311	100.0	TOTALS	

TO CHECK FOR OUT OF RANGE VALUES FOR THIS 'MARK ALL THAT APPLY' VARIABLE L1\_U228.

TO CHECK FOR INCONSISTENCIES IN DATA, SEE THE FOLLOWING: L2A\_U231



1982	1983
NA	NA

DID YOU SIGN UP FOR A JOB OR A UNIT FOR WHICH YOU RECEIVE A CASH ENLISTMENT BONUS? U228B - NO, NONE WAS AVAILABLE FOR THE UNIT I JOINED.

#### RAW DATA

CARD	#	COLS	LENGTH
06	-	052-053	2
		TASET	

POSITION 316

FREQ	PERCENT	VALUE	MEANING
108 3857 346	2.5 89.5 8.0	0 1	NO RESPONSE NOT CHECKED CHECKED - NO, NONE WAS AVAILABLE FOR THE UNIT I JOINED
4311	100.0	TOTALS	

TO CHECK FOR OUT OF RANGE VALUES FOR THIS 'MARK ALL THAT APPLY' VARIABLE L1\_U228.

TO CHECK FOR INCONSISTENCIES IN DATA, SEE THE FOLLOWING: L2A\_U231

	A	В	C	D
N  _   R     S				Q044B
	E	<u> </u>	н	<u>-,</u> Т
E  _   P				-
ici		i i		i

1982	1983	ſ
NA	NA	

DID YOU SIGN UP FOR A JOB OR A UNIT FOR WHICH YOU RECEIVE A CASH ENLISTMENT BONUS? U228C - NO, NONE WAS AVAILABLE FOR THE JOB I SELECTED.

#### RAW DATA

ļ	CARD	ŧ	COLS	LENGTH
   	06		054-055	2
ľ.			TASET	

 FREQ
 PERCENT
 VALUE
 MEANING

 108
 2.5
 .
 NO RESPONSE

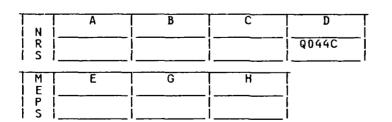
 3930
 91.2
 0
 NOT CHECKED

 273
 6.3
 1
 CHECKED - NO, NONE WAS AVAILABLE FOR THE JOB I

 4311
 100.0
 TOTALS

TO CHECK FOR OUT OF RANGE VALUES FOR THIS 'MARK ALL THAT APPLY' VARIABLE L1\_U228.

TO CHECK FOR INCONSISTENCIES IN DATA, SEE THE FOLLOWING: L2A\_U231



1982	1983	-
NA	NA	

DID YOU SIGN UP FOR A JOB OR A UNIT FOR WHICH YOU RECEIVE A CASH ENLISTMENT BONUS? U228D - I DID NOT KNOW ABOUT ANY BONUS.

RAW DATA

CARD #	COLS	LENGTH
06	056-057	2
I	l	I I

SAS DATASET POSITION 318

FREQ	PERCENT	VALUE	MEANING
108 3766 437 4311	2.5 87.4 10.1	0 1 TOTALS	NO RESPONSE NOT CHECKED CHECKED - I DID NOT KNOW ABOUT ANY BONUS

TO CHECK FOR OUT OF RANGE VALUES FOR THIS 'MARK ALL THAT APPLY' VARIABLE L1\_U228.

TO CHECK FOR INCONSISTENCIES IN DATA, SEE THE FOLLOWING: L2A\_U231

N R S	Α	B	C	D Q044D
M E P	E	G	н	-

1982	1983	Γ
NA	NA .	

DID YOU SIGN UP FOR A JOB OR A UNIT FOR WHICH YOU RECEIVE A CASH ENLISTMENT BONUS? U228E - YES, A BONUS FOR JOINING THE UNIT.

#### RAW DATA

CARD #	COLS	LENGTH
06	058-059	2
	TASET	··

SAS DATASET POSITION 319

FREQ	PERCENT	VALUE	MEANING
108 3099 1104	2.5 71.9 25.6	0 1	NO RESPONSE Not checked Checked - Yes, A Bonus for Joining the Unit
4311	100.0	TOTALS	

TO CHECK FOR OUT OF RANGE VALUES FOR THIS 'MARK ALL THAT APPLY' VARIABLE L1\_U228.

TO CHECK FOR INCONSISTENCIES IN DATA, SEE THE FOLLOWING: L2B\_U231

	A	В	С	D
R				Q044E
TMT		 G	н	-'' T
E –				-{

1982	1983
NA	NA

DID YOU SIGN UP FOR A JOB OR A UNIT FOR WHICH YOU RECEIVE A CASH ENLISTMENT BONUS? U228F ~ YES, A BONUS FOR THE JOB I TOOK.

## RAW DATA

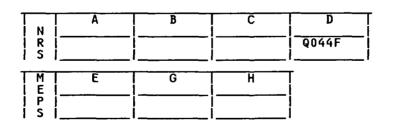
CARD	#	COLS	LENGTH
06	-	060-061	2
SAS		ATASET	·'

POSITION 320

FREQ	PERCENT	VALUE	MEANING
108 3297 906	2.5 76.5 21.0	0 1	NO RESPONSE Not Checked Checked - Yes, A Bonus for the Job I took
4311		TOTALS	

TO CHECK FOR OUT OF RANGE VALUES FOR THIS 'MARK ALL THAT APPLY' VARIABLE L1\_U228.

TO CHECK FOR INCONSISTENCIES IN DATA, SEE THE FOLLOWING: L2B\_U231



1982	1983
NA	NA

4 - 321

و در در د

DID YOU SIGN UP FOR A JOB OR A UNIT FOR WHICH YOU RECEIVE A CASH ENLISTMENT BONUS? U228G - I DO NOT KNOW IF I GET A BONUS.

RAW DATA

CARD	#	COLS	LENGTH
06	-	062-063	2
I			

SAS DATASET Position 321

FREQ	PERCENT	VALUE	MEANING
108 3652 551	2.5 84.7 12.8	0 1	NO RESPONSE Not checked Checked - I do not know if I get A bonus
4311	100.0	TOTALS	

TO CHECK FOR OUT OF RANGE VALUES FOR THIS 'MARK ALL THAT APPLY' VARIABLE L1\_U228.

TO CHECK FOR INCONSISTENCIES IN DATA, SEE THE FOLLOWING: L2B\_U231

N  _ R   S	A	B	C	D Q044G
M E	E	G	H	T
P				

1982	1983
NA	NA
	··

DID YOU SIGN UP FOR THE EDUCATIONAL ASSISTANCE PROGRAM OR THE LOAN Repayment program in Enlisting in the Army Reserve or National Guard? U229A - NO, I did not Qualify.

## RAW DATA

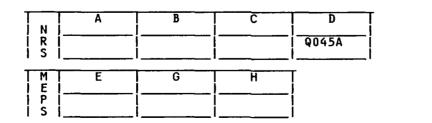
CARD	#	COLS	LENGTH
06	-	064-065	2
 	'	TAGET	··

SAS DATASET POSITION 322

A. 199

FREQ	PERCENT	VALUE	MEANING
122 3476 713	2.8 80.6 16.5	0 1	NO RESPONSE Not checked Checked - No, I did not qualify
4311	100.0	TOTALS	······································

TO CHECK FOR OUT OF RANGE VALUES FOR THIS 'MARK ALL THAT APPLY' VARIABLE L1\_U229.



1982	1983
NA	NA

54203A.S.

4 - 323

 $\mathcal{N} \in \mathcal{N} \setminus \mathcal{N}$ 

DID YOU SIGN UP FOR THE EDUCATIONAL ASSISTANCE PROGRAM OR THE LOAN Repayment program in Enlisting in the Army Reserve or National Guard? U229B - NO, I ALREADY GOT A BONUS.

#### RAW DATA

CARD #	COLS	LENGTH
06	066-067	2
SAS D POSIT	ATASET ION 323	' <u></u> '

FREQ	PERCENT	VALUE	MEANING
122 3622 567	2.8 84.0 13.2	0 1	NO RESPONSE Not checked Checked - No, I already got a bonus
4311	100.0	TOTALS	

TO CHECK FOR OUT OF RANGE VALUES FOR THIS 'MARK ALL THAT APPLY' VARIABLE L1\_U229.

N	A	В	C	D
R   S  _				Q045B
				- ' ' '
M	E	G	Н	 T
M   E  _ P	E	G	H	

1982	1983	•
NA	NA	
	1 1	

DID YOU SIGN UP FOR THE EDUCATIONAL ASSISTANCE PROGRAM OR THE LOAN REPAYMENT PROGRAM IN ENLISTING IN THE ARMY RESERVE OR NATIONAL GUARD? U229C - NO, I DID NOT KNOW ABOUT THEM.

#### RAW DATA

CARD	*	COLS	LENGTH
06		068-069	2
	- '	TACET	··

SAS DATASET Position 324

FREQ	PERCENT	VALUE	MEANING
122 3288 901	2.8 76.3 20.9	0 1	NO RESPONSE Not checked Checked - No, I did not know about them
4311	100.0	TOTALS	

TO CHECK FOR OUT OF RANGE VALUES FOR THIS 'MARK ALL THAT APPLY' VARIABLE L1\_U229.

N     R	A	B	С	D Q045C
	E	I G	H	[] [
P  -				

1982	1983
NA	NA
	1

DID YOU SIGN UP FOR THE EDUCATIONAL ASSISTANCE PROGRAM OR THE LOAN REPAYMENT PROGRAM IN ENLISTING IN THE ARMY RESERVE OR NATIONAL GUARD? U229D - YES, I SIGNED UP FOR THE EDUCATIONAL ASSISTANCE PROGRAM.

#### RAW DATA

CARD	ŧ	COLS	LENGTH
06	-	070-071	2
ـــــــــــــــــــــــــــــــــــــ		·	ا ا

SAS DATASET POSITION 325

FREQ	PERCENT	VALUE	MEANING
122 3142 1047	2.8 72.9 24.3		NO RESPONSE NOT CHECKED CHECKED - YES, I SIGNED UP FOR THE EDUCATIOANL ASSISTANCE PROGRAM
4311	100.0	TOTALS	

TO CHECK FOR OUT OF RANGE VALUES FOR THIS 'MARK ALL THAT APPLY' VARIABLE L1\_U229.

	A	В	C	D
				Q045D
M	Е	G	н	Ţ

1982	1983
NA	NA
	11

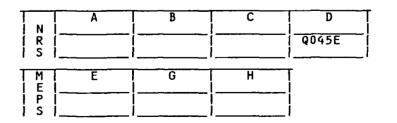
DID YOU SIGN UP FOR THE EDUCATIONAL ASSISTANCE PROGRAM OR THE LOAN REPAYMENT PROGRAM IN ENLISTING IN THE ARMY RESERVE OR NATIONAL GUARD? U229E - YES, I SIGNED UP FOR THE LOAN REPAYMENT PROGRAM.

## RAW DATA

1	CARD #	COLS	LENGTH
1	06	072-073	2
י ר	SAS D	ATASET	· <u></u> '
		ION 326	

FREQ	PERCENT	VALUE	MEANING
122 3478 711	2.8 80.7 16.5	0 1	NO RESPONSE NOT CHECKED CHECKED - YES, I SIGNED UP FOR THE LOAN REPAYMENT PROGRAM
4311	100.0	TOTALS	

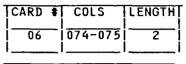
TO CHECK FOR OUT OF RANGE VALUES FOR THIS 'MARK ALL THAT APPLY' VARIABLE L1\_U229.



1982	1983
NA	NA
	11

DID YOU SIGN UP FOR THE EDUCATIONAL ASSISTANCE PROGRAM OR THE LOAN REPAYMENT PROGRAM IN ENLISTING IN THE ARMY RESERVE OR NATIONAL GUARD? U229F ~ I DO NOT KNOW.

## RAW DATA



SAS DATASET POSITION 327

FREQ	PERCENT	VALUE	MEANING
122 24 3614 551	2.8 0.6 83.8 12.8	Å 0 1	NO RESPONSE MULTIPLE RESPONSE ERROR NOT CHECKED CHECKED – I DO NOT KNOW
4311	100.0	TOTALS	

TO CHECK FOR OUT OF RANGE VALUES FOR THIS 'MARK ALL THAT APPLY' VARIABLE L1\_U229.

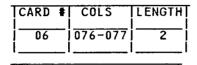
N R S	A	B	C	D Q045F
M     E     P	E	G	H	
s				

ومواشق بالموضوعة والتراسي المراسي

Ţ
-

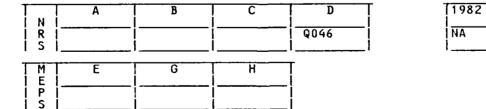
U230 - IF A CASH ENLISTMENT BOUNUS, EDUCATIONAL ASSISTANCE, OR LOAN REPAYMENT HAD NOT BEEN AVAILABLE, WHAT WOULD YOU HAVE DONE?

# RAW DATA



SAS DATASET POSITION 328

FREQ   PERCENT   VALUE   MEANING	3
106 2.5 NO RESE	PONSE
25   0.6   A   MULTIPL	E RESPONSE ERROR
17   0.4   B   OUT OF	RANGE
753   17.5   1   I DID N	NOT RECEIVE ANY OF THESE
1248 28.9 2 JOINED 304 7.1 3 JOINED	THE UNIT ANYWAY
304   7.1   3   JOINED	ANOTHER ARMY RESERVE OR GUARD UNIT THAT
I I PAIDA	BONUS
214   5.0   4   JOINED	ANOTHER SERVICE'S RESERVE OR GUARD
138   3.2   5   ENLISTE	ED IN THE REGULAR ARMY
142   3.3   6   ENLISTE	ED IN THE REGULAR FORCE OF ANOTHER
• • • • • • • • • • • • • • • • • • • •	E (NAVY, AIR FORCE, MARINES, OR COAST
GUARD)	
	INED ANY SERVICE (RESERVE, ACTIVE, OR
GUARD)	
843   19.6   8   I DO NO	DT KNOW
4311 100.0 TOTALS	· · · · · · · · · · · · · · · · · · ·



1983

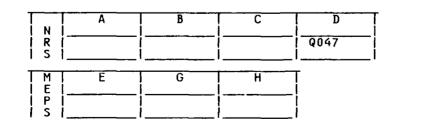
U231 - THE TOTAL AMOUNT OF MY CASH ENLISTMENT BONUS IS:

# RAW DATA

Ţ	CARD	#	CO	LS	LENGTH	
ŀ	06	-	078	~079	2	
י. ד	SAS DATASET					
İ.	POSI	ĨŤĴ	[ ON	329	i	

FREQ	PERCENT	VALUE	MEANING
125 14 40 1804 217 483 1409 85 134	2.9 0.3 0.9 41.8 5.0 11.2 32.7 2.0 3.1	A B 1 2 3 4 5 6	NO RESPONSE MULTIPLE RESPONSE ERROR OUT OF RANGE I DID NOT RECEIVE ONE \$1,000 \$1,500 \$2,000 \$2,500 \$3,000
		6 TOTALS	\$3,000

TO CHECK FOR INCONSISTENCIES IN DATA, SEE THE FOLLOWING: L2A\_U231, L2B\_U231



1982	1983	ŗ
NA	NA	

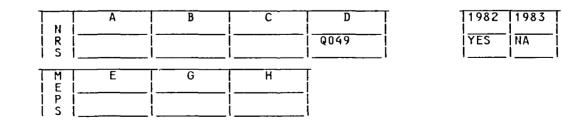
U232 - PLEASE USE THE FOLLOWING SCALE TO RATE HOW IMPORTANT EACH OF THE REASONS LISTED BELOW WAS IN YOUR DECISION TO ENLIST IN THE ARMY RESERVE OR NATIONAL GUARD RATHER THAN THE ACTIVE ARMY: I DID NOT WANT TO BE AWAY FROM HOME FOR AN EXTENDED PERIOD OF TIME.

## RAW DATA

CARD #	COLS	LENGTH
	080-081	2
	TASET	·

POSITION 330

FREQ	PERCENT	VALUE	MEANING
81 10 71 1421 1172 1188 368 4311	1.9 0.2 1.6 33.0 27.2 27.6 8.5	A B 1 2 3 4 TOTALS	NO RESPONSE MULTIPLE RESPONSE ERROR OUT OF RANGE NOT AT ALL IMPORTANT SOMEWHAT IMPORTANT VERY IMPORTANT I WOULD NOT HAVE ENLISTED IN THE RESERVE/GUARD EXCEPT FOR THIS REASON



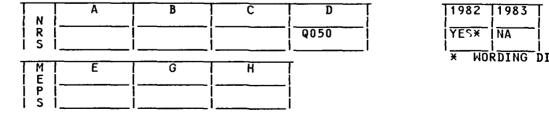
U233 - PLEASE USE THE FOLLOWING SCALE TO RATE HOW IMPORTANT EACH OF THE REASONS LISTED BELOW WAS IN YOUR DECISION TO ENLIST IN THE ARMY RESERVE OR NATIONAL GUARD RATHER THAN THE ACTIVE ARMY: I CAN GET THE TRAINING I NEED TO QUALIFY FOR A BETTER JOB.

#### RAW DATA

1	CARD	#	COLS	LENGTH
1	06	-	082-083	2
		_	· ·	II

SAS DATASET POSITION 331

FREQ	PERCENT	VALUE	MEANING
90 9 61 1236 1227 1425 263	2.1 0.2 1.4 28.7 28.5 33.1 6.1	A B 1 2 3 4	NO RESPONSE MULTIPLE RESPONSE ERROR OUT OF RANGE NOT AT ALL IMPORTANT SOMEWHAT IMPORTANT VERY IMPORTANT I WOULD NOT HAVE ENLISTED IN THE RESERVE/GUARD EXCEPT FOR THIS REASON



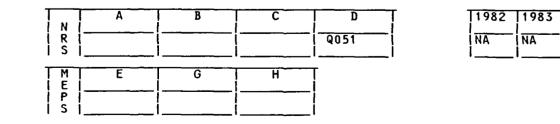
\* WORDING DIFFERS

U234 - PLEASE USE THE FOLLOWING SCALE TO RATE HOW IMPORTANT EACH OF THE REASONS LISTED BELOW WAS IN YOUR DECISION TO ENLIST IN THE ARMY RESERVE OR NATIONAL GUARD RATHER THAN THE ACTIVE ARMY: I CAN GET THE TRAINING I NEED TO GET A PROMOTION OR AN INCREASE IN SALARY.

## RAW DATA

CARD	ŧ	COLS	LENGTH
06	-	084-085	2
T SAS		TASET	'' 
POSI	T ]	ON 332	i

FREQ	PERCENT	VALUE	MEANING
87 11 75 1843 1113 1019 163	2.0 0.3 1.7 42.8 25.8 23.6 3.8	B 1 2 3 4	NO RESPONSE MULTIPLE RESPONSE ERROR OUT OF RANGE NOT AT ALL IMPORTANT SOMEWHAT IMPORTANT VERY IMPORTANT I WOULD NOT HAVE ENLISTED IN THE RESERVE/GUARD EXCEPT FOR THIS REASON
4311	100.0	TOTALS	



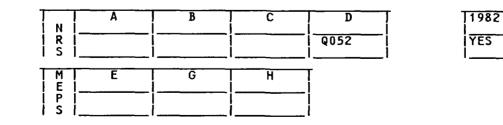
U235 - PLEASE USE THE FOLLOWING SCALE TO RATE HOW IMPORTANT EACH OF THE REASONS LISTED BELOW WAS IN YOUR DECISION TO ENLIST IN THE ARMY RESERVE OR NATIONAL GUARD RATHER THAN THE ACTIVE ARMY: I CAN GET THE TRAINING I NEED TO START A NEW CAREER.

#### RAW DATA

CARD	*	COLS	LENGTH
06	-	086-087	2
I		. <u> </u>	II

SAS DATAS	ĒT
POSITION	333

FREQ	PERCENT	VALUE	MEANING
94 12 69 1306 1061 1461 308	2.2 0.3 1.6 30.3 24.6 33.9 7.1	Å B 1 2 3 4	NO RESPONSE MULTIPLE RESPONSE ERROR OUT OF RANGE NOT AT ALL IMPORTANT SOMEWHAT IMPORTANT VERY IMPORTANT I WOULD NOT HAVE ENLISTED IN THE RESERVE/GUARD EXCEPT FOR THIS REASON
4311	100.0	TOTALS	



المحاوي المحاص والمحاص

4 - 334

1983

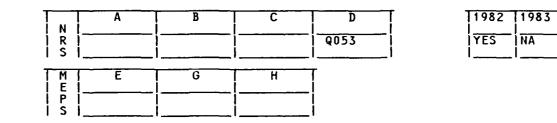
NA

U236 - PLEASE USE THE FOLLOWING SCALE TO RATE HOW IMPORTANT EACH OF THE REASONS LISTED BELOW WAS IN YOUR DECISION TO ENLIST IN THE ARMY RESERVE OR NATIONAL GUARD RATHER THAN THE ACTIVE ARMY: THERE WERE NO OPENINGS IN THE ACTIVE ARMY.

## RAW DATA

CARD #	COLS	LENGTH
-06	088-089	2
	ATASET ION 334	··

FREQ	PERCENT	VALUE	MEANING
105 9 92 3411 333 210 151 4311	2.4 0.2 2.1 79.1 7.7 4.9 3.5	B 1 2 3 4 TOTALS	NO RESPONSE MULTIPLE RESPONSE ERROR OUT OF RANGE NOT AT ALL IMPORTANT SOMEWHAT IMPORTANT VERY IMPORTANT I WOULD NOT HAVE ENLISTED IN THE RESERVE/GUARD EXCEPT FOR THIS REASON

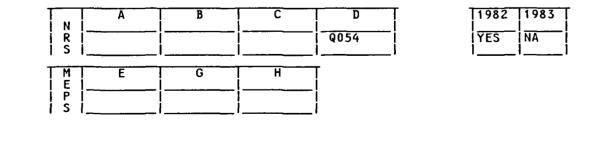


U237 - PLEASE USE THE FOLLOWING SCALE TO RATE HOW IMPORTANT EACH OF THE REASONS LISTED BELOW WAS IN YOUR DECISION TO ENLIST IN THE ARMY RESERVE OR NATIONAL GUARD RATHER THAN THE ACTIVE ARMY: I COULD NOT QUALIFY FOR THE ACTIVE ARMY.

#### RAW DATA

CARD #	COLS	LENGTH
06	090-091	2
SAS DA		

FREQ	PERCENT	VALUE	MEANING
113 72 3238 380 256 245	2.6 0.2 1.7 75.1 8.8 5.9 5.7	B 1 2 3 4	NO RESPONSE MULTIPLE RESPONSE ERROR OUT OF RANGE NOT AT ALL IMPORTANT SOMEWHAT IMPORTANT VERY IMPORTANT I WOULD NOT HAVE ENLISTED IN THE RESERVE/GUARD EXCEPT FOR THIS REASON
4311	100.0	TOTALS	



4 - 336

1. Mitigh

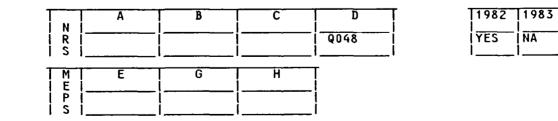
1 N. N.

U240 - WHY DID YOU CHOOSE THE PARTICULAR UNIT YOU ENLISTED IN?

# RAW DATA

CARD	COLS	LENGTH
06	092-093	2
	DATASET TION 336	'' 

FREQ	PERCENT	VALUE	MEANING
77 44 54	1.8 1.0 1.3	 A B	NO RESPONSE MULTIPLE RESPONSE ERROR OUT OF RANGE
956 561	22.2	В 1 2	ONLY UNIT WHERE I LIVED ONLY UNIT WITH OPENINGS
879	20.4	3	ONLY UNIT THAT PROVIDED THE KIND OF TRAINING THAT I WANTED
549 1191	12.7 27.6	4 5	RECRUITER RECOMMENDED IT OTHER REASONS
4311	100.0	TOTALS	



ANSWER THE FOLLOWING QUESTION ABOUT THE HOUSEHOLD YOU WERE LIVING IN BEFORE YOUR ENLISTMENT--THE HOUSEHOLD WHERE THE RECRUITER WAS ABLE (OR HOULD HAVE BEEN ABLE) TO CONTACT YOU DURING THE YEAR BEFORE YOUR ENLISTMENT: WHAT IS THIS HOUSEHOLD'S ZIPCODE? U242A - THIS HOUSEHOLD'S ZIPCODE IS THE ONE I MARKED ON THE FRONT OF THIS ANSWER SHEET AS THE ZIPCODE OF THE HOUSEHOLD I GREW UP IN.

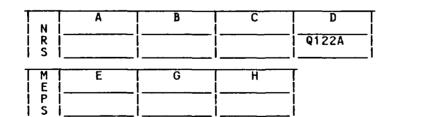
RAW DATA

CARD #	COLS	LENGTH
	094-095	2
I		··

SAS DATASET
POSITION 337

FREQ	PERCENT	VALUE	MEANING
401 1376 2534	9.3 31.9 58.8	0 1	NO RESPONSE NOT CHECKED CHECKED - THIS HOUSEHOLD'S ZIPCODE IS THE ONE I MARKED ON THE FRONT OF THIS ANSWER SHEET AS THE ZIPCODE OF THE HOUSEHOLD I GREW UP IN
4311	100.0	TOTALS	

TO CHECK FOR OUT OF RANGE VALUES FOR THIS 'MARK ALL THAT APPLY' VARIABLE L1\_U242.



1982	1983
NA	NA

ANSWER THE FOLLOWING QUESTION ABOUT THE HOUSEHOLD YOU WERE LIVING IN BEFORE YOUR ENLISTMENT--THE HOUSEHOLD WHERE THE RECLUITER WAS ABLE (OR WOULD HAVE BEEN ABLE) TO CONTACT YOU DURING THE YEAR BEFORE YOUR ENLISTMENT: WHAT IS THIS HOUSEHOLD'S ZIPCODE? U242B - THIS HOUSEHOLD'S ZIPCODE IS ON MY ENLISTMENT CONTRACT WITH MY CURRENT ADDRESS.

RAW DATA

CARD	#	COLS	LENGTH
06	-	096-097	2
1			

SAS DATAS	ET
POSITION	338

FREQ	PERCENT	VALUE	MEANING
4 J 1 28 36 1 0 7 4	9.3 65.8 24.9	0 1	NO RESPONSE NOT CHECKED CHECKED - THIS HOUSEHOLD'S ZIPCODE IS ON MY ENLISTMENT CONTRACT WITH MY CURRENT ADDRESS
4311	100.0	TOTALS	

TO CHECK FOR OUT OF RANGE VALUES FOR THIS 'MARK ALL THAT APPLY' VARIABLE L1\_U242.

N	A	B	С	D
R   S	l	 	 	Q122B
M	E	G	Н	-
P   S				

1982	1983	Γ
A	NA	

ANSWER THE FOLLOWING QUESTION ABOUT THE HOUSEHOLD YOU WERE LIVING IN BEFORE YOUR ENLISTMENT--THE HOUSEHOLD WHERE THE RECRUITER WAS ABLE (OR WOULD HAVE BEEN ABLE) TO CONTACT YOU DURING THE YEAR BEFORE YOUR ENLISTMENT: WHAT IS THIS HOUSEHOLD'S ZIPCODE? U242C - I DON'T KNOW THIS HOUSEHOLD'S ZIPCODE.

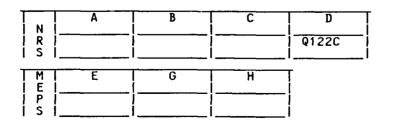
#### RAW DATA

٦	CARD	#	COLS	LENGTH
	06		098-099	2
-		_	·	··

SAS DATAS	ET
POSITION	339
l	

FREQ	PERCENT	VALUE	MEANING
401 17 3608 285	9.3 0.4 83.7 6.6	Å 0	NO RESPONSE MULTIPLE RESPONSE ERROR NOT CHECKED CHECKED - I DON'T KNOW THIS HOUSEHOLD'S ZIPCODE
4311	100.0	TOTALS	

TO CHECK FOR OUT OF RANGE VALUES FOR THIS 'MARK ALL THAT APPLY' VARIABLE L1\_U242.



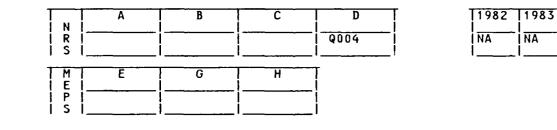
1982	1983	Γ
NA	NA	

U318 - PLEASE USE THE FOLLOWING SCALE TO DESCRIBE HOW IMPORTANT EACH OF THE FOLLOWING WAS IN YOUR DECISION TO TALK TO AN ARMY RECRUITER: MY EMPLOYER SUGGESTED IT.

RAW DATA

CARD #	COLS	LENGTH
06	100-101	2
·	۱ <u></u> ۲	ا ا
	ATASET ION 340	
1		

FREQ	PERCENT	VALUE	MEANING
35	0.8		NO RESPONSE
7	0.2		MULTIPLE RESPONSE ERROR
72	1.7	В	OUT OF RANGE
3070	71.2	1	NOT APPLICABLE; EVENT DID NOT OCCUR
749	17.4	2	NOT AT ALL IMPORTANT
195	4.5	3	SOMEWHAT IMPORTANT
122	2.8	4	VERY IMPORTANT
61	1.4	5	I WOULD NOT HAVE TALKED TO AN ARMY RECRUITER
			EXCEPT FOR THIS REASON
4311	100.0	TOTALS	



WKSLOOK - ENTER THE NUMBER OF WEEKS YOU WERE NOT WORKING AND WERE LOOKING FOR A JOB IN THE PAST YEAR -- FROM 0 TO 52.

RAW DATA

CARD #	COLS	LENGTH
06	102-103	2
		··
POSITI	CON 341	i

FREQ	PERCENT	VALUE	MEANING
7.4	17.3		NO RESPONSE
14	0.3	B	OUT OF RANGE
1229	28.5	Ő	NO WEEKS
124	2.9	i i	1 WEEK
183	4.2	2	2 WEEKS
94	2.2	3	3 WEEKS
135	3.1	2 3 4 5 6 7	4 WEEKS
64	1.5	5	5 WEEKS
35	0.8	6	6 WEEKS
38	0.9	i 7	7 WEEKS
78	1.8	8 9	8 WEEKS
24	0.6	9	9 WEEKS
93	2.2	10	10 WEEKS
17	0.4	11	11 WEEKS
119	2.8	12	12 WEEKS
11	0.3	13	13 WEEKS
17	0.4	14	14 WEEKS
24	0.6	15	15 WEEKS
32	0.7	16	16 WEEKS
14	0.3	17	17 WEEKS
12	0.3	18	18 WEEKS
7	0.2	19	19 WEEKS
75	1.7	20	20 WEEKS
11	0.3	21	21 WEEKS
[		<u> </u>	l

(CONTINUED)

WKSLOOK - ENTER THE NUMBER OF WEEKS YOU WERE NOT WORKING AND WERE LOOKING FOR A JOB IN THE PAST YEAR -- FROM 0 TO 52.

FREQ	PERCENT	VALUE	MEANING
46	1.1	22	22 WEEKS
3	0.1	23	23 WEEKS
43	1.0	24	24 WEEKS
27	0.6	25	25 WEEKS
43	1.0	25 26	26 WEEKS
25	0.6	27	27 WEEKS
25 27	0.6	28	28 WEEKS
	0.1	29	29 WEEKS
35	0.8	30	30 WEEKS
8	0.8	31	31 WEEKS
6	1.5	32	32 WEEKS
64 4	0.1	33	33 WEEKS
20		34	34 WEEKS
15	0.5 0.3 0.7 0.2 0.2 1.5 0.2	35	35 WEEKS
30		33	36 WEEKS
14		36 37	37 WEEKS
7		37	38 WEEKS
9		38	39 WEEKS
47		39	I SY MLENS
63 7		40 41	40 WEEKS   41 WEEKS
45 45	1 0.2	41	
17	1.0 0.4	42 43	42 WEEKS 43 WEEKS
E1	1.2		44 WEEKS
51 14	0.3	44 45	44 WEEKS
24	0.6	45	45 WEEKS
15	0.3	40	47 WEEKS
27	0.5	47	47 WEEKS
19	0.6	49	48 WEEKS
27	0.4	50	50 WEEKS
8	0.6	51	51 WEEKS
377	8.7	52	52 WEEKS
5//	0.7	1 72	I JE NELKJ
4311	100.0	TOTALS	

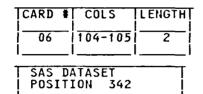
TO CHECK FOR INCONSISTENCIES IN DATA, SEE THE FOLLOWING: L2\_WEEKS

	D
R A004 A004 A004 A004	)4
P Q186 Q164 Q157	

1982	1983
NA	NA

WKSWORK - ENTER THE NUMBER OF WEEKS YOU WERE WORKING IN THE PAST YEAR -- FROM 0 TO 52.

## RAW DATA



00.000003

FREQ	PERCENT	VALUE	MEANING
670	15.5	·	NO RESPONSE
27	0.6	B	I OUT OF RANGE
937	21.7	õ	NO WEEKS
31	0.7	i i	I WEEK
69	1.6	Ż	2 WEEKS
58	1.3	Ĵ Ĵ	3 WEEKS
66	1.5	2 3 4 5	4 WEEKS
67	1.6	5	5 WEEKS
52	1.2	6	6 WEEKS
25	0.6	6 7	7 WEEKS
114	2.6	8	8 WEEKS
40	0.9	9	9 WEEKS
102	2.4	10	10 WEEKS
14	0.3	11	11 WEEKS
153	3.5	12	12 WEEKS
27	0.6	13	13 WEEKS
24	0.6	14	14 WEEKS
<b>5</b> 6	1.3	15	15 WEEKS
8.5	1.9	16	16 WEEKS
14	0.3	17	17 WEEKS
36	0.8	18	18 WEEKS
11	0.3	19	19 WEEKS
141	3.3	20	20 WEEKS
28	0.6	21	21 WEEKS

(CONTINUED)

WKSWORK - ENTER THE NUMBER OF WEEKS YOU WERE WORKING IN THE PAST YEAR -- FROM 0 TO 52.

FREQ	PERCENT	VALUE	MEANING
14	0.3	22	22 WEEKS
14	0.3	23	23 WEEKS
78	1.8	24	24 WEEKS
49	1.1	25	25 WEEKS
67	1.6	26	26 WEEKS
11	0.3	27	27 WEEKS
52	1.2	28	28 WEEKS
3	0.1	29	29 WEEKS
101	2.3	30	30 WEEKS
6	0.1	31	31 WEEKS
55	1.3	32	32 WEEKS
6	0.1	33	33 WEEKS
13	0.3	34	34 WEEKS
34	0.8	35	35 WEEKS
52	1.2	36	36 WEEKS
6	0.1	37	37 WEEKS
16	0.4	38	38 WEEKS
6	0.1	39	39 WEEKS
128	3.0	40	40 WEEKS
4	0.1	41	41 WEEKS
36	0.8	42	42 WEEKS
7	0.2	43	43 WEEKS
29	0.7	44	44 WEEKS
39	0.9	45	45 WEEKS
16	0.4	46	46 WEEKS
_5	0.1	47	47 WEEKS
74	1.7	48	48 WEEKS
19	0.4	49	49 WEEKS
79	1.8	50	50 WEEKS
25	0.6	51	51 WEEKS
422	9.8	52	52 WEEKS
4311	100.0	TOTALS	

TO CHECK FOR INCONSISTENCIES IN DATA, SEE THE FOLLOWING: L2\_WEEKS

	A	В	С	D
I N I R I S	A003	A003	A003	A003
M	E	G	н	ŗ
E     P     S	Q184	Q162	Q155	

1982	1983
NA	NA

ZIP - ZIPCODE OF THE HOUSE WHERE YOU SPENT YOUR TEENAGE YEARS.

## RAW DATA

CARD #	COLS	LENGTH
06	106-110	
SAS DA	TASET ION 343	' <u></u> '

19 Addie

THIS IS A CONTINUOUS VARIABLE. RESPONSE CATEGORIES ARE TOO NUMEROUS FOR FREQUENCY REPORTING.

N R S	A A002	B A002	C A002	D A002
M	E	G	Н	ŗ
E   P   S	Q169	Q140	Q140	

1982	1983
NA	YES

L1\_T051 - OUT OF RANGE CHECKED.

RAW DATA

CARD #	COLS	LENGTH
06	111-112	2
SAS D	ATASET ION 344	

FREQ	PERCENT	VALUE	MEANING
83	1.9		NO RESPONSE
4208 20	97.6 0.5	U 1	NO OUT OF RANGE CHECKED At least one out of range checked
4311	100.0	TOTALS	

CHECKS FOR OUT OF RANGE VALUES FOR 'MARK ALL THAT APPLY' VARIABLES: T051A, T051B, T051C, T051D, T051E, T051F, T051G, T051H, T051I.

L1\_T115 - OUT OF RANGE CHECKED.

## RAW DATA

CARD #	COLS	LENGTH
06	113-114	2
	ATASET ION 345	·'

FREQ	PERCENT	VALUE	MEANING
44	1.0		NO RESPONSE
3922	91.0	0	NO OUT OF RANGE CHECKED
345	8.0	1	NO OUT OF RANGE CHECKED At least one out of range checked
4311	100.0	TOTALS	

CHECKS FOR OUT OF RANGE VALUES FOR 'MARK ALL THAT APPLY' VARIABLES: T115A, T115B, T115C, T115D.

L1\_T116 - OUT OF RANGE CHECKED.

# RAW DATA

٦	CARD	#	COLS	LENGTH
	06	_	115-116	2
	SAS			··
ļ			ION 346	İ

FREQ	PERCENT	VALUE	MEANING
88 4071 152	2.0 94.4 3.5	0 1	NO RESPONSE No out of Range Checked At least one out of Range Checked
4311	100.0	TOTALS	

# CHECKS FOR OUT OF RANGE VALUES FOR 'MARK ALL THAT APPLY' VARIABLES: T116A, T116B, T116C, T116D, T116E, T116F, T116G, T116H, T116I.

L1\_T117 - OUT OF RANGE CHECKED.

# RAW DATA

CARD #	COLS	LENGTH
06	117-118	2
SAS DA	ATASET LON 347	· '

FREQ	PERCENT	VALUE	MEANING
73	1.7		NO RESPONSE
4220 18	97.9	U 1	NO OUT OF RANGE CHECKED At least one out of range checked
4311	100.0	TOTALS	

CHECKS FOR OUT OF RANGE VALUES FOR 'MARK ALL THAT APPLY' VARIABLES: T117A, T117B, T117C, T117D, T117E, T117F, T117G, T117H, T117I.

L1\_T118 - OUT OF RANGE CHECKED.

# RAW DATA

22222

CARD	ŧ	COLS	LENGTH
06	-	119-120	2
SAS POSI		TASET ION 348	·

FREQ	PERCENT	VALUE	MEANING
139 4135 37	3.2 95.9 0.9	0 1	NO RESPONSE NO OUT OF RANGE CHECKED AT LEAST ONE OUT OF RANGE CHECKED
4311	100.0	TOTALS	

CHECKS FOR OUT OF RANGE VALUES FOR 'MARK ALL THAT APPLY' VARIABLES: T118A, T118B, T118C, T118D, T118E, T118F, T118G, T118H.

L1\_T119 - OUT OF RANGE CHECKED.

RAW	DATA

TCAR	D #	COLS	LENGTH
0	6	121-122	2
		TASET ION 349	· '

FREQ	PERCENT	VALUE	MEANING
	2.1		NO RESPONSE
4124	95.7	Ó	NO OUT OF RANGE CHECKED
96	2.2	1	AT LEAST ONE OUT OF RANGE CHECKED
4311	100.0	TOTALS	

CHECKS FOR OUT OF RANGE VALUES FOR 'MARK ALL THAT APPLY' VARIABLES: T119A, T119B, T119C, T119D.

L1\_T221 - OUT OF RANGE CHECKED.

RAW DATA

CARD #	COLS	LENGTH				
06	123-124	2				
·		··				
SAS DATASET POSITION 350						

FREQ	PERCENT	VALUE	MEANING
83	1.9		NO RESPONSE
4205	97.5	0	NO OUT OF RANGE CHECKED
23	0.5	1	AT LEAST ONE OUT OF RANGE CHECKED
4311	100.0	TOTALS	

CHECKS FOR OUT OF RANGE VALUES FOR 'MARK ALL THAT APPLY' VARIABLES: T221A, T221B, T221C, T221D, T221E, T221F.

L1\_T222 - OUT OF RANGE CHECKED.

# RAW DATA

CARD #	COLS	LENGTH				
06	125-126	2				
SAS DATASET						

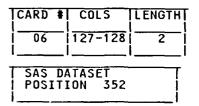
FREQ	PERCENT	VALUE	MEANING

90	2.1		NO RESPONSE
4198	97.4	0	NO DUT OF RANGE CHECKED
23	0.5	1	AT LEAST ONE OUT OF RANGE CHECKED
4311	100.0	TOTALS	

CHECKS FOR OUT OF RANGE VALUES FOR 'MARK ALL THAT APPLY' VARIABLES: T222A, T222B, T222C, T222D, T222E, T222F.

L1\_U228 - OUT OF RANGE CHECKED.

RAW DATA



FREQ	PERCENT	VALUE	MEANING
108 4176 27	2.5 96.9 0.6		NO RESPONSE NO OUT OF RANGE CHECKED AT LEAST ONE OUT OF RANGE CHECKED
4311	100.0	TOTALS	

CHECKS FOR OUT OF RANGE VALUES FOR 'MARK ALL THAT APPLY' VARIABLES: U228A, U228B, U228C, U228D, U228E, U228F, U228G.

L1\_U229 - OUT OF RANGE CHECKED.

# RAW DATA

1	CARD	#	C01	LS	LENG	THT
	06		129	-130	2	-
Ţ			ATÁSI ICN		· <u></u>	—' 

FREQ	PERCENT	VALUE	MEANING
122 4144 45	2.8 96.1 1.0		NO RESPONSE NO OUT OF RANGE CHECKED AT LEAST ONE OUT OF RANGE CHECKED
4311	100.0	TOTALS	

CHECKS FOR OUT OF RANGE VALUES FOR 'MARK ALL THAT APPLY' VARIABLES: U229A, U229B, U229C, U229D, U229E, U229F.

L1\_T232 - OUT OF RANGE CHECKED.

## RAW DATA

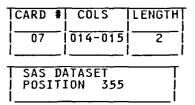
CARD #	COLS	LENGTH
07	012-013	2
SAS DA	TASET ION 354	·

FREQ	PERCENT	VALUE	MEANING
113 4180 18	2.6 97.0 0.4	0 1	NO RESPONSE No out of range checked At least one out of range checked
4311	-100 0	TOTALS	

CHECKS FOR OUT OF RANGE VALUES FOR 'MARK ALL THAT APPLY' VARIABLES: T232A, T232B, T232C, T232D, T232E, T232F, T232G.

L1\_T233 - OUT OF RANGE CHECKED.

# RAW DATA



FREQ | PERCENT| VALUE | MEANING

113	2.6		NO RESPONSE
4184	97.1	0	NO OUT OF RANGE CHECKED
14	0.3	1	AT LEAST ONE OUT OF RANGE CHECKED
4311	100.0	TOTALS	

CHECKS FOR OUT OF RANGE VALUES FOR 'MARK ALL THAT APPLY' VARIABLES: T233A, T233B, T233C, T233D, T233E, T233F, T233G.

L1\_U242 - OUT OF RANGE CHECKED.

# RAW DATA

CARD #	COLS	LENGTH			
07	016-017	2			
· :	·	اا			
SAS DATASET POSITION 356					

FREQ	PERCENT	VALUE	MEANING
401 3687 223	9.3 85.5 5.2	0 1	NO RESPONSE NO OUT OF RANGE CHECKED AT LEAST ONE OUT OF RANGE CHECKED
4311	100.0	TOTALS	

CHECKS FOR OUT OF RANGE VALUES FOR 'MARK ALL THAT APPLY' VARIABLES: U242A, U242B, U242C.

L2\_HSED - IF YOU DID NOT RECEIVE EITHER A HIGH SCHOOL DIPLOMA OR A GED FOR YOUR HIGH SCHOOL EDUCATION (HSED = 3), THEN YOUR COLLEGE EDUCATION, AS REPORTED IN COLLED, SHOULD BE "NONE" (COLLED = 1).

## RAW DATA

CARD	COLS	LENGTH
07	018-019	2
1	-!	۱ <u> </u>
	DATASET TION 357	
1051		

FREQ | PERCENT| VALUE | MEANING

4290	99.5		CONSISTENT
21	0.5		INCONSISTENT
4311	100.0	TOTALS	

CHECKS FOR INCONSISTENCIES IN DATA FOR: HSED, COLLED

L2\_WEEKS - THE NUMBER OF WEEKS YOU WORKED DURING THE PAST YEAR (WKSWORK) PLUS THE NUMBER OF WEEKS YOU WERE NOT WORKING BUT WERE LOOKING FOR WORK (WKSLOOK), CANNOT BE GREATER THAN 52.

# RAW DATA

CARD #	COLS	LENGTH
07	020-021	2
SAS DA		''

FREQ | PERCENT| VALUE | MEANING

4147	96.2		CONSISTENT
164	3.8		INCONSISTENT
4311	100.0	TOTALS	

CHECKS FOR INCONSISTENCIES IN DATA FOR: WKSWORK, WKSLOOK

L2A\_T115 - IF YOU RESPONDED TO AN ARMY ADVERTISEMENT BY SENDING IN A CARD (T115A = 1), THEN WHAT YOU RECEIVED SHOULD BE SPECIFIED IN T116 (T116B, C, D, E, F, G, H, AND/OR I = 1).

RAW DATA

CARD	COLS	LENGTH			
07	022-023	2			
	SAS DATASET POSITION 359				

FREQ | PERCENT | VALUE | MEANING

3086	71.6		CONSISTENT
1225	28.4		INCONSISTENT
4311	100.0	TOTALS	

CHECKS FOR INCONSISTENCIES IN DATA FOR: T115A, T116B, T116C, T116D, T116E, T116F, T116G, T116H, T116I

L2B\_T115 - IF YOU DID NOT RESPOND TO ANY ARMY ADVERTISEMENT BY SENDING IN A CARD (T115A NE 1), THEN YOU SHOULD HAVE SPECIFIED "I NEVER SENT A CARD IN RESPONSE TO AN ARMY AD" IN T116 (T116A = 1).

RAW DATA

CARD #	COLS	LENGTH
07	024-025	2
SAS DA	TASET ON 360	·

FREQ | PERCENT| VALUE | MEANING

2718	63.0	0	CONSISTENT
1593	37.0	1	INCONSISTENT
4311	100.0	TOTALS	

CHECKS FOR INCONSISTENCIES IN DATA FOR: T115A, T116A

L2C\_T115 - IF YOU DID NOT RESPOND TO ANY ARMY ADVERTISEMENT (T115D = 1), THEN YOU SHOULD HAVE SPECIFIED "I NEVER SENT A CARD IN RESPONSE TO AN ARMY AD" IN T116 (T116A = 1), "I NEVER CALLED A TOLL FREE NUMBER IN RESPONSE TO AN ARMY AD" IN T117 (T117A = 1), AND "I NEVER RECEIVED ANY OF THIS MATERIAL IN RESPONSE TO A TOLL FREE CALL OR CARD" IN T118 (T118A = 1) AND T119 (T119A = 1).

RAW DATA

CARD #	COLS	LENGTH
07	026-027	2
l	I	ll

SAS DATASET	
POSITION 361	

FREQ	PERCENT	VALUE	MEANING
3058 1253	70.9 29.1	0 1	CONSISTENT INCONSISTENT
4311	100.0	TOTALS	

CHECKS FOR INCONSISTENCIES IN DATA FOR: T115D, T116A, T117A, T118A, T119A

L2D\_T115 - IF YOU RESPONDED TO AN ARMY ADVERTISEMENT BY CALLING A TOLL FREE NUMBER (T115B = 1), THEN WHAT YOU RECEIVED SHOULD BE SPECIFIED IN T117 (T117B, C, D, E, F, G, H, AND/OR I = 1).

RAW DATA

CARD	COLS	LENGTH
07	028-029	2
	DATASET	'' 

5

FREQ | PERCENT| VALUE | MEANING

4233	<u></u>	0	CONSISTENT
4311	100.0	TOTALS	

CHECKS FOR INCONSISTENCIES IN DATA FOR: T115B, T117B, T117C, T117D, T117E, T117F, T117G, T117H, T117I

ا و جنوب

L2B\_T211 - IF YOU HAD NOT WORKED FOR PAY BEFORE JOINING THE ARMY (T211 = 45), THEN YOU SHOULD HAVE SPECIFIED EITHER "NOT WORKI ` BUT LOOKING FOR WORK" OR "NOT WORKING AND NOT LOOKING FOR WORK" IN T279W (T279W = 3 OR 4).

RAW DATA

Ţ	CARD	#	CO	LS	LE	NGT	H
	07		030	-031	—	2	-
T T I	SAS Posi			ET 363	·		_' T

FREQ	PERCENT	VALUE	MEANING
4299 12	99.7 0.3	0 1	CONSISTENT INCONSISTENT
4311	100.0	TOTALS	······································

CHECKS FOR INCONSISTENCIES IN DATA FOR: T211, T279W

L2\_T049 - IF YOU SPECIFIED "I DO NOT KNOW WHAT JOB I SIGNED UP FOR" IN T049 (T049 = 1), THEN YOU SHOULD HAVE SPECIFIED THE SAME REPLY TO T050 (T050 = 1), AND VICE-VERSA.

RAW DATA

1	CARD	#	COLS	LENGTH
	07	-	032-033	2
Ţ	SAS POSI		TASET ION 364	· <u> </u>

FREQ	PERCENT	VALUE	MEANING
4067 244	94.3 5.7	 0 1	CONSISTENT INCONSISTENT
4311	100.0	TOTALS	

CHECKS FOR INCONSISTENCIES IN DATA FOR: T049, T050.

L2A\_T118 - IF YOU APPRECIATED RECEIVING A "LETTER TELLING ME LOCATION OF ARMY RECRUITING STATION" (T118B = 1), THEN YOU SHOULD HAVE SPECIFIED THAT YOU RECEIVED A LETTER IN T116 (T116C = 1) OR T117 (T117C = 1).

RAW DATA

Ţ	CARD	#	COLS	LENGTH
ľ	07	-	034-035	2
T	SAS	 D/	TASET	'

POSITION 365

FREQ	PERCENT	VALUE	MEANING
4158 153	96.5 3.5	0 1	CONSISTENT INCONSISTENT
4311	100.0	TOTALS	

CHECKS FOR INCONSISTENCIES IN DATA FOR: T118B, T116C, T117C

C . 2

L2B\_T118 - IF YOU APPRECIATED HAVING "A GIFT LIKE TUBE SOCKS OR WRIST BANDS" (T118C = 1), THEN YOU SHOULD HAVE SPECIFIED THAT YOU RECEIVED THAT GIFT IN T116 (T116D = 1) OR T117 (T117D = 1).

RAW DATA

Ţ	CARD	F	COLS	LENGTH	
	07	- ¦	036-037	2	
1		_ /		ا <u> </u>	
I	SAS DATASET				
i				i	

FREQ | PERCENT| VALUE | MEANING

4158 153	96.5 3.5	 0 1	CONSISTENT INCONSISTENT
4311	100.0	TOTALS	

CHECKS FOR INCONSISTENCIES IN DATA FOR: T118C, T116D, T117D

L2C\_T118 - IF YOU APPRECIATED HAVING "A POSTER" (T118D = 1), THEN YOU SHOULD HAVE SPECIFIED THAT YOU RECEIVED A POSTER IN T116 (T116E = 1) OR T117 (T117E = 1).

RAW DATA

CARD	#	COLS	LENGTH
07	-	038-039	2
		ATASET ION 367	·'

FREQ | PERCENT| VALUE | MEANING

4157 154	96.4 3.6	 0 1	CONSISTENT INCONSISTENT
4311	100.0	TOTALS	

CHECKS FOR INCONSISTENCIES IN DATA FOR: T118D, T116E, T117E

L2D\_T118 - IF YOU APPRECIATED HAVING A "BOOKLET ABOUT ARMY SERVICE" (T118E = 1), THEN YOU SHOULD HAVE SPECIFIED THAT YOU RECEIVED THAT BOOKLET IN T116 (T116F = 1) OR T117 (T117F = 1).

RAW DATA

CARD #	COLS	LENGTH
07	040-041	2
I	l	۱۱
	ATASET ION 368	
PUSIT	LUN 200	

FREQ	PERCENT	VALUE	MEANING
4001 310	92.8 7.2	0 1	CONSISTENT INCONSISTENT
4311	100.0	TOTALS	

CHECKS FOR INCONSISTENCIES IN DATA FOR: T118E, T116F, T117F

L2E\_T118 - IF YOU APPRECIATED HAVING A "BOOKLET ABOUT ARMY COLLEGE FUND" (T118F = 1), THEN YOU SHOULD HAVE SPECIFIED THAT YOU RECEIVED THAT BOOKLET IN T116 (T116G = 1) OR T117 (T117G = 1).

#### RAW DATA

CARD	COLS	LENGTH
07	042-043	2
SAS I	ATASET	''

FREQ | PERCENT| VALUE | MEANING

4065	94.3		CONSISTENT
246	5.7		INCONSISTENT
4311	100.0	TOTALS	······

CHECKS FOR INCONSISTENCIES IN DATA FOR: T118F, T116G, T117G

L2F\_T118 - IF YOU APPRECIATED HAVING A "BUMPER STICKER" (T118G = 1), THEN YOU SHOULD HAVE SPECIFIED THAT YOU RECEIVED A BUMPER STICKER IN T116 (T116H = 1) OR T117 (T117H = 1).

### RAW DATA

CARD #	COLS	LENGTH
07	044-045	2
SAS DA		

FREQ	PERCENT	VALUE	MEANING
4153	96.3	0	CONSISTENT
158	3.7	1	INCONSISTENT
4311	100.0	TOTALS	

CHECKS FOR INCONSISTENCIES IN DATA FOR: T118G, T116H, T117H

L2G\_T118 - IF YOU APPRECIATED HAVING "ARMY BOOKCOVERS" (T118H = 1), THEN YOU SHOULD HAVE SPECIFIED THAT YOU RECEIVED BOOKCOVERS IN T116 (T116I = 1) OR T117 (T117I = 1).

### RAW DATA

CARD #	COLS	LENGTH
07	046-047	2
۱ <u> </u>	I <u></u>	۱۱
	ATASET ION 371	Ţ
I		[

FREQ | PERCENT| VALUE | MEANING

4164	96.6	0	CONSISTENT
147	3.4	1	INCONSISTENT
4311	100.0	TOTALS	

CHECKS FOR INCONSISTENCIES IN DATA FOR: T118H, T116I, T117I

L2A\_T119 - IF A BOOKLET ABOUT ARMY SERVICE HELPED YOU DECIDE TO ENLIST IN THE ARMY (T119B = 1), THEN YOU SHOULD HAVE SPECIFIED THAT YOU RECEIVED A BOOKLET IN T116 (T116F = 1) OR T117 (T117F = 1).

RAW DATA

CARD #	COLS	LENGTH
07	048-049	2
I	I	۱ <u></u> ۱
	ATASET ION 372	
1 20211	101 3/2	

CHECKS FOR INCONSISTENCIES IN DATA FOR: T119B, T116F, T117F

L2B\_T119 - IF A BOOKLET ABOUT THE ARMY COLLEGE FUND HELPED YOU DECIDE TO ENLIST IN THE ARMY (T119C = 1), THEN YOU SHOULD HAVE SPECIFIED THAT YOU RECEIVED A BOOKLET IN T116 (T116G = 1) OR T117 (T117G = 1).

CARD #	COLS	LENGTH
07	050-051	2
I SAS D	ATASET	·

1	POSITION	3/3	
1.			.1

FREQ	PERCENT	VALUE	MEANING
3967 344	92.0 8.0	0 1	CONSISTENT
4311	100.0	TOTALS	

CHECKS FOR INCONSISTENCIES IN DATA FOR: T119C, T116G, T117G

L2A\_U231 - IF YOU SPECIFIED THE TOTAL AMOUNT OF YOUR CASH ENLISTMENT BONUS IN U231 (U231 = 2, 3, 4, 5, OR 6), THEN YOU SHOULD HAVE SPECIFIED THAT YOU RECEIVED A BONUS IN U228 (U228A - U228D, U228G NE 1).

RAW DATA

1	CARD	#	COLS	_	LENGTH
1	07	_	052-0	53	2
			TASET	74	' <u></u> '

FREQ	PERCENT	VALUE	MEANING
3837 474	89.0 11.0	0 1	CONSISTENT INCONSISTENT
4311	100.0	TOTALS	

CHECKS FOR INCONSISTENCIES IN DATA FOR: U231, U228A, U228B, U228C, U228D

L2B\_U231 - IF YOU SPECIFIED THAT YOU DID NOT RECEIVE A CASH ENLISTMENT BONUS IN U231 (U231 = 1), THEN YOU SHOULD NOT HAVE SPECIFIED THAT YOU RECEIVED A BONUS IN U228 (U228E - U228F NE 1).

#### RAW DATA

CARD	COLS	LENGTH
07	054-055	2
	ATASET ION 375	'' 

FREQ | PERCENT| VALUE | MEANING

4135	95.9		CONSISTENT
176	4.1	1	INCONSISTENT
4311	100.0	TOTALS	

CHECKS FOR INCONSISTENCIES IN DATA FOR: U231, U228E, U228F, U228G

L2\_T221 - IF YOU DON'T REGULARLY LISTEN TO THE RADIO DURING THE WEEK (T221F = 1), THEN T221A - T221E SHOULD HAVE BEEN SKIPPED (T221A - T221E = 0).

#### RAW DATA

CARD #	COLS	LENGTH
07	056-057	
	ATASET	··
1,051	100 570	l l

FREQ | PERCENT| VALUE | MEANING

4259 52	98.8 1.2	 0 1	CONSISTENT INCONSISTENT
4311	100.0	TOTALS	

CHECKS FOR INCONSISTENCIES IN DATA FOR: T221F, T221A, T221B, T221C, T221D, T221E.

L2\_T222 - IF YOU DON'T REGULARLY LISTEN TO THE RADIO DURING THE WEEKEND (T222F = 1), THEN T222A - T222E SHOULD HAVE BEEN SKIPPED (T222A - T222E = 0).

RAW DATA

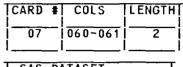
CARD #	COLS	LENGTH
07	058-059	
SAS D POSIT	ATASET ION 377	'' 

FREQ	PERCENT	VALUE	MEANING
4277 34	99.2 0.8	0 1	CONSISTENT INCONSISTENT
4311	100.0	TOTALS	

CHECKS FOR INCONSISTENCIES IN DATA FOR: T222F, T222A, T222B, T222C, T222D, T222E.

RWKSLOOK - RECODED - THE NUMBER OF WEEKS YOU WERE NOT WORKING AND WERE LOOKING FOR A JOB IN THE PAST YEAR.

### RAW DATA



SAS DATASET POSITION 378

FREQ	PERCENT	VALUE	MEANING
758	17.6		NO RESPONSE/MISSING
1229	28.5	0	O WEEKS
536	12.4	1	1-4 WEEKS
468	10.9	2	5-12 WEEKS
365	8.5	3	13-26 WEEKS
955	22.2	4	27-52 WEEKS
4311	100.0	TOTALS	

N R S	A A004	B 	C A004	D A004
M E P S	E	G	H	ſ

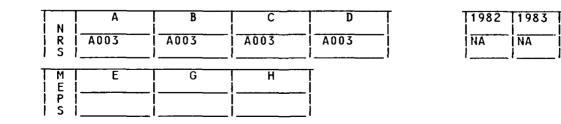
1982	1983	ŗ
NA	NA	

RWKSWORK - RECODED - THE NUMBER OF WEEKS YOU WERE WORKING IN THE PAST YEAR.

## RAW DATA

TC	ARI	#	COLS	LENGTH
-	07	-	062-063	2
				'' Ţ
	PU21	[]]	[ON 379	

FREQ	PERCENT	VALUE	MEANING
697 937 224 567 642 1244	16.2 21.7 5.2 13.2 14.9 28.9	0 1 2 3 4	NO RESPONSE/MISSING 0 WEEKS 1-4 WEEKS 5-12 WEEKS 13-26 WEEKS 27-52 WEEKS
4311	100.0	TOTALS	



RBRIGADE - RECODED - ZIPCODE OF TEEN HOME COLLAPSED INTO BRIGADE.

#### RAW DATA

STREET SALASSA

CARD #	COLS	LENGTH
07	064-065	
I	I	1
SAS D	ATASET ION 380	
l		İ

FREQ	PERCENT	VALUE	MEANING
162 1217	<u> </u>	 i	NO RESPONSE/MISSING NE
680	15.8	2	SE
1056	24.5	3	MM
660	15.3	4	WEST
536	12.4	5	SW
4311	100.0	TOTALS	

1		A	В	С	D	Γ	1982
	N R	A002	A002	A002	A002		NA
l	S	· · · · · · · · · · · · · · · · · · ·		· ·	۱۱ _		I
]	M	E	G	Н	ľ		
İ	S	I		l	t		

1982 |1983 NA NA

CNT\_T051 - NUMBER OF ITEMS CHECKED T051B - T051I.

# RAW DATA

ŢĊ	ARD	#	COL	. S	LENGTH	Ţ
-	07	-	066-	-067	2	ļ
ا _ 		_			·	l
	POSI		ATASE LON	-1 381		

FREQ	PERCENT	VALUE	MEANING
83 2078 1109	1.9 48.2 25.7		NO RESPONSE 'NONE OF THE ABOVE' CHECKED 1 ITEM CHECKED
229	5.3	23	2 ITEMS CHECKED 3 ITEMS CHECKED
259	6.0	3 4 5	4 ITEMS CHECKED 5 ITEMS CHECKED
118 84 67	1.9	6	6 ITEMS CHECKED 7 ITEMS CHECKED
47 14	0.3	8	8 ITEMS CHECKED
43 -	100.0	TOTALS	

CNT\_T110 - NUMBER OF ITEMS CHECKED T110A - T110I.

# RAW DATA

CARD	#	COLS	LENGTH
07	-	068-069	2
			·
		ATASET ION 382	

COLORADOR IN

FREQ	PERCENT	VALUE	MEANING
40	0.9		NO RESPONSE
475	11.0	0	'NONE OF THE ABOVE' CHECKED
1637	38.0	1	1 ITEM CHECKED
379	8.8	2	2 ITEMS CHECKED
451	10.5	3	3 ITEMS CHECKED
359	8.3	4	4 ITEMS CHECKED
341	7.9	5	5 ITEMS CHECKED
286	6.6	6	6 ITEMS CHECKED
167	3.9	7	7 ITEMS CHECKED
88	2.0	8	8 ITEMS CHECKED
88	2.0	9	9 ITEMS CHECKED
4311	100.0	TOTALS	

· . • . •

CNT\_T111 - NUMBER OF ITEMS CHECKED T111A - T111I.

Ţ	CARD	#	COLS	LENGTH
1	07		070-071	2
т. Т	545		TASET	·
1	POSI			

FREQ	PERCENT	VALUE	MEANING
44 916 1243 425 500 448 322	1.0 21.2 28.8 9.9 11.6 10.4	0 1 2 3 4 5	NO RESPONSE 'NONE OF THE ABOVE' CHECKED 1 ITEM CHECKED 2 ITEMS CHECKED 3 ITEMS CHECKED 4 ITEMS CHECKED 5 ITEMS CHECKED
215 99 60 39	5.0 2.3 1.4 0.9	6 7 8 9	6 ITEMS CHECKED 7 ITEMS CHECKED 8 ITEMS CHECKED 9 ITEMS CHECKED
4311	100.0	TOTALS	

CNT\_T112 - NUMBER OF ITEMS CHECKED T112A - T112I.

CARD #	COLS	LENGTH
07	072-073	2
SAS DA	ATASET ION 384	

FREQ	PERCENT	VALUE	MEANING
49 1019 1301 447 453 387 287 188 92 53 35	$ \begin{array}{c} 1.1\\ 23.6\\ 30.2\\ 10.4\\ 10.5\\ 9.0\\ 6.7\\ 4.4\\ 2.1\\ 1.2\\ 0.8\\ \end{array} $	0 1 2 3 4 5 6 7 8 9	NO RESPONSE 'NONE OF THE ABOVE' CHECKED 1 ITEM CHECKED 2 ITEMS CHECKED 3 ITEMS CHECKED 4 ITEMS CHECKED 5 ITEMS CHECKED 7 ITEMS CHECKED 8 ITEMS CHECKED 9 ITEMS CHECKED
4311	100.0	TOTALS	

CNT\_T113 - NUMBER OF ITEMS CHECKED T113A - T113I.

# RAW DATA

 $\mathbb{E}^{(1)}$ 

STATES

لافتداري والم

1	CARD	ŧ	COLS	LENGTH
Ì	07		074-075	2
ו	SAS		TASET	··
ļ	POSI			

FREQ	PERCENT	VALUE	MEANING
62	1.4		NO RESPONSE
821	19.0	i o	'NONE OF THE ABOVE' CHECKED
1324	30.7	1	1 ITEM CHECKED
457	10.6	2	2 ITEMS CHECKED
484	11.2	3	3 ITEMS CHECKED
419	9.7	4	4 ITEMS CHECKED
336	7.8	5	5 ITEMS CHECKED
196	4.5	6	6 ITEMS CHECKED
106	2.5	7	7 ITEMS CHECKED
62	1.4	8	8 ITEMS CHECKED
44	1.0	9	9 ITEMS CHECKED
	I [	]	
4311	100.0	TOTALS	

CNT\_T114 - NUMBER OF ITEMS CHECKED T114A - T114I.

# RAW DATA

ŢĊ	ARD	#	COLS	LENGTH
-	07	_	076-077	2
	SAS POSI		TASET	' <u> </u>

でないが

FREQ	PERCENT	VALUE	MEANING
42 293 1226 288 404 457 473 450 344 190	1.0 6.8 28.4 6.7 9.4 10.6 11.0 10.4 8.0 4.4	0 1 2 3 4 5 6 7 8	NO RESPONSE 'NONE OF THE ABOVE' CHECKED 1 ITEM CHECKED 2 ITEMS CHECKED 3 ITEMS CHECKED 4 ITEMS CHECKED 5 ITEMS CHECKED 6 ITEMS CHECKED 8 ITEMS CHECKED 8 ITEMS CHECKED
144	3.3	9	9 ITEMS CHECKED
4311	100.0	TOTALS	

CNT\_T115 - NUMBER OF ITEMS CHECKED T115A - T115C.

CARD	#	COLS	LENGTH
07	-	078-079	2
		TASET ION 387	· <u> </u>

FREQ	PERCENT	VALUE	MEANING
44 818 3264 176 9	1.0 19.0 75.7 4.1 0.2	0 1 2 3	NO RESPONSE 'NONE OF THE ABOVE' CHECKED 1 ITEM CHECKED 2 ITEMS CHECKED 3 ITEMS CHECKED
4311	100.0	TOTALS	

CNT\_T116 - NUMBER OF ITEMS CHECKED T116C - T116I.

CARD	COLS	LENGTH
07	080-081	2
	DATASET	'' 

FREQ	PERCENT	VALUE	MEANING
88	2.0		NO RESPONSE
2597	60.2	o i	'NONE OF THE ABOVE' CHECKED
851	19.7	1	1 ITEM CHECKED
299	6.9	2	2 ITEMS CHECKED
250	5.8	3	3 ITEMS CHECKED
128	3.0	4	4 ITEMS CHECKED
55	1.3	5	5 ITEMS CHECKED
23	0.5	6	6 ITEMS CHECKED
20	0.5	7	7 ITEMS CHECKED
		1	
4311	100.0	TOTALS	

CNT\_T117 - NUMBER OF ITEMS CHECKED T117C - T117I.

CARD #	COLS	LENGTH
07	082-083	2
۱ <u> </u>	[]	اا
SAS D	ATASET ION 389	
		i

FREQ	PERCENT	VALUE	MEANING
73	1./	•	NO RESPONSE
3677	85.3	0	'NONE OF THE ABOVE' CHECKED
419	9.7	1	1 ITEM CHECKED
63	1.5	2	2 ITEMS CHECKED
45	1.0	3	3 ITEMS CHECKED
18	0.4	4	4 ITEMS CHECKED
6	0.1	5	5 ITEMS CHECKED
5	0.1	6	6 ITEMS CHECKED
5	0.1	7	7 ITEMS CHECKED
4311	100.0	TOTALS	

CNT\_T118 - NUMBER OF ITEMS CHECKED T118B - T118H.

# RAW DATA

2022

1	CARD		COLS	LENGTH
	07	-	084-085	2
1				··
	POSI			

FREQ	PERCENT	VALUE	MEANING
139	3.2	i	NO RESPONSE
2131 1393	49.4 32.3	0	'NONE OF THE ABOVE' CHECKED 1 ITEM CHECKED
365	8.5	2	2 ITEMS CHECKED
160	3.7	3	3 ITEMS CHECKED
61	1.4	4	4 ITEMS CHECKED
28	0.6	5	5 ITEMS CHECKED
19	0.4	6	6 ITEMS CHECKED
15	0.3	7	7 ITEMS CHECKED
		l1	
4311	100.0	TOTALS	

CNT\_T119 - NUMBER OF ITEMS CHECKED T119B - T119C.

\_|

# RAW DATA

Ţ	CARD	#	CO	LS	LE	истн
-	07		086	-087		2
۱. 		_			.'	·
1	SAS			ET 391		

FREQ | PERCENT| VALUE | MEANING

91	2.1		NO RESPONSE
3002	69.6	0	'NONE OF THE ABOVE' CHECKED
930	21.6	1	1 ITEM CHECKED
288	6.7	2	2 ITEMS CHECKED
4311	100.0	TOTALS	

CNT\_T157 - NUMBER OF ITEMS CHECKED T157B - T157J.

CARD	#	COLS	LENGTH					
07	-	088-089						
SAS DATASET								
POSI	T]	ION 392	i					

FREQ	PERCENT	VALUE	MEANING
223 1588 2317 162 12 6 2 1 4311	5.2 36.8 53.7 3.8 0.3 0.1 0.0 0.0	0 1 2 3 4 5 9 TOTALS	NO RESPONSE 'NONE OF THE ABOVE' CHECKED 1 ITEM CHECKED 2 ITEMS CHECKED 3 ITEMS CHECKED 4 ITEMS CHECKED 5 ITEMS CHECKED 9 ITEMS CHECKED

CNT\_T176 - NUMBER OF ITEMS CHECKED T176A - T176I.

CARD	ŧ	COLS	LENGTH
07	_	090-091	2
		TASET LON 393	··

FREQ	PERCENT	VALUE	MEANING
411	9.5	. 1	NO RESPONSE
97	2.3	0	'NONE OF THE ABOVE' CHECKED
1215	28.2	1	1 ITEM CHECKED
877	20.3	2	2 ITEMS CHECKED
1546	35.9	3	3 ITEMS CHECKED
150	3.5	4	4 ITEMS CHECKED
10	0.2	5	5 ITEMS CHECKED
4	0.1	6	6 ITEMS CHECKED
1		9	9 ITEMS CHECKED
4311	1 100.0	TOTALS	

CNT\_T198 - NUMBER OF ITEMS CHECKED T198A - T198I.

i

# RAW DATA

CARD #	COLS	LENGTH
07	092-093	2
	I	' <u> </u>
	ION 394	

FREQ	PERCENT	VALUE	MEANING
190			NO RESPONSE
491	11.4	Ó į	'NONE OF THE ABOVE' CHECKED
1443	33.5	1	1 ITEM CHECKED
569	13.2	2	2 ITEMS CHECKED
543	12.6	3	3 ITEMS CHECKED
406	9.4	4	4 ITEMS CHECKED
280	6.5	5	5 ITEMS CHECKED
163	3.8	6	6 ITEMS CHECKED
128	3.0	7	7 ITEMS CHECKED
66	1.5	8	8 ITEMS CHECKED
32	0.7	9	9 ITEMS CHECKED
4311	100.0	TOTALS	

CNT\_T221 - NUMBER OF ITEMS CHECKED T221A - T221E.

CARD	COLS	LENGTH
07	094-095	2
SAS POSI	ATASET ION 395	'' T

FREQ	PERCENT	VALUE	MEANING
83 369 2106 639 505	1.9 8.6 48.9 14.8	0 1 2	NO RESPONSE 'NONE OF THE ABOVE' CHECKED 1 ITEM CHECKED 2 ITEMS CHECKED 7 ITEMS CHECKED
277 332	11.7 6.4 7.7	3 4 5	3 ITEMS CHECKED 4 ITEMS CHECKED 5 ITEMS CHECKED
4311	100.0	TOTALS	

CNT\_T222 - NUMBER OF ITEMS CHECKED T222A - T222E.

CARD #	COLS	LENGTH
07	096-097	2
SAS DA	ATASET ION 396	·/

FREQ	PERCENT	VALUE	MEANING
90	2.1		NO RESPONSE
480 2093	11.1     48.6	0	'NONE OF THE ABOVE' CHECKED 1 ITEM CHECKED
573	13.3	ż	2 ITEMS CHECKED
414	9.6	3	3 ITEMS CHECKED
303	7.0	4	4 ITEMS CHECKED
358	8.3	5	5 ITEMS CHECKED
	۱ <u></u> ا		
4311	100.0	TOTALS	

CNT\_T232 - NUMBER OF ITEMS CHECKED T232A - T232F.

CARD	#	COLS	LENGTH
07	-	098-099	2
		TASET ION 397	·

FREQ	PERCENT	VALUE	MEANING
113	2.6	·	NO RESPONSE
755	17.5	0	'NONE OF THE ABOVE' CHECKED
2211	51.3	1	1 ITEM CHECKED
646	15.0	2	2 ITEMS CHECKED
308	7.1	3	3 ITEMS CHECKED
160	3.7	4	4 ITEMS CHECKED
65	1.5	5	5 ITEMS CHECKED
53	1.2	6	6 ITEMS CHECKED
4311	100.0	TOTALS	

CNT\_T233 - NUMBER OF ITEMS CHECKED T233A - T233F.

٦	CARD	#	COLS	LENGTH
	07		100-101	2
1			TASET	··
	POS1	[]]	[ON 398	

FREQ	PERCENT	VALUE	MEANING
113	2.6	0	NO RESPONSE
869	20.2	1	'NONE OF THE ABOVE' CHECKED
2139	49.6	2	1 ITEM CHECKED
482	11.2	3	2 ITEMS CHECKED
346	8.0	4	3 ITEMS CHECKED
190	4.4	5	4 ITEMS CHECKED
106	2.5	6	5 ITEMS CHECKED
66	1.5	TOTALS	6 ITEMS CHECKED

CNT\_T361 - NUMBER OF ITEMS CHECKED T361A - T361I.

# RAW DATA

CARD #	COLS	LENGTH
07	102-103	2
	ATASET	··
POSIT	ION 399	

FREQ	PERCENT	VALUE	MEANING
329	7.6		NO RESPONSE
858	19.9	0	'NONE OF THE ABOVE' CHECKED
1917	44.5	1	1 ITEM CHECKED
430	10.0	2	2 ITEMS CHECKED
361	8.4	3	3 ITEMS CHECKED
214	5.0	4	4 ITEMS CHECKED
96	2.2	5	5 ITEMS CHECKED
43	1.0	6	6 ITEMS CHECKED
27	0.6	7	7 ITEMS CHECKED
18	0.4	8	8 ITEMS CHECKED
18	0.4	9	9 ITEMS CHECKED
	l		
4311	100.0	TOTALS	

CNT\_T362 - NUMBER OF ITEMS CHECKED T362A - T362I.

Ţ	CARD	#	COLS	LENGTH				
ŀ	07	-	104-105	2				
т. Т	TI							
i	POSI			i				

FREQ	PERCENT	VALUE	MEANING
335	7.8		NO RESPONSE
430	10.0	0	'NONE OF THE ABOVE' CHECKED
2472	57.3	1	1 ITEM CHECKED
450	10.4	2	2 ITEMS CHECKED
284	6.6	3	3 ITEMS CHECKED
153	3.5	4	4 ITEMS CHECKED
99	2.3	5	5 ITEMS CHECKED
38	0.9	6	6 ITEMS CHECKED
22	0.5	7	7 ITEMS CHECKED
11	0.3	8	8 ITEMS CHECKED
17	0.4	9	9 ITEMS CHECKED
4311	100.0	TOTALS	

CNT\_T363 - NUMBER OF ITEMS CHECKED T363A - T363I.

# RAW DATA

S. C. L. L. L.

CARD #	COLS	LENGTH
07	106-107	2
SAS DA		·

FREQ	PERCENT	VALUE	MEANING
339 886	7.9		NO RESPONSE 'NONE OF THE ABOVE' CHECKED
2027	47.0	1	1 ITEM CHECKED
455	10.6	2	2 ITEMS CHECKED
284	6.6	2 3	3 ITEMS CHECKED
147	3.4	4	4 ITEMS CHECKED
75	1.7	5	5 ITEMS CHECKED
28	0.6	6	6 ITEMS CHECKED
27	0.6	7	7 ITEMS CHECKED
19	0.4	8	8 ITEMS CHECKED
24	0.6	9	9 ITEMS CHECKED
4311	100.0	TOTALS	

CNT\_T364 - NUMBER OF ITEMS CHECKED T364A - T364J.

i	CARD	#	COLS	LENGTH		
	07		108-109	2		
		!		··		
!	SAS DATASET					

FREQ	PERCENT	VALUE	MEANING
111	2.6	<u> </u>	NO RESPONSE
		:	
1738	40.3		1 ITEM CHECKED
313	7.3	2	2 ITEMS CHECKED
414	9.6	3	3 ITEMS CHECKED
399	9.3	4	4 ITEMS CHECKED
391	9.1	5	5 ITEMS CHECKED
299	6.9	6	6 ITEMS CHECKED
216	5.0	7	7 ITEMS CHECKED
232	5.4	8	8 ITEMS CHECKED
102	2.4	9	9 ITEMS CHECKED
96	2.2	10	10 ITEMS CHECKED
4311	100.0	TOTALS	

CNT\_U228 - NUMBER OF ITEMS CHECKED U228A - U228G.

İ

CARD	#	COLS	LENGTH
07	-	110-111	2
		TASET	·''
POSI			

FREQ	PERCENT	VALUE	MEANING
108 21 4033 137 10 2	2.5 0.5 93.6 3.2 0.2 0.0	0 1 2 3 4	NO RESPONSE 'NONE OF THE ABOVE' CHECKED 1 ITEM CHECKED 2 ITEMS CHECKED 3 ITEMS CHECKED 4 ITEMS CHECKED
4311	100.0	TOTALS	

CNT\_U229 - NUMBER OF ITEMS CHECKED U229A - U229E.

CARD	#	COLS	LENGTH
07		112-113	2
SAS POSI		TASET ION 404	

FREQ	PERCENT	VALUE	MEANING
122 586 3277 320 3 2 1	2.8 13.6 76.0 7.4 0.1 0.0 0.0	0 1 2 3 4 5	NO RESPONSE 'NONE OF THE ABOVE' CHECKED 1 ITEM CHECKED 2 ITEMS CHECKED 3 ITEMS CHECKED 4 ITEMS CHECKED 5 ITEMS CHECKED
4311	100.0	TOTALS	

CNT\_U242 - NUMBER OF ITEMS CHECKED U242A - U242B.

# RAW DATA

CARD	#	COLS	LENGTH
07	-	114-115	2
ا	-	·	ا <u></u> ا
SAS   Posi		ATASET LON 405	
i			i

FREQ	PERCENT	VALUE	MEANING
401	9.3		NO RESPONSE
486 3240	11.3 75.2	1	'NONE OF THE ABOVE' CHECKED 1 ITEM CHECKED
184	4.3	2	2 ITEMS CHECKED
4311	100.0	TOTALS	

4 - 408

MISSDOT - COUNT OF 'NO RESPONSE' RESPONSES.

# RAW DATA

CARD #	COLS	LENGTH
07	116-118	3
SAS D		·

T	SAS DATAS	ĒT
1	POSITION	406

FREQ   PERCENT  VALUE   MEANING	
823   19.1   1	
294 6.8 2 153 3.5 3	
294   6.8   2   153   3.5   3   91   2.1   4   49   1.1   5   43   1.0   6   37   0.9   7	
91 2.1 4	
49 1.1 5	
43 1.0 6	
37 0.9 7	
137 3.2 8 91 2.1 9	
91   2.1   9	
65   1.5   11	
43   1.0   12	
54   1.3   13	
27 0.6 14	
18 0.4 16	
21 0.5 17	
19 0.4 18	
16 0.4 19	
15 0.3 20	
10 0.2 21	
10 0.2 21 25 0.6 22	
18 0.4 23	

MISSDOT - COUNT OF 'NO RESPONSE' RESPONSES.

FREQ	PERCENT	VALUE	MEANING
22 9 6 12 18 25 8 8 6 10 10 11 10 11 4 4 4 4 4 4 4 4 4 4 4 4	$\begin{array}{c} 0.5\\ 0.2\\ 0.1\\ 0.3\\ 0.4\\ 0.6\\ 0.2\\ 0.2\\ 0.1\\ 0.2\\ 0.1\\ 0.2\\ 0.1\\ 0.2\\ 0.1\\ 0.2\\ 0.1\\ 0.2\\ 0.1\\ 0.2\\ 0.1\\ 0.0\\ 0.1\\ 0.0\\ 0.0\\ 0.0\\ 0.0\\ 0.0$	25 26 27 28 29 31 32 33 35 37 37 37 37 37 37 37 37 37 37 37 37 37	

MISSDOT - COUNT OF 'NO RESPONSE' RESPONSES.

MISSDOT - COUNT OF 'NO RESPONSE' RESPONSES.

FREQ	PERCENT	VALUE	MEANING
2	0.0	118	· · · · · · · · · · · · · · · ·
1	0.0	120	
1	0.0	121	
1	0.0	122	
2	0.0	124	
2	0.0	126	
1	0.0	127	
1	0.0	128	
1	0.0	129	
2	0.0	130	
2	0.0	131	
2 2 2 3	0.0	132	
3	0.1	133	
1	0.0	137	
1	0.0	138	
1	0.0	139	
2 3 3	0.0	140	
5	0.1	141	
3	0.1	142	
4311	100.0	TOTALS	

MISSA - COUNT OF 'MULTIPLE RESPONSE ERROR' RESPONSES.

## RAW DATA

CARD #	COLS	LENGTH
07	119-121	
SAS DA	ATASET ION 407	

FREQ	PERCENT	VALUE	MEANING
1641	38.1	<u> </u>	
1236	28.7	i i	
700	16.2	2	
353	8.2	3	
171	4.0	2 3 4 5 6	
86	2.0	5	
45	1.0	6	
27	0.6	7	
11	0.3	8	
13	0.3	9	
	0.2	10	
8 5 3 2	0.1	11	
3	0.1	12	
2	0.0	13	
1	0.0	14	
1	0.0	15	
1	0.0	19	
1	0.0	21	
1	0.0	25	
3	0.1	28	
1	0.0	37	
1	0.0	65	
4311	100.0	TOTALS	

MISSB - COUNT OF 'OUT OF RANGE' RESPONSES.

İ

## RAW DATA

ļ	CARD	ŧ	CO	LS	LENGTH	Γ
	07		122	-124	3	
ļ	SAS POSI			ET 408		

FREQ	PERCENT	VALUE	MEANING
2508	58.2		
598	13.9	1	
268	6.2	2	
146	3.4	3	
214	5.0	2 3 4 5	
131	3.0	5	
72	1.7	6 7	
49	1.1	7	
52	1.2	8	
40	0.9	9	
18 18	0.4	10	
18	0.4	11	
21	0.5	12 13	
15 12	0.3	13	
12	n.3	14	
10	0.2	15	
9	0.2	16	
10	0.2	17	
7	0.2	18	
6 3	0.1	19	
3 4	0.1	20 21	
4	0.1	22	
6 5 3	0.1	23	
ך ג	0.1	23	
5	0.1	27	

MISSB - COUNT OF 'OUT OF RANGE' RESPONSES.

FREQ	PERCENT	VALUE	MEANING
6 2 7 3 5 2 5 1 5 2 4	0.1 0.0 0.2	25 26	
7	0.2	26 27	
3	0.1	28	
5	0.1	29	
2	0.0	30	
5	0.1	31	
1	0.0	32	
5	0.1	33	
2	0.0	34	
	0.1 0.1	36 37	
6 3 2	0.1	38	
2	0.0	39	
ī	ŏ.ŏ	40	
5	0.1	41	
1	0.0	42	
2	0.0	43	
	0.1	44	
1	0.0	45	
4	0.1	46	
1	0.0	48 49	
3 2 2	0.1 0.0	51	
2	0.0	52	
1	0.0	52 53 55	
1	0.01	55	
2	0.0	57	
1	0.0	58 62	
1	0.0	62	
1	0.0	70	
4311	100.0	TOTALS	

MISSLOG - COUNT OF LEVEL 2 EDIT FAILURES.

# RAW DATA

CARD #	COLS	LENGTH
07	125-127	
SAS DA	ATASET ION 409	··

FREQ	PERCENT	VALUE	MEANING
592	13.7	<u>0</u>	
1202	27.9	i i	
1300	30.2	2	
657	15.2	3	
323	7.5	4	
133	3.1	5	
63	1.5	6	
22	0.5	7	
11	0.3	8	
5	0.1	9	
2	0.0	10	
1	0.0	12	
4311	100.0	TOTALS	

MISSTOT - SUM OF MISSDOT, MISSA, MISSB & MISSLOG.

## RAW DATA

CARD #	COLS	LENGTH
07	128-130	3-
SAS DA		' <u> </u>

FREQ	PERCENT	VALUE	MEANING
89	2.1	0	
253	5.9	1	
402	9.3	2	
447	10.4	3	
414	9.6	4	
319	7.4	5	
283	6.6	6	
205	4.8	7	
175	4.1	2 3 4 5 6 7 8 9	
162	3.8	9	
140	3.8 3.2	10	
118	2.7	11	
89	2.1	12 13	
96	2.2	13	
81	1.9	14	
79	1.8	15	
62	1.4	16	
63	1.5	17	
65 52	1.5	18	
52	1.2	19	
44	1.0	20	
29	0.7	21	
31	0.7	21 22	
30	0.7	23	
25	0.6	24	
	1		

MISSTOT - SUM OF MISSDOT, MISSA, MISSB & MISSLOG.

......

FREQ	PERCENT	VALUE	MEANING
21 26	0.5	25 26	
25	0.6	27	
22	0.6 0.5	28	
24	0.6	29	
18	0.4	30	
21 27	0.5	31 32	
18	0.4	33	
14	0.3	34	
6	0.1	35	
8	0.2	36	
14		37 38	
12 14	0.3 0.1 0.2 0.3 0.3 0.3 0.3	30 39	
13	0.3	4Ó	
10	0.2	41	
15	0.3	42	
10	0.2	43	
9 6	0.2 0.3 0.2 0.2 0.2 0.2	44 45	
10	0.2	46	
10 3	0.1	47	
4	0.1	48	
6	0.1	49	
4	0.1	50	
6 6	0.1 0.1	51 52	
6	0.1	52 53	
6 7	0.1 0.2 0.1	54	
4	0.1	55	
3 8	0.1	56	
8	0.2	57 58	
4	0.1	58 59	
1	ŏ.o	60	
4	0.1	61	
	I		

(CONTINUED)

# MISSTOT - SUM OF MISSDOT, MISSA, MISSB & MISSLOG.

FREQ	PERCENT	VALUE	MEANING
2 2 2 7	0.0	62 63 64	
2	0.0	64	
	0.2	65	
4 2 7	0.1	66 67	
27	0.0 0.2	68	
1	0.0	68 69	
1	0.0 0.1 0.2	70	
5	0.1	71	
9	0.2	72 73	
5 9 2 4	0.1	74	
1	0.0	76 78	
3	0.1	78	
1	0.0 0.1	79 80	
4 3 2 1	0.1	81	
2	0.0	81 82 83	
1	0.0	83	
2	0.0	84	
2 2 4 3	0.0 0.1	85 86	
3	0.1	87	
	0.0	88	
4	0.1	89	
2	0.0 0.0	90 91	
i	0.0	92	
1	0.0	92 93 95	
1	0.0	95	
1	0.0 0.0	96 97	
2	0.0	97 98	
	0.0	99	
2 2 1 2	0.0	100 101	
2	0.0	101	

MISSTOT - SUM OF MISSDOT, MISSA, MISSB & MISSLOG.

FREQ	PERCENT	VALUE	MEANING
3123221223121121211122231111233	$\begin{array}{c} 0.1\\ 0.0\\ 0.0\\ 0.1\\ 0.0\\ 0.0\\ 0.0\\ 0.0\\$	102 103 104 105 109 112 113 114 115 117 118 120 123 124 125 126 127 128 129 130 131 132 133 134 138 139 140 141 142	
3 4311	0.1	143 TOTALS	

COMP - COMPONENT SIGNED UP FOR.

CARD #	COLS	LENGTH		
08	012-013	2		
I	I	اا		
SAS DATASET				
FUSIT				

FREQ	PERCENT	VALUE	MEANING
323 1693 2295	42.5 57.5	G 2 3	NO MATCH ON MEPRS/REQUEST ARMY RESERVE ARMY NATIONAL GUARD
4311	100.0	TOTALS	

PRMILSER - PRIOR MILITARY SERVICE.

## RAW DATA

100 Sec. 10

and thereined the

1	CARD	COLS	LENGTH
	08	014-015	2
	SAS I Posit	ATASET ION 412	''

FREQ	PERCENT	VALUE	MEANING
323	· · ·	G	NO MATCH ON MEPRS/REQUEST
408	10.2	1	PRIOR MILITARY SERVICE
3580	89.8	2	NO PRIOR MILITARY SERVICE
4311	100.0	TOTALS	

SEX - SEX AS REPORTED ON MEPRS/REQUEST.

## RAW DATA

CARD #	COLS	LENGTH
- 08	016-017	2
SAS DA POSITI	ATASET ION 413	· /

FREQ	PERCENT	VALUE	MEANING
323 3556 432	89.2 10.8	G 1 2	NO MATCH ON MEPRS/REQUEST MALE FEMALE
4311	100.0	TOTALS	

4 - 423

 $\{y_i\}_{i=1}^{n-1}$ 

POPGRP - POPULATION GROUP.

22.64.22

Ľ.

CARD #	COLS	LENGTH	
08	018-019	2	
T SAS DA		·	
POSITION 414			

FREQ	PERCENT	VALUE	MEANING
1841	46.2		MISSING ON MEPRS/REQUEST
323 1510	37.9	G	NO MATCH UN MEPRS/REQUEST WHITE (NOT HISPANIC)
469		2	BLACK (NOT HISPANIC)
87	2.2	3	HISPANIC
81	2.0	4	OTHER
4311	100.0	TOTALS	

MARST - MARITAL STATUS.

r "X

CARD #	COLS	LENGTH
08	020-021	2
·		·/
SAS DA		ļ

FREQ	PERCENT	VALUE	MEANING
1862 323 2004 101 1 19 1 4311	46.7 50.3 2.5 0.0 0.5 0.0	G 1 2 3 4 8 TOTALS	MISSING ON MEPRS/REQUEST NO MATCH ON MEPRS/REQUEST SINGLE MARRIED SEPARATED DIVORCED ANNULLED

EDLEV - EDUCATION CERTIFICATION.

CARD #	COLS	LENGTH
	022-023	2
SAS DA		' <u></u> '

FREQ	PERCENT	VALUE	MEANING
323 518 10 134 1911 1335 16 35 29	13.0 0.3 3.4 47.9 33.5 0.4 0.9 0.7	G 0 1 2 3 4 5 7 9	NO MATCH ON MEPRS/REQUEST LESS THAN HIGH SCHOOL DIPLOMA CERTIFICATE OF COMPLETION OR ATTENDANCE GED IN HIGH SCHOOL HSDG COLLEGE EQUIVALENCY ASSOCIATE (AA) BA/BS OR HIGHER
4311	100.0	TOTALS	·····

AGEATACC - AGE AT TIME OF ACCESSION.

CARD	#	COLS	LENGTH
- 08	!	024-026	3
SAS	D	TASET	· · ·

POSITION	

FREQ	PERCENT	VALUE	MEANING
	0.1		MISSING ON MEPRS/REQUEST
323		Ġ	NO MATCH ON MEPRS/REQUEST
23	0.6	16	
1832	45.9	17	
964	24.2	18	
440	11.0	19	
213	5.3	20	
138	3.5	21	
98	2.5	22	
67	1.7	23	
51	1.3	24	
35	0.9	25	
30	0.8	26	
20	0.5	27	
17	0.4	28	
.7	0.2	29	
13	0.3	30	
10	0.3	31	
11	0.3	32	
9	0.2	33	
5	0.1	34	
1	0.0	35	
		TOTALO	· <u> </u>
4311	100.0	TOTALS	

## BN - BATTALION.

**Elistente** 

#### RAW DATA

CARD #	COLS	LENGTH
08	027-028	2
SAS DA	ATASET ION 418	

FREQ	PERCENT	VALUE	MEANING
2339	54.3		MISSING ON MEPRS/REQUEST
323	7.5	~	NO MATCH ON MEPRS/REQUEST
24	0.6	1A	ALBANY
24	0.6	1 B	BALTIMORE
48	1.1	ič	BOSTON
35	0.8	1 D	CONCORD
60	1.4	1Ĕ	HARRISBURG
26	0.6	1Ē	NEW HAVEN
21	0.5	iĠ	LONG ISLAND
28	0.6	İĂ	NEWBURGH NY
21	0.5	11	FT MONMOUTH NJ
55	1.3	1 K	PHILADELPHIA
50	1.2	11	PITTSBURGH
56	1.3	1 N	SYRACUSE
22	0.5	3A	ATLANTA
27	0.6	3 B	BECKLEY
6	0.1	3C	I CHARLOTTE
11	0.3	3 D	COLUMBIA
24	0.6	3E	JACKSONVILLE
14	0.3	3F	LOUISVILLE
7	0.2	3G	MIAMI
35	0.8	3H	MONTGOMERY
13	0.3	31	NASHVILLE
6	0.1	3J	RALEIGH
18	0.4	3K	RICHMOND
			l
			(CONTINUED)

# BN - BATTALION.

FREQ	PERCENT	VALUE	MEANING
8	0.2	3L	SAN JUAN
6 24	0.1	4A 4C	ALBUQUERQUE
20	0.5	4C 4D	DALLAS DENVER
16	0.4	4D 4E	HOUSTON
25	0.6	4F	JACKSON
30	0.7	4G	KANSAS CITY
35	0.8	4H	LITTLE ROCK
35	0.8	41	NEW ORLEANS
23	0.5	4Ĵ	OKLAHOMA CITY
14	0.3	4K	SAN ANTONIO
48	1.1	5A	CHICAGO
30	0.7	5B	CINCINNATI
28	0.6	5C	CLEVELAND
26	0.6	5D	COLUMBUS
36	0.8	5E	DES MOINES
35	0.8	5F	DETROIT
30	0.7	5H	INDIANAPOLIS
49	1.1	5I	LANSING
51	1.2	5J	MILWAUKEE
61	1.4	5K	MINNEAPOLIS
29	0.7	5L	OMAHA
16	0.4	5M	PEORIA
39	0.9	5N	ST LOUIS San Francisco
67 11	1.6 0.3	6A 6E	HONOLULU
60	1.4	6F	LOS ANGELES
14	0.3	6G	PHOENIX
14	0.3	6H	PORTLAND
29	0.7	6I	SACRAMENTO
49	1.1	őĴ	SALT LAKE CITY
29	0.7	6K	SANTA ANA
31	0.7	6L	SEATTLE
4311	100.0	TOTALS	

RIPGM - RESERVE INCENTIVE PROGRAM AS REPORTED ON MEPRS/REQUEST (USAR ONLY).

CARD #	COLS	LENGTH
08	029	1
SAS D		

FREQ	PERCENT	VALUE	MEANING
2239 323 466 740	51.9 7.5 10.8 17.2	A B	MISSING ON MEPRS/REQUEST NO MATCH ON MEPRS/REQUEST SELECTED RESERVE WITH A CASH INCENTIVE SELECTED RESERVE WITH EDUCATIONAL ASSISTANCE
2 10 1 4	0.0 0.2 0.0 0.1	B D G H N	ENLISTED W/OUT INCENTIVE - WAS A PRIOR
3 458	0.1 10.6	P Q	INCENTIVE RECIPIENT ENLISTED W/OUT INCENTIVE - WAS NOT A PRIOR INCENTIVE RECIPIENT
1 8 49 1	0.0 0.2 1.1 0.0	T Y 0 7	
6 4311	0.1	8 TOTALS	

## ETYPE - ENLISTMENT TYPE.

# RAW DATA

CARD #	COLS	LENGTH
08	030-031	2
SAS DA		 

FREQ	PERCENT	VALUE	MEANING
107 323 121 2171 38 213 1300 7 4 10 10 10 6	2.7 3.0 54.4 1.0 5.3 32.6 0.2 0.1 0.3 0.3 0.3 0.2 0.0	G 0 1 3 6 7 8 9 11 12 13 14	MISSING ON MEPRS/REQUEST NO MATCH ON MEPRS/REQUEST MISSING NON-PRIOR SERVICE IN SERVICE SPLIT 1 SPLIT 2 PRIOR SERVICE REQUIRING TRAINING PRIOR SERVICE REQUIRING NO TRAINING TRANSFER FROM READY RESERVE TRANSFER FROM NATIONAL GUARD ROTC ENLISIMENT ROTC TRANSFER
4311	100.0	TOTALS	

MCAT - MENTAL CATEGORY (ENLISTMENT RECORD).

## RAW DATA

CARD 1	COLS	LENGTH
08	032-033	2
SAS I POSIT	ATASET ION 421	·

FREQ	PERCENT	VALUE	MEANING
4 323 26 292 1515 801 1191 151	0.1 0.2 0.7 7.3 38.0 20.1 29.9 3.8	G 1 2 3 4 5 6 7	MISSING ON MEPRS/REQUEST NO MATCH ON MEPRS/REQUEST 4C,5 4B 4A 3B 3A 2 1
4311	100.0	TOTALS	

MCAT80 - MENTAL CATEGORY (1985 RENORMING/1980 YOUTH NORMS).

CARD #	COLS	LENGTH
08	034-035	2
SAS DA	ATASET ION 422	'' 

FREQ	PERCENT	VALUE	MEANING
4 323 15 19 496 1561 644 1018 231	0.1 0.4 0.5 12.4 39.1 16.1 25.5 5.8	.G 1 2 3 4 5 6 7	MISSING ON MEPRS/REQUEST NO MATCH ON MEPRS/REQUEST 4C,5 4B 4A 3B 3A 2 1
4311	100.0	TOTALS	

MCAT44 - MENTAL CATEGORY (WWII NORMS).

CARD #	COLS	LENGTH
08	036-037	2
SAS DA	TASET ION 423	··

FREQ	PERCENT	VALUE	MEANING
4 323 8 26 292 1515 801 1191 151	0.1 0.2 0.7 7.3 38.0 20.1 29.9 3.8	.G 1 2 3 4 5 6 7	MISSING ON MEPRS/REQUEST NO MATCH ON MEPRS/REQUEST 4C,5 4B 4A 3B 3A 2 1
4311	100.0	TOTALS	

## XSEX - CROSSING VARIABLE - GENDER.

## RAW DATA

Core of

1. 2. C. C.

CARD #	COLS	LENGTH
08	038-039	2
SAS DA		' <u></u> '

FREQ	PERCENT	VALUE	MEANING
323	7.5		
3556 432	82.5 10.0	1 2	MALE FEMALE
4311	100.0	TOTALS	

XEDLEV2 - CROSSING VARIABLE - HIGHEST EDUCATION AR/NG.

Ĺ

# RAW DATA

1	CARD 1	COLS	LENGTH
İ	08	040-041	2
י ד			··
	POSIT	DATASET ION 425	

FREQ	PERCENT	VALUE	MEANING
323 80	7.5		POST
1335	31.0 44.3	2	HSDG HSST
662	15.4	3	NHSG
4311	100.0	TOTALS	

1

XRMCAT - CROSSING VARIABLE - MENTAL CATEGORY (ENLISTMENT RECORD).

# RAW DATA

CARD #	COLS	LENGTH
08	042-043	2
SAS DA	TASET	'' T
POSITI	[ON 426	j

FREQ	PERCENT	VALUE	MEANING
335 318 1515	7.8 7.4 35.1	i 2	4 3B
801 1342 4311	18.6 31.1 100.0	3 4 TOTALS	3A 1&2 

XRMCAT80 - CROSSING VARIABLE - MENTAL CATEGORY (1985 RENORMING/1980 YOUTH NORMS).

RAW DATA				
CARD #	COLS	LENGTH		
08	044-045	2		
SAS DATASET POSITION 427				

(Bester

KANIKA LU

FREQ	PERCENT	VALUE	MEANING
342 515 1561 644 1249	7.9 11.9 36.2 14.9 29.0	1 2 3 4	4 3B 3A 1&2
4311	100.0	TOTALS	

XRMCAT44 - CROSSING VARIABLE - MENTAL CATEGORY (WWII NORMS).

# RAW DATA

CARD 1	COLS	LENGTH
08	046-047	2
	ATASET	·

POSITION 428

FREQ	PERCENT	VALUE	MEANING
335	7.8	<u> </u>	
318	7.4	1	4
1515	35.1	2	3B
801	18.6	3	3A
1342	31.1	4	182
4311	100.0	TOTALS	

XPOPGRP - CROSSING VARIABLE - ETHNIC GROUP.

# RAW DATA

CARD	ŧ	COLS	LENGTH
08	-	048-049	2
SAS	 D/	TASET	·'

POSITION 429

FREQ	PERCENT	VALUE	MEANING
2636 1147 414	61.1 26.6 9.6	 1 2	WHITE BLACK
51 63	1.2 1.5	3	HISPANIC OTHER
4311	100.0	TOTALS	

WHITE

BLACK HISPANIC OTHER

RAW DATA CARD # COLS LENGTH 050-051

SAS DATASET POSITION 430

2

1

234

FREQ | PERCENT| VALUE | MEANING

100.0 TOTALS

47.7 37.8 9.3 3.8

1.5

08

2055 1631 400

162

4311

XGPOPGRP - CROSSING VARIABLE - SELF-REPORTED ETHNIC GROUP (NG ONLY).

XMARST - CROSSING VARIABLE - MARITAL STATUS.

# RAW DATA

CARD #	COLS	LENGTH
- 08	052-053	2
SAS DA		' <u></u> '

FREQ	PERCENT	VALUE	MEANING
2185 2004 101 1 19 1	50.7 46.5 2.3 0.0 0.4 0.0	1 2 3 4 5	SINGLE MARRIED SEPARATED DIVORCED OTHER
4311	100.0	TOTALS	

4 - 442

**XREGION - CROSSING VARIABLE - REGION (RECRUITING BRIGADES).** 

# RAW DATA

		COLS	LENGTH
[— d	8	054-05	5 2
	S D	TASET	

ł	POSITIO	
i_		 

FREQ	PERCENT	VALUE	MEANING
2662 448 191	61.7 10.4 4.4	 i	NE SE
228 478 304	5.3 11.1 7.1	5456	SU SW MW WEST
4311	100.0	TOTALS	

XRURURB - CROSSING VARIABLE - RURAL/URBAN.

# RAW DATA

CARD #	COLS	LENGTH
08	056-057	2
SAS DA		··

FREQ	PERCENT	VALUE	MEANING
193 702 701	4.5 16.3 16.3	 1 2	LG_CITY MED_CITY
717 1056 942	16.5 16.6 24.5 21.9	2 3 4 5	SUBŪRB TOMN RURAL/FARM
4311	100.0	TOTALS	

XPROG - CROSSING VARIABLE - SPLIT TRAINING/SIMULTANEOUS MEMBERSHIP PROGRAM PARTICIPATION.

and a strate to be

#### RAW DATA

CARD	#	COLS	LENGTH
08	-	058-059	2
I			

SAS DATASET POSITION 434

FREQ	PERCENT	VALUE	MEANING
302 1965 1340 441 263	7.0 45.6 31.1 10.2 6.1	1 2 3 4	NEITHER ST BOTH SMP
4311	100.0	TOTALS	

XINCENT - CROSSING VARIABLE - INCENTIVES MALE 1-3B HSST/HSDG/POST (USAR ONLY).

#### RAW DATA

111 N.

CARD #	COLS	LENGTH
08	060-061	2
	ATACET	'' T

SAS DATASET POSITION 435

FREQ	PERCENT	VALUE	MEANING
3313 338 660	76.8 7.8 15.3	0 1	CASH BONUS No Cash Bonus
4311	100.0	TOTALS	

XTIMEZON - CROSSING VARIABLE - TIME ZONE (NG ONLY).

Ţ	CARD	*	CO	LS	LENGTH	ſ
	08	-	062	-063	2	
' T					··	
	SAS POSI		ATASI ION	ET 436		

FREQ	PERCENT	VALUE	MEANING
2384 841 632 183 271	55.3 19.5 14.7 4.2 6.3	1 2 3 4	EASTERN CENTRAL MOUNTAIN PACIFIC
4311	100.0	TOTALS	

0120120203

XAGEACC - CROSSING VARIABLE - AGE AT ACCESSION.

#### RAW DATA

CARD #	COLS	LENGTH
- 08	064-065	2
SAS DA		''

A ANGUGUES ISSUEDERS AND A

FREQ	PERCENT	VALUE	MEANING
328 1855 964 440 567 157	7.6 43.0 22.4 10.2 13.2 3.6	.1 2 3 4 5	
4311	100.0	TOTALS	