

.


. ].

•

MICROCOPY RESOLUTION TEST CHART NATIONAL BUREAU OF STANDARDS-1963-A MRC Technical Summary Report #2477

A COMPARISON OF SOLUTIONS OF TWO MODEL EQUATIONS FOR LONG WAVES

J. L. Bona, W. G. Pritchard, and L. R. Scott



**Mathematics Research Center** University of Wisconsin-Madison **610 Walnut Street** Madison, Wisconsin 53706

February, 1983

(Received January 7, 1983)

# 

Sponsored by

U. S. Army Research Office P. O. Box 12211 Research Triangle Park North Carolina 27709



) | IC

MAY 0 6 1983

E

ŀ-

05 06-140 83

سنسمد

### UNIVERSITY OF WISCONSIN-MADISON MATHEMATICS RESEARCH CENTER

A COMPARISON OF SOLUTIONS OF TWO MODEL EQUATIONS FOR LONG WAVES

J. L. Bona<sup>†</sup>, 1, 2, 5 W. G. Pritchard<sup>††</sup>, 1, 2, 4 and L. R. Scott<sup>†††</sup>, 1, 2, 3, 4

Technical Summary Report #2477 February, 1983

### ABSTRACT

Considered herein are the partial differential equations,

$$u_{+} + u_{y} + uu_{y} + Lu = 0,$$
 (\*)

where L denotes  $\partial_x^3$  (equation A) or  $-\partial_x^2 \partial_t$  (equation B). In (\*) u is a

real-valued function defined for all real x and for  $t \ge 0$ , and interest will be focused on solutions of (A) and (B) that correspond to the initial condition that u(x,0) is a given function. Equation (A) is the Korteweg-de Vries equation (1895) while (B) is the model studied, for example, in Benjamin, Bona and Mahony (1972). It has been argued that either (A) or (B) can be used with equal justification to model various physical phenomena.

To establish this claim an exact relation connecting solutions of (A) and (B) is derived, showing that the two models yield predictions whose difference, over significant time scales, is only of the small order that is formally neglected by either model.

Complementing the theoretical study are some numerical experiments based on (B). These experiments suggest that the aforementioned theoretical estimates are sharp, and that they are valid "2 to the time scale for which either equation formally ceases to be an accurate model of underlying physical phenomena. The experiments also indicate that (B) has the property, which is well known for (A), that certain classes of initial data evolve into a sequence of solitary waves followed by a dispersive wave train.

AMS(MOS) Subject Classification: 35020, 76B15

Dept. of Mathematics, The University of Chicago, Chicago, IL 60637, U.S.A.
 Fluid Mechanics Research Institute, University of Essex, Colchester, Essex, C04 3SQ, U.K.

ttt Dept. of Mathematics, University of Michigan, Ann Arbor, MI 48109, U.S.A.

Sponsored by:

- 1. United States Army under contract No. DAAG29-80-C-0041.
- 2. Brookhaven National Laboratory under U.S. Dept. of Energy contract EY-76-C-02-0016.
- 3. U.S. Air Force contract F49620-79-C0149.
- 4. I.C.A.S.E. (at the N.A.S.A. Langley Research Center, Hampton, VA) under contract NAS1-14101.
- 5. National Science Foundation (U.S.A.), the Science Research Council (U.K.).

'A&I ced. A COMPARISON OF SOLUTIONS OF TWO MODEL EQUATIONS FOR LONG WAVES ation J. L. Bona<sup>+,1,2,5</sup> W. G. Pritchard<sup>++,1,2,4</sup> and L. R. Scott<sup>+++,1,2,3,4</sup> Distribution/ Availability Codes Avail and/or 57 Dist Special 1. INTRODUCTION ROP. **INPEC** 

This paper is concerned with mathematical models representing the unidirectional propagation of weakly nonlinear dispersive waves. Interest will be directed toward two particular models that were originally studied in the context of surface-wave phenomena in open-channel flows. The rationale behind the derivation of these models, details of their mathematical properties and their applicability to a host of quite disparate physical systems are well documented (see, for example, the review articles of Benjamin 1974, Bona 1980, 1981, Jeffrey and Kakutani 1972, Kruskal 1975, Miura 1974, 1976, Scott, Chu and M<sup>C</sup>Laughlin 1973 and Zabusky 1981).

In attempting to describe open-channel flows the underlying principle in the derivation of these model equations is that their solutions should approximate solutions of the two-dimensional Euler equations, posed with appropriate boundary conditions at the bed of the channel and at the free surface. Within the context of procedures for generating such models it is possible that

+++ Dept. of Mathematics, University of Michigan, Ann Arbor, MI 48109, U.S.A.

Sponsored by:

- Brookhaven National Laboratory under U.S. Dept. of Energy contract EY-76-C-02-0016.
- 3. U.S. Air Force contract F49620-79-C0149.
- 4. I.C.A.S.E. (at the N.A.S.A. Langley Research Center, Hampton, VA) under contract NAS1-14101.
- 5. National Science Foundation (U.S.A.), the Science Research Council (U.K.).

Dept. of Mathematics, The University of Chicago, Chicago, IL 60637, U.S.A.
 Fluid Mechanics Research Institute, University of Essex, Colchester, Essex, C04 3SQ, U.K.

<sup>1.</sup> United States Army under contract No. DAAG29-80-C-0041.

several different equations may energe. The choice of which approximation to use will then depend on properties of one model <u>vis-a-vis</u> those of another. For long waves on the surface of water, two models have received particular attention. One is the equation of Korteweg and de Vries (1895) (equation (A) or the KdV equation hereafter) and the other is an equation first studied theoretically by Benjamin, Bona and Mahony (1972) (equation (B) hereafter). The qualitative mathematical properties of solutions of these two models have been studied in detail. This theory is rich and interesting, but appears to offer no definitive reason for preferring one or the other of these models for the task for which they were originally derived.

The purpose of the present paper is to make a quantitative comparison between the solutions to the initial-value problem for each of these models. The basic conclusion of the study is that, on a long time scale T naturally related to the underlying physical situation, the equations predict the same outcome to within their implied order of accuracy. In this case the choice of one of these models over the other to describe a physical problem is apparently immaterial, with factors of incidental convenience probably providing the main criteria in a given situation. It is worth noting that if one is only interested in the evolution over a much shorter time interval than [0,T], then a model simpler than either of the aforementioned (a factored version of the linear wave equation) will suffice. The main analysis leading to the above-stated conclusions is presented in section four. The earlier sections two and three give, respectively, a brief account of the assumptions and formal limitations inherent in the models, and some mathematical definitions and results needed for the analysis of section four.

The question of the relationship between the two model equations has been discussed in general terms by Benjamin et al. (1972), Kruskal (1975) and

-2-

Whitham (1974). Showalter (1977), working carefully through the standard formal scalings and expansions leading to models such as those considered here, derived some alternative systems and conjectured explicitly that the KdV equation and equation (B) will give similar answers on a time scale much smaller than the scale T mentioned earlier. Bona and Smith (1975), in their paper on the initial-value problem for the KdV equation, deal with exactly the issue considered herein, but give no attention to the time-scales over which their results are valid. For practical purposes, these time scales are crucially important.

In relating the solutions of the two model equations, the present work supplements the studies of Berger (1974) and Kano and Nishida (1983) in which the relation of the model equations to the Euler equation is examined. It is also complementary to the various studies comparing predictions of these model equations with the outcome of some laboratory experiments (see, for example, Bona, Pritchard and Scott 1981, Hammack 1973, Hammack and Segur 1974, and Zabusky and Galvin 1971).

In addition to the theoretical relation linking the two equations, we have also made numerical experiments designed to afford further comparison between the two models. The first set of numerical experiments relates directly to the results of section four, showing how particular solutions of the two models differ as a function of time. The second experiment appears to confirm that equation (B) shares the property with the KdV equation whereby certain classes of initial data evolve into a sequence of solitary waves followed by a dispersive tail. These results are reported in section five.

-3-

## 2. THE MODEL EQUATIONS

A model often used to describe the unidirectional propagation of irrotational, weakly nonlinear, dispersive waves on the surface of an ideal liquid in a uniform channel is the equation proposed by Korteweg and de Vries (1895),

$$n_t + n_x + \frac{3}{2} n_n + \frac{1}{6} n_{xxx} = 0.$$
 (1a)

In this equation n = n(x,t) represents the vertical displacement of the surface of the liquid from its equilibrium position, t is the time and x is the horizontal coordinate (which increases in the direction of propagation of the waves). Equation (1a) is written in dimensionless form, with the length scale taken to be the undisturbed depth h of the liquid and the time scale to be  $(h/g)^{1/2}$ ; g is the gravity constant.

It is assumed in the derivation of (1a) that the maximum amplitude  $\varepsilon$  of the waves is small and that the waves can be characterized by a horizontal scale  $\delta^{-1}$ , which is large. In particular, it is crucial that the amplitude scale and the horizontal scale of the waves are such that  $\varepsilon \delta^{-2}$  is of order one so that the nonlinear and dispersive corrections to the primary terms  $n_t$  and  $n_x$  are of comparable importance (see, for example, Meyer 1979). These considerations suggest the introduction of a new dependent variable N and new independent variables  $\xi$  and  $\tau$  such that

$$n = \varepsilon N, x = \varepsilon^{-1/2} \xi, t = \varepsilon^{-1/2} \tau, \qquad (2)$$

in which case N and its derivatives are, by assumption, all order one quantities. In these variables, equation (1a) may be rewritten as

$$N_{\tau} + N_{\xi} + \frac{3}{2} \epsilon N N_{\xi} + \frac{1}{6} \epsilon N_{\xi\xi\xi} = O(\epsilon^2),$$
 (1b)

where the order of the terms neglected in the derivation of (1) has been

### -4-

indicated explicitly on the right-hand side. It is apparent from (1b) that the nonlinear and dispersive terms,  $\frac{3}{2} \epsilon NN_{\xi}$  and  $\frac{1}{6} \epsilon N_{\xi\xi\xi}$ , respectively, constitute corrections of order  $\epsilon$  to the order one primary terms. Thus a formal calculation based on the simple equation,

$$N_{\tau} + N_{\xi} = \varepsilon,$$

suggests that, on the time scale  $\tau_1 = \varepsilon^{-1}$ , the nonlinear and dispersive terms may have had a significant influence on the structure of the waves. In the coordinates appearing in (1a),  $\tau_1$  corresponds to a time scale  $t_1 = \varepsilon^{-3/2}$ . By the same reasoning the terms neglected in the derivation of (1) could have had a cumulative effect of order one on the time scale  $\tau_2 = \varepsilon^{-2}$  (corresponding to the time scale  $t_2 = \varepsilon^{-5/2}$ ). These arguments further suggest that the equation  $N_{\tau} + N_{\xi} = 0$  would suffice to describe wave evolution on a time scale  $\tau_0 = 1$ (or  $t_0 = \varepsilon^{-1/2}$ ).

Because of the relative sizes of the terms in (1), it has been argued (see, for example, Peregrine 1966 and Benjamin et al. 1972) that the equation

$$N_{\tau} + N_{\xi} + \frac{3}{2} \epsilon N N_{\xi} - \frac{1}{6} \epsilon N_{\xi\xi\tau} = 0, \qquad (3a)$$

or equivalently,

Contractory

$$n_t + n_x + \frac{3}{2} n_n - \frac{1}{6} n_{xxt} = 0,$$
 (3b)

provides a model comparable with (1) for the physical problem in question. (It is worth remarking that the present discussion applies to situations other than surface waves on an ideal fluid. Indeed, one or the other of these equations has been derived as a model in a wide range of physical contexts. Discussions of certain applications may be found, for example, in the review articles of Jeffrey and Kakutani 1972, and Scott, Chu and M<sup>C</sup>Laughlin

-5-

1973 as well as in the text of Lamb 1980; an account of the principles underlying the frequent appearance of these model equations is given in the article by Benjamin 1974.)

In this paper we shall concentrate on the initial-value problems posed by (1) and (3) with

$$n(x,0) = n_0(x),$$
 (4)

for  $x \in \mathbf{R}$ , the real numbers. This corresponds to the presumption that the wave profile is known everywhere at some given instant of time, and that inquiry is directed to the subsequent evolution of the wave field. Of particular interest will be the comparison of solutions of the two model equations, subject to the same specification (4), over the time scales  $t_0$ ,  $t_1$  and  $t_2$ .

To illustrate the kind of results we have in mind, consider the initialvalue problems for the linear versions of (1) and (3),

$$N_{\tau} + N_{\xi} + \frac{1}{6} \varepsilon N_{\xi\xi\xi} = 0$$
 (5a)

and

$$M_{\tau} + M_{\xi} - \frac{1}{6} \epsilon M_{\xi\xi\tau} = 0,$$
 (5b)

together with the initial condition

$$N(\xi, 0) = M(\xi, 0) = F(\xi),$$
 (5c)

where F is order one. The problems (5a-5c) and (5b-5c) are easily solved by taking the Fourier transform in the  $\xi$  variable. Let n,m and f, respectively denote the Fourier transform with regard to  $\xi$  of the functions M, N, and F, the transformed independent variable being denoted by k. We see at once that,

$$n(\hat{k},\tau) = \exp(-ik[1 - \frac{\varepsilon}{6}k^2]\tau)f(k),$$

and

-6-

$$m(k,\tau) = \exp(-ik[1/(1 + \frac{\varepsilon}{6}k^2)]\tau)f(k).$$

Suppose for simplicity that f is smooth and has bounded support ( $f \equiv 0$  outside a bounded region). If the integral with respect to k of the absolute value of the difference betweem m and n is computed, as a function of  $\tau \ge 0$ , there is obtained,

$$m(\cdot,\tau) - n(\cdot,\tau) = \int_{-\infty}^{\infty} |m(k,\tau) - n(k,\tau)| dk \leq C \varepsilon^2 \tau, \quad (6)$$

valid for  $0 < \epsilon \le 1$ , say, where C is a constant depending only on f. It follows that, for  $\tau \ge 0$  and  $1 \ge \epsilon > 0$ ,

$$\sup_{-\infty < \xi < \infty} |M(\xi,\tau) - N(\xi,\tau)| = \sup_{-\infty < \xi < \infty} |\frac{1}{2\pi} \int_{-\infty}^{\infty} e^{i\xi k} [m(k,\tau) - n(k,\tau)] dk|$$
$$\leq \frac{1}{2\pi} \int_{-\infty}^{\infty} |m(k,\tau) - n(k,\tau)| dk \leq \tilde{C} \varepsilon^{2} \tau, \qquad (7)$$

where  $\tilde{C}$  denotes  $C/2\pi$ . Remember that M and N are, like F, both of order one and that the neglected order in the variables in (2) is  $\varepsilon$ . Then (7) shows explicitly at time  $\tau$  of order  $\varepsilon^{-1}$ , when dispersive effects may have significantly modified the shape of the initial wave profile, that M and N are still within  $\varepsilon$  of each other. That is, M and N are the same to the inherent accuracy of either model at time  $\tau = \varepsilon^{-1}$ .

Expressing (7) in terms of solutions of the linear versions of (1a) and (3a) the following result emerges. Let u and v be, respectively, solutions of the initial-value problems,

$$u_{t} + u_{x} + \frac{1}{6}u_{xxx} = 0$$
, and  $v_{t} + v_{x} - \frac{1}{6}v_{xxt} = 0$ ,  
 $u(x,0) = v(x,0) = \varepsilon F(\varepsilon^{1/2}x)$ ,
(8)

with

where  $0 < \varepsilon \leq 1$ . Then there is a constant C independent of  $\varepsilon$  and t such that,

$$\sup_{\mathbf{w} \leq \mathbf{x} \leq \mathbf{w}} |u(\mathbf{x}, \mathbf{t}) - v(\mathbf{x}, \mathbf{t})| \leq C \varepsilon^{7/2} \mathbf{t}, \qquad (9)$$

for all  $t \ge 0$ . The inequality in (9) ceases to be interesting when t is of order  $\varepsilon^{-5/2}$ , since both u and v are of order  $\varepsilon$  in absolute magnitude.

The principle object of the present study is to determine whether (9) holds when nonlinear effects are retained in the model equations. More precisely, suppose g is a given sufficiently smooth function decaying appropriately to zero at  $\pm \infty$ . Let  $\eta = \eta(x,t;\varepsilon)$  and  $\zeta = \zeta(x,t;\varepsilon)$  be the solutions of the initial-value problems,

$$n_t + n_x + \frac{3}{2}nn_x + \frac{1}{6}n_{xxx} = 0,$$
 (10a)

and

$$\zeta_t + \zeta_x + \frac{3}{2}\zeta\zeta_x - \frac{1}{6}\zeta_{xxt} = 0,$$
 (10b)

with

$$n(x,0) = \zeta(x,0) = \varepsilon g(\varepsilon^{1/2} x).$$
 (10c)

<u>CONJECTURE</u> There is a constant C dependent only on g such that for  $0 < \varepsilon \le 1$  and  $0 \le t \le \varepsilon^{-5/2}$ ,

$$\sup_{-\infty < \chi < \infty} \ln(\chi, t; \varepsilon) - \zeta(\chi, t; \varepsilon)| \leq C \varepsilon^{7/2} t.$$
(11)

In section four this conjecture, and similar bounds involving derivatives of n and  $\zeta$ , will be established for t in the range  $[0,\varepsilon^{-3/2}]$ . In the next section, notation and useful auxiliary results are set forth in preparation for the analysis in section four. In Section five, evidence from numerical computations will be given that the estimate is sharp and holds in the full range  $[0, \varepsilon^{-5/2}]$ .

# 3. NOTATION AND PRELIMINARY RESULTS

The standard notation  $L_p = L_p(\mathbf{R})$  will be used for the (equivalence classes of)  $p^{\text{th}}$  power integrable functions f:  $\mathbf{R} + \mathbf{R}$ , for  $1 \le p < \infty$ , with the usual modification for  $p = \infty$ . The norm of a function f in  $L_p(\mathbf{R})$  is

$$\|f\|_{L_{p}} = \{\int_{-\infty}^{\infty} |f(x)|^{p} dx\}^{1/p}.$$

For non-negative integers k,  $H^k$  is the Sobolev space of  $L_2$  functions whose first k (generalized) derivatives are also in  $L_2$ . The norm in  $H^k$  is taken to be

$$IfI_{k} = \{IfI_{L_{2}}^{2} + If_{(k)}I_{L_{2}}^{2}\}^{1/2},$$

where  $f_{(j)}$  denotes the j<sup>th</sup> derivative of f. Of course,  $H^0 = L_2$  and we shall use 11 to mean the same as 11<sub>0</sub>. By Plancherel's theorem, the norm in  $H^k$ may be expressed as follows,

$$\|f\|_{k}^{2} = \int_{-\infty}^{\infty} (1 + \xi^{2k}) |\hat{f}(\xi)|^{2} d\xi,$$

where  $\hat{f}$  again denotes the Fourier transform of f. If k is a negative integer, then  $H^k$  is defined to be the dual space of  $H^{-k}$ . The space  $H^k$  for k < 0 may be identified with the class of tempered distributions T whose Fourier transform  $\hat{T}$  is a Lebesgue measurable function for which

$$\|T\|_{k}^{2} = \int_{-\infty}^{\infty} \frac{1}{1+\varepsilon^{-2k}} \|\hat{T}(\varepsilon)\|^{2} d\varepsilon < +\infty.$$

The spaces  $H^k$  for k < 0 intervene only tangentially in our analysis. By  $H^{\infty}$  we denote  $\bigcap_{k \ge 0} H^k$ . The elements of  $H^{\infty}$  are infinitely differentiable functions, all of whose derivatives lie in L<sub>2</sub>.

-9-

If X is an arbitrary Banach space, and T > 0, the space C(0,T;X) is the collection of continuous functions u:[0,T] + X. If T = +  $\infty$ , it is required in addition that u be bounded for  $0 \le t < T$ . This collection is a Banach space with the norm

where  $I_{Y}$  denotes the norm in X.

In the analysis given in section four, the forms (1a) and (3a) of the two model equations will be used. More precisely, by rescaling n, x and t by the order one constants  $\frac{3}{2}$ ,  $(\frac{1}{6})^{1/2}$  and  $(\frac{1}{6})^{1/2}$ , respectively, we may take the model equations in the tidy forms,

$$n_{t} + n_{x} + n_{n_{x}} + n_{xxx} = 0,$$
 (12) or (A)

and

$$n_t + n_x + n_n - n_{xxt} = 0.$$
 (13) or (B)

Results pertaining to the initial-value problem for both (A) and (B) will be needed. Also intervening in our analysis is a regularized version of (A), written in moving coordinates, namely,

$$n_t + \eta n_x + \eta_{xxx} - \varepsilon n_{xxt} = 0, \qquad (14)$$

where  $\varepsilon > 0$ . (In due course the  $\varepsilon$  appearing in (14) will be identified with the amplitude parameter  $\varepsilon$  appearing in the last section.) The needed theoretical results relating to (A), (B), and (14) are presented in the following sequence of propositions. We commence with results for the KdV equation (A).

PROPOSITION 1. Let  $g \in H^m$  where  $m \ge 2$ . Then there exists a unique function u in  $C(0,\infty;H^m)$  which is a solution of (A) in  $R \times R^+$  such that  $u(\cdot,0) = g$ . Furthermore,  $\partial_t^k u \quad C(0,\infty;H^{m-3k})$  for k such that  $m - 3k \ge -1$ . The correspondence  $g \longrightarrow \partial_t^k u$  is, for each T > 0, a continuous mapping of  $H^m$  into  $C(0,T;H^{m-3k})$  for all  $k \ge 0$  such that  $m-3k \ge -1$ .

<u>Remark.</u> By 'solution' we shall always mean a solution u of the differential equation in the sense of distributions for which the initial condition is satisfied in the sense that as t + 0,  $u(\cdot, t) - g(\cdot)$  tends to zero in an appropriate function space. Of course if m > 3 in the above proposition, the solution will in fact be classical. That is, all the derivatives appearing in the equation exist classically and are continuous, and the equation is verified pointwise by u everywhere in the relevant domain.

Proposition 1 summarizes some of the theory appearing in Kato (1975, 1979), and Bona and Smith (1975). The next result collects together theorems 2,4 and 5 of Benjamin <u>et al</u>. (1972) supplemented by lemma 2 and theorem 5 of Bona and Smith (1975).

PROPOSITION 2. Let  $g H^{m}$  where  $m \ge 1$ . Then there exists a unique function u in  $C(0,\infty;H^{1})$  which is a solution of (B) in  $R \times R^{+}$  such that  $u(\cdot,0) = g$ . For each T > 0,  $u \in C(0,T;H^{m})$  and, for each k > 0,  $\partial_{t}^{k} u \in C(0,T;H^{m+1})$ . For each T > 0, the correspondence  $g \vdash u$  is a continuous mapping of  $H^{m}$  to  $C(0,T;H^{m})$  while, if k > 0, the correspondence  $g \vdash u$  is a continuous mapping of  $H^{m}$  into  $C(0,T;H^{m+1})$ .

In the above proposition, m is an integer. Results of a similar nature are available for both equations in Sobolev spaces with non-integer order

-11-

(see, for example, Kato (1975, 1979), Saut (1975), Saut and Temam (1976), and Bona and Scott (1976) for equation (A) and Benjamin and Bona (1983) for equation (B)).

Both (A) and (B) have invariant functionals associated with the solutions described in propositions 1 and 2. These will play an important role in the subsequent analysis. The simplest of these functionals corresponds to the conservation of mass. More precisely, if u is a solution of either (A) or (B) corresponding to initial data of the kinds indicated in propositions 1 and 2 (with the restriction for (A) that  $m \ge 3$ ) then the total 'mass'

$$\int_{-\infty}^{\infty} u(x,t) dx$$
(15)

does not change with time. Thus if the integral in (15) converges as an improper integral at t = 0, then it converges for all subsequent times and the value of the integral is independent of t. For (B) there are only two further invariants known, and indeed Olver (1979) has established that (B) has no invariant functionals of the form

$$\int_{-\infty}^{-} p(u, u_{\chi}, u_{\chi\chi}, \dots) dx,$$

with p a polynomial, other than those given in (15) and below in (16). (Such invariants will be referred to as polynomial invariants.)

PROPOSITION 3. Let  $g \in H^m$  where  $m \ge 1$  and let u be the solution of (B) with initial value g, as guaranteed by proposition 2. Then

$$\int_{-\infty}^{\infty} [u^{2}(x,t) + u_{x}^{2}(x,t)] dx \text{ and } \int_{-\infty}^{\infty} [u_{x}^{2}(x,t) - \frac{1}{3}u^{3}(x,t)] dx \quad (16)$$

are both independent of t.

-12-

For the KdV equation (A), an infinite sequence of polynomial invariants is known. These take the form

$$I_{k}(u) = \int_{-\infty}^{\infty} \left[u_{(k)}^{2} - c_{k}uu_{(k-1)}^{2} + Q_{k}(u,u_{x},\dots,u_{(k-2)})\right]dx$$
(17)

where  $u_{(r)} = \partial_x^r u$  and, for each  $k = 0, 1, 2, ..., Q_k$  is a polynomial of rank k+2. Here the definition of rank employed by Miura <u>et al.</u> (1968) is being used. For a monomial, let

$$\operatorname{rank}\left(u_{(0)}^{a_{0}} u_{(1)}^{a_{1}} \cdots u_{(p)}^{a_{p}}\right) = \sum_{j=0}^{p} (1 + \frac{j}{2})a_{j}.$$

The rank of a polynomial is then just the maximum of the ranks of its monomial components. In fact,  $Q_k$  is composed entirely of monomials of rank k+2. The next proposition is derived from theorem 1 and proposition 6 of Bona and Smith (1975).

PROPOSITION 4. Let  $g_{\ell} H^{m}$  where  $m \ge 2$  and let u be the solution of (A) corresponding to the initial value g. Then  $I_{0}(u), \ldots, I_{m}(u)$  are independent of time. Furthermore, the invariance of these functionals implies that for  $0 \le k \le m$ ,

$$||u_{(k)}(\cdot,t)|| \leq q_k(||g|_k), \qquad (18)$$

independently of  $t \ge 0$ , where  $q_k: \mathbf{R}^+ + \mathbf{R}^+$  may be taken to be the square root of a polynomial with non-negative coefficients which vanishes at 0.

Finally, the initial-value problem for the regularized equation (14) will occur at a crucial point in section four. For this problem we have the following result.

PROPOSITION 5. Let  $g \in H^m$  where  $m \ge 1$ . Then there is a unique function u in  $C(0,\infty;H^1)$  which is a solution of (14) in  $R \times R^+$  such that  $u(\cdot,0) = g$ . For each T > 0 and integer k in [0,m],  $\partial_t^k u \in C(0,T;H^{m-k})$  and the mapping  $g \longmapsto \partial_t^k u$  is continuous from  $H^m$  to  $C(0,T;H^{m-k})$ . Furthermore, the functionals

$$\int_{-\infty}^{\infty} [u^{2}(x,t) + \varepsilon u_{\chi}^{2}(x,t)] dx \quad \text{and} \quad \int_{-\infty}^{\infty} [u_{\chi}^{2}(x,t) - \frac{1}{3} u^{3}(x,t)] dx \quad (19)$$

are both independent of  $t \ge 0$ . If  $m \ge 3$ , there is a positive constant  $\varepsilon_0$ , dependent only on  $\|g\|_3$ , such that for  $0 \le \varepsilon \le \varepsilon_0$  and  $0 \le t \le 1$ ,

$$\int_{-\infty}^{\infty} u_{XX}^{2}(x,t) dx \leq a_{0}^{2}(\|g\|_{3}), \qquad (20)$$

where  $a_0: \mathbf{R}^+ \rightarrow \mathbf{R}^+$  is continuous, monotone increasing and  $a_0(0) = 0$ .

This proposition is a minor modification of propositions 2 and 3 in Bona and Smith (1975). Note that the two invariant functionals in (19) are, apart from the term containing an  $\varepsilon$ , the same as for KdV. It follows as in proposition 4 that the solutions u provided in proposition 5 are bounded in H<sup>1</sup>, independently of t  $\ge$  0 and  $\varepsilon$  > 0.

COROLLARY 1. Let  $g \in H^m$  where  $m \ge 1$  and let u be the solution of (14) guaranteed by proposition 5. Then, for  $1 \ge \varepsilon > 0$ ,

$$\|u(\cdot,t)\| \leq \|g\|_{1} \quad \text{and} \quad \|u_{v}(\cdot,t)\| \leq q(\|g\|_{1}) \tag{21}$$

for all  $t \ge 0$ , where q(0) = 0 and q is continuous and monotone increasing.

<u>Proof.</u> The first invariant in (19) shows that, for  $0 < \epsilon \le 1$ ,  $\|u(\cdot,t)\|^{2} \le \int_{-\infty}^{\infty} [u^{2}(x,t) + \epsilon u_{x}^{2}(x,t)] dx = \int_{-\infty}^{\infty} [g^{2}(x) + \epsilon g_{x}^{2}(x)] dx \le \|g\|_{1}^{2}.$  (22)

-14-

Similarly, it is adduced from the second invariant in (19) that,

$$\begin{aligned} u_{x}(\cdot,t)u^{2} &= ug_{x}u^{2} + \frac{1}{3}\int_{-\infty}^{\infty} u^{3}(x,t)dx - \frac{1}{3}\int_{-\infty}^{\infty} g^{3}(x)dx \\ &\leq ugu_{1}^{2} + \frac{1}{3}u(\cdot,t)u_{1}u(\cdot,t)u^{2} + \frac{1}{3}ugu^{2}ugu_{1}u(\cdot,t)u^{2} \\ &\leq ugu_{1}^{2} + \frac{1}{3}ugu_{1}^{3} + \frac{1}{3}ugu_{1}^{2}u(\cdot,t)u_{1}, \end{aligned}$$
(23)

where the elementary inequality,

$$\|v\|_{L^{\infty}}^{2} \leq \|v\|\|v_{x}\| \leq \frac{1}{2} \|v\|_{1}^{2}, \qquad (24)$$

and (22) have both been used. Adding (22) and (23), it follows that (21) holds, with, for example,

$$q(s) = \left[\frac{12}{5}s^2 + \frac{2}{5}s^3 + \frac{1}{5}s^4\right]^{1/2}.$$

# 4. ANALYTIC COMPARISON OF THE TWO MODEL EQUATIONS

Attention is now focused on the inital-value problems for the model equations (A) and (B). Let  $g_0$  be a given, physically appropriate, initial wave profile. In the scales implied in both (A) and (B),  $g_0$  must therefore be of small amplitude and large wave length, and these must be appropriately related as explained in section two. These assumptions on  $g_0$  may be made precise by introducing the positive parameter  $\varepsilon$ , which is taken as a measure of the small amplitude of the wave profile, and assuming that  $g_0$  may be represented in the form

$$g_0(x) = \epsilon g(\epsilon^{1/2} x).$$
 (25)

 $\mathbf{R} \times \mathbf{R}^{+}$ .

Here g is viewed as fixed and interest lies in the regime  $\epsilon << 1$ . Thus consideration is given to the initial-value problems

$$\eta_{t}^{\varepsilon} + \eta_{x}^{\varepsilon} + \eta_{x}^{\varepsilon} + \eta_{xxx}^{\varepsilon} = 0, \quad \text{for } (x,t) \in \mathbb{R} \times \mathbb{R}^{+}, \quad (26a)$$

 $\eta^{\varepsilon}(x,0) = \varepsilon g(\varepsilon^{1/2}x)$ , for  $x \in R$ ,

and

with

$$\zeta_t^{\varepsilon} + \zeta_x^{\varepsilon} + \zeta_x^{\varepsilon} \zeta_x^{\varepsilon} - \zeta_{xxt}^{\varepsilon} = 0, \quad \text{for } (x,t) \in$$

(26b)

with

$$\zeta^{\varepsilon}(x,0) = \varepsilon g(\varepsilon^{1/2}x)$$
, for  $x \in \mathbb{R}$ .

In what follows, we shall refer to a quantity of the form  $q(||g||_k)$ , where  $q: \mathbb{R}^+ \to \mathbb{R}^+$  is a  $\mathbb{C}^1$  function with q(0) = 0, as an <u>order-one quantity</u>. Thus an order-one quantity is a function of a Sobolev norm of g. The principle result of our investigation may now be stated.

THEOREM 1. Let g H<sup>k+5</sup> where  $k \ge 0$ . Let  $\varepsilon > 0$  and let  $n^{\varepsilon}$  and  $\zeta^{\varepsilon}$  be the unique solutions, guaranteed by propositions 1 and 2, of the initial-value problems in (26). Then there is an  $\varepsilon_0 > 0$  and order-one quantity  $M_j$  such that if  $0 < \varepsilon \le \varepsilon_0$ , then

$$\ln_{(j)}^{\varepsilon}(\cdot,t) - \zeta_{(j)}^{\varepsilon}(\cdot,t) \leq M_{j\varepsilon}^{j/2} + \frac{7}{4} (\varepsilon^{3/2}t)$$
(27)

at least for  $0 \le t \le e^{-3/2}$ , where  $0 \le j \le k$ .

<u>Remark.</u> We continue to use the symbol  $u_{(r)}$  introduced in (17) to denote the r<sup>th</sup> derivative of u with respect to the spatial variable x,  $a_x^r u$ .

# 4.1 A Comparison Over a Short Time Interval.

Before giving the proof of theorem 1, a related issue will be addressed. This somewhat simpler point is of interest in its own right, and its resolution suggests an analysis of the more complex situation reflected in theorem 1.

As explained in section two, either model equation (A) or (B) may be viewed as a small perturbation of the basic one-way propagator  $u_t + u_x = 0$ . Moreover, in the formal derivation of these models from more complete sets of equations, assumptions are made concerning the sizes of various combinations of the dependent variable and its derivatives. These assumptions play a crucial role in the derivation of the model equation, for they allow certain terms in a formal expansion to be retained while others are dropped. As already explained in section two, it is this procedure that leads ultimately to equations such as (A) and (B). Moreover, at a cruder level of approximation than that anticipated for (A) and (B), this procedure would yield exactly the factored form of the one-dimensional linear wave equation  $u_t + u_x = 0$ . It is our purpose here to establish rigorously the natural suppositions concerning the size of the dependent variable and its derivatives. It will also be shown that either model (A) or (B) may be replaced by the equation  $u_t + u_x = 0$  without loss of order of accuracy provided time scales no longer than  $e^{-1/2}$  are in question.

In view of the theorem stated above concerning the relation between the two models, it suffices to consider only one of these models at the present stage of discussion. Results established for one model will apply to the other model by virtue of theorem 1.

Consideration is therefore given to solutions of (26a) and their relationship to solutions of the inital-value problem,

$$\sigma_{t}^{\varepsilon} + \sigma_{x}^{\varepsilon} = 0, \qquad \text{for } (x,t) \in \mathbb{R} \times \mathbb{R}^{+}, \qquad (28)$$

with

$$\sigma^{\varepsilon}(x,0) = \varepsilon g(\varepsilon^{1/2}x), \quad \text{for } x \in \mathbf{R},$$

where  $0 < \varepsilon \ll 1$ . The solution of (28) is

$$\sigma^{\varepsilon}(\mathbf{x},\mathbf{t}) = \varepsilon g(\varepsilon^{1/2}(\mathbf{x} - \mathbf{t})). \qquad (29)$$

(30)

Define

and

$$w(x,t) = \varepsilon^{-1}\sigma^{\varepsilon}(\varepsilon^{-1/2}x + \varepsilon^{-3/2}t, \varepsilon^{-3/2}t).$$

 $u(x,t) = e^{-1} n^{\epsilon} (e^{-1/2} x + e^{-3/2} t, e^{-3/2} t)$ 

Then u and w satisfy the intial-value problems,

$$u_{t} + uu_{x} + u_{xxx} = 0$$

$$, \quad \text{for } (x,t) \in \mathbb{R} \times \mathbb{R}^{+}, \qquad (31)$$

$$w_{t} = 0$$

and

$$u(x,0) = w(x,0) = g(x)$$
, for  $x \in \mathbb{R}$ .

-18-

Let h = u - w. Then, h is a solution of the initial-value problem,

 $h_t = -uu_x - u_{xxx}$ , for  $(x,t) \in \mathbb{R} \times \mathbb{R}^+$ ,

and

$$n(x,0) = 0, \quad \text{for } x \in \mathbf{R}.$$

If (32) is integrated over the temporal interval [0,t], there appears the formula.

$$h(x,t) = - \int_{0}^{t} [u(x,\tau)u_{x}(x,\tau) + u_{xxx}(x,\tau)]d\tau.$$

It then follows that for any non-negative integer k,

$$\ln(\cdot,t)_{k} \leq \int_{0}^{t} (\ln(\cdot,\tau)_{x}(\cdot,\tau)_{k} + \ln_{xxx}(\cdot,\tau)_{k}) d\tau.$$
 (33)

This inequality is the key to the proof of the following result.

THEOREM 2. Let  $g \in H^m$  where  $m \ge 3$ . Let  $n^{\varepsilon}$  and  $\sigma^{\varepsilon}$  be the solutions of (26a) and (28) corresponding to the initial data  $\varepsilon g(\varepsilon^{1/2}x)$ , where  $\varepsilon > 0$ . Then there are order-one constants  $C_i$  such that for  $0 < \varepsilon \le 1$  and  $0 \le t$ ,

$$\ln_{(j)}^{\varepsilon}(\cdot,t) - \sigma_{(j)}^{\varepsilon}(\cdot,t) \leq C_{j} \varepsilon^{j/2} + \frac{9}{4}t, \qquad (34)$$

for  $0 \leq j \leq m-3$ .

<u>Proof.</u> Fix  $\epsilon$  in the range (0,1] and perform the change of variables indicated in (30). Let u,w and h be as defined in (30) and just below (31). For any T > 0,  $n^{\epsilon} \epsilon C(0,T;H^{m})$ . Hence, for any T > 0,  $u \epsilon C(0,T;H^{m})$ . From (29) it is clear that  $\sigma^{\epsilon} \epsilon C(0,T;H^{m})$ , for any T > 0. Hence h  $C(0,T;H^{m})$ , for any

(32)

T > 0. Thus, provided k  $\leq$  m-3, the right-hand side of (33) is finite, and the formal calculations leading to this inequality are easily justified.

But, (33) immediately implies the estimate,

$$h(\cdot,t) = k \leq t = u u_x + u u$$

for  $0 \le t$  and  $0 \le k \le m-3$ . Elementary considerations involving the Sobolev norms then yield,

$$h(\cdot,t)_{k} \leq M_{k} t \{ u_{k}^{2} + u_{k} + u_{k}^{2} \},$$
 (35)  
C(0,t;H<sup>k+1</sup>) C(0,t;H<sup>k+3</sup>)

holding for all  $t \ge 0$  and  $0 \le k \le m-3$ , where the constants  $M_k$  depend only on k. Proposition 4, which applies equally to the KdV equation (A) and to the KdV equation (31) written in coordinates moving with speed one, allows the right-hand side of (35) to be bounded in terms of the data g as follows:

$$\frac{\left[\left(1, t\right)\right]_{k}}{= C_{k}t,} \leq M_{k} t \left[\left(1, g_{k}\right)^{2} + \left(1, g_{k+1}\right)^{2} + \left[\left(1, g_{k+1}\right)^{2} + \left(1, g_{k+3}\right)^{2}\right]^{1/2}\right] \right]$$

for  $0 \le k \le m-3$ , where the  $q_k$  are defined in (18). According to the earlier definition,  $C_k$  is an order-one quantity. It follows that

$$\|h_{(k)}(\cdot,t)\| \leq C_k t, \qquad (36)$$

for  $0 \le k \le m-3$ . It remains simply to express  $n^{\epsilon}$  and  $\sigma^{\epsilon}$  in terms of u and w, so inverting the change of variables (30). This gives

$$n^{\varepsilon}(x,t) = \varepsilon u(\varepsilon^{1/2}(x-t),\varepsilon^{3/2}t), \qquad (37)$$

and similarly for  $\sigma^{\epsilon}$  in terms of w. It then follows from (36) and (37) that, for  $0 \le k \le m-3$ ,

$$\ln_{(k)}^{\varepsilon}(\cdot,t) - \sigma_{(k)}^{\varepsilon}(\cdot,t) \leq C_{k} \epsilon^{k/2} + \frac{9}{4}t,$$

where  $C_k$  is an order-one constant. This is just what we set out to prove.

COROLLARY 2. Let  $g_n^{\varepsilon}$  and  $\sigma^{\varepsilon}$  be as in the statement of theorem 2 and suppose  $m \ge 4$ . Then, there are order-one constants  $B_k$  such that, for all  $t \ge 0$ ,

$$\sup_{\substack{n \in \\ k}} |n_{(k)}^{\varepsilon}(x,t) - \sigma_{(k)}^{\varepsilon}(x,t)| \leq B_k t \varepsilon^{(k+5)/2}$$
(38)

provided  $0 \le k \le m-4$ .

Proof. First note that if  $f \in H^1$ , then according to (24),

$$|f(x)| \leq \|f\|^{1/2} \|f'\|^{1/2},$$
 (39)

for all  $x \in \mathbf{R}$ . Apply this with  $f = n_{(k)}^{\varepsilon} - \sigma_{(k)}^{\varepsilon}$  and then use (34) to bound the resulting right-hand side.

It is instructive to consider the case k = 0 in (38). The result then reads,

$$\sup_{\mathbf{x} \in \mathbf{R}} |n^{\varepsilon}(\mathbf{x}, t) - \sigma^{\varepsilon}(\mathbf{x}, t)| \leq B_0 \varepsilon^2 (\varepsilon^{1/2} t).$$
(40)

Recall that both  $n^{\varepsilon}$  and  $\sigma^{\varepsilon}$  are of order  $\varepsilon$  in maximum magnitude, and that  $\varepsilon^2$  is the neglected order in the scaling appearing in (26a) and (28). The inequality in (40) states therefore that n and  $\sigma$  agree to the neglected order, at least over the time interval  $[0, \varepsilon^{-1/2}]$ . In other words, if interest lies in the evolution of the wave profile over a time  $t \leq \varepsilon^{-1/2}$ , then one might as well employ (28) (that is, translate the intial wave profile at speed one

without change of shape) instead of either of the more complicated models in (26). Over longer time scales, this may not be true. Indeed, examples are presented in section five showing clearly that the estimates in (34) and (38) cannot be improved in general. So nonlinear and dispersive effects are increasingly felt for times in the range  $t > e^{-1/2}$ . When t is of the order  $e^{-3/2}$ , the difference between n and  $\sigma$  is of order e, the basic size of each term separately. The models in (26) and the simple model (28) have thus diverged in their predictions by this time. This accords with the formalism explained in section two.

# 4.2. Comparison Over an Intermediate Time Interval.

We now show that solutions  $n^{\epsilon}$  of the initial-value problem (26a) scale with respect to  $\epsilon$  in the way that is expected and used in formal studies of this equation.

THEOREM 3. Let  $g \in H^m$  where  $m \ge 1$  and let  $\varepsilon > 0$ . Let  $\eta^{\varepsilon}$  be the solution of (26a) corresponding to the initial data  $\varepsilon g(\varepsilon^{1/2}x)$ . Then there are order-one constants  $D_i$  such that for all  $t \ge 0$ ,

$$\ln_{(j)}^{\varepsilon}(\cdot,t) \leq D_{j} \varepsilon^{j/2} + 3/4, \qquad (41)$$

whenever  $0 \leq j \leq m$ .

<u>Proof.</u> This is a straightforward consequence of proposition 4. First let u be defined by (30) as before. Then u satisfies the initial-value problem (31). Proposition 4 thus implies that for all  $t \ge 0$ ,

$$su_{(j)}(\cdot,t)s \leq q_{j}(sgs_{j}) = D_{j},$$
 (42)

-22-

for  $0 \le j \le m$ , as in (18). The inequality (41) now follows upon using the expression (30) for  $n^{\epsilon}$  in terms of u in (42).

COROLLARY 3. Let  $g_{,m,\epsilon}$ , and  $n^{\epsilon}$  be as in theorem 3. Then, there exist order-one constants  $F_{i}$  such that, for all  $t \ge 0$ ,

$$\sup_{\substack{\mathbf{x} \in \mathbf{R}}} |n_{(j)}^{\varepsilon}(\mathbf{x},t)| \leq F_{j} \varepsilon^{1+j/2}$$
(43)

for  $0 \leq j \leq m-1$ .

as e+0,

<u>Proof.</u> This follows immediately from (39) and (41) if we define  $F_j = (\nu_j \nu_{j+1})^{1/2}$ .

Theorem 3 and its corollary show that solutions of (A) corresponding to initial data of the form  $\epsilon g(\epsilon^{1/2}x)$  scale with respect to the parameter  $\epsilon$  just as the data does. In particular, (43) yields

$$|\eta^{\varepsilon}| = O(\varepsilon), |\eta^{\varepsilon}_{\chi}| = O(\varepsilon^{3/2}), \text{ and } |\eta^{\varepsilon}_{\chi\chi\chi}| = O(\varepsilon^{5/2}),$$
  
so that  
$$|\eta^{\varepsilon}\eta^{\varepsilon}_{\chi}| = O(\varepsilon^{5/2}), \qquad (44)$$

as  $\varepsilon+0$ . Solving equation (A) for  $n_t^\varepsilon,$  and taking account of (44), it follows that

$$|n_t^{\varepsilon}| = 0(\varepsilon^{3/2}),$$

as  $\varepsilon + 0$ . These results emphasize again that the nonlinear and dispersive terms in the KdV equation represent small corrections to the basic wave equation  $n_t + n_x = 0$ . We turn now to the more exacting and technical task of proving theorem 1. <u>Proof</u> (of theorem 1). Suppose at the outset that  $g \in H^{\infty}$ , that is, g is a C<sup> $\infty$ </sup> function all of whose derivatives lie in L<sub>2</sub>. As in (30), define

$$u(x,t) = \varepsilon^{-1} n^{\varepsilon} (\varepsilon^{-1/2} x + \varepsilon^{-3/2} t, \varepsilon^{-3/2} t),$$

$$v(x,t) = \varepsilon^{-1} z^{\varepsilon} (\varepsilon^{-1/2} x + \varepsilon^{-3/2} t, \varepsilon^{-3/2} t).$$
(45)

and

A short calculation shows that u and v satisfy the initial-value problems

$$u_{t} + uu_{x} + u_{xxx} = 0,$$

$$v_{t} + vv_{x} + v_{xxx} - \varepsilon v_{xxt} = 0,$$

$$u(x,0) = v(x,0) = g(x).$$
(46)

Let w = v - u, so that v = w + u. Then w is seen to satisfy

$$w_t + w_x + w_{xxx} - \varepsilon w_{xxt} = \varepsilon u_{xxt} - (uw)_x$$
, (47)

 $w(x,0) \equiv 0.$ 

We continue to use the notation  $f_{(j)}$  to denote  $a_x^{j}f$ .

The task to be accomplished now is the estimation of  $|| w_{(j)} ||$ , for j = 0, 1, 2, ... Because  $g \in H^{\infty}$ , both  $n^{\varepsilon}$  and  $z^{\varepsilon}$ , and hence u and v, are  $C^{\infty}$ functions of x and t all of whose derivatives are in  $L_2$  with respect to the spatial variable. This fact justifies the following computations.

Multiply (47) by  $w_{(2j)}$  and integrate the result over R and over [0,t]. After a few integrations by parts, and taking account of the fact that  $w(x,0) \equiv 0$ , the following identity is seen to hold, as in Bona and Smith (1975, eq. 7.9),

$$\int_{-\infty}^{\infty} \{w_{(j)}^{2}(x,t) + \varepsilon w_{(j+1)}^{2}(x,t)\} dx = 2 \int_{0}^{t} \int_{-\infty}^{\infty} w_{(j)} \{\varepsilon u_{t,(j+2)} - (uw + \frac{1}{2}w^{2})_{(j+1)}\} dx dr, \quad (48)$$

for j = 0, 1, 2, ... This relation will be used repeatedly.

First, for j =0, there appears, after two more integrations by parts,

$$\int_{-\infty}^{\infty} (w^{2} + \varepsilon w_{x}^{2}) dx = 2 \int_{0}^{\infty} \int_{-\infty}^{\infty} \varepsilon (w u_{xxt}) dx dt - \int_{0}^{\infty} \int_{-\infty}^{\infty} (u_{x} w^{2}) dx dt.$$
(49)

From this the following inequality is derived:

$$IWI^{2} \leq \int_{0}^{t} (2\varepsilon IWIIU_{xxt}I + IU_{x}I_{\omega}IWI^{2})d\tau,$$

where, as before, I I denotes the norm in  $L_2$  and, throughout this prov?. I I denotes the norm in  $L_{\infty}$ . By a variant of Gronwall's lemma, it follows that

$$WI \leq \varepsilon \frac{C_2}{C_1} \left( e^{C_1 t} - 1 \right) \leq \varepsilon t C_2 e^{C_1} = M_0 \varepsilon t, \qquad (50)$$

where  $C_1$  and  $C_2$  are bounds for  $\frac{1}{2} u_X u_{\infty}$  and  $u_{XXt}$  respectively and t is restricted to the range [0,1]. Using the results of proposition 4 in section three, and using the differential equation, the following estimate can be made:

$$\sup_{\substack{xxt = 1 \\ xxt}} \sup_{xxt} \sup_{xxt} \sup_{xxx} \sup_{xxx$$

As remarked in (24),

 $|f|_{\underline{n}}^2 \leq |f||f_{\chi}|$ 

-25-

hence, in the notation of (18), with the  $q_i$  referred to g of course,  $C_2$  may be defined by

$$\sup_{t>0} u_{xxt} \leq q_5 + (q_0q_1)^{1/2}q_3 + 3(q_1q_2)^{1/2}q_2 = C_2.$$
 (51)

It is even easier to estimate a value for  $C_1$ ;

$$\sup_{t>0} u_{x}u_{\infty} \leq \sup_{t>0} (u_{x}u_{xx}u)^{1/2} \leq (q_{1}q_{2})^{1/2} = C_{1}.$$
 (52)

Since both  $C_1$  and  $C_2$  are order-one quantities, so is  $M_0$ . This result is already interesting, as will appear shortly. Further bounds lead to a better overall picture, and to  $L_{\infty}$  estimates.

Integrating (48) by parts, in the case j = 1, the following relation is derived.

$$\int_{-\infty}^{\infty} (w_{X}^{2} + \varepsilon w_{XX}^{2}) dx = 2\varepsilon \int_{0}^{\infty} \int_{-\infty}^{\infty} (w_{X} u_{XXXt}) dx d\tau$$

$$- \int_{0}^{\infty} \int_{-\infty}^{\infty} (w_{X}^{3} + 3u_{X} w_{X}^{2} + 2u_{XX} w w_{X}) dx d\tau.$$
(53)

The integrand on the right-hand side of the latter equation may be bounded above by

$$2\varepsilon I u_{XXXt} I I w_{X} + I w_{X} + 3 u_{X} I_{\infty} I w_{X} I^{2} + 2 I u_{XX} I_{\infty} I w I I w_{X} I$$

$$\leq (4 I u_{X} I_{\infty} + I v_{X} I_{\infty}) I w_{X} I^{2} + \varepsilon (2 I u_{XXXt} I + 2 (I u_{XX} I I u_{XXX} I)^{1/2} M_{0} t) I w_{X} I.$$

Now using the equation satisfied by u, and the results of proposition 4, we may derive the following estimate, valid for  $0 \le t \le 1$ .

$$\sup_{\substack{0 < t < 1}} \{2 \| u_{xxxt} \| + 2(\| u_{xx} \| \| u_{xxx} \|)^{1/2} M_0 t\}$$

$$\leq \sup_{\substack{0 < t < 1}} \{2 \| a_x^3 (-u u_x - u_{xxx}) \| + 2(q_2 q_3)^{1/2} M_0 t\}$$

$$\leq 2 q_6 + 2(q_0 q_1)^{1/2} q_4 + 8(q_1 q_2)^{1/2} q_3 + 6(q_2 q_3)^{1/2} q_2 + 2(q_2 q_3)^{1/2} M_0 = C_4.$$

Since  $M_0$  is an order-one quantity,  $C_4$  is an order-one quantity. Also, using proposition 4 as before and relying on proposition 5 and its corollary for the bounding of  $v_v v_v$ , there appears

$$\sup_{\substack{0 \le t \le 1}} \{4 \| u_{x} \|_{\infty} + \| v_{x} \|_{\infty}\} \le 4(q_{1}q_{2})^{1/2} + \sup_{\substack{0 \le t \le 1}} (\| v_{x} \| \| v_{xx} \|)^{1/2}$$
$$\le 4(q_{1}q_{2})^{1/2} + ((qa_{0})(\| g \|_{H^{3}}))^{1/2} = C_{3}$$

This latter quantity is order-one also. Thus at least over the interval  $0 \le t \le 1$ , the inequality,

$$|w_{\chi}|^{2} \leq \int_{0}^{t} (C_{3}|w_{\chi}|^{2} + \varepsilon C_{4}|w_{\chi}|) d\tau,$$

is implied. It follows immediately that,

$$|W_{X}| \leq \varepsilon \frac{C_{4}}{C_{3}} (e^{C_{3}t} - 1) \leq \varepsilon t C_{4} e^{C_{3}} = \varepsilon t M_{1}, \qquad (54)$$

for  $0 \le t \le 1$ . Since  $C_3$  and  $C_4$  are order-one quantities,  $M_1$  is also an order-one quantity.

For the case of a general j, the procedure for obtaining a bound on  $W_{(j)}$  is similar to that followed above in the cases j = 0 and j = 1. Suppose inductively that for j < k, where k > 1, there have been established bounds of the form,

$$|W_{(j)}| \leq \varepsilon \frac{C_{2j}}{C_{2j-1}} \left( e^{C_{2j-1}t} - 1 \right) \leq \varepsilon t C_{2j} e^{C_{2j-1}} = \varepsilon t M_j, \quad (55)$$

for t  $\epsilon$  [0,1], where  $C_{2j-1}$  and  $C_{2j}$  are both order-one quantities. The goal now is to establish the same type of bound for j = k. To this end, consider the equation (48) in the case j = k. Using Leibnitz' rule, (48) may be written as

$$\int_{-\infty}^{\infty} (w_{(k)}^{2} + \varepsilon w_{(k+1)}^{2}) dx = 2 \int_{0}^{t} \int_{-\infty}^{\infty} \varepsilon w_{(k)}^{u} t_{,(k+2)} dx d\tau$$
$$- 2 \int_{0}^{t} \int_{-\infty}^{\infty} \sum_{j=0}^{k+1} a_{j} \{\frac{1}{2} w_{(k+1-j)}^{w}(j) + w_{(k+1-j)}^{u}(j)\}^{w}(k) dx d\tau.$$

Here the  $a_j$  are the constants that appear in Leibnitz' rule. Separating the top order derivatives and estimating the rest directly, we have

$$\int_{-\infty}^{\infty} (w_{(k)}^{2} + \varepsilon w_{(k+1)}^{2}) dx \leq 2\varepsilon \int_{0}^{t} |w_{(k)}| ||u_{t,(k+2)}| d\tau$$

$$- 2\int_{0}^{t} \int_{-\infty}^{\infty} (ww_{(k)}w_{(k+1)} + uw_{(k)}w_{(k+1)}) dx d\tau$$

$$+ \int_{0}^{t} \int_{-\infty}^{\infty} \sum_{j=1}^{k} a_{j}|w_{(k)}w_{(k+1-j)}w_{(j)}| dx d\tau$$

$$+ 2\int_{0}^{t} \int_{-\infty}^{\infty} \sum_{j=1}^{k-1} a_{j}|w_{(k)}u_{(j)}w_{(k+1-j)}| dx d\tau.$$
(56)

The induction hypothesis (55) assures us that on the time interval [0,1]  $\mathbf{W}_{(\mathbf{j})}\mathbf{I}$  and  $\mathbf{IW}_{(\mathbf{j})}\mathbf{I}_{\infty}$  are bounded by order-one constants if  $0 \le \mathbf{j} \le \mathbf{k}-1$ and  $0 \le \mathbf{i} \le \mathbf{k}-2$ . By Proposition 4,  $\mathbf{IU}_{(\mathbf{j})}\mathbf{I}_{\infty}$  and, using the differential equation,  $\mathbf{IU}_{\mathbf{t},(\mathbf{k}+2)}\mathbf{I}$  are all bounded by order-one constants, for  $0 \le \mathbf{j} \le \mathbf{k}+1$ , independently of  $\mathbf{t} \ge 0$ . Also, by proposition 5 and its corollary, for  $\mathbf{t}$  [0,1],  $\mathbf{IW}_{\mathbf{x}}\mathbf{I}_{\infty}$  and  $\mathbf{IW}_{\mathbf{x}\mathbf{x}}\mathbf{I}$  are bounded by order-one quantities. Because of (24),  $\mathbf{IW}_{\mathbf{x}}\mathbf{I}_{\infty}$  and  $\mathbf{IW}_{\infty}$  are similarly bounded. The second integral on the right-hand side of (56) is equal to

$$\int_{0}^{t} \int_{-\infty}^{\infty} (w_{x} + u_{x}) w_{(k)}^{2} dx d\tau \leq C \int_{0}^{t} |w_{(k)}|^{2} d\tau,$$

where, provided  $0 \le t \le 1$ , C may be inferred to be an order-one quantity. The third and fourth integrals on the right side of (56) are both estimated similarly:

valid for  $0 \le t \le 1$  at least. The constants appearing in this inequality are order-one. The same estimate holds for the fourth term on the right side of (56). Hence in sum, for  $0 \le t \le 1$ ,

$$\int_{-\infty}^{\infty} (w_{(k)}^2 + \varepsilon w_{(k+1)}^2) dx \leq C_{2k-1} \int_{0}^{t} |w_{(k)}|^2 d\tau + \varepsilon C_{2k} \int_{0}^{t} |w_{(k)}| d\tau,$$

where  $C_{2k-1}$  and  $C_{2k}$  are order-one quantities. The result (55) for j = k now follows and the inductive step is completed.

It is worth noting that the constants  $C_{2k-1}$  and  $C_{2k}$  depend only on  $\|g_{(j)}\|$  for  $0 \le j \le k+5$ . In fact, this consideration is dominated by the term  $u_{t,(k+2)}$ , appearing on the right-hand side of (55) which, by use of the differential equation and proposition 4, is bounded in terms of  $q_0, \ldots, q_{k+5}$ , and so in terms of  $\|g\|, \ldots, \|g_{(k+5)}\|$ .

This last remark, coupled with the continuous-dependence results in propositions 1 and 2, allows the weakening of our initial assumption that g H<sup> $\infty$ </sup>. By approximating g H<sup>k+5</sup> by a sequence  $\{g_n\}_{n=1}^{\infty} \subset H^{\infty}$ , we may conclude that

$$|W_{(j)}| \leq \varepsilon t M_{j}, \qquad (57)$$

for  $0 \le t \le 1$  and  $0 \le j \le k$ , where w = u - v and u and v satisfy (46) with initial data g.

Now it is only necessary to translate the result (57), a relation concerning u and v, into a result relating  $n^{\epsilon}$  and  $\zeta^{\epsilon}$ . This simply involves inverting the transformation involved in (45). It appears immediately that,

$$n^{\varepsilon}(x,t) = \varepsilon u(\varepsilon^{1/2}(x-t),\varepsilon^{3/2}t), \qquad (58)$$

and similarly for  $\zeta^{\varepsilon}$  and v.

Thus, supposing now that g  $H^{k+5}$  and that  $j \leq k$ , we deduce that

$$\begin{aligned} & \ln_{(j)}^{\varepsilon}(\cdot,t) - \zeta_{(j)}^{\varepsilon}(\cdot,t) \|^{2} \\ &= \int_{-\infty}^{\infty} \{\varepsilon^{j/2} + 1[u_{(j)}(\varepsilon^{1/2}(x-t),\varepsilon^{3/2}t) - v_{(j)}(\varepsilon^{1/2}(x-t),\varepsilon^{3/2}t)]\}^{2} dx \\ &= \varepsilon^{j+2} \int_{-\infty}^{\infty} \{u_{(j)}(z,\varepsilon^{3/2}t) - v_{(j)}(z,\varepsilon^{3/2}t)\}^{2} \varepsilon^{-1/2} dz \\ &= \varepsilon^{j+3/2} \|w_{(j)}(\cdot,\varepsilon^{3/2}t)\|^{2} \leq \varepsilon^{j+7/2} M_{j}^{2}(\varepsilon^{3/2}t)^{2}, \end{aligned}$$

and this is valid as long as  $0 \le \varepsilon^{3/2} t \le 1$ . Hence if  $0 \le t \le \varepsilon^{-3/2}$ ,

$$In_{(j)}^{\varepsilon}(\cdot,t) - \zeta_{(j)}^{\varepsilon}(\cdot,t)I \leq \varepsilon^{j/2} + \frac{7}{4}M_{j}(\varepsilon^{3/2}t), \qquad (59)$$

where  $M_i$  is an order-one quantity. This finishes the proof of the theorem.

COROLLARY 4. Assume the hypotheses and notation of theorem 1. Then there is an  $\varepsilon_0 > 0$  and order-one constants N<sub>j</sub> such that for  $0 < \varepsilon \leq \varepsilon_0$  and for  $0 \leq t \leq \varepsilon^{-3/2}$ ,

$$\sup_{\substack{x \in \mathbb{R}}} |n_{(j)}^{\epsilon}(x,t) - \zeta_{(j)}^{\epsilon}(x,t)| \leq N_{j} \varepsilon^{2+j/2}(\varepsilon^{3/2}t), \quad (60)$$

for  $0 \le j \le k-1$ .

<u>Proof.</u> This follows instantly from (27) and the inequality (24) if N<sub>j</sub> is defined to be  $(M_jM_{j+1})^{1/2}$ .

COROLLARY 5. Let  $g \in H^{k+5}$ , where  $k \ge 0$ . Let  $\varepsilon > 0$  and let  $\varsigma^{\varepsilon}$  be the solution of (26b) corresponding to the initial data  $\varepsilon g(\varepsilon^{1/2}x)$ . Let  $\sigma^{\varepsilon}$  be the solution of (28) corresponding to the same initial data. Then, there is an  $\varepsilon_0 > 0$  and order-one constants  $E_j$ ,  $0 \le j \le k$ , such that for  $0 < \varepsilon \le \varepsilon_0$  and  $0 \le t \le \varepsilon^{-3/2}$ ,

$$\|\boldsymbol{\zeta}^{\boldsymbol{\varepsilon}}_{(j)}(\boldsymbol{\cdot},t) - \boldsymbol{\sigma}^{\boldsymbol{\varepsilon}}_{(j)}(\boldsymbol{\cdot},t)\| \leq E_{j} t \boldsymbol{\varepsilon}^{j/2} + 9/4, \qquad (61)$$

for  $0 \leq j \leq k$ , and, if  $k \geq 1$ ,

$$\sup_{\substack{x \in \mathbb{R} \\ x \in \mathbb{R}}} |\zeta_{(j)}^{\varepsilon}(x,t)| - \sigma_{(j)}^{\varepsilon}(x,t)| \leq E_j t \varepsilon^{(j+5)/2}, \quad (62)$$

for  $0 \leq j \leq k-1$ .

COROLLARY 6. Assume the hypotheses and notation of theorem 1. Then there is an  $\varepsilon_0 > 0$  and order-one constants  $F_j$ ,  $0 \le j \le k$ , such that for  $0 \le \varepsilon \le \varepsilon_0$  and  $0 \le t \le \varepsilon^{-3/2}$ ,

$$|\varsigma_{(j)}^{\varepsilon}(\cdot,t)| \leq F_{j}\varepsilon^{j/2} + 3/4, \qquad (63)$$

for  $0 \leq j \leq k$ , and if  $k \geq 1$ ,

$$\sup_{\substack{|\varsigma_{(j)}^{\varepsilon}(\cdot,t)| \leq F_{j}\varepsilon^{j/2} + 1 \\ x \in \mathbb{R}}} |\varsigma_{(j)}(\cdot,t)| \leq F_{j}\varepsilon^{j/2} + 1.$$
(64)

<u>Remark.</u> Corollaries 5 and 6, which are concerned with the model equation (13), are immediate consequences of theorems 2 and 3, and their corollaries, once theorem 1 is established. For example, to obtain (63), proceed as follows. For  $\varepsilon \leq \varepsilon_0$ , we have from (41) and (27),

$$\begin{aligned} \|z_{(j)}^{\varepsilon}(\cdot,t)\| &\leq \|z_{(j)}^{\varepsilon}(\cdot,t) - n_{(j)}^{\varepsilon}(\cdot,t)\| + \|n_{(j)}^{\varepsilon}(\cdot,t)\| \\ &\leq M_{j}\varepsilon^{j/2} + \frac{7}{4}(\varepsilon^{3/2}t) + D_{j}\varepsilon^{j/2} + \frac{3}{4}, \end{aligned}$$

at least for  $0 \le t \le \varepsilon^{-3/2}$ . Take  $E_j = D_j + M_j$ , which is an order-one quantity since  $D_j$  and  $M_j$  both have this property. The result then follows.

Corollaries 5 and 6 can be improved somewhat in the sense that weaker hypotheses concerning g suffice for the stated conclusions. The conclusions themselves cannot be strengthened significantly, as is shown in the next section. However, all the results of these corollaries, as well as the main theorems, remain valid for temporal intervals of the form  $0 \le t \le T\epsilon^{-3/2}$ , where  $T \ge 1$  is fixed, but arbitrary, though the resulting order-one constants appearing in the stated conclusions are then dependent on T.

An interesting case in corollary 4 is j = 0, when (60) yields the estimate

$$\sup_{\mathbf{x} \in \mathbf{R}} |\eta^{\varepsilon}(\mathbf{x}, t) - \zeta^{\varepsilon}(\mathbf{x}, t)| \leq N_0 \varepsilon^{7/2} t, \qquad (65)$$

holding for  $0 \le t \le e^{-3/2}$ . Inequaltiy (65) is exactly that obtained in (9) when comparing solutions of the two linearized model equations. Note in particular that at  $t = t_1 = e^{-3/2}$ ,

 $\sup_{\substack{x \in \mathbb{R}}} |\eta^{\varepsilon}(x,t_{1}) - \zeta^{\varepsilon}(x,t_{1})| \leq N_{0}\varepsilon^{2},$ 

showing explicitly that the two solutions are the same to the formal order of accuracy  $\varepsilon^2$  achieved by either model. Recall from section two that  $t_1$  is the temporal scale over which it is expected that significant modifications of the wave profile will occur, due to the accumulation of nonlinear and dispersive effects.

Whilst  $t_1$  is indeed a long time scale for the present considerations, it is nevertheless expected that the estimates (27) and (60) will continue to hold for t in the range  $[e^{-3/2}, e^{-5/2}]$ . So far this kind of result has proved elusive to analytical methods for the nonlinear case. Such results are easily established if the nonlinear terms in the two model equations are neglected, as in the sample calculation in section two. Numerically obtained evidence supports the validity of the estimates (27) and (60) on the longer time scale  $t_2 = e^{-5/2}$ . This and some other results are presented in the next section.

-33-

5. F JRTHER COMPARISONS OF THE MODEL EQUATIONS

Additional amplification and interpretation of the theory developed in section four is provided here. This is accomplished principally by way of some specific examples. In the present discussion, we retain the notation and scaling appropriate to (26) in section four. In particular,  $\epsilon$  continues to be used as the measure of the small amplitude of the initial wave profiles. According to the presentation in section two,  $\epsilon^{-1/2}$  is therefore assumed to be a measure of the length scale characterizing these profiles.

It is worth reiterating that  $e^{-3/2}$  is the smallest time scale over which the nonlinear and dispersive terms in either model equation, written in the forms (26), act effectively to alter the shape of the initial wave profile. On time scales significantly smaller than  $e^{-3/2}$ , theorem 2 and its corollary show that the dominant effect experienced by the initial profile with the passage of time is induced by the top-order portion,  $\sigma_t + \sigma_x = 0$ , of the equations, and is therefore simply translational. As pointed out in (65), solutions of the two model equations corresponding to the same initial data, as in (26), differ by order at most  $\epsilon^2$  over the entire temporal interval  $[0,\varepsilon^{-3/2}]$ . For the models written in the form (26), both  $n^{\varepsilon}$  and  $z^{\varepsilon}$  are quantities of order  $\epsilon$ . Thus their difference is seen to be a factor of  $\epsilon$ smaller than the functions themselves. This is exactly the formal order that the terms, neglected in the derivation of these equations, would be expected to contribute over this time scale. Put another way, both  $n^{\varepsilon}$  and  $z^{\varepsilon}$  have formal resolution of order  $\varepsilon$  over the time interval  $[0,\varepsilon^{-3/2}]$ . Hence our results show unambiguously that on this time scale the solutions of the two equations are the same to the formal order of approximation afforded by either equation.

-34-

Two issues arise naturally upon further consideration of theorems 1,2, and 3. First, the sharpness of the results deserves consideration. Second, it seems probable that the estimates expressed in (27) and (60) are valid on the longer time scale  $t_2 = e^{-5/2}$ , as asserted in our conjecture at the end of section two. For the linearized model equations it may be readily demonstrated that (27) and (60) are sharply valid for t in the range  $[0,e^{-5/2}]$ . Moreover, as pointed out in section two, formal arguments indicate that (27) and (60) are sharply valid for t in  $[0,e^{-5/2}]$  for the nonlinear problem as well. Both of these issues are addressed below, though neither has been conclusively resolved.

To fix ideas in the present context, let us agree to call an inequality of the general form,

 $|\theta_{(j)}^{\varepsilon}| \leq c_{j\varepsilon}^{r},$ 

where  $C_{j}$  is an order-one constant, <u>sharp</u> if there is another order-one constant  $\widetilde{C}_{i}$  such that

 $\tilde{c}_{j}\epsilon^{r} \leq 10^{\epsilon}_{(j)}1$ .

Here  $\theta^{\epsilon}$  is a solution, or difference of two solutions, of equations (28) or (30), r is some fixed real number and  $\mathbf{I}$  denotes some norm, not necessarily that of  $L_2$ .

One way to test the sharpness of the results obtained thus far is by resort to examples. A particularly simple class of examples is obtained by choosing the initial data  $\epsilon g(\epsilon^{1/2}x)$  to be a small-amplitude solitary-wave solution of (26a), namely

$$g(x) = 3 \operatorname{sech}^{2}(\frac{1}{2}x).$$
 (66)

This function is an element of  $H^{\infty}$ , so it certainly satisfies the hypotheses in theorems 1, 2, and 3 for any value of k or m. For  $\varepsilon > 0$  given, the exact solution of (26a) for this choice of g is

$$S_{\varepsilon}(x,t) = 3\varepsilon \operatorname{sech}^{2}\left(\frac{\varepsilon^{1/2}}{2}\left[x - (1 + \varepsilon)t\right]\right).$$
(67)

For this special similarity solution, it is obvious that the norms appearing in theorems 3 and corollary 3 do not vary with t. Hence, for all  $j \ge 0$ ,

$$I \partial_{x}^{j} S_{\varepsilon}(\cdot, t) I = I \partial_{x}^{j} [\varepsilon g(\varepsilon^{1/2} \cdot)] I = d_{j} \varepsilon^{j/2} + 3/4$$

where  $d_j$  is a positive constant determined by g. Similarly, for all  $j \ge 0$ ,

$$\sup_{x \in \mathbb{R}} |\partial_{x}^{j} S_{\varepsilon}(x,t)| = \sup_{x \in \mathbb{R}} |\partial_{x}^{j} [\varepsilon g(\varepsilon^{1/2} x)]| = f_{j} \varepsilon^{j/2} + 1$$

where again the  $f_j$  are positive constants determined by g. These simple calculations show that, in general, the bounds obtained in (41) and (43) cannot be improved. We have not proved a theorem of genericity, that all, or, more likely, nearly all sufficiently smooth choices of g result in solutions that sharply step (41) and (43).

The examples in (67) may also be used to show that, in general, theorem 2 and corollary 2 are sharp. For the exact solution of (28) subject to the initial condition  $\epsilon g(\epsilon^{1/2}x)$  is,

$$\sigma^{\varepsilon}(\mathbf{x},\mathbf{t}) = 3\varepsilon \operatorname{sech}^{2}(\frac{\varepsilon^{1/2}}{2} [\mathbf{x} - \mathbf{t}]).$$
 (68)

The functions in (67) and (68) are identical except that they propagate at slightly different speeds. Because of this, they draw apart and the norm of their difference grows. A straightforward calculation shows that (34) and (38) are sharply verified in this particular instance. Thus both

theorem 2 and corollary 2 are sharp in general. Again, a generic result along these lines has eluded us.

Finally, we try our example (67) in the context of the initial-value problems for (A) and (B) posed in (26). There is not available a closed-form solution of (26b) corresponding to the initial data  $\varepsilon g(\varepsilon^{1/2}x)$ , with g as given in (66). Consequently, we have had to rely upon a numerical integration of (26b). The numerical scheme used for these experiments has been described in Bona, Pritchard and Scott (1980). It results essentially from discretizing an integal equation that is equivalent to (26b). The resulting scheme is quite efficient, and has been proved to be unconditionally stable and fourthorder accurate in both the spatial and temporal mesh size. Extensive convergence tests for this scheme have been carried out using the solitarywave,

$$s_{C}(x,t) = 3C \operatorname{sech}^{2}(\frac{1}{2}(\frac{C}{1+C})^{1/2}[x - (C + 1)t]).$$
 (69)

For any C > 0, this is an exact solution of (26b), and the convergence, or lack thereof, of a numerical scheme may be conveniently tested on it.

In tables one and two, we show the errors arising when our scheme was used to integrate (26b) (in the variables appurtenant to (10b)) with the initial condition

$$h(x) = 2C \operatorname{sech}^2([\frac{3C}{2(1+C)}]^{1/2}x).$$

The errors plotted are with regard to the discrete  $L_2$  norm of the difference between the exact solution

$$U(x,t) = 2C \operatorname{sech}^{2} \left[ \left[ \frac{3C}{2(1+C)} \right]^{1/2} \left[ x - (C+1)t \right] \right], \quad (70)$$

-37-

and that predicted by our scheme. If  $u_{ij}$  is the value given by the numerical scheme at the point ( $i \Delta x, j \Delta t$ ), where  $\Delta x$  and  $\Delta t$  are, respectively, the spatial and temporal mesh size, then the error at the j<sup>th</sup> time step is defined to be

$$E_{j} = \{\sum_{i} [u_{ij} - U(i\Delta x, j\Delta t)]^{2} \Delta x\}^{1/2},$$
 (71)

and the relative error at the j<sup>th</sup> time step is taken to be

$$e_{j} = \frac{E_{j}}{\{\sum_{i} U(i\Delta x, j\Delta t)^{2} \Delta x\}^{1/2}}$$
(72)

It is the relative errors that are tabulated. (Note that the summation in the above formulas must be truncated. Because of the rapid spatial decay of the solution in question, such a truncation can be made without sensibly affecting the approximation to the L<sub>2</sub> norm. In all cases, spatially-truncated values of  $u_{ij}/2C$  were less than  $10^{-8}$  in our computations.) Preliminary experiments had shown that the choice  $\Delta x \simeq \Delta t$  gave the best results (in the sense of accuracy achieved for the work expended) and for these computations we have taken  $\Delta x = \Delta t = \Delta$ , say.

## Table 1. The relative error $e_j$ induced in integrating a solitary wave (70) of amplitude 2C = 1.0

 $(\Delta x = \Delta t = \Delta;$  an entry in a row labelled 'ratio' is the ratio of the numbers above and below that entry.)

Δ	Time	0.640	9.600	30.720	72.320	120.320
0.16		0.147E-3	0.688E-3	0.249E-2	0.141E-1	0.400E-1
ratio		15.7	17.2	28.4	31.3	31.3
0.08		0.937E-5	0.400E-4	0.876E-4	0.451E-3	0.128E-2
ratio		15.9	16.7	26.5	32.2	32.4
0.04		0.588E-6	0.240E-5	0.330E-5	0.140E-4	0.395E-4
ratio		15.7	16.1	21.4	24.4	28.8
0.02		0.374E-7	0.149E-6	0.154E-6	0.574E-6	0.137E-5

## Table 2. The relative error $e_j$ induced in integrating a solitary wave (70) of amplitude 2C = 0.1

Δ	Time	0.640	9.600	30.720	72.320	120.320
0.32		0.227E-3	0.334E-2	0.108E-1	0.256E-1	0.429E-1
ratio		16.0	15.7	15.8	15.7	15.7
0.16		0.142E-4	0.213E-3	0.685E-3	0.163E-2	0.274E-2
ratio		16.0	15.9	15.9	15.8	15.9
0.08		0.890E-6	0.134E-4	0.430E-4	0.103E-3	0.172E-3
ratio		16.0	16.0	16.0	16.1	15.9
0.04		0.557E-7	0.837E-6	0.269E-5	0.641E-5	0.108E-4

 $(\Delta x = \Delta t = \Delta;$  an entry in a row labelled 'ratio' is the ratio of the number above and below that entry.)

Having determined the sort of accuracy inherent in the numerical scheme, we then introduced the initial data  $\epsilon g(\epsilon^{1/2}x)$ , where  $g(x) = 2 \operatorname{sech}^2([\frac{3}{2}]^{1/2}x)$ (corresponding to (66), except for the equation in the form (10a)). Equation (10b) was integrated numerically, with the just-mentioned form of initial data, for a range of values of  $\epsilon$ . At time t, the difference between the numerically computed solution of (10b) and the exact solution of (10a) was formed. Let  $M_{\epsilon}(t)$  denote the maximum value of this difference, and consider the function  $\log(M_{\epsilon}(t))$ . Because of the estimate (65), it is expected that

 $\log(M_{\epsilon}(t)) \cong \text{constant} + \frac{7}{2} \log \epsilon + \log t.$ 

Attention is fixed on the particular times,  $t_0 = e^{-1/2}$ ,  $t_1 = e^{-3/2}$ ,  $t_2 = e^{-5/2}$ , and  $t_3 = e^{-7/2}$  considered earlier. For these times, we expect,

 $\log(M_{\varepsilon}(t_j)) \cong \text{constant} + (\frac{7}{2} - \frac{1}{2} - j)\log \varepsilon = \text{constant} + (3 - j)\log \varepsilon.$ 

An idea of how well this relation is obeyed may therefore be obtained by

plotting log  $\mathbb{N}_{\epsilon}(t_j)$  versus log  $\epsilon$  for various small values of  $\epsilon$ . This is shown in figure 1. The general pattern of the results appears to confirm that (65) is sharply valid over the entire temporal range  $[0, \epsilon^{-5/2}]$ , at least for this particular example. In table 3, the results plotted in figure 1 are tabulated, along with the numerical values of the slopes determined therefrom. Table 3. Comparison of solutions of (10a) and (10b) with initial data a solitary-wave solution of (10a) with amplitude 2t .

Ì

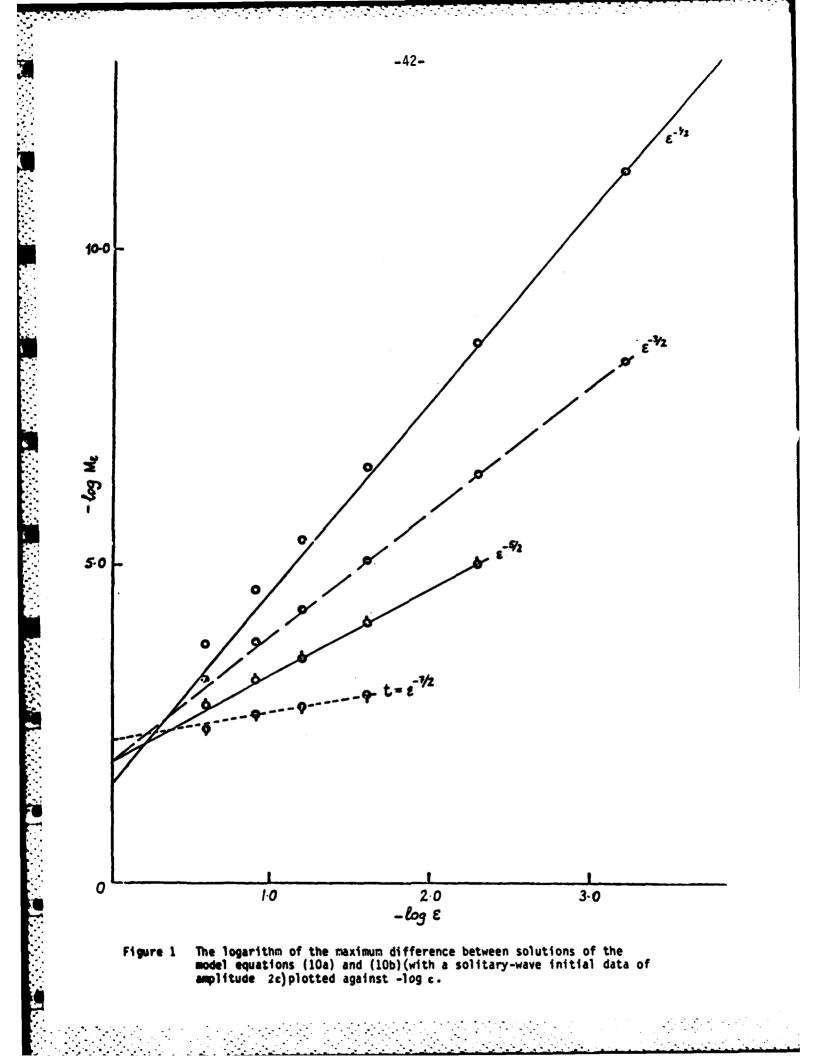
÷ i

فالانتخاب والمكاف

â

(Here  $M_c(t)$  represents the maximum difference at time t between the two solutions, corresponding to the solitary-wave initial data with amplitude 2c .)

			-1/2	a = -3/2		α = -5/2	5/2	<u> </u>	~~~~~~~~~~~~~~~~~~~~~~~~~~~~~~~~~~~~~~~
<b>u</b>	log c	l Jog M <sub>E</sub> (c <sup>a</sup> )	$\log M_{e}(e^{\alpha}) \frac{\Delta \log M_{e}(e^{\alpha})}{\Delta \log e}$	$\log M_{\varepsilon}(\varepsilon^{\alpha}) \xrightarrow{\Delta \log M_{\varepsilon}(\varepsilon^{\alpha})}$	<b>_</b>	l log M <sub>E</sub> (e <sup>a</sup> )	Δ log M <sub>E</sub> (ε <sup>d</sup> ) Δ log ε	l log M <sub>E</sub> (e <sup>a</sup> )	Δ log M <sub>ε</sub> (ε <sup>d</sup> ) Δ log ε
0.02	-3.9120	-13.2583	10-0 -1						
0.04	-3.2189	-11.1939	(c/c.7)	-8.208					
			(2.935)		(1.948)				
0.1	-2.3026	-8.5043		-6.424		-5.020			
			(2.867)		(1.928)		(1.343)		
0.2	-1.6094	-6.5144		-5.086		-4.088		-2.96	
			(2.794)		(1.975)	·	(585.1)		(0.42)
E.0	-1.2040	-5.3829		-4.286		-3.528		-2.39	
·			(2.729)		(1.774)		(1.208)		(0.45)
••	-0.9163	-4.5970		-3.775		-3.180		-2.66	
			(2.676)		(1.762)		(1.244)		(0.71)
0.55	-0.5978	-3.7447		-3.214		-2.784		-2.43	
ESTIM	ESTIMATE (65)	4	(3.0)		(3.0)		(1:0)		(0.0)



<u>Remark.</u> A direct comparison of (A) and (B) could also be made by posing as initial data a small-amplitude solitary-wave solution of (B). One could then attempt to use the inverse-scattering theory to infer properties of the resulting solution of the KdV equation (A). We have investigated this possibility and have found the fruits of our labour to be suggestive, but not conclusive. For the expert, it is worth adding that we were not able to gain sufficient control of the dispersive tail to effect the needed estimates.

A final and more delicate way in which these two model equations were compared is now described.

It is an interesting fact that certain classes of solutions of the KdV equation (A) have a rather simple structure for large values of t. Basically, the asymptotic form of these solutions comprises a widely-spaced sequence of independently propagating solitary waves followed by a small-amplitude dispersive tail. This behaviour was first noted numerically, and was then established analytically by use of the so-called inverse-scattering theory for KdV (see, for example, Miura 1974, 1976).

It is natural to inquire whether or not the same property holds for equation (B). A related property of the KdV equation, whereby solitary waves recover their exact form upon emerging from an interaction, appears to be false for (B) (see Bona <u>et al.</u> 1980 and the references included therein). This latter result does not preclude the possibility that solutions of (B) exhibit the aforementioned asymptotic form. The issue seems to be beyond the reach of the analytical tools currently at our disposal. Consequently, it has been investigated using the numerical integration procedure for (B) discussed earlier.

-43-

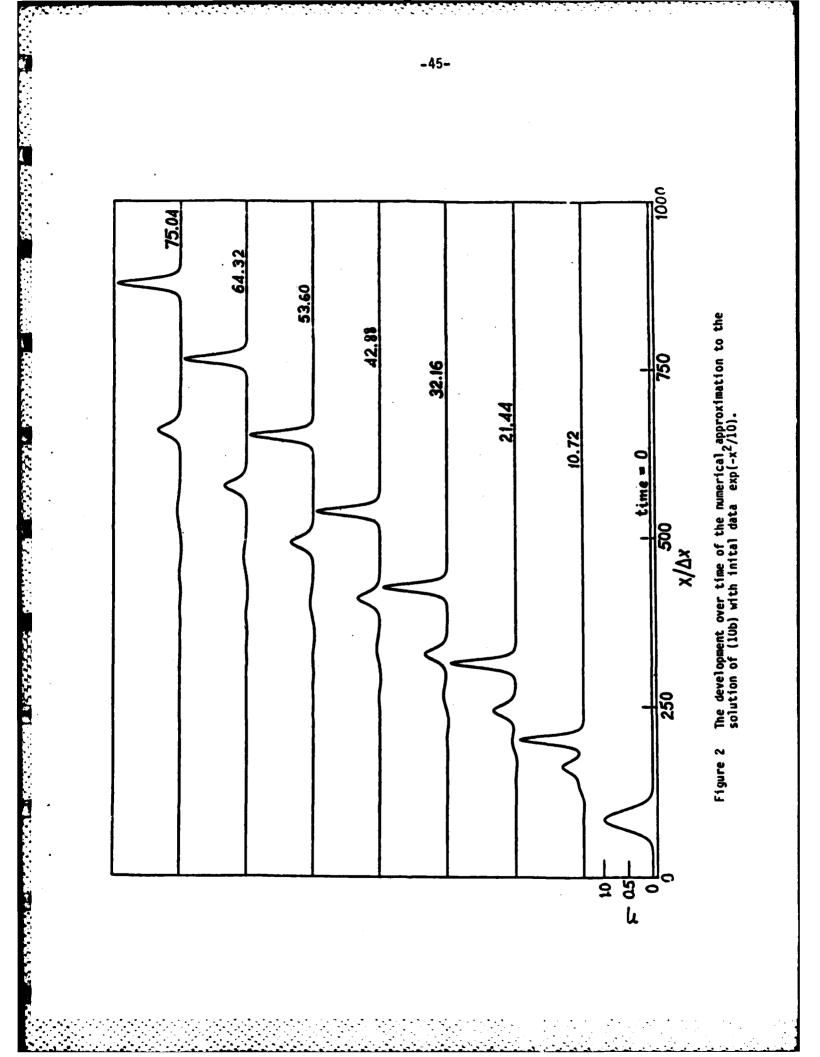
We present here an example of the sort of outcome observed in a number of numerical experiments. In this example, the initial data was taken to be

$$\zeta(x,0) = \exp(-x^2/10).$$
 (73)

The calculations were performed with  $\Delta x = \Delta t = 0.16$ , and a check was made by comparing with the same integration where  $\Delta x = \Delta t = 0.08$ . The procedure appeared to have converged, for all practical considerations. As always, the calculations were run on a finite spatial grid which was chosen to be large enough that values of  $\zeta$  truncated by this limitation did not exceed  $10^{-8}$ . A feature of our numerical procedure was a peak-finding subroutine which, at each discrete time step, located local maxima in the bulk of the solution and compared the wave profile near such a peak with a solitary-wave solution of (10b) having the corresponding amplitude and positioned so that its peak coincided with the local maximum in question. (This routine ignored peaks of amplitude less than 0.01.) The routine also computed the local speed of the wave based on the movement of its crest. The result of our calculation is pictured in figure 2, which is now described in some detail. All differences between the computed profile and various solitary-wave solutions of (10b) are relative discrete L<sub>2</sub>-norms, as defined in (72).

- 1) The initial profile differed from a solitary wave of the same amplitude by 0.963.
- 2) Two peaks were visible by time 6.4, one of amplitude 1.307 and another of amplitude 0.4442.
- 3) By time 16.0, three peaks had resolved themselves, with respective amplitudes 1.358, 0.4633 and 0.0883.
- 4) By time 35.2, four peaks were discernible with amplitudes 1.357, 0.4738, 0.07206, and 0.01072.
- 5) A fifth peak had emerged by time 105.6. The amplitudes of the peaks at this time were 1.351, 0.4748, 0.0595, 0.0161, 0.0101.

-44-



Now the finer structure of the evolution of the various peaks is described. In the ensuing discussion the terms 'speed error' and 'shape error' are used respectively to mean the difference in speed and shape between the computed waveform and a solitary wave (70) having the same amplitude 2C as that of the computed wave.

<u>Peak no.1</u>. The first peak grew steadily in amplitude to a maximum value of 1.358 at about t = 13. Thereafter its amplitude decreased very slowly to a value of 1.348 at t = 144. This latter decrease is believed to result from numerical errors; such slow attrition was consistent with our integration of solitary-wave solutions of (10b).

At t = 12.8, when the wave had virtually reached its ultimate height, its speed of propagation was 1.679, which differed by 0.3E-2 from that of a solitary-wave solution of (10b) with the same amplitude. The difference between the profile near this first crest and a solitary wave of the same height was .067. At t = 32.0, the speed differed from that of the 'appropriate'' solitary wave by only 0.35E-3 and the error in shape was 0.89E-3. At t = 48.0 and 144.0 the speed error was .35E-3 and .34E-3, respectively, and the shape error was .89E-3 and .89E-3, respectively.

<u>Peak no. 2</u>. This crest emerged fairly quickly, beginning its independent existence with an amplitude of 0.4480, and growing steadily in amplitude to a maximum of 0.4748 at about time 55. It held this latter value thenceforth. At t = 9.6, the speed of this wave as determined by the movement of the peak was 1.208, which is 0.015 slower than a solitary wave of its amplitude. The difference in shape was 2.476.

Both the error in speed and shape decreased rapidly as this peak became more isolated. At t = 16.0 and 32.0 the speed errors were .36E-2 and .96E-3, respectively, and the shape errors were .72 and .072, respectively.

-46-

When the amplitude had stabilized, at about t = 55, the speed error was .42E-3 whilst the shape error was .68E-2. At t = 144.0, the speed difference was .37E-3 and the shape difference .14E-2.

<u>Peak no. 3.</u> This peak first emerged at time about 16 with an amplitude of 0.08828. Its speed at this time was 0.9477 and it differed markedly from a solitary wave (shape error 5.73). The amplitude decreased monotonically taking the values 0.07339, 0.06458, 0.06038 and 0.05695 at t = 32.0, 64.0, 96.0 and 144.0, respectively.

The speed of the crest increased monotonically, surpassing 1 by t = 28.8. At this time its speed differed from that of a solitary wave by 0.0345 and the shape difference was 4.13. These two measures continued their devolopment as follows.

At t = 48.0 the speed error was 0.165E-1 and shape error was 4.51

64.0		0.117E-1		4.66
96.0	**	0.708E-2	98	0.50
128.0	16	0.483E-2	н	0.46
144.0		0.417E-2	88	0.44

<u>Peak no. 4.</u>. This peak first emerged at  $t \equiv 35$  with an amplitude of 0.01072. Its initial speed and shape were quite different from those of the appropriate solitary wave; the relevant errors were 0.1129 and 43.8, respectively. The amplitude of the crest initially increased to a value of 0.01421 at t = 51.2, to 0.01540 at t = 64.0 and reached a maximum of 0.01615 at t = 96.0. The amplitude thereupon decreased slowly, taking values 0.01586 at t = 128.0 and 0.01560 at t = 144.0.

The speed of this crest increased with time, taking a value of 0.9091 at t = 51.2, a value of 0.9221 at t = 64.0, and a value of 0.9417 at t = 96.0.

-47-

For t in excess of 96.0 the speed of the crest continued to increase, even though the amplitude was now decreasing, taking the values 0.9527 and 0.9564 at t = 128.0 and 144.0, respectively. At t = 144.0, this wavelet differed in shape from that of a solitary wave by 2.96.

<u>Peak no. 5.</u> This peak first emerged near t = 105.6 with an amplitude of 0.01008. It seemed to have grown from zero. Its amplitude then increased with time to a value of 0.01097 at t = 144.0.

The initial speed of the crest was 0.9135 at t = 108.8. This rose steadily to the value 0.9291 at t = 144.0.

As the reader will easily discern from the foregoing description, it would be optimistic to claim that the full picture of the evolution of the initial data (73) under the action of (10b) is captured by our numerical calculations. Fully realizing the need for some caution here, we nevertheless feel the following summary is an accurate description of what really happens to this initial data.

It appears that three solitary waves have emerged from this initial profile, though the third solitary wave still had considerable evolution to undergo before it could reasonably be said to have established its asymptotic form. The fourth and fifth waves were surely part of a 'dispersive tail'. They showed no signs of settling down to a uniform amplitude. More importantly their speeds were significantly less than 1. By consulting the formula (70), one determines that a solitary-wave solution of (10b) propagates with a speed exceeding 1. Moreover, the other details of these last two waves fit within the general structure observed for dispersive tails arising in the integration of (10b) (see Bona et al. 1980).

If one takes the view that this, and other like calculations, do point to (10b) having the property that certain initial profiles resolve themselves

-48-

into a sequence of solitary waves and a dispersive tail, then a host of questions present themselves. These questions will not be addressed here. But it is worth pointing out that if indeed our surmise is correct, then solutions of the two model equations corresponding to physically relevant initial data may agree qualitatively over indefinitely large time scales. This would be the case, for example, if by the time  $t_2 = e^{-3/2}$ , both solutions had already sorted themselves into more or less independently propagating sol:tary waves. For then, by theorem 1, these solitary waves must correspond to each other in number and be very close in amplitude. The further evolution of these solutions will then be quite simple; an observer far downstream would report of both, seeing like sequences of solitary waves trailed by a small-amplitude dispersing disturbance.

## ACKNOWLEDGEMENT

Professor Jerry L. Bona is grateful for the hospitality of the Fluid Mechanics Research Institute, University of Essex, during his stay there.

-49-

## REFERENCES

- Benjamin, T.B. 1974 Lectures on nonlinear wave motion. In <u>Lectures in</u> <u>Applied Mathematics</u>, Vol. 15 (ed. A. Newell), p.3. Providence, Rhode Island: Amer. Math. Soc.
- Benjamin, T. B., Bona, J. L., and Mahony, J. J. 1972 Model equations for long waves in nonlinear dispersive systems. <u>Phil. Trans. R. Soc.</u> <u>London A</u> 272, 47.
- 3. Benjamin, T. B., and Bona, J. L. (1983) A class of nonlinear evolutionary equations with globally well-behaved solutions (to appear).
- Berger, N. 1974 Estimates for the derivatives of the velocity and pressure in shallow water flow and approximate shallow water equations. <u>S.I.A.M. J. Appl. Math.</u> 27, 256.
- Bona, J. L. 1980 Solitary waves and other phenomena associated with model equations for long waves. In <u>Transactions in Fluid Mechanics</u> vol. 10 (ed. W. Fiszdon, R. Herczynski and M. Bratos), p.77. Warszawa: Panstwowe Wydawnictwo Naukowe.
- 6. Bona, J. L. 1981 On solitary waves and their role in the evolution of long waves. In <u>Applications of Nonlinear Analysis in the Physical</u> <u>Sciences</u> (ed. H. Amann, N. Bazley and K. Kirchgässner), Ch. IX, p. 183. London: Pitman.
- Bona, J. L., Pritchard, W. G. and Scott, L. R. 1980 Solitary-wave interaction. Phys. Fluids 23 (3), 438.
- Bona, J. L., Pritchard, W. G. and Scott, L. R. 1981 An evaluation of a model equation for water waves. <u>Phil. Trans. R. Soc. Lond. A</u> 302, 457.

-50-

9. Bona, J. L. and Scott, L. R. 1976 Solutions of the Korteweg-de Vries equation in fractional order Sobolev spaces. Duke Math. J. 43, 87.

- 10. Bona, J. L. and Smith, R. 1975 The initial-value problem for the Korteweg-de Vries equation. Phil. Trans. R. Soc. Lond. A **278**, 555.
- 11. Hammack, J. L. 1973 A note on tsunamis: their generation and propagation in an ocean of uniform depth. J. Fluid Mech. 60, 769.
- Hammack, J. L. and Segur, H. 1974 The Korteweg-de Vries equation and water waves. Part 2. Comparison with experiments. <u>J. Fluid Mech.</u>
   65, 289.
- Jeffrey, A. and Kakutani, T. 1972 Weak nonlinear dispersive waves: a discussion centred around the Korteweg-de Vries equation. S.I.A.M. Rev. 14, 582.
- 14.Kano, T. and Nishida, T. 1983 Sur l'équation de Korteweg-de Vries. Une théorie mathématique. (to appear)
- 15. Kato, T. 1975 Quasi-linear equations of evolution, with applications in partial differential equations. In <u>Lecture Notes in Mathematics</u> no. 448, p. 25. Berlin: Springer-Verlag.
- 16. Kato, T. 1979 On the Korteweg-de Vries equation. <u>Manuscripta Math.</u> 28, 89.
- 17. Korteweg, D. J. and de Vries, G. 1895 On the change of form of long waves advancing in a rectangular channel, and on a new type of long stationary waves. Phil. Mag. 39, 422.

18. Kruskal, M. 1975 Nonlinear wave equations, theory and applications. In Lecture Notes in Physics, New York: Springer-Verlag.

19. Lamb, G. L. 1980, <u>Elements of soliton theory</u>. New York: John Wiley & Sons.

Meyer, R.E. 1979 Note on the long wave equations. <u>Bull. Cal. Math. Soc.</u>
 71, 121.

Miura, R. M. 1974 The Korteweg-de Vries equation: a model for nonlinear dispersive waves. In <u>Nonlinear Waves</u> (ed. S. Leibovich and R. Seebass), Ch. VIII, p. 212. Ithaca: Cornell University Press.
 Miura, R. M. 1976 The Korteweg-de Vries equation: a survey of results.

S.I.A.M. Rev. 18, 412.

- 23. Miura, R. M., Gardner, C. S. and Kruskal, M. D. 1968 Existence of conservation laws and constants of motion. J. Math. Phys. 9, 1204.
- 24. Olver, P. J. 1979 Euler operators and conservation laws of the BBM equation. Math. Proc. Camb. Phil. Soc. 85, 143.
- 25. Peregrine, D. H. 1966 Calculation of the development of an undular bore. J. Fluid Mech. 25, 321.
- 26. Saut, J.-C. 1975 Applications de l'interpolation non linéaire à des problèmes d'évolution non linéaires. <u>J. Math. Pures Appl.</u> 54, 27.
- 27. Saut, J.-C. and Temam, R. 1976 Remarks on the Korteweg-de Vries equation. Israel J. Math. 24, 78.
- 28. Scott, A. C., Chu, F. Y. F. and M<sup>C</sup>Laughlin, D. W. 1973 The soliton: a new concept in applied science. <u>Proc. I.E.E.E.</u> 61, no. 10, 1443.
- Showalter, R. 1977 Well-posed problems for some nonlinear dispersive waves. <u>J. Math. Pures Appl.</u> 56, 123.

30. Whitham, G. B. 1974 Linear and nonlinear waves. New York: John Wiley and Sons.

- 31. Zabusky, N. J. 1981, Computational Synergetics and Mathematical Innovation. J. Comp. Phys. 43, 195.
- 32. Zabusky, N. J. and Galvin, C. J. 1971 Shallow-water waves, the Kortewegde Vries equation and solitons. J. Fluid Mech. 47, 811.

-52-

REPORT DOCUMENTA	TION PAGE	READ INSTRUCTIONS BEFORE COMPLETING FORM
. REPORT NUMBER		0. 3. RECIPIENT'S CATALOG NUMBER
2477	A/18 07	6
. TITLE (and Subtitie)		5. TYPE OF REPORT & PERIOD COVERED
		Summary Report - no specific
A COMPARISON OF SOLUTIONS OF	TWO MODEL	reporting period
EQUATIONS FOR LONG WAVES		6. PERFORMING ORG. REPORT NUMBER
. AUTHOR()		S. CONTRACT OR GRANT NUMBER(+)
		EY-76-C-02-0016, NAS1-14101
J. L. Bona, W. G. Pritchard,	and L. R. SCOTT	DAAG29-80-C-0041
		F49620-79-C0149
PERFORMING ORGANIZATION NAME AND AL		10. PROGRAM ELEMENT, PROJECT, TASK AREA & WORK UNIT NUMBERS
Mathematics Research Center,	Wisconsin	Work Unit Number 1-
610 Walnut Street	wisconsin	Applied Analysis
Madison, Wisconsin 53706		12. REPORT DATE
U.S. Army Research Office		February 1983
P.O. Box 12211		13. NUMBER OF PAGES
Research Triangle Park, North	Carolina 27709	52
4. MONITORING AGENCY NAME & ADDRESS(II	different from Controlling Office,	15. SECURITY CLASS. (of this report)
		UNCLASSIFIED
		154. DECLASSIFICATION/DOWNGRADING SCHEDULE
		SCHEDULE
6. DISTRIBUTION STATEMENT (of the Report) Approved for public release; di		
· · · · · · · · · · · ·		
Approved for public release; di		
Approved for public release; di 7. DISTRIBUTION STATEMENT (of the obstract 8. SUPPLEMENTARY NOTES 9. KEY WORDS (Continue on reverse side if nece	entered in Block 30, il different entered in discrete the second s	trom Report)
Approved for public release; di 7. DISTRIBUTION STATEMENT (of the obstract 8. SUPPLEMENTARY NOTES 9. KEY WORDS (Continue on reverse elde if nece Korteweg-de Vries equation; su	entered in Block 30, if different every and identify by block numb urface waves; nonlin	trom Report)
Approved for public release; di 7. DISTRIBUTION STATEMENT (of the ebetract 8. SUPPLEMENTARY NOTES 9. KEY WORDS (Continue on reverse elde if nece Korteweg-de Vries equation; su mathematical models; numerical	entered in Block 30, if different every and identify by block numb urface waves; nonlin l computations.	rom Report) */ ear, dispersive waves;
Approved for public release; di 7. DISTRIBUTION STATEMENT (of the ebstract 8. SUPPLEMENTARY NOTES 9. KEY WORDS (Continue on reverse side if neces Korteweg-de Vries equation; sumathematical models; numerical 0. AESTRACT (Continue on reverse side if neces Considered herein are th	entered in Block 20, 11 different every and identify by block numb urface waves; nonlin l computations.	<pre>trom Report)  r/ ear, dispersive waves;  r/ ial equations,</pre>
Approved for public release; di 7. DISTRIBUTION STATEMENT (of the obstract 8. SUPPLEMENTARY NOTES 9. KEY WORDS (Continue on reverse elde il nece Korteweg-de Vries equation; su mathematical models; numerical 0. ABSTRACT (Continue on reverse elde il nece Considered herein are th	entered in Block 30, 11 different every and identify by block numb urface waves; nonlin l computations.	<pre>hom Report) hom Report hom Report) hom Report hom Report) hom Report hom Rep</pre>
Approved for public release; di 7. DISTRIBUTION STATEMENT (of the ebstract 8. SUPPLEMENTARY NOTES 9. KEY WORDS (Continue on reverse side if neces Korteweg-de Vries equation; sumathematical models; numerical 0. ABSTRACT (Continue on reverse side if neces Considered herein are th	entered in Block 20, if different every and identify by block numb urface waves; nonlin l computations. Heaty and identify by block number he partial different $u_t + u_x + uu_x + Lu =$ tion A) or $-\partial_x^2 \partial_t$ (	<pre>hom Report) hom Report) ear, dispersive waves; e) ial equations, e 0, (*) equation B). In (*) u is a</pre>

Ŷ

Ċ

R

20. Abstract (cont.)

will be focused on solutions of (A) and (B) that correspond to the initial condition that u(x,0) is a given function. Equation (A) is the Korteweg-de Vries equation (1895) while (B) is the model studied, for example, in Benjamin, Bona and Mahony (1972). It has been argued that either (A) or (B) can be used with equal justification to model various physical phenomena.

To establish this claim an exact relation connecting solutions of (A) and (B) is derived, showing that the two models yield predictions whose difference, over significant time scales, is only of the small order that is formally neglected by either model.

Complementing the theoretical study are some numerical experiments based on (B). These experiments suggest that the aforementioned theoretical estimates are sharp, and that they are valid up to the time scale for which either equation formally ceases to be an accurate model of underlying physical phenomena. The experiments also indicate that (B) has the property, which is well known for (A), that certain classes of initial data evolve into a sequence of solitary waves followed by a dispersive wave train.

