REPORT NO. DOT-TSC-FAA-71-21

A CALLER AND A CALL

2

~

のりまたいいわ ちゃのという いい

÷

÷,

4 **KEYBOARD AND MESSAGE EVALUATION** FOR COCKPIT INPUT DATA LINK

E. H. HILBORN TRANSPORTATION SYSTEMS CENTER 55 BROADWAY CAMBRIDGE, MA. 02142

U.S. International Transportation Exposition

Dulles International Airport Washington, U.C.


May 27-June 4, 1972



NOVEMBER 1971 TECHNICAL REPORT

availability is Unlimited. Document may be Released To the National Technical Information Service, Springfield, Virginia 22151, for Sale to the Public.

Prepared for: DEPARTMENT OF TRANSPORTATION FEDERAL AVIATION ADMINISTRATION WATHERSE DE 70990



1. Report No. 2. Government A DOT-TSC-FAA-71-21	ccession No. 3. Recipient's Catalop Ho.
4. Title and Subtitle KEYBOARD AND MESSAGE EVALU	ATION FOR 5. Report Data November 1971
COCKPIT INPUT TO DATA LINK	C. Performing Organization Code
7. Author(s) Edwin H. Hilborn	8. Performing Organization Report No.
9. Performing Organization Name and iddress Department of Transportati	10. Work Unit No. R-2149
Transportation Systems Cen 55 Broadway Cambridge, MA. 02142	ter 11. Contract or Grant No. FA16
	13. Type of Report and Period Covered
12. Sponsoring Agency Name and Address Department of Transportati	on Technical Report FY-1971
Federal Aviation Administr	
Washington, D.C. 20590	14. Sponsoring Agency Code
for implementation of the m Digital Data Link for Air T of information transfer req vocabulary of less than 200 messages for all routine AT figurations suitable for on alphanumeric outputs were s selection layout based upon first two letters of the ph Tests with experimental sub time was no longer and keyi good as that achieved with ARINC. A second order mnemoni- letters of the words of mes- for reducing the number of	raffic Control. An analysis uirements indicated that a words could yield meaningful C transactions. Keyboard con- e-handed operation to yield tudied and a ten-key character sequential keying of the onetic alphabet was developed. jects indicated that training ng roficiency at least as the larger keyset suggested by c coding scheme based upon key sages was proposed as a means
generate such messages.	
17. Key Words	18. Distribution Statement
1 Device Victoria	

キレイト

ł

í

.

1

* *

;

•Data Link •Air Traffic Cont •Message Coding.	rol	Availability is Ur To the National 1 Springfield, Virgi	nlimited. Document Fechnical Information nia 22151, for Sale	t may be Rolease on Service, to the Public.	
19. Security Classif. (of this report)	20. Security Clas	sif. (of this page)	21. No. of Pogez	22. Price	
Unclassified	Uncla	assified	38 41	\$3.00	

TABLE OF CONTENTS

The second second second

.

Page

COCKPIT INPUT AND DISPLAY DEVICES FOR DATA LINK	1
INTRODUCTION	1
INTERIM SYSTEM CONCEPTS AND DEVICES	
Information Entry	4
Method of Transmission	
Information Outputs	
MESSAGE TRANSACTION ANALYSIS	
KEYBOARD STUDIES	11
	•
APPENDIX - MESSAGE CODING SCHEME	24
REFTRENCES	33

Preceding page blank

LIST OF ILLUSTRATIONS

Figure Page 1. 3 Modified Touchtone Keyboard..... 2. 12 Keyboard Matrices..... 3. 15 Exercise Using 4 x 3 Keyboard..... Exercise Using 3 x 4 Keyboard..... 18 4. 5. 19 6. Exercise Using ARINC Keyboard..... 20 Scores on Sessions No. 20..... Scores on Session No. 20..... 7. 22 8. 23

1

Preceding page blank

ACKNOWLEDGEMENT

The helpful advice of Dr. Donald B. Devoe of DOT/TSC during the conduct of this study is gratefully acknowledged.

いたちというないないちちょうないでいたもの

Preceding page blank

COCKPIT INPUT AND DISPLAY DEVICES FOR DATA LINK

INTRODUCTION

and the second second

A DOLAN AND AND AND

The introduction of digital data link for air-ground communication will make possible, and in some cases will require, changes in the man-machine interfaces in the communications system. Some transactions presently performed by voice will be carried out in the future via visual displays and manual controls. This change of input/output media could have both positive and negative effects on the user's workload. An important task is the human factors work to anticipate and evaluate the impact of these changes.

Digital Data Link techniques can provide an attractive solution to the problem of the present air-ground communication system overload. Since the hardware to implement a Data Link requires little or no extension of existing technology, the problem becomes one of gaining user acceptance. Unless the manmachine interface is so designed as to reduce rather than to increase user workload, microphones will continue to be the preferred means for information transfer.

Regardless of the nature of the intervening data transmission system, the pilot (or some other aircrewman) must receive the information conveyed by the transmission in an intelligible form, and he must also be able to enter information into the system in such a way that it can be accurately encoded for transmission back to the ground. Earphones and microphones are the I/O devices presently employed at the pilot/system interface, and hearing and speech are the human performance modes employed with these devices.

A digital data link system interface with the pilot could be designed via two alternative approaches:

- 1. A visual display for incoming information and a manually operated keyboard for entering outgoing information.
- 2. A speech synthesizer to convert incoming digital data into simulated speech and a speech analyzer to convert spoken messages to digital codes for outgoing transmission.

Each of these possible approaches has both advantages and disadvantages. Approach (1), display/control system, employs well-developed technology widely used for other purposes and readily adaptable to the present use. However, this wide usage is its principal drawback. While communicating, the pilot will often be observing a large number of other displays, and manipulating many other controls in the operation and navigation of his aircraft. His eyes and hands are so busy that we may risk deteriorating his total performance by substituting still another set of eye/hand tasks in place of traditional ear/voice tasks. If we take this risk, then we must aim to minimize it through the optimization of the design of the I/O equipment for human performance.

The advantage of approach (2) speech synthesis and analysis, is that it would preserve the present mode of communication for the pilot, requiring a minimum of adaptation to new modes of communication, and would not add another burden to the eyes and hands. The disadvantage of this approach is that it employs a technology that lags far behind display/control methods in development and application. An evaluation of the state-of-theart in speech synthesis and analysis must precede further consideration of its application to air-ground communications.

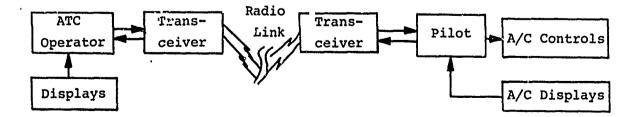
The project being reported here began the process of exploring these alternative approaches in depth. Consideration of approach (1) led to studies of the minimal vocabulary needed to convey ATC information and to the experimental evaluation of a message-coding and entry technique, including alternative keyboard layouts. Consideration of approach (2) led to a decision to buy and evaluate a speech synthesizer; speech analysis was not judged ready for application.

The balance of this report describes these studies and experiments in detail.

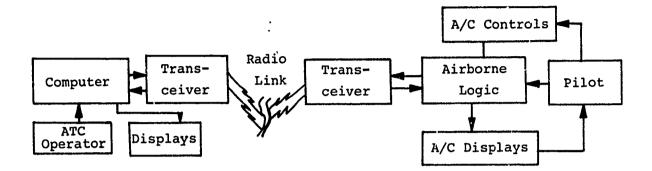
INTERIM SYSTEM CONCEPTS AND DEVICES

1

Block diagrams of systems, while useful in depicting system relationships, as in Figure 1, provide little in the way of information as to system complexity. Thus, the present air traffic control system might be depicted simply as:



With equal simplicity, a future completely automatic system could be depicted as:



In order to provide a means for systematic discussion of concepts for improving the present system (improving in this context meaning reducing user workload and increasing system reliability and safety while controlling increasing traffic flow), it is necessary to provide a more elaborate block diagram, as depicted on the next page. It should be emphasized that not all portions of this system require concurrent implementation; instead, options exist as to which might be included and in what time frame.

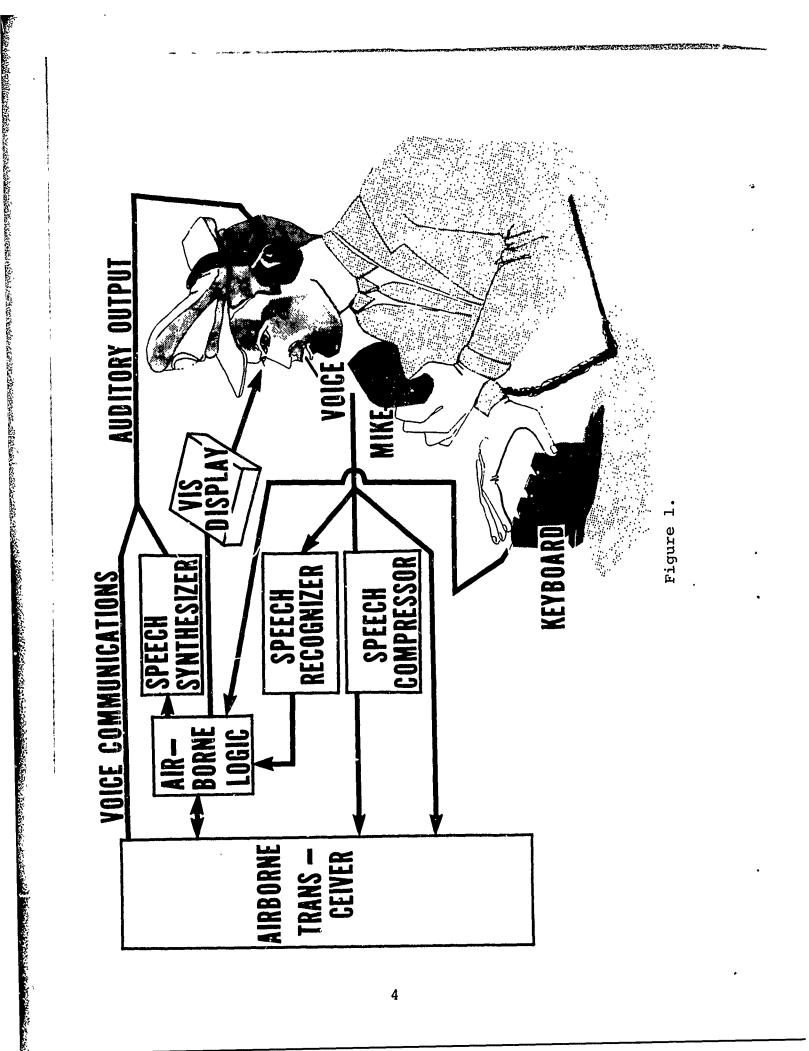
One important point should be made at this time. Certain of the possible approaches provide outputs which identify the input as human operator-derived. Others, even though derived from human input can provide an output similar to that of a computer. Appropriate use of such intermediates can play an important role in gaining acceptance of an eventual all-automatic system since the receiver of the information can at no time be sure of the amount of automation being employed. Information can continue to be provided to him in the same manner he nas grown accustomed to during semi-automatic operation of the system.

We are now in a position to discuss techniques for information interchange as they apply to a semi-automatic system. Information interchange, in turn, can be subdivided into (1) means for information entry into the system, (2) method of transmissions, and (3) information outputs to the operator.

Information Entry

1.316.94

Although keyboards are presently used extensively along with voice for information interchange among ground-based facilities, air-ground-air communications conventionally utilize



microphones for information entry. Before blithely attempting to eliminate this practice, due consideration should be given to possible means by which it may be continued. Speech recognition equipment, for example, with subsequent digitizing of the vocabulary, could reduce communication system overload without requiring retraining of personnel. The present state-of-the-art of speech recognition equipment may permit this to be accomplished in the foreseeable future. A few years ago such equipment could be programmed to recognize only the digits zero thru nine when spoken by a single voice. Further improvements were made to allow such equipment to be programmed to adapt rapidly to any one voice, and at present, certain devices can recognize with high accuracy such a digit list when spoken by any of a number of voices.

Development of speech recognition equipment with a reasonable vocabulary is dependent upon the time, money and effort expended and, without knowledge of future R&D funding in this area, no reasonable time frame for equipment availability can be predicted. Therefore, other means for information entry into the system were examined and keyboards appeared to offer the only immediately available solution. Such possibilities as single-button keying (Morse Code), chord keying (Stenotype), standard typewriter keyboards, and limited keysets (for onehanded operation), were investigated and it was concluded that some version of the limited-key set would offer the best compromise between entry speed and operator training time. Three varieties of such limited-key devices have accordingly been fabricated and preliminary evaluation of these is reported in the section "Keyboard Studies".

Method of Transmission

A reasonable figure at which words can be spoken and recognized with high accuracy is approximately 200 words per minute. In contrast, digital transmission over a 2400 bits per second system permits approximately 3,400 words per minute, an improvement by a factor of more than 17 (using the ICAO seven-unit code without parity). There is, therefore, no question as to the superiority of digital over other transmission means, provided the problem of digitizing the input can be overcome. Other, less efficient solutions can, however, eliminate the digital entry problem.

At the lower extreme in terms of transmission efficiency, techniques for temporal clipping of speech exist. The high redundancy in speech patterns allows millisecond portions to be deleted regularly without recognizable impairment of recognizability. This solution is, however, somewhat insignificant since the amount of possible compression is strictly limited. Realtime transmission is also precluded since the information must be recorded, clipped and then transmitted.

SALE PROPERTY AND A STREET, SA

With the bandwidth available on VHF communications channels, other solutions are possible. Tape recording, with playback at higher tape speeds is possible. Actual ATC transactions have been recorded in the TSC laboratory, played back at four times their normal speed, recorded, and then played back at one-fourth speed with no noticeable impairment in voice recognizability. Thus, a simple loop of tape, with means for varying the tape length between recording and playback heads, could reduce eight seconds of speech to two seconds of transmission, and similar equipment working in an opposite manner at the other end of the system could restore the voice to its normal speed and frequency. Again, we are faced with the matter of non-real-time transmission.

Information Outputs

The use of digital transmission makes possible the use of a variety of visual techniques for dimension information, and several of these can provide good readerility even in the presence of direct sunlight. ATC information has, however, traditionally been conveyed auditarially and caution should be exercised when considering the use of only visual displays for presenting digitally transmitted information. Flybar and similar systems for the presentation of flight control information were less than successful because of the burden which they placed on auditory perceptual channels. Similarly, the presentation of ATC information solely by visual means could overburden the already busy visual channels of the pilot. A suitable compromise would appear to be that of supplying ATC information in both auditory and visual form. This provides the immediate awareness inherent in the use of an auditory signal with the more permanent record available from a visual display. Present techniques for synthetic speech generation by solid state means makes this possible even when the only input signal to the system is a digital code.

Summarizing, the interim techniques which presently offer the best possibilities for handling increasing traffic flow while reducing operator workload are those which handle information digitally in the same manner as that which may later be provided by a computer. Their adoption at this time can provide a smooth transition into later systems emphasizing computer control with manual over-ride only in the event of system failure.

MESSAGE TRANSACTION ANALYSIS

Analyses of ATC transactions have been performed many times previously and unexpected results during this study were neither predicted nor obtained. The study was, however, deemed necessary as part of this project (1) to acquaint the investigator with ATC procedures, (2) to assure that any data obtained was representative of current procedures and problems, and (3) to assure that presently used vocabulary was being recorded and studied.

With this in mind, a two-pronged approach was employed, subjecting reasonable amounts of data to a relatively comprehensive analysis, supplemented by more casual listening to many hours of transactions in order to develop a vocabulary by selection of useful words not used with great frequency. The efficiency of this procedure was enhanced greatly by the use of a tape recorder with separate record and playback heads and a voice switch which turned on a second recorder during periods of conversation. The delay between recording and playback heads of the first machine allowed the second machine to come up to speed prior to the time that it was to record. This not only saved hours of time which would have otherwise been spent in listening to periods of silence, but also provided some data as to the degree of voice channel utilization. For those periods where false triggering of the voice switch by static and other forms of interference was minimal, a reasonably straight line relationship existed between channel utilization time and number of transactions per hour. This would seem to indicate that saturation of the system would occur with approximately 300 transactions per hour if present vocabulary and procedures are maintained. During busier periods, however, two procedural changes occur. Firstly, multiple transactions, particularly heading, speed and altitude changes, are combined within one message. Secondly, information and advisories such as weather reports become progressively more fragmentary. Thus, during one of the hourly periods studied, a total of 314 transactions At the same time, these data indicate that the existoccurred. ing system has reached or certainly approaches saturation during peak periods, and that improvements in the system are sorely needed.

Some immediate improvement might be obtained by certain controllers changing their choice of terminology. The phrase, "Eastern 123; descend and maintain 3 thousand" could be abbreviated to "Eastern 123; descend to 3" without loss of information and with some savings of time. Commercial pilots for the most part are reasonably careful in their choice of terminology and brief in their communications. This cannot be said for the ceneral aviation pilot, and some training in this respect as part of their licensing procedure could free air time for more useful purposes.

As suggested earlier, the message content analyzed in this study shows no surprising departures from that of previous reports. During slack periods, the percentage of non-routine messages increases somewhat, since pilots may feel inclined to ask such personal things as, "Is (controller's name) on duty?" During peak periods in the data of this study, the percentage of non-routine messages was less than 3%. The remaining 97% can be neatly divided into several categories whose relative percentages vary most noticeably with the weather and the controller. ″us, during good visibility, traffic alerts are frequent, whereas during low visibility such information is useless to the pilot and is therefore not transmitted. Psychologically, however, this procedure is extremely sound. If the pilot knows that during good weather, a controller in a windowless room can advise him of nearby traffic before he himself sees it, he can have confidence to proceed thru bad weather knowing that the controller is keeping him out of conflicts.

The second factor relating to message category variability, that of the controller, is a function of his individual preference in techniques for varying the amount of control exercised by altitude, speed and heading changes, all of which can be used interchangeably under many circumstances.

Despite these variabilities, some effort must be made to categorize the average air-ground transaction in order to permit the relating of verbalization speeds to the keying speeds obtained with the keyboards described and evaluated in the section "Keyboard Studies" of this report. Previous studies suggested techniques for mnemonic coding of routine messages so that they could be easily remembered and could be entered with a minimum number of keystrokes. Using these techniques and what is hopefully a reasonable categorization of relative frequency of standard air-ground messages, resulted in the following table:

	Relative Message Fre ;uency	Mean Number of Keystrokes	Factor
Acknowledgement	• 50	2	1.0
Initial Contact	.15	3	.45
Traffic (not) located	.10	5	.50
Weather info. request	.03	3	.09
Retransmission request	.02	2	.04
Mean	keystrokes per	message	2.28

Timing data supplied by NAFEC along with their transcripts of New York Center and Philadelphia Tower transactions indicated that the average reply by a pilot consumes approximately three seconds. Thus, if on the average a pilot could enter 2.3 keystrokes on a keyboard in 3 seconds, the use of such a keyboard should not increase his workload.*

Mendre HALLEN

This project made a start toward the development of a basic vocabulary for ATC communications and, although extensions and refinements of this list have been made, it should still be considered only tentative. Thoughts which may be expressed in a variety of ways can have varying degrees of interchangeability as shown in the following examples:

if able = if feasible ascend = climb above = over descend = divedown = belowleave = depart do you = what is = say = can you = question? follow = stay behind = remain behind stand by = wait yes = affirmative = you may = roger = acknowledge no = negativedelay = holdadvise = report = inform report to = contact end = terminate change to (freq) = contact on to = towardsquawk = ident airport = field proceed = continue start = beginhow about = may we = permission to? in sight = located = see reduce to = slow to now = presently land on = use repeat = say again expect = await = anticipate further = nextif = when

The reader is encouraged to analyze, critique and extend this list bearing in mind that words may be defined and redefined to indicate what they are intended to mean. Thus, for example, in the aeronautical sense, a dive usually indicates a

A reasonable assumption is made here that the pilot would need to enter his aircraft identification only once per flight, and henceforth it would be transmitted automatically as part of the message.

very sudden descent. To the submariner, a dive is a normal descent, modified under certain circumstances by the term "crash dive". Aviation parlance itself has introduced such potential ambiguities. The term "Boston altimeter is ____ " is universally accepted, even though completely incorrect technically. It is used to indicate the barometric pressure or the altimeter *setting* for calibration.

The development of a definitive word list based upon alternative ways of conveying the same information is a basic prerequisite to the development of hardware to permit digitally transmitted synthetic speech to be used in the ATC environment. Many of these words are listed in the FAA Enroute and Terminal Air Traffic Control manuals, the Airman's Information manual and ICAO Annex 10, Vol. II.

Such vocabulary limitations are assuredly necessary if cost-effective hardware for synthetic speech is to be possible. Fortunately, most of these restrictions do not impose severe changes from present terminology. The use of local landmarks as descriptive fixes is, of course, ruled out, but these can easily be replaced by designating bearing and fix from a VOR. Airline names need not be included in the vocabulary since they have already been assigned two-letter abbreviations: thus, "American" becomes "Alfa-Alfa". Aircraft types similarly have abbreviations, and no constraints on the vocabulary would be imposed providing that it included numerals and the ICAO phonetic alphabet.

An interim bare-bones vocabulary is listed below:

acknowledge	center	east	ground
affirmative	ceiling	Echo	half
again	Charlie	eight	heading
ahead	clear	emergency	hear
Alfa	climb	estimated	hold
altimeter	clouds	expect	Hotel
altitude	confirm	fast	how
and	contact	feet	IMC
approach	control	five	ice
at	correct	flight	if able
back	correct	fog	IFR
base	correction	follow	in
beacon	course	for	increase
behind	dash	four	intended
below	Delta	Foxtrot	intermittent
bound	depart	frequency	India
Bravo	descend	from	-ing
break	destination	further	Juliett
by	direct	go	Kilo
cancel	down	Golf	knots

left	out	six	turn
level	over	slippery	Uniform
light	Papa	slow	unrestricted
Lima	Quebec	slower	up
maintain	question	snow	use
marker	radar	south	verify
me	rain	speak	Victor
Mike	range	speed	Visibility
miles	read	squawk	VFR
minutes	ready	stand	VMC
near	request	start	VOR
negative	remain	Tango	weather
next	repeat	take	west
niner	report	taxi	Whisky
north	restriction	thank	wilco
November	right	that	wind
now	roger	three	words
of	Romeo	time	X-ray
off	runway	to(two)	Yankee
on	RVR	tower	you
one	say	traffic	zero
one	say	traffic	zero
or	seven	twice	Zulu
Oscar	Sierra	turbulence	

Even though this list does not necessarily represent the ultimate choice of words in preference to their synonyms or words least likely to be confused with each other when heard, it does permit, although somewhat ungrammatically, conveying the more common ATC information. Mensuration units are omitted since these can be determined by context or convention. Thus, RVR might be followed by "three zero zero zero" or by "one half" with no confusion that one expressed feet and the other miles. Similarly, heading is always expressed in degrees, speed in knots and delays in minutes.

Summarizing; the content of ATC transactions can be conveyed with a vocabulary of limited length. Standardization of this vocabulary to avoid words likely to be confused could lead to increased transmission efficiency and reduced errors of interpretation, and could prepare personnel for the eventual use of digital transmission of synthetic speech using the same vocabulery.

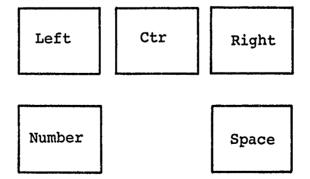
KEYBOARD STUDIES

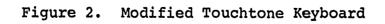
Some time ago consideration was given to the use of a Bell Touchtone Keyboard modified by the addition of extra keys at the bottom to permit selection of the desired letters or numerals on each key. This keyboard is depicted in Figure 2. While

DEF ABC 1 3 2 JKL GHI MNO 5 4 6 TUV WXY PRS 8 9 7 QZ 0

A 2 41-12 1 10

2150132557252





this concept offered the obvious virtue that it could be used immediately by untrained personnel, it appeared less than ideal from a human factors aspect. The requirement for keys arranged in six rows vertically exceeded capacity for operation by mere finger movement; instead, forearm motion was also required. Additionally, even though three fingers might be used, approximately one-third of the keystrokes required hurdles; that is, motion of one finger over one or more intervening keys in order to specify a desired letter or numeral. Thirdly, the concept was not amenable to mnemonic coding as a means for simplifying the callup of standard messages in a manner which would reduce the number of keystrokes required; instead, the user was forced to memorize a list of numerical equivalents of such standard messages.

These deficiencies of this concept dictated that other input keyboard configurations should be investigated. Two lavouts based upon the use of sequential double-keying of the first two letters of the words of the ICAO phonetic alphabet as a means for letter selection were designed and fabricated. The keyboard effort has accordingly been directed toward using this as a part of an encoding scheme for Data Link. With proper selection of combinations of alphas on individual keys, the first two letters of the words used in the ICAO code can yield Since "foxtrot", "golf" and "hotel" all unique combinations. have the same second letter (and other similar situations occur with other letter combinations), the assignment of three sequential letters to each key in the manner of the Bell Touchtone Keyhoard precludes this sort of coding. However, since airline pilots and ATC personnel are already completely familiar with this alphabetic representation, further exploration of the concept seemed warranted. For example, keys might be allocated as follows to yield non-redundant coding for individual alphas:

うたいたいで、というないと言語の

Кеу	Alphas	Numerical Equivalents
1	ABC	16, 18, 14
2	DEF	22, 21, 27
3	G	37
4	Н	47
5	IJK	57, 59, 55
6	L	65
7	MNO	75, 77, 78
8	PQRS	81, 89, 87, 85
9	TUV	91, 97, 95
0	WXYZ	04, 08, 01, 09

The coding scheme used above immediately permits the elimination of the three keys required in the modified touchtone concept for specification of "right", "center" and "left"; permits the generation of any unique alpha without increasing the number of key activations required, and permits a more compact keyboard, with resulting decrease in the requirements for hand travel.

The above thus utilizes 26 of the 100 possible two-digit combinations as follows:

Second Digit

0	0	1 X	2	3	4 X	5	6	7	8 X	
1					Х		Х		Х	
1 2 3		Х	Х					X		
3								X		
4 5						х		X X		х
6						X		Λ		л
6 7						x		х	х	
8		Х				X		Х		Х
9		Х				Х		Х		

By the use of reasonably simple digital logic, it is possible to specify that each of these two digit combinations should result in the display and later transmission of a single alpha. However, by utilizing similar logic, other unique twodigit combinations can result in the transmission of two alphas which can be useful in a mnemonic coding scheme. Thus, standard messages may be encoded without too great departure from the vocabulary in use. For example:

Ground to Air

いたが、日本の日本のないないというであるとなっていた。

and the second se

Air to Ground

02 = WE- Weather (provides automatic Request for weather info. transmission of weather information.)

The two layouts differed only in that one utilized a four by three array to permit four-finger operation, while the other used a three by four array as depicted in Figure 3. Examination of this latter concept was necessary because the human factors literature failed to provide any data concerning typing errors which might be attributable to the little finger. On either keyboard numerals may be entered by depressing the appropriate key plus the space key.

A working model of the modified touchtone keyboard was also constructed. Logic circuits for the three keyboards were assembled and a preliminary evaluation was made.

ABC	DEF	G	H
1	2	3	4
IJK	L	MNO	PORS
5	6	7	8
Cancel	TUV 9	WXYZ 0	Space

のないで、行為しないない

L'ATTACA COL

on the second

Same?

A DESCRIPTION OF A DESC

and a star bar and the star of the star

į.

and the second

and a strictly man and the strictly and the

Kon the second

4 x 3 Matrix

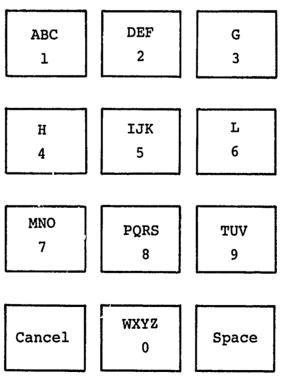


Figure 3. Keyboard Matrices

For experimental subjects, it was decided to use patients and corpsmen on the orthopedic ward at the local Naval hospital, under the assumption that if this group could learn to operate keyboards consistently with a relatively short training period, (without any specialized training), it should be safe to assume that airtraffic controllers would adapt to using this equipment quite readily.

An initial group of nine subjects, all volunteers, compieted the full 20 hours of training. The mean age of the group was 23 (range 18 to 35). Mean education level was 11.9 years (range seventh grade thru four years of college). At the start, all professed some knowledge of the phonetic alphabet, although none acknowledged automatic proficiency in its use. Physical disabilities of the group included a total of six broken legs (including three in traction), and two broken arms (neither involving the preferred hand). As might be anticipated, this forced certain of the subjects to use their keyboard in less than ideal positions, which could only lend additional credence to the data obtained. Seven of the subjects were right handed; two were left handed. All practiced using their preferred hand. Each subject worked with only a single keyboard, and keyboard assignments were made by lot. In order to promote touch typing, the keys were identified only by numerals thereon; each subject was given a chart indicating the letter combinations on each of the keys of the keyboard.

The complete training schedule for a subject consisted of forty 25-minute sessions, with the remaining five minutes of each session accounted for by equipment setup and removal time. No scoring was attempted during the first two sessions; instead, the subjects were given individual instruction as to the doublekeying principles involved in letter selection and obtained initial familiarization with the keyboard layout and keying action. Subjects were urged to use multiple fingers appropriate to the keyboard layout, but this was not an absolute requirement.

The output from the keyboard logic consisted of the standard seven-bit ASCII code suitable for running a variety of printing devices. For portability, a Strip Printer was used to provide visual readout.

Scoring of the subjects began with session 3. Here, it became necessary to establish certain arbitrary rules. No attempt was made to force the subjects to learn mnemonic coding.* Instead, normal English words were keyed. The subjects were given a list of 300 three-letter words for transcription, and were told that they would be scored on the basis of the total

Appendix A of this report tabulates suggested mnemonic coding for standard messages.

number of such words that they typed correctly during each session. Typing of this word list was required during sessions 3 thru 12, and again on sessions 20, 30, 39, and 40.

Learning curves for the individual subjects using the three different keyboards are depicted in Figures 4, 5, and 6, and indicate the rapidity with which facility in keyboard usage was acquired. For the subjects using the 4 x 3 and 3 x 4 keyboards, all reached speeds equivalent to verbalization within six hours, and one subject accomplished this in 2 1/2 hours. By the end of this time, all subjects were essentially touch-typing, referring to their keyboard chart only occasionally for the more uncommon The data for the modified Touchtone keyboard concept letters. are unfortunately less complete, since one patient was discharged from the hospital before completing his series of sessions, and one corpsman dropped out pleading pressure of other work. Two of the subjects using this keyboard equalled verbalization speed within 4 1/2 hours; the third had not reached this speed at the end of six hours when he dropped out.

No correlation between typing proficiency and either age or educational level was noted. Figures 7 and 8 indicate this finding for a representative session, number 20.

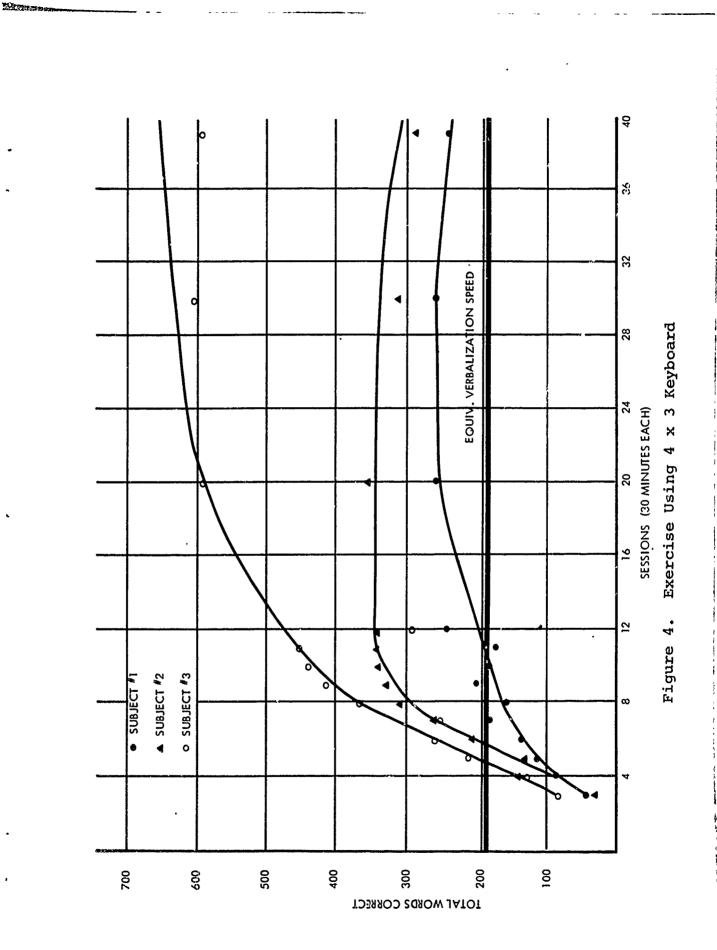
Error rates for all subjects were reasonably low, ranging from 3 to 7%, an error in this case being scored for one or more letters incorrect in the three-letter word. As might be anticipated, error rates were somewhat higher for the faster typists.

It is dangerous to make broad generalizations from data based upon such a small number of experimental subjects, but certain trends are apparent. Entry of simple air-to-ground messages using a simple keyboard is feasible and can be competitive in speed with verbalization after only a few hours of practice. All three of the keyboards studied appear to be usable. The 4 x 3 and 3 x 4 matrix keyboards offer mnemonic coding possibilities not inherent in the modified touchtone keyboard, and require a smaller number of keys and less hand movement. Prior to the keyboard evaluation, it appeared possible that subjects using the 4 x 3 keyboard might have certain difficulties due to lack of training of the little finger, and for this reason the 3 x 4 layout was also evaluated as an alternative. Difficulties due to the use of the little finger were not evident during the keyboard evaluations, and the use of the 4×3 keyboard is recommended for future studies since no "hurdles" of one finger over intermediate keys is required for any of the combinations of the phonetic alphabet and only one letter, "G", requires successive operation of two different keys with the same finger, as opposed to five such combinations for the 3 x 4 key layout.

ł

Caution should be exercised in assuming that airline personnel working under conditions of turbulence could use the keyboards with the same facility as the subjects of this experiment. Data obtained in a moving base aircraft simulator are required before extrapolating the present experimental results to the user situation.

ţ



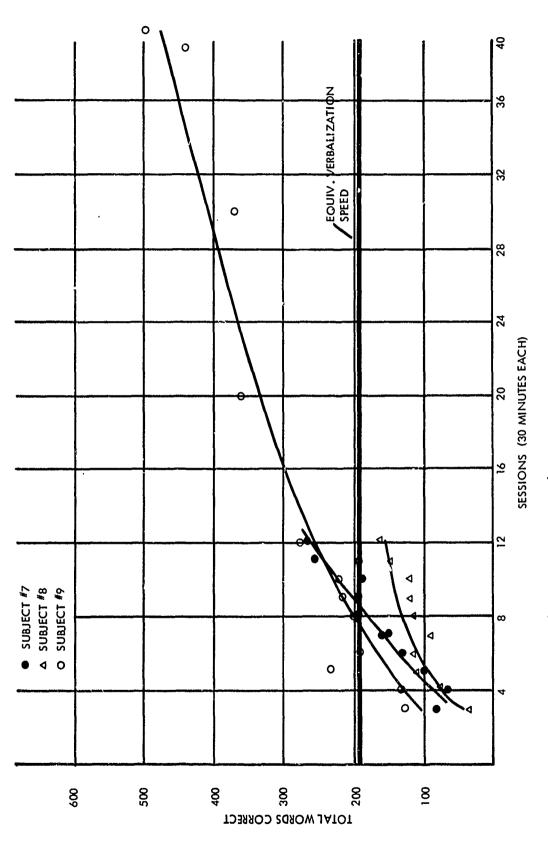
and the second se

9 • EQUIV. VERALIZATION SPEED 36 32 28 24 SESSIONS (30 MINUTES EACH) 20 16 12 • 4 0 • 4 • d œ 4 SUBJECT #5 SUBJECT % SUBJECT #4 4 8 200 **§** 88 28 TOTAL WORDS CORRECT

al and a state of the second



Figure 6. Exercise Using ARINC Keyboard

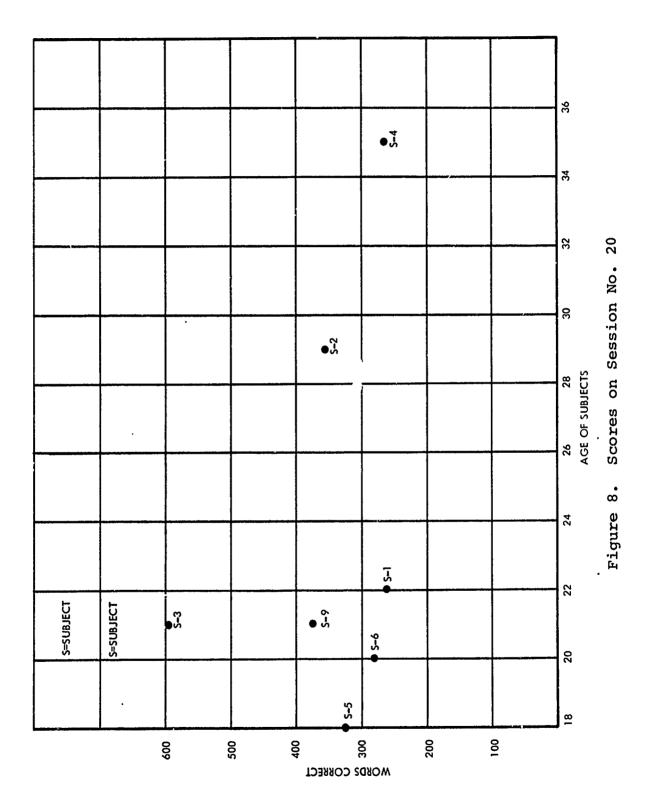


and the second states in the s

10 Million

5 5-2 2 7 15 14 S-3 6-S 13 YEARS OF EDUCATION S.5 12 11 3, 2 \$ S=SUBJECT ω 5-5 8 600 500 200 400 80 WORDS CORRECT

Figure 7. Scores on Sessions No. 20



and a stand and a stand a

. Little constant

۴.

23

APPENDIX MESSAGE CODING SCHEME

A technical memorandum published midway through this project outlined a suggested rationale for the development of a group of standard air-ground-air messages mnemonically coded and requiring a minimum number of keystrokes for message insertion. Since that report was not widely distributed, this appendix repeats this material in essentially its original form.

"As mentioned previously, the keyboard suggested by ARINC in Data Link Newsletter #121 utilizes essentially the standard Bell Touchtone system, with added keys to permit selection of the right, center or left alpha indicated on the keys of the This keyboard thus requires the activation of two 10-key set. keys for each alpha selected. For the pilot, this does not impose a severe burden, since he is supplied with a list of 21 standard messages, each identifiable by a two-digit number (unless he loses or forgets these numeric equivalents). Only four of these standard messages are followed by a requirement for additional alpha designations. For the ground controller, the opposite situation exists. The messages for the most part are designed to fit a 7 or 14-character window display, and this could require 14 to as many as 28 key activations to generate a message unit.

Since a keyboard layout of this type is already familiar to telephone users, its use as a Data Link input device cannot immediately be discounted. At the same time, the requirement for double keying to select alphas justifies the exploration of other configurations and coding schemes which might be superior for use with the restricted vocabulary of the Data Link Application.

The ongoing analysis of message content of ATC communications does not indicate that a requirement for the designation of individual alphas occurs with high frequency, but such occasions arise. While a pilot in the Boston area is normally concerned with the weather at Logan Airport, others may at times request information concerning the weather at Providence or Bangor, and this would necessitate the input of specific alphas. To the extent that such information can be encoded without unduly increasing the complexity of the balance of the system, the inclusion of alpha capability should be provided.

Similarly for standard messages, it is obvious that training time can be reduced if mnemonic coding using key letters of words can be employed so that memorizing of numerical equivalents can be avoided. Thirdly, but equally as important, the coding used should minimize the number of keyboard activations required to produce any standard message.

THE STORE

Fourthly, to the extent that pilots and ATC personnel are more familiar with certain specialized coding than is the general population, this should be incorporated if it can reduce training requirements.

The ICAO code represents an example of this last category, and effort has accordingly been directed toward using this as a part of an encoding scheme for Data Link. With proper selection of combinations of alphas on individual keys, the first two letters of the words used in the ICAO code can yield unique Since "foxtrot", "golf" and "hotel" all have the combinations. same second letter (and other similar situations occur with other letter combinations), the assignment of three sequential letters to each key in the manner of the Bell Touchtone Keyboard precludes this sort of coding. However, since airline pilots and ATC personnel are already completely familiar with this alphabetic representation, further exploration of the concept seemed For example, keys might be allocated as follows to warranted. yield non-redundant coding for individual alphas:

Key	Alphas	Numerical Equivalents
1	ABC	16, 18, 14
2	DEF	22, 21, 27
3	G	37
4	H	47
5	IJK	57, 59, 55
6	L	65
7	MNO	75, 77, 78
8	PQRS	81, 89, 87, 85
9	TVU	91, 97, 95
0	WXYZ	04, 08, 01, 09

. 1

: :

It should be pointed out here that these letter-numeric combinations for coding purposes are completely independent of keyboard layout, and are equally useful with either the 4×3 or 3×4 matrices discussed earlier.

The coding scheme used above immediately permits the elimination of the three keys required in the ARINC concept for specification of "right", "center" and "left"; permits the generation of any unique alpha without increasing the number of key activations required over that of the ARINC concept, and permits a more compact keyboard, with resulting decrease in the requirements for hand travel.

The above thus utilizes 26 of the 100 possible two-digit combinations as follows:

			2	Sec	201	nd	D	igi	<u>it</u>		
		0	1	2	3	4	5	6	7	8	9
	0		X			X X		x		х	Х
First Digit	1 2 3 4 5 6 7		X	Х		Δ		л	X X X		
ls t	5 6						X X		Х		Х
CT.	7 8 9		X X				X X X		X X X	X	х

By the use of reasonably simple digital logic, it is possible to specify that each of these two-digit combinations should result in the appearance and later transmission of a single alpha. However, by utilizing similar logic, other unique two-digit combinations can result in the appearance of two alphas which can be useful in a mnemonic coding scheme. Thus, by using the following, standard messages may be encoded without too great departure from the vocabulary presently in use. For example:

Characters Ground to Air

Air to Ground

Not used

- 02 WEather (provides automatic transmission of weather information.* Request for WEather info.
- 05 = WK squaWK ident. (May be Nct used followed by a numeric code).
- 07 = YM You May (permission granted).
- 10 = CW Contact Wide area control Not used (ARTCC).

As a minimum, altimeter setting should be provided. However, with the greater transmission efficiency of data link, a canned message could be transmitted including wind speed and direction, RVR, and runway conditions such as icing. Not all of this can presently be provided to every aircraft during peak traffic periods.

Charact	ers Ground to Air	Air to Ground
11 = CA	Contact Approach control	Not used
12 = CD	Contact Departure control	Not used
13 = CG	Contact Ground control	Not used
15 = AK	AcKnowledge (ment)	AcKnowledge(ment)
19 = CT	Contact Tower	Not used. Or this may b a request for the fre quency if it is not automatically supplie by the ground
25 = DI	Dump Information (means for clearing the display) [Not a transmitted message] or transfer to another controller)	
26 = FL	Flight Level? (Request for altitude information)	Not used in two-charact format
28 = ER	Not used	Emergency Request for priority in use of voice channel
34 = GH	Not used	may I Go Higher? (reque for a higher altitude
36 = GL	Not used	may I Go Lower? (reques for a lower altitude)
46 = HL	Hold Level (maintain present altitude	Holding present Level (might be followed by digits to indicate reaching a requested altitude)
49 = HT	Hold after Taxiing	Holding after Taxiing
51 = IC	Not used	Initial Contact with a new controller. (shou automatically provide flight #, aircraft ty and other pertinent info.)
52 = IF	If Feasible	If Feasible

6

1.22000

.

•

Characters Ground to Air

- 56 = IL I Locate you (radar contact)
- 62 = LE LEave a hold or restriction

- 67 = LM Lost Message (Request for retransmission)
- 68 = LS What is your Lowest Speed possible?
- 71 = NC You are Now Cleared
- 76 = NL Not Located (can't find you on radar)
- 79 = OU Not used in twocharacter format
- 80 = SW Stay With me (remain on this frequency
- 83 = RG Restriction Gone (lifted)
- 90 = TY Thank You

92 = TD Not used in twocharacter format

99 = TU TUrbulence (possible from wake of previous aircraft. Air to Ground

- I Locate the traffic you have pointed out
- LEaving (rolling, taking off, departing, etc.)
- Lost Message (Request for retransmission)
- Not used in two-character format

Not used

traffic Not Located

- report of reaching the OUter marker
- Not used
- Not used

Thank You

estimated Traffic Delay requested

TUrbulence report.

For standard messages, the above permits their generation by the actuation of only two keys and using an easily remembered coding scheme. A few words may be in order concerning the use of "AK" for acknowledgement. With present voice transmissions, any commands or advisories from the ground are repeated by the pilot to assure the accuracy of reception. With Data Link, "AK" could cause automatic retransmission and automatic parity check against the original transmission. This could have a major impact on present procedures. At present, transactions are possible with only one aircraft at a time. With appropriate display to a controller that parity had been achieved and that the acknowledgement had not been delayed more than a few seconds, the busy controller could turn his attention to a second aircraft even before the receipt of acknowledgement from the first.

Same.

.:

A number of the standard messages require subsequent transmission of digits. This should be accomplished by an automatic shift when the decoding logic recognizes these particular combinations. Such messages include:

Characters Ground to Air	Air to Ground					
17 = AM AltiMeter setting is XXXX	Not used					
26 = FL Not used in this format	Flight Level is XXX					
39 = GT Go To (altitude XXX)	Going To (altitude) XXX					
41 = HA Hold at Altitude XXX	Holding Altitude XXX					
44 = HH Hold Heading XXX	Holding Heading XXX					
48 = HS Hold Speed at XXX	Holding Speed at XXX					
58 = IS Increase Speed to XXX	Increasing Speed to XXX					
68 = LS Not used in this format	Lowest Speed possible is XXX					
69 = LT Locate Traffic at XXX	Not used in this format					
79 = OU OUter marker is XX miles	Not used in this format					
82 = SD Slow Down to XXX knots	Slowing Down to XXX knots					
86 = RL Report at Level (alt) XXX	Reporting at Level XXX					
92 = TD Traffic Delay estimate is XX	Not used in this format					

Characters Ground to Air

Air to Ground

96 = TL Turn Left to XXX heading

Turning Left to XXX heading

98 = TR Turn Right to XXX Turning Right to XXX heading heading

For standard messages, the requirement for subsequent alpha designations does not seem to occur with any great degree of regularity. Possible examples include:

29 = ET Continue Enroute To	Reporting Enroute To			
XXX (fix)	XXX (fix)			

42 = HF Hold at Fix XXX (426 = left turns: 428 = right turns).

The inclusion of specific alpha capabilities does, however, permit modification of standard messages. Thus, using the earlier example, a plane in the Boston area normally is concerned with the WEather at BOS, and the BOS designation should not be required in this case. If, however, he desires WEather information at Providence, he might inquire from the Boston tower concerning "WE-PApa VIctor DElta".

Although drastic maneuvers for collision avoidance fortunately are not required with any great frequency, it seems important to allocate certain combinations for this purpose, and to make these allocations such that the input requirement is as rapid and unambiguous as possible. With this in mind, the combinations 33 (fly up), 66 (fly left), 88 (fly right) and 00 (dive) have been reserved. The location of these keys in the matrix is indicative of the direction of the required maneuver, and for the 4 x 3 matrix, the arrangement is symmetric. It is further suggested that to avoid inadvertent transmission of a false alarm, these messages should require that the reserved keys should be activated more than twice, and within a specified total time period.

Since all of the standard messages started with alphas, but may end with numerics, a dash or space key should be provided to permit the generation of multiple message units. In this case, this key would serve as an automatic shift key to return to alphas for the start of the next message unit.

Furthermore, because the messages are so short, it does not seem necessary to include a backspace key. Instead, when an entry error is made, the cancel key should eliminate the entire message, or the portion of the message back to the previous dash. The system, at its present stage of evolution, is utilizing the following combinations without redundancy:

Coolers.

ſ

Second Digit

		0	1	2	3	4	5	6	7	8	9
First Digit	0		X								
	1	Х	X								
	2		Х	Х			Х				
	3				Х	Х		Х	Х		Х
	2 3 4			Х		Х		Х	Х	Х	Х
14			Х	Х			Х	Х	Х	Х	Х
<u>v</u>	5 6			Х			Х	Х	Х	Х	
귀	7		Х				Х	Х	Х	Х	Х
щI	8	Х	Х	Х	Х		Х	Х	Х	Х	Х
	9	X	Х	Х			Х	Х	Х	Х	

The blanks in the above indicate that there is system growth potential. More probably, the changes which occur will not be so much in the matter of growth of the number of messages used, but rather in identifying the most useful messages and improving their mnemonic coding to avoid some of the liberties taken here by departing from presently used ATC vocabulary. Suggestions in this direction would be welcomed. Additionally, useful and non-redundant codes for a few additional frequently used terms such as RVR and Runway in Use would be desirable, although both of these particular examples could be routinely supplied as part of a canned transmission of WEather information.

The previous listing of message types in numerical order, while it demonstrates that non-redundant coding has been achieved, may be somewhat confusing. In the listing below, messages are therefore grouped according to general categories:

- ALTITUDE: Maintain (46); Change to (39); Report Reaching (86); Present altitude info. or request (26).
- HEADING: Maintain (44); Turn right to (98); Turn left to (96).
- SPEED: Maintain (48); Increase to (58); Decrease to (82); Lowest possible speed (68).

COLLISION AVOIDANCE: Fly up (33333); Dive (00000); Sharp Right (88888); Sharp Left (66666).

RADIO FREQUENCY CONTROL: Contact Approach Control (11); Contact Departure Control (12); Contact Ground Control (13); Contact Tower (19); Contact ARTCC (10); Remain on present frequency (80). RESTRICTIONS AND CLEARANCES: Hold at fix (42); Taxi & hold (49); Clearance (71); Restriction lifted (83); Leave (62); Permission granted (07); Continue en route to (29).

RADAR: Radar contact (56); No radar contact (76); Squawk ident. (05).

ADVISORIES: Weather (02); Possible turlulence (99); Other aircraft (69); Estimated approach delay (92); Outer marker (79).

MISCELL/NEOUS: Acknowledge(ment) (15); If feasible (52); Thank you (90); Retransmission request (67)."

32

į

REFERENCES

I. SYSTEM CONCEPTS

the standard and a second standard and

A REAL FOR THE AND A REAL PROPERTY OF

- "Report of Department of Transportation Air Traffic Control Advisory Committee," Vols. 1 & 2. December, 1969. Available from the Supt. of Documents, U.S. Govt. Printing Office, Washington, D.C. 20402.
- 2. "The National Aviation System Ten Year Plan; 1972-1981." Dept. of Transportation, Federal Aviation Administration, 1971. Available from Supt. of Documents, Govt. Printing Office.
- 3. "The National Aviation System Policy Summary, 1971." Dept. of Transportation, Federal Aviation Administration, March 1971. Available from Supt. of Documents, Govt. Printing Office.
- 4. "Universal Air-Ground Digital Communication System Standards," Document DO-136, Radio Technical Commission For Aeronautics (RTCA). Washington, D.C. March 7,1968. (Available from RTCA).
- 5. "AEEC Data Link Project Newsletter," Volume 1, ARINC Report 201, Aeronautical Radio, Inc. Annapolis, Md. Sept. 15, 1970. (Available from Aeronautical Radio, Inc.)
- 6. "En Route Air Traffic Control," Handbook 7110.9A. Department of Transportation, Federal Aviation Administration, Air Traffic Service, Washington, D.C. Jan. 1, 1970 (with changes as issued).
- 7. "Terminal Air Traffic Control," Handbook 7110.8A, Department of Transportation, Federal Aviation Administration, Air Traffic Service, Washington, D.C. Jan. 1, 1970 (with changes as issued).
- 8. "The Air Ground System Circa 1970's." Aeronautical Radio, Inc, Annapolis, Md. June 1969.
- 9. "A Functional Description of Air Traffic Control." Coonan, J.R. & Mpontsikaris, P. Department of Transportation Systems Center, Cambridge, Mass. Technical Note DOT-TSC-FAA-71-4.

10. "Data Transfer Experimentation for CONUS." Sullivan, W.F., National Aviation Facilities Experimental Center Atlantic City, N. J. Report No. RD-65-110.

II MESSAGE ANALYSIS

and the first of the second states and the second states of the second states and

- 11. "Data Report on the Manual Operations at Jacksonville ARTCC. Test & Evaluation Division, Human Engineering Branch, NAFEC/April, 1970. Project 167-641-01X.
- 12. "International Language for Aviation: A Review of Air Force Sponsored Research from 1952 to 1961." Stuntz, S.E., ESD, Air Force Systems Command. L. G. Hanscom Field, Bedford, Mass. Tech. Documentary Report No. ESD-TDR-62-14.
- 13. "Discussion Paper: North American Working Group ADIC Panel: Message Content for an Aeronautical Mobile Digital Communications System." Date not identified.
- 14. "Catalog of STC Communications and Controller Activity Data. Parkins, K.D., Tech. Facilities Div., NAFEC, Atlantic City, N. J. Feb. 1970 (Draft).

III KEYBOARD STUDIES

- 15. "Desirable Push-Button Characteristics." Deininger, R.L., IRE Transactions on Human Factors in Electronics, March, 1960, pp. 24-30.
- 16. "Human Factors Principles for Keyboard Design and Operation - A Summary Review." Alden, D.G. et. al, Honeywell, Inc., Systems & Research Center, St. Paul, Minn. Report 12180-FR1a.
- 17. "Human Transmission of Numbers ar Detters." Konz, S. et. al., Journal of Industrial Engineering, Vol. XIX, No. 5, pp 219-224. May, 1968.
- 18. "Preliminary Experiments on Keyboard Design for Semiautomatic Mail Sorting." Bower, H.M. & Guinness, G.V., J. of Applied Psych., <u>46</u>, No. 3, June 1965, pp 194-198.
- 19. "Standard Typewriter Versus Chord Keyboard An Experimental Comparison." Conrad, R. and Longman, D.J.A.

- 19a. "Alphabetic Data Entry Via the Touch-Tone Pad: A Comment." Smith, S.L. & Goodwin, N.C., The MITRE Corp. Bedford, Mass.
 - 20. "Operator Performance on a Chord Keyboard." Rata, H.C. & Ritchie, D.K., J. Applied Psych., <u>45</u>, No. 5, 303-308. 1961.
 - 21. "A Human Factors Comparison of Two Data Entry Keyboards." Paul, L.E. et. al., FAA Systems Research & Development Service. From 6th Annual Symposium of the IEEE-PTGHF. May, 1965.
 - 22. "Experimental Study of Binary Coded Keysets." Newman, K.M. et. al. U.S. Navy Electronics Lab., San Diego, Calif. Report 1137. Sept. 1962. AD 291796

Nº STATES